

# SYSTEMS

## PROGRAMS

FOR THE

160

COMPUTER

Publication No. 084b

June 1961

CONTROL DATA CORPORATION

#### SYSTEMS PROGRAMS

#### FOR THE 160 COMPUTER

Foreword

- Section 1. The Control Data 160 Computer
- Section 2. Satellite Computer System
- Section 3. 160 Standards
- Section 4. Program Descriptions
- Section 5. OSAP and OCR
- Section 6. FPP-33 1604 Simulator with Subroutines
- Section 7. Programming Aids
- Section 8. Programming Systems

#### FOREWORD

The 160 Systems programs described in this volume have been prepared by the programming staff of Control Data Corporation. This manual was prepared to aid the experienced programmer by collecting the existing material on the 160 computer in a standardized form for easy reference.

Section 3 describes standards and procedures utilized in organizing programming for the 160.

Programs (Section 4) are discussed in full, and detailed operating instructions furnished. The machine language listing of these programs were not included because tapes are available either at the installation or by request from Control Data Corporation. Flow charts have also been omitted since the programs are fully operational. Should a programmer wish to obtain flow charts they will be mailed upon application from Control Data Corporation.

The manual is not to be construed as a replacement for the Programming Manual nor was it meant as a study guide. As new routines are generated and approved they will be distributed to holders of this manual.

Corrections and additions to this manual may become necessary and the programming staff of Control Data Corporation welcomes any suggestions.

# CONTROL DATA CORPORATION

160 COMPUTER



# CONTROL DATA CORPORATION MODEL 160

The MODEL 160, figure 1, is a desk-sized, general purpose digital computer that is completely transistorized; the memory is high-speed ferrite core storage. Significant advantages in the design of the Model 160 are:

Average instruction execution time (including memory access time)	15 microseconds
4096 12-bit words of storage	6.4 microseconds cycle time
All transistorized 5 megacycle circuitry	identical to 1604 circuits
Complete line of input-output equipment	
Compatibility with 1604 computer in the Satellite Computer Configuration	
High Reliability	
Low Power Consumption	750 watts
Versatile Addressing	direct, indirect and relative
64 Instructions	
Programming packages available	
Projection Display	concise presentation of computer status and register contents

### FUNCTIONAL CHARACTERISTICS

The CONTROL DATA 160 is a stored program, high-speed, digital computer. The instruction logic is single address with one instruction per computer word.

The computer memory consists of 4096 12-bit words of magnetic core storage. The complete memory cycle is 6.4 microseconds. Instructions and operands are available for use by the computer control unit 3.2 microseconds after the initiation of a memory reference.

The CONTROL DATA 160 instruction repertoire provides 64 instructions which are classified into 20 functional groups. Instruction execution times range from 6.4 microseconds to 25.6 microseconds.

Information transfer and arithmetic operations are done in the parallel mode. When information is transferred within the computer, all bits of the 12-bit word in a computer register are transmitted simultaneously.

#### INPUT-OUTPUT CHARACTERISTICS

Standard input-output equipment consists of a photoelectric paper tape reader that operates at 350 characters per second; and a high-speed paper tape punch that operates at 110 characters per second. The computer console provides a display of the principal registers and the key lever switches for manual control of the computer. The contents of the displayed registers can be altered manually to facilitate program checkout and to allow decisions made at the console to affect the course of action taken by a program.

Binary or binary coded information (BCD) is transmitted into and out of the computer at a maximum transfer rate of 78,000 words per second. Input and output transmission is done in the parallel mode with up to 12 binary bits of information being transmitted simultaneously. Up to five external control units may be attached to the Model 160. Paper tape input-output is not considered external equipment. Separate external function logic is employed to achieve a high degree of flexibility in controlling data transmission to and from peripheral equipment. Control transmission paths are independent of those used for the transmission of data.

## APPLICATIONS

The 160 can perform many functions for which special purpose devices are normally required.

- a) punched card to magnetic tape conversion
- b) magnetic tape to punched card conversion
- c) paper tape to punched card or magnetic tape conversion
- d) magnetic tape to line printer output
- e) magnetic tape duplication and comparison
- f) typewriter input to any of the above

In addition to the normal peripheral operations listed above the 160 can be programmed to do the following:

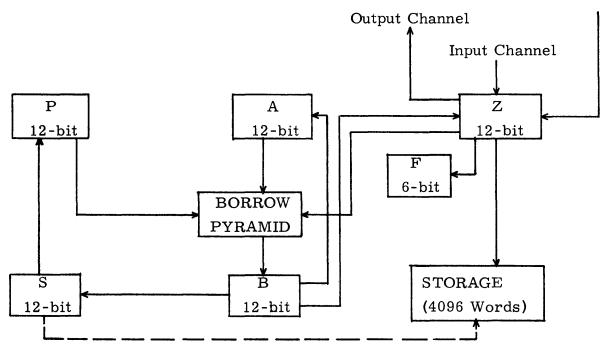
- a) character validity checking
- b) record sequence checking
- c) binary to BCD and BCD to binary conversion
- d) editing and format control
- e) merge-sort
- f) code conversion

A floating point arithmetic subroutine package enables the solution of engineering and statistical analysis problems with great precision.

The Control Data 160 can be connected as a satellite to the large scale Control Data 1604 computer by means of the 1607 magnetic tape system. This allows data transmission to take place between the two computers at a rate of 78,000 12-bit words per second. Economy is effected by the fact that one tape system is used jointly by the two computers.

#### 160 COMPUTER, SIMPLIFIED LOGICAL BLOCK DIAGRAM

INPUT-OUTPUT CONTROL



#### Register

- A Accumulator
- **B** Auxiliary Arithmetic Register
- F Function Code Register
- P Program Address Register
- S Memory Address Register
- Z Communication Register

holds the result of all arithmetic and logical operations.

transient register used in conjunction with the borrow pyramid in additions and subtractions.

holds the function code of the instruction currently being executed.

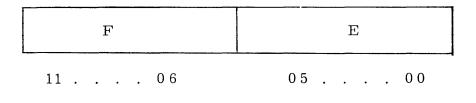
holds the address of the instruction currently being executed.

holds the address of the memory location being referenced.

transmits information between the computer and its memory and between the computer and its associated input-output equipment.

#### INSTRUCTION FORMAT

When a computer register is used to hold an instruction, the contents of that register are interpreted as shown:



F is the 6-bit function code.
(bits 06 through 11)
E is the execution address.
(bits 00 through 05)
The normal use of E is to determine the location of an operand to be used in executing an instruction. E is always treated as a positive quantity.

Each of the 4096 memory locations has a unique address. Depending on the function code used, E will be interpreted in one of the following ways to refer to any of the memory locations.

No address mode (n).

E is used as the lower 6-bits of a 12-bit operand. The upper 6-bits are zeros. No storage reference is made. For the shift A instruction, E specifies a particular type of shift operation.

Direct address mode (d).

E is interpreted as the address of one of the first 64 words in core storage and the contents of that memory location become the operand.

Indirect address mode (i).

E is used to address one of the first 64 memory locations. The 12-bit contents of that location are then used as the operand address. Relative address forward (f).

E is added to the contents of P (P is the address of the current instruction) to obtain the operand address. The operand thus addressed cannot be further than 63 locations forward of the current instruction. P is unchanged.

Relative address backward (b).

E is subtracted from the contents of the P register to obtain the operand address. The operand cannot be further than 63 locations immediately preceding the current instruction. P is unchanged.

#### ARITHMETIC

The arithmetic performed by the Control Data 160 is called one's complement arithmetic.

When a computer register or core memory location contains a word which is to be interpreted as an arithmetic operand, or result, the following rules apply.

All positive numbers have a "0" in the most significant position, and all negative numbers have a "1" in that position. The leftmost position is thus the <u>sign digit</u> and can be handled as any other digit in the word. The concept of a "0" for positive and a "1" for negative in the most significant position (12th bit) is used.

The complement representation of any binary number is derived from the normal one by interchanging "1's" and "0's". The most direct way to determine the magnitude of a negative number is to form the one's complement of that number.

Examples:

Sign 
$$000\ 000\ 010\ 110 = +26_8 \text{ or } +22_{10}$$
  
111 111 101 001 = -26\_8 or -22\_{10}

Normally positive zero (all zeros) is used in computation; however, negative zero (all ones) may be used if needed. An exception being negative zero  $\neq$  zero for a zero-non-zero jump.

# INSTRUCTION GROUPS

The 64 instructions may be classified according to the functions listed below.

]	Legend:	(_) M (M) <sup>l</sup>	indicates contents of the register named. designates an operand address. indicates location of result of operation. designates the logical, bit-by-bit, product operation.
ADD:			(A) + (M)→A
SUBTRACT:			(A) - (M)→A
LOAD:			(M)→A
STORE:			(A)→M
LOAD COMPL	EMENT:		$(M)' \longrightarrow A$
LOGICAL PRO	DUCT:		Form in A the logical product of original contents of A and operand.
LOGIC SUM:			Form in A the logic sum of original contents of A and operand.
INPUT:			Transfer a word or successive units of information from an external device to computer memory.
OUTPUT:			Transfer successive or E portion of instruction computer memory to the external equipment.
CONDITIONAL	JUMP:		Jump depending on the status of A register.
UNCONDITION	IAL JUMP:		Jump regardless of the status of A register.
SHIFT:			E = 02 shift (A) left one position E = 10 shift (A) left three positions E = 12 mult. (A) by octal 12 all shifts are end-around (circular)
REPLACE SHI	FT:		Shift (M) left one place in A and replace (M) with (A).
REPLACE AD	D:		(A) + (M)→A, M
REPLACE AD	D ONE:		(M) + 1→A, M
HALT:			Stop computer operation.

`

# PROGRAMMING EXAMPLE: DUPLICATE PAPER TAPE

Memory Location	Content	Comment
0000	7507	External Function: select paper tape reader input
0001	7210	Input Instruction: read in two frames
0002	0072	Terminating Address + 1
0003	7505	External Function: select paper tape punch output
0004	7305	Output Instruction: punch out two frames
0005	0072	Terminating Address + 1
0006	6506	(A) Non-Zero Jump: go back to the instruction at location 0000
0007	4102	Function Code to Select Reader Input (used by instruction at 0000)
0010	4104	Function Code to Select Punch Output (used by instruction at 0003)
0011	0070	Starting Address for Input and Output Area (used by instructions at 0001 and 0004)

# PROGRAMMING AIDS

160 Ass	embly Program (OSAP):	A two pass symbolic assembly program and assembly correction program.				
Service	Routine Library:	A set of general purpose programs for input, output, and translation of data and programs.				
Library	of Subroutines:	A set of arithmetic routines and elementary function routines.				
Interpre	etive Arithmetic Packages:	The following routines employ an extremely fast interpretation program to perform arithmetic operations on extended precision operands.				
	Binary:	22 bit fractional arithmetic.				
	Binary Floating Point: (FPP-33)	33 bit fraction, 10 bit exponents.				
	Decimal Arithmetic: (BCK)	3N digit decimal operands.				
	Decimal Floating Point: (CALINT)	3 digit exponent and 9 digit fraction.				

.

# CONTROL DATA CORPORATION MODEL 160 COMPUTER OUTPUT INPUT CHANNEL CHANNEL INPUT-OUTPUT SYSTEM #1 > PAPER TAPE PUNCH PAPER TAPE INPUT-OUTPUT READER SYSTEM #2 INPUT-OUTPUT SYSTEM #3 INPUT-OUTPUT SYSTEM #4 INPUT-OUTPUT SYSTEM #5

# INPUT-OUTPUT SYSTEMS, FUNCTIONAL BLOCK DIAGRAM

As many as five of the following input-output systems may be connected to the Control Data 160.

Magnetic Tape System

One to four 163 tape handlers may be associated with the same magnetic tape system. Character transmission rate is 30 kc.

or

One to four 164 tape handlers may be attached to each magnetic tape system. Character transmission rate is 15 kc.

In both cases there is complete compatibility with IBM magnetic tape units.

Typewriter System

A Soroban modified IBM electric typewriter is operated on-line. The computer accepts input at normal typing speeds and prints output data at a rate of 10 characters per second.

## 1606 High Speed Line Printer System

This output system operates at speeds up to 1000 lines per minute in an alpha-numeric mode.

1609 Punched Card System

Punched card input and output is provided by an IBM 521, or 523 card read-punch unit.

#### 1610 Adaptor

Punched card input is provided by an IBM 088. Punched card output is through an IBM 523. For on line printing the 407 is used.

# 1607 Magnetic Tape System

In a satellite system, the 1607 magnetic tape system provides communication between a 1604 computer and a 160 computer.

#### Real Time Clock

A continuously running clock provides programmed real time information.

#### Communication Line Buffer

Allows direct hook up of Teletype input lines to the 160. Other forms of communication can be handled in similar manner.

#### THE SATELLITE COMPUTER SYSTEM

#### INTRODUCTION

General purpose computers have emerged as the most consistently economical and dependable devices in the industry. The reasons behind this emergence are numerous and strongly support new ways of exploiting these computers.

Control Data's two general purpose computers, the small-scale 160 and the large-scale 1604, offer a unique new approach in the Satellite Computer System. It will be as difficult to describe all the potential uses of this system as it is to describe the different uses of the 1604 alone. Some uses should become obvious as the concept is described below.

### BASIC SATELLITE COMPONENTS

Figure 1 shows the basic satellite system of the 160 and 1604 computers and the 1607 magnetic tape subsystem. In this combination, the two computers can share the magnetic tape unit properties. The two computers could be connected to each other directly, but with the loss of certain advantages which will become evident.

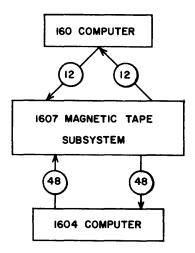


Figure 1. Basic Satellite System

As shown in Figure 1, the 160 communicates on a 12-bit two-way channel, and the 1604 communicates on two 48-bit channels. Dealing first with the 1604, these two 48-bit channels provide the means of writing on tape and simultaneously reading from tape. Within the 1607 there are two complete channel controls, one for the write channel and one for the read channel. These controls are largely independent of each other as shown in Figure 2.

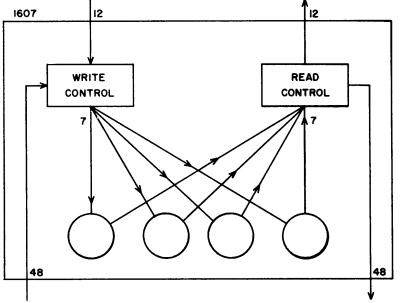


Figure 2. 1607 Controls

The four magnetic tape handlers are shown as circles with connection to the write and read controls. Data is recorded in six bits plus parity, commonly referred to as character-serial. Each 48-bit word is made up of eight characters (six bits each) with no parity. To record one 48-bit word therefore, the word is disassembled as shown in Figure 3, the upper six bits first, etc. A parity bit is added at this point.

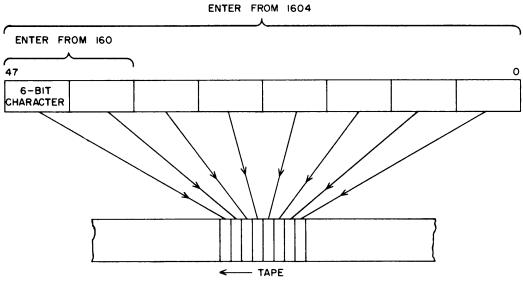


Figure 3. Disassembly of Words Into Characters

To read tape, the characters are read, checked for parity, and assembled into the 48-bit word, first character to the upper six bits, etc. When reading or writing on the tape, one 48-bit word is transferred between the 1604 and 1607 for every eight characters on the tape. The rate of transfer is dependent on the tape speed and the recording density. These are 150 inches per second and 200 per inch respectively. Therefore, the characters pass the head at 30,000 per second and 48-bit words transfer at 3750 per second.

The above system of channel controls in the 1607 are easily adapted to handle 12-bit words from the 160 computer. The 12 bits are positioned in the upper two character positions of the 48-bit register (see Figure 3). In this case, the upper six bits are recorded first, then the lower, followed by another word transfer from the 160. Again characters pass the head at 30,000 per second but 12-bit words transfer at 15,000 per second.

Briefly summarizing the above, the 1607 tape subsystem allows either the 160 or 1604 computers access to the tape handlers. The nature of the read and write controls allows each to be used with a great deal of independence. Therefore, the read channel may be used by the 160 while the write channel is used by the 1604, and vice versa. The read or write control may be used by only one computer at a time.

An added feature of the 1607 not shown in figure 2 is a 6-bit path from the write channel control to the read channel control. This path bypasses tape completely and allows for a direct transfer of data between the computers. When using this path, the write control is assigned to one computer, and the read control is assigned to the other. Twelve-bit words from the 160 are disassembled into characters in the write control, passed to the read control, assembled into 48-bit words and transferred to the 1604. Similarly 48-bit words from the 1604 are disassembled into characters in the write control, passed to the 1605. Since the read control, assembled into 12-bit words and transferred to the 1600. Since this path does not use magnetic tape, the rate of transfer is dependent only on the read and write controls and the transfer rates of the two computers. These rates are listed below:

1604 Word Rate (8 characters)	5,000/sec. minimum
160 Word Rate (2 characters)	50,000/sec. maximum 78,000/sec.

This requires the read and write controls to operate at 156,000 characters per second maximum and 40,000 characters minimum.

The following operations are available:

- ... Transfer from 1604 to 160
- ... Transfer from 160 to 1604
- ... Read tape x to 1604 while write tape y from 1604
- ... Read tape x to 1604 while write tape y from 160
- ... Read tape x to 160 while write tape y from 1604
- $\ldots$  Read tape x to 1604
- $\dots$  Read tape x to 160
- ... Write tape y from 1604
- ... Write tape y from 160

# SATELLITE PROGRAMMING

## Independent Operation

A method of operation is to assign the 1607 tape subsystem to either of the two computers. With this method the effect is to organize two independent computer systems. Programs can run in both systems without fear of interplay between the two. Although it may appear to be a trivial interconnection of equipments, the convenience of placing the 1607 in either system is important.

With an independent operation, the control and transfer of data to and from magnetic tape is accomplished exactly as in a non-satellite system. The following external functions apply:

Select	1604 Code	160 Code
Select read tape n, binary	320n1	50n1 *
Select read tape n, coded	320n2	50n2 *
Read selected read tape, binary	32001	5001
Read selected read tape, coded	32002	5002
Interrupt when selected read tape ready	32004	-
Rewind selected read tape	32005	5005
Backspace selected read tape	32006	5006
Rewind selected read tape, interlock	32007	5007
Select write tape n, binary	420n1	60n1 *
Select write tape n, coded	420n2	60n2 *
Write selected write tape, binary	42001	6001
Write selected write tape, coded	42002	6002
Write end-of-file mark	42003	6003
Interrupt when selected write tape ready	42004	-
Rewind selected write tape	42005	6005
Backspace selected write tape	42006	6006
Rewind selected write tape, interlock	42007	6007
Enter status	-	6053
* Available only when 1607 manually ass	igned to the 160	

\* Available only when 1607 manually assigned to the 160.

The External Sense instruction of the 1604 obtains specific status information. The 160 computer causes all status indicators to enter as a single 12-bit word, which is examined by the 160 program. The correspondence between the 1604 Sense Codes and the bit position of each indicator in the 160 input word is a s follows:

Sense	1604 Sense Code	<u>160 Word</u>
Ready to read Read parity error Read length error End-of-file mark	32000-1 32002-3 32004-5 32006-7	X2XX XX4X - XX1X
Ready to write Write reply parity error Write reply length error End of tape marker	42000-1 42002-3 42004-5 42006-7	X1XX XX2X XXX4

Operation of the magnetic tape subsystem from either computer entails use of the above SELECT and SENSE codes. Issuance of a SELECT causes that selection to be made and subsequent motion, if any, to begin. Word transfers through the 1604 buffer system or the 160 input-output system, are made at a rate determined in the 1607 tape subsystem. The determination of unit readiness, error, etc. can be made at any time through use of the SENSE codes. Any selection made before the unit is ready is apt to be rejected.

#### **On-Line** Operation

A more powerful interconnection of the basic Satellite System allows the assignment of either computer to the tape subsystem under program control. An added feature of this programmed interconnection allows direct word transfers between the memories of the two computers without any tape motion. Programming for this interconnection is necessarily more complicated. Several additional SELECT and SENSE codes are provided specifically to aid in the on-line sharing of the 1607.

Select	1604 Code	<u>160 Code</u>
Select Read control for 160	32501	5051
Select read control for 1604	32502	5052
Select Write control for 160 Select Write control for 1604 Select Direct 1604 to 160 Select Direct 160 to 1604 Release Direct selections	$\begin{array}{r} 42501 \\ 42502 \\ 42503 \\ 32503 \\ 42500 \end{array}$	6051 6052 - - -
Select 160 action request Select Interrupt Release Interrupt Release 160 action request	42504 - 32505 -	- - 6050
Sense	<u>1604</u> Code	160 Code
Read control available Write control available	32500 - 1 42500 - 1	4XXX 2XXX
160 action request	-	XXX2
Direct 160 to 1604 Direct 1604 to 160	- -	1XXX X4XX
160 interrupt	32504-5	-

Typical operation of an on-line Satellite System assigns the 1604 as the master control. When a 160 desires a share of the 1607 or a direct transfer, it does so by interrupting the 1604. A typical sequence then follows:

- ... 160 interrupts 1604
- ... 1604 recognizes interrupt and selects a direct transfer from 160 to 1604
- ... 160 recognizes direct selection

- ... The request is transferred from 160 to 1604
- ... Any return communication is set up and transferred
- ... The 1604 releases a read or write control to the 160

When the 160 is finished, it releases the read or write control back to the 1604. Further complication may be introduced if the 1604 allows only a set time period for the 160 to use the control. In that event, the 1604 is able to withdraw the control. The action taken in the 1607 is to complete the current record (or motion).

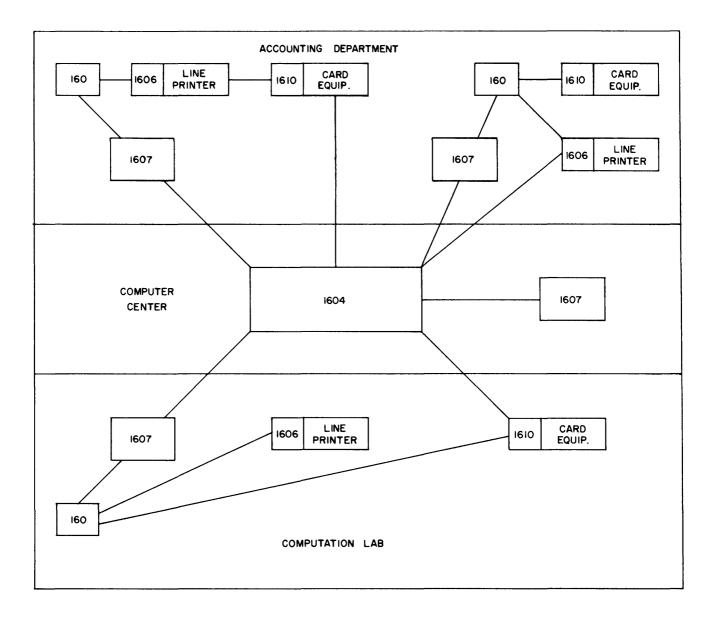


Figure 4. Typical Satellite System

## SUMMARY

A summary of main features of the Satellite System:

- ... Large-scale 1604 computer
- ... Up to six small-scale 160 computers
- ... Computers can share magnetic tape units
- ... Direct communication allows access to any part of the system from any other part
- ... Problem preparation on 160
- ... Programmed on-line or off-line 160
- ... Programmed on-line or off-line peripheral units
- ... Use of 160's as external buffer
- ... Handling of tape not necessary between on-line and off-line operations
- ... Accessibility to 160 of full computing capability of 1604
- ... Sharing of peripheral units limits costly duplication
- ... Transfers between 160 and 1604 may be direct or via magnetic tape
- ... Magnetic tape recording and read back at 30,000 characters per second from either computer
- ... Up to 158,000 characters per second direct connection between 160 and 1604

### **160 STANDARDS**

#### CONTENTS

#### 1. TERMS AND ABBREVIATIONS

- 1.1 Minimum 160 Computer
- 1.2 Standard 160 Computer

# 2. CHARACTER CODES

- 2.1 160 48-Character Codes
- 2.2 160 64-Character Codes
- 2.3 Teletype Codes
- 2.4 Console Typewriter Codes
- 2.5 Flexowriter Codes

# 3. INPUT/OUTPUT FORMATS

- 3.1 Card Formats
- 3.2 Magnetic Tape Formats
- 3.3 Paper Tape Formats
  - 3.3.1 Program Load Paper Tape
  - 3.3.2 Binary Paper Tape
  - 3.3.3 Octal Paper Tape

## 4. **PROGRAMMING STANDARDS**

- 4.1 Memory Allocations
  - 4.1.1 Temporary Storage
  - 4.1.2 Service Routines
  - 4.1.3 Resident Service Routines
- 4.2 Subroutine Entry and Exit
- 4.3 Alarms

# 5. PUBLICATIONS STANDARDS

- 5.1 Program Abstracts
- 5.2 Program Descriptions
- 5.3 Identification

#### 1. TERMS AND ABBREVIATIONS

- 1.1 Minimum 160 Computer -- The term "160 Computer" denotes a Control Data 160 have 4,096 words of core storage, a photoelectric paper tape reader, and a high-speed paper tape punch.
- 1.2 Standard 160 Computer -- The term "Standard 160 Computer" denotes a Control Data 160 having 4,096 words of core storage, a photoelectric paper tape reader, a high-speed paper tape punch, an input/output typewriter and a magnetic tape handler.

#### 2. CHARACTER CODES

2.1 160 Forty-eight Character Codes -- The codes on Table 2.1 shall be used where compatibility with off-line card-to-tape, tape-to-card, and tape-toline-printer equipment is desired. It should be noted that there is no automatic alteration in the 160 from a BCD code on magnetic tape to the corresponding BIN code, and vice-versa.

If alteration must be performed, for compatibility with tapes produced by other data processing systems or to alter information from a BCD tape to the more-easily-sorted BIN codes, the computer program shall perform the alteration, which consists of complementing the  $2^5$  bit if the  $2^4$  bit equals "1" (from left to right, the bits are denoted as  $2^5$ ,  $2^4$ ,  $2^3$ ,  $2^2$ ,  $2^1$ , and  $2^0$ ).

- 2.2 160 Sixty-four Character Codes for Anelex Printer -- The set of codes given in Table 2.2 are used in output programs for the Anelex printer.
- 2.3 Teletype Codes -- For programs producing or processing five-bit Teletype codes, the codes listed in Table 2.3 shall be used. When stored in the computer memory, the codes shall be treated as six-bit codes, by prefixing the five-bit Teletype code by a binary "0".
- 2.4 Console Typewriter Codes -- For console typewriter alarms, etc., the standard console typewriter codes listed in Table 2.4 shall be used.
- 2.5 Flexowriter Codes -- For programs employing seven-level paper tape, prepared or listed off-line by means of a Flexowriter, the six-bit Flexowriter codes listed in Table 2.5 shall be used.

2

# TABLE 2.1

					ri										
- Star	3	8co	NIB	Cras	<b>B</b>	8co	NIB	Charte	Can	8CD	Bin	Crear P	Care of	8C0	MI B
0	0	12	00	+	12	60	20	• •	11	40	40			20	60
ı	1	01	01	A	12 1	61	21	J	11 1	Ļı	<u>ы</u>	1	0 1	21	61
2	2	02	02	в	12 2	62	22	ĸ	11 2	42	42	S	02	22	62
3	3	03	03	С	12 3	63	23	L	11 3	43	43	Т	0 3	23	63
4	4	04	04	D	12 4	64	24	M	11 4	կկ	44	U	0 4	24	64
5	5	05	05	E	12 5	65	25	N	11 5	45	45	v	05	25	65
6	6	06	06	F	12 6	66	26	0	11 6	46	46	W	06	26	66
7	7	07	07	0	12 7	67	27	P	11 7	47	47	x	0 7	27	67
8	8	10	10	н	12 8	70	30	q	11 8	50	50	Y	0 8	30	70
9	9	n	11	I	12 9	71	31	R	11 9	51	51	z	0 9	31	71
	8,3	13	13	•	12 8,3	73	33	\$	11 8,3	53	53	9	0 8,3	33	73
	8,4	.14	14	)	12 8,4	74	34	*	11 8,4	54	54	.(	0 8,4	34	74

48-CHARACTER CODES

TABLE	2	•2
-------	---	----

CHAR	CODE	CHAR	CODE	CHAR	CODE	CHAR	CODE
Blank	20	F	66	V	25	<b>V</b>	15
0	12	G	67	W	26	t	16
1	01	H-	70	X	27	C	17
2	02	I	71	Y	30	L	32
3	03	J	41 41	Z	31	$\rightarrow$	35
4	04	K	42	•	73	=	36
5	05	L	43	-	ЦО	∿`∨	37
6	06	М	չդչ	+	60	$\%$ or $\lor$	52
7	07	N	45	÷	13	\$ or 7	53
8	10	0	46	(	34	$\mathbf{\Lambda}$	55
9	11	Р	47	)	74	$\checkmark$	56
A	61	Q	50	1	21	>	57
В	62	R	51	*	54	<	72
С	63	S	22	و	33	2	75
D	64	Т	23	8	00	?	76
Е	65	U	24	ŧ	14	;	77

#### ANELEX PRINTER CODES

Notes: 1. Codes within heavy lines same as Table 2-1.

application,  $\land \lor \square$  for scientific application.

TABLE	2.	3
-------	----	---

LC1	FC <sup>2</sup>	CODE <sup>3</sup>	rcj	fc <sup>2</sup>	CODE3
A	-	30	Q	l	35
в	?	23	R	4	12
с	:	16	S	bell	20
D	\$	22	т	5	01
Е	3	20	U	7	34
F	!	26	v	;	17
G	&	13	W	2	31
н	#	05	X .	/	27
I	8	<b>1</b> 4	Y	6	25
J	t	32	Z	tt	21
к	(	36	space	space	04
L	)	11	CR	CR.	02
м	•	07	FIG	FIG	33
N	,	06	LET	LET	37
0	9	03	LF	LF	10
Р	0	15	· · · · · · · · · · · · · · · · · · ·		

Notes: 1. "IC" - Letters Case

- 2. "FC" Figures Case
- 3. Octal equivalent of five-bit code given
- 4. CR Carriage Return
- 5. LET Shift to letters case
- 6. FIG. Shift to figures case
- 7. LF Line feed

#### TABLE 2.4

L. C. <sup>1</sup>	v. c. <sup>2</sup>	CODE <sup>3</sup>	L. C. <sup>1</sup>	v. c. <sup>2</sup>	CODE3
a	A	30 23 16 22 20 26 13 05 14	0	)	56 74
Ъ	В	23	1 2	*	74
c	C	10	2	@	70 64
d	D	22	5	# \$ & &	64
e	E T	20	4	*	62 66
f	F	20	4 5 6	70	00
g h	G	13 07	0	¢	72 60
	n T	05	(		00
i	± •	14	8 9	7	55
j	U Tr	32	У	(	31
k l	E F G H I J K L	32 36 11	-	?	52
m	M	07	/	ł	44 E).
n	N		و ب		54
0	0	03	•	0	10
		15	•	•	42 50
d d	۵.	35	CR	CR	15
r	Ř	12	UC	UC	17
S	S	24	IC	IC	57
t	P Q R S T U V	06 03 15 35 12 24 01	BS	BS	6i
u	U	34	=	*	02
v		17	TAB	TAB	33 37 54 46 20 57 71 21 40 50 50 50
W	W	31 27	SPACE	SPACE	04
x	X	27			
У	Y Z	25 21			
Z	Z	21			

#### CONSOLE TYPEWRITER CODES

Notes: 1. L.C. = Lower case 2. U.C. = Upper case 3. Code = Octal equivalent of six-bit code 4. CR = Carriage return 5. LC = Shift to lower case 6. TAB = Move to next tabulator stop 7. UC = Shift to upper case 8. BS = Back-space

TABLE	2.5
-------	-----

FLEXOWRITER CODES

UC	TC	CODE	UC	IC	CODE
A	a	30	Y	У	25
В	Ъ	23	Z	Z	21
с	с	16	0	0	56
D	d	22	1	l	74
E	e	20	2	2	70
F	f	26	3	3	64
G	g	13	4	Ц	62
н	h	05	5	5	66
I	i	1/1	6	6	72
J	j	32	7	7	60
к	k	36	8	8	33
L	l	11	9	9	37
м	m	07	-	-	52
N	n	06	1	/	կկ
0	0	03	(	)	54
P	P	15	+	و	46
Q	q	35	=	٠	42
R	r	12	:	;	50
S	8	24	CR Upper C	ase (UC)	45 47
Т	t	וס	Lower Ca	ase (LC) ace (BS)	41 57 61
υ	u	34	Color SI Tabulate	nift (CS)	57 61 02 51 43
v	v	17	Stop Space	2 (IW)	43 · 04
W	W	31	Tape Fee Delete	ed	00 77
X	x	27	Detend		

 Leader = Blank Tape, Delete = Deleted Character, Stop = Stop Flexowriter reader,
 10, 40, 41, 53, 55, 63, 65, 67, 71, 73, 75, and 76 - illegal Notes:

# 3. INPUT/OUTPUT FORMATS

- 3.1 Card Formats -- The standard card, for programming purposes, shall be the 80-column, 12-row card in which information is represented by a pattern of rectangular holes. Alphanumeric data (letters, numerals, and special symbols) shall be entered or punched on standard 80-column cards in the card codes described in Section 2.
- 3.2 Magnetic Tape Formats -- The standard magnetic tape shall be one-half inch plastic tape, carrying data on six levels and either an odd or an even parity (check) bit on a seventh level. Recording shall be in the form of variable-length records. The load point (beginning) and end of the tape shall be marked by reflective coatings.

A special mark, consisting of an even-parity 17 code, shall be used to denote "end-of-file".

No restrictions shall be placed on record length or format other than a record shall be more than one character long; however, when optional tape or card input or output is desired, the information written onto the tape, when examined frame-by-frame, should duplicate the column-by-column (or half-column-by-half-column) information on the corresponding card format.

- 3.3 Paper Tape Formats -- The standard paper tape shall be non-oiled, 0.875" wide seven-level perforator tape.
  - 3.3.1 Program Load Paper Tape

The program load format requires that the first two frames following the blank tape leader contain the insert address of the block of data. The first frame of the insert address must also contain a seventh level hole. The two frames following the insert address must be blank. The block of bi-octal data is then recorded on the following frames with the first frame of each word containing a seventh level hole. At the end of the data block, up to ten blank frames of tape are allowed before the next insert address without coming to a program stop.

- 3.3.2 Binary Paper Tape -- Binary paper tape, sometimes called "bi-octal". Bi-octal paper tape can be read directly into the computer. Place initial address into the P register, set Load-Clear switch to LOAD and press the Run switch. Every other frame contains a seventh level hole. The absence of the seventh level hole terminates the read. P is advanced by one for each new word read. P is advanced by one for each new word read, with the exception of the first.
- 3.3.3 Octal Paper Tape -- The octal paper tape format, often called the "Flex-Load" format, is produced by or is reproducible on a Flexowriter.

# 4. PROGRAMMING STANDARDS

- 4.1 Memory Allocations
  - 4.1.1 Temporary Storage -- Computer locations 0070 through 0077 (octal) shall be used for temporary storage. Storage locations 0-77 are unique in their use for direct and indirect addressing because they can be referred to by an instruction any place in storage. These locations should be reserved for use as indirect addresses and as counters which are used by more than one routine. Certain locations should be reserved for subroutine return addresses.

To maintain compatibility with Control Data Corporation programming aids the following conventions will be observed:

- 1) Locations 70 to 77 will be used as transient locations within a subroutine. The subroutines will have to preset these locations before using them.
- 2) Location 0 to 1 will be used as the entry to a program where the instructions are:

Locations	Contents
0000	7001
0001	Address of Program

3) Locations 2 through 7 will be used for subroutine exits.Location 7 is the exit for the highest-order subroutine, 6 the next lowest, and so forth.

- 4) Locations 10 to 67 may be used as permanent storage by any program.
- 4.1.2 Service Routines -- Service routines will be distributed in relocatable binary or symbolic assembly language.
- 4.1.3 Resident Service Routine -- Computer locations 7400-7776.
   Locations 7400 to 7776 are used by service routines. Any programmer wishing to use these services should not use these locations in his program.
- 4.2 Subroutine Entry and Exit
  - 4.2.1 Subroutines shall be entered with A containing the address of the first parameter. Additional parameters will be in successive locations.

Return shall be to the location following the last parameter.

- 4.3 Alarms -- Any alarm routine shall first store the contents of all registers, next perform the alarm operations, and finally restore the registers.
- 5.1 Program Abstracts -- Abstracts shall contain the following:

160 identification (as specified in Section 5.5)
Purpose (Brief)
Space Required

- 5.2 Program Descriptions (Detailed)
  - 5.3.1 The published material for each routine shall constitute a distinct package, separate from material for all other routines; this shall be done to facilitate revisions and republication of the material for one routine without the necessity for republishing others.
  - 5.3.2 The published material for each routine shall consist of the following:
    - A. IDENTIFICATION

Title Identification (as specified in Section 5.5) Category Programmer Date

- B. PURPOSE -- A BRIEF DESCRIPTION
- C. USAGE
  - 1. Calling Sequence, or Operational Procedure
  - 2. Arguments, or Parameters
  - 3. Space Required (decimal and octal)
  - 4. Temporary Storage Requirements (decimal and octal)
  - 5. Alarms, or Print-Outs
  - 6. Error Returns, or Error Codes (left in accumulator or elsewhere)
  - 7. Error Stops
  - 8. Input and Output Tape Mountings
  - 9. Input and Output Formats
  - 10. Timing
  - 11. Accuracy
  - 12. Cautions to User: (e.g., do not step through routine, etc.)
  - 13. Equipment Configuration
  - 14. References
- D. METHOD OR ALGORITHM -- A BRIEF DESCRIPTION OF THE MATHEMATICS
- E. FLOW CHART

If any of the above items are not applicable, the item will not appear. The numbering system will be maintained.

- 5.2.3 The master copy of the published material for a routine shall be furnished to Control Data Corporation in a form that they specify.
- 5.2.4 Each routine shall also be stored and distributed in relocatable binary or symbolic assembly language.
- 5.3 Identification

Each program shall be identified on the program description and on the abstract by a designator consisting of the following parts:

- 1. Classification Code
- 2. Sequence number
- 3. 160 reference number

# 5.3.1 Classification Code

The classification code shall consist of letters which identify the class to which the routine belongs according to the following list:

- 1. L Library routine
- 2. RS Resident service routine
- 3. S Service routine
- 4. T Test routine

# 5.3.2 Sequence Numbers

Three digits. The sequence number is assigned according to the order in which it was submitted.

# 5.3.3 Reference number

The reference number consists of the number 160 with a decimal point followed by 3 digits which are assigned in order of origination of the routine. The reference number is an index number which can be used in ordering or refering to any of the routines.

TITLE: Tape Leader Preparation IDENTIFICATION: S 001 (Replaced by S 024) CATEGORY: Service Routines PROGRAMMER: J. A. Pederson DATE: August 1960

# B. PURPOSE

Used to prepare tape leaders which identify program tapes. The characters 0 to 9, as S,T,P,R, -,., can be punched on a tape leader.

### C. USAGE

- 1. Operational Procedure
  - a. Load program starting at location zero.
  - b. Master Clear, turn on the punch and start. The program will punch two frames of leader.
  - c. Place in A the desired character to be punched from the following table.
  - d. Push Run switch. The program will punch the character and stop.
  - e. After preparing the leader on the punch, run out about two inches and then the desired program may be copied.

If the program is internal the resident service routine may be used to punch out the information from core storage. By clearing and starting at location 0050, the information on the photoelectric paper tape reader may be repunched on the high speed punch.

Character Code in A Register:

0	0
1	l
2	2

160.010

S 001 - 1

Character	Code	in	А	Register	(Cont.)	)
-----------	------	----	---	----------	---------	---

3	3
4	4
5	5
6	6
7	7
8	10
9	11
	12
S	13
Т	14
P	15
-	16
R	17

3. Space required  $3ll_8 = 20l_{10}$  locations

4. Temporary Storage Requirements - 7 locations

10. Timing - Output approximately 60 frames per second

14. Equipment Configuration - Minimum 160 computer

TITLE: Duplicate Paper Tape IDENTIFICATION: S 003 CATEGORY: Service Routines PROGRAMMER: J. A. Pederson DATE: August 1960

B. PURPOSE

This routine duplicates information on paper tape from the photoelectric reader to the high speed punch.

- C. USAGE
  - Operational Procedure The routine floats and may be loaded anywhere in memory.

a. Load, set P = any arbitrary address.

7507	select reader
7210	read 2 frames
0072	
7505	select punch
7305	punch 2 frames
007 <b>2</b>	
6506	go back
4102	reader code
4104	punch code
0070	start of $I/0$

b. Master Clear

- c. Set P = starting address selected
- d. Turn on reader and punch
- e. Place tape to be duplicated in the reader

- f. Press Run switch
- g. To stop duplication return switch to center. The duplication process stops automatically after the tape in the reader has been read.
- 3. Space required 128 = 1010 locations
- 13. Equipment Configuration Minimum 160 computer.

160.012

TITLE: Paper Tape Duplicator IDENTIFICATION: S 013 (Replaced by S 023) CATEGORY: Service Routines PROGRAMMER: L. Kuller DATE: August 1960

B. PURPOSE

The program is used to generate and verify copies of an original paper

tape.

- C. USAGE
  - 1. Operational Procedure
    - 1. Load the tape containing S 013 beginning at location zero.
    - 2. Load Mode Stop

P=0072

A=0073

The program functions in three modes.

Load Tape - Makes an image of the tape in the memory of the computer. Verify Tape - Compares the original tape, or any of the copies, with the image of the original tape stored in memory.

Punch Tape - Punches duplicate paper tapes from the image stored in the computer memory.

- a. Load Tape
  - 1. Master Clear
  - 2. Insert tape to be duplicated into reader
  - 3. Press Run switch.
  - 4. Program Stop

P=0034

## S 013 - 1

A=0000

Z=7707

Program Stop occurs after the computer has read twenty blank frames of tape. To continue on the same tape push the Run switch after returning it to the center position. Restarting may be done as many times as necessary unless an overflow occurs.

5. Overflow condition - More than 4037 frames of punched paper tape have been entered.

P=0023

A=0000

Z=7750

After an overflow stop the program readies itself to read a new tape into the memory if the Run-Step switch is returned to the center position and then to the RUN position.

## b. Verify Tape

- 1. Set P=0001
- 2. Turn on reader and insert tape to be verified.
- 3. Press Run switch
- 4. Discrepancy stop

P=0064

A=the image for that frame in memory

Z=0007

The program will continue to check the remainder of the tape if the Run switch is returned to the center position and then to the RUN position.

5. Program Stop

P=0054

A=0000

Z=7720

The Punch Tape mode is selected after the program stop by returning the Run-Step switch to the center position and then to the RUN position.

- c. Punch Tape
  - 1. Start Punch Motor
  - 2. Set P to 0002
  - 3. Press Run switch
  - 4. Computer stop

P=0060

A=last address in the field

Z=7710

The Verify Tape mode is selected after the program stop by returning the Run-Step switch to the center position and then to the RUN position

- 3. Space Required  $728 = 58_{10}$  locations
- 13. Equipment Configuration Minimum 160 Computer.

TITLE: Resident Service Library (SLOOP) IDENTIFICATION: RS 016 (Replaced by RS 022) CATEGORY: Service Routines PROGRAMMERS: L. Kuller DATE: July 1960

## B. PURPOSE

These routines enable the operator to read instructions into the 160 memory from punched paper tape, dump the contents of the memory on punched paper tape or on the on-line typewriter, and verify the accuracy of the punched paper tape. The resident service library of the 160 computer is composed of the following service routines:

Program	Load	Bi-Octal	Punch
Program	Punch	Bi-Octal	Verify
Program	Verify	Flex Dump	ò

# C. USAGE

1. Operational Procedure

Load the tape containing SLOOP starting at location 7400 with the Load-Clear switch in the LOAD position. The P Register will contain 7776 when loading is completed.

- a. Program Load Program Load is used to enter blocks of data in program load format into the memory of the 160 computer from punched paper tape.
  - 1. Set the P Register to 7400
  - 2. Turn on the reader and insert tape
  - 3. Press the Run switch
  - 4. Program Stop

A=0000

**P=**7767

Z=7707

5. Format Error

P=7755

A=0000

Z=0007

After a format error tape must be removed from the reader because the program will <u>not</u> accept the remainder of the tape. The Program Load format requires that the first two frames following the blank tape leader contain the insert address for the block of data. The first frame of the insert address must also contain a seventh level hole. The two frames following the insert address must be blank. The block of bi-octal data is recorded on the following frames with the first frame of each word containing a seventh level hole. At the end of each data block, up to ten blank frames are allowed before the next insert address without coming to a program stop.

- b. Program Punch Program Punch is used to punch out portions of the 160 memory on paper tape in a form suitable for reloading by the service routine Program Load.
  - 1. Start Punch Motor
  - 2. Set P Register to 7401
  - 3. Place the initial address of the region to be punched in A Register.
  - 4. Press Run switch

5. Computer will stop with

P=7607

**A=0000** 

Z=7701

- Place the address of the last word to be punched in the A Register.
- 7. Press Run switch; program will punch blocks of 64 words where the block division is at addresses divisible by 64, i.e., octal XXOO. A blank leader and trailer will also be punched. Program Stop - Operation completed

P=7604

A=0000

Z=7707

- c. Program Verify Program Verify is used to compare the data on punched paper tape in the Program Load format with the current contents of the 160 memory.
  - 1. Set the P Register to 7402
  - 2. Place tape in the reader which must be turned on.
  - 3. Press Run switch.
  - 4. Discrepancy Computer stops. A contains the address of the discrepancy. Return Run switch to center position and press again to RUN. Program will check the remainder of the tape.
  - 5. Format Error Computer stops. Remove the tape from the reader because the program will not accept the remainder of the tape.
  - 6. At the end of a data block, up to ten blank frames are allowed before the next insert address without coming to a program stop. RS 016 - 3

Discrepancy

P=7731

A=address of discrepancy

Z=0001

Format Error

P=7755

A=0000

Z=0007

Program Stop

**P=**7767

A=0000

Z=7707

- d. Bi-Octal Punch Used to punch out portions of the 160 memory on paper tape in bi-octal format.
  - 1. Start Punch Motor

2. Set P Register to 7403

- 3. Set A Register to initial address of the region to be punched
- 4. Press Run switch
- 5. Computer will stop with

P=7417

A=0000

Z=7701

- 6. Set A Register to last address to be punched
- 7. Press Run switch again
- 8. Program Stop

P=7414

A=0000

RS 016 - 4

The program will punch a blank leader followed by the specified region of memory and a blank trailer.

- e. Bi-Octal Verify Used to compare bi-octal data on punched paper tape with the current contents of the 160 memory.
  - 1. Set P=7404
  - 2. Set A=location of first data word on the paper tape
  - 3. Turn on reader and insert paper tape
  - 4. Press Run switch. Tape will be checked against current contents of the computer's memory.
  - 5. Discrepancy Computer stops.

P=7731

A=address of the discrepancy

Z=0001

To continue return switch to neutral and then RUN.

6. Format Error

P=7755

A=0000

Z=0007

Remove tape because program will not accept the remainder

7. Program Stop

P=7767

A=0000

Z=7707

Occurs when the eleventh blank frame on the trailer is encountered.

f. Flex Dump - Produces a punched paper tape of a program suitable for off-line listing on a Flexowriter, or to print the listing directly on the on-line typewriter.

RS 016 - 5

- 1. Set P=7405
- 2. Set A=initial address of region to be listed
- 3. Press Run switch
- 4. The computer will stop with

P=7462

A=0000

Z=7701

- 5. Set A=last address to be listed
- 6. Press Run switch again
- 7. Program Stop

P=7466

A=0000

Z=7702

8. Set program option in A Register

A=0000 Punch listings on paper tape for off line printing A=0001 Punch listings on paper tape with tab code and stop code following each listing.

- 9. Turn on proper output device
- 10. Press Run switch again

Flex Dump will produce the specified listing allowing up to 48 listings on each page, with a double space following each listing with an address divisible by eight. Each listing shows the address where the information was stored (4 digits) followed by the information (4 digits). A stop code is punched at the end of each page when a punch option is chosen. When the on-line typewriter option is selected, computer operation stops at the end of each page to allow the operator to change paper. When

RS 016 - 6

this occurs P=7545; A=0002; Z=7703. When a punch option is chosen a blank leader and a trailer are punched in addition to the listings.

- 3. Space Required  $3768 = 254_{10}$  locations
- 4. Temporary Storage Requirements Locations 0070 through 0077
- Alarms or Print Outs Discrepancy or format error. See discussion of the routines.
- 7. Error Stops Machine stops on discrepancy or format error. For octal display on the console see discussion of routines.
- Input/Output Tape Mountings Paper Tape Punch under program control,
   P/T Reader under load mode or program control. See discussion of routines
- 9. Input/Output Format Output controlled by program. Input bi-octal format or program load format.
- Timing Output approximately 60 frames per second. Input approximately
   350 frames per second.
- 12. Caution to user Locations 7400 to 7776 are used by the service routines which make up SLOOP. Do not use these locations in the program. The contents of location 7777 cannot be loaded, verified, punched or listed by any of the service routines in SLOOP unless it is the first location of the selected region.

Temporary storage location contents may be altered if a service routine in SLOOP is used.

14. Equipment Configuration - Minimum 160 Computer.

TITLE: Flexo

IDENTIFICATION: RS 017 (Replaced by RS 022)

CATEGORY: Service Routines

PROGRAMMERS: L. Kuller

DATE: August 1960

### B. PURPOSE

- 1. Read instructions into the memory from punched paper tape prepared on a Flexowriter.
- Dump the contents of memory on punched paper tape for off-line listing in a Flexowriter.
- 3. Dump the contents of memory directly on the on-line typewriter.
- 4. Verify the accuracy of punched Flexowriter tape.
- 5. Dump the contents of memory on punched paper tape in bi-octal format.

The following Service Routines are included in Flexo:

Flex Load Flex Dump

Flex Verify

Bi-Octal Punch

- C. USAGE
  - 1. Operational Procedure -

Load the tape containing Flexo starting at location 7400 with the Load-Clear switch in LOAD position. The P and A Register will contain 7776 when loading is completed.

a. Flex Load - This program reads 160 tapes prepared on a Flexowriter or by the Flex Dump program and stores them in the locations as specified by the tape.

160.014

RS 017 - 1

- 1. Turn on reader and insert flex tape.
- 2. Set P=7400
- 3. Press Run switch
- 4. Program Stop

P=7711 A=7711 or 0000

Z=7707

- b. Flex Dump Used to produce punched paper tape listings of a program suitable for off-line printing on a Flexowriter, or to print the listing directly on the on-line typewriter.
  - 1. Set P=7405
  - 2. Set A=initial address of the region to be listed
  - 3. Press Run switch
  - 4. Computer will stop with

P=7466

A=0000

Z=7702

5. Set the program option in A as follows:

A=0000 Punch listings on paper tape for off line printing A=0000 Punch listings on paper tape with tab code and stop code following each listing.

A=0002 Print listings on the on-line typewriter

- 6. Turn on the proper output device
- 7. Press Run switch

If the typewriter is selected the computer will stop at the end of each page to permit change of paper.

P=7545

A=0002

Z=7703

To continue the program return the Run switch to center position and then to RUN position.

- c. Flex Verify The program is designed to check the 160 tapes prepared on a Flexowriter or by the Flex Dump program against the current contents of the 160 storage locations specified by the tape.
  - 1. Turn on reader
  - 2. Insert tape on the blank leader
  - 3. Set P=7401
  - 4. Press Run switch
  - 5. Discrepancy Computer stops

P=7732

A=address where discrepancy was found

Z=0001

6. Program Stop

P=7711

A=0000 or 7711

Z=7707

- d. Bi-Octal Punch Used to punch out portions of the 160 memory on paper tape in a form suitable for re-loading with the Load-Clear switch in the LOAD position.
  - 1. Start Punch motor
  - 2. Set P=7403
  - 3. Set A=initial address of the region to be punched
  - 4. Press Run switch

5. Computer stops

P=7417

A=0000

Z=7701

- 6. Set A=last address of last word to be punched
- 7. Press Run switch after returning it to center postion
- 8. Program Stop

P=7414 A=0000

Z=7707

- 3. Space Required  $302_8 = 194_{10}$  locations
- 4. Temporary Storage Requirements Locations 0070 through 0077
- 7. Error Stops See Flex Verify for Discrepancy stop
- 13. Caution to User The service routines which make up SLOOP cannot be in the 160 memory simultaneously with Flexo. Flexo uses locations 7400 through 7776 and they should not be used by any program. The contents of location 7777 cannot be punched by Bi-Octal Punch or listed by Flex Dump unless it is first location of a selected region. Location 7777 can not be loaded or verified by Flex Load and Flex Verify unless it is referenced in eight digit format. If location 7777 is referenced in the four digit format the data will be stored at location 0000.
- 14. Equipment Configuration Minimum 160 Computer. If Flex Dump with the typewriter option is chosen an electric typewriter must be provided.

15. References - See RS 022 which replaces RS 017.

TITLE: Flex Load and Flex Verify IDENTIFICATION: S 018 CATEGORY: Service Routines PROGRAMMER: L. Kuller DATE: September 1960

## B. PURPOSE

Flex Load is designed to read 160 program tapes prepared on a Flexowriter or by the Flex Dump program and store them in memory at addresses specified by the tape.

Flex Verify is designed to check 160 program tapes prepared on a Flexowriter or by the Flex Dump program against the current contents of the 160 storage locations as specified by the tape. The program indicates any discrepancies that are found.

# C. USAGE

- 1. Operational Procedure
  - a. Turn on reader
  - b. Insert tape someplace on blank leader
  - c. Flex Load set P=0400

Flex Verify set P=0401

- d. Press Run switch
- e. Discrepancy stop (Flex Verify) P=0434

A=address of the discrepancy Z=0001

f. Program Stop

P=0414

Z=7707

S 018 - 1

# 160.016

- 3. Space Required  $177_8 = 127_{10}$  locations
- 4. Temporary Storage Required Locations 0072 through 0077
- 12. Caution to User Location 7777 can not be loaded or verified by these programs unless it is referenced in the eight digit format. If 7777 is referenced in the four digit format the data will be stored at location 0000.
- 13. Equipment Configuration Minimum 160 Computer
- 15. References See RS 022 for a discussion of tape preparation and format.

TITLE: Flex Tape to Magnetic Tape Converter IDENT NUMBER: S 019 CATEGORY: Conversion Routine PROGRAMMER: L. Kuller DATE: August, 1960

# B. PURPOSE

Produce a copy of a Flexowriter tape on magnetic tape in a form suitable for listing.

- C. USAGE
  - 1. Operational Procedure
    - a. Load program tape S 019
      - 1. Turn on reader, insert tape and set P=0000.
      - 2. Set Load switch and press Run.
      - 3. First stop

P=0004

A=1111

Z=0000

4. Set P=1000, press Run switch

5. Program Stop

P=1177

A=0000

#### Z=0000

- b. Convert Flexowriter tape to magnetic tape
  - 1. Turn on reader and insert Flexowriter tape.
  - 2. Set CODED parity selection on magnetic tape unit.

S 019 - 1

160.022

- 3. Set P=1000
- 4. Press Run switch
- 5. Program Stop (16 consecutive blank frames read)

P=1021

A= 0000

Z=7707

- 6. Option-write end-of-file mark, clear computer and press Run switch.
- 7. To convert more Flexowriter tape, return Run switch to center and then to RUN.
- 3. Space required  $204_8 = 132_{10}$  locations
- Error parity, routine attempts to write output block on tape until the error disappears.
- 13. Equipment Configuration Minimum 160 computer with magnetic tape units.

# D. METHOD

Punched paper tape characters are translated into equivalent line printer codes. If there is no equivalence, the punched paper tape character is ignored. When a CR is read, blank codes to fill the 120 character line printer line are inverted on the magnetic tape. The output from the 160 is copies on magnetic tape with parity checking.

TITLE: Floating Bi-Octal Punch and Floating Bi-Octal Verify IDENTIFICATION: S 020 CATEGORY: Service Routines PROGRAMMERS: L. Kuller DATE: September 1960

## B. PURPOSE

Floating Bi-Octal Punch is used to punch out portions of the 160 memory in bi-octal format. Floating Bi-Octal Verify compares bi-octal data on punched paper tape with the current contents of the 160 memory.

C. USAGE

- 1. Operational Procedure Load the tape beginning at any location except 7766 through 0077 with the Load-Clear switch in LOAD position
  - a. Floating Bi-Octal Punch
    - 1. Start Punch motor
    - 2. Set P=initial address of the floating bi-octal routine
    - 3. Set A=initial address of the region to be punched
    - 4. Press Run switch
    - 5. Computer stops

A=0000

Z=7701

- 6. Set A=last address to be punched
- 7. Press Run switch after returning to center position
- 8. Program Stop

A=0000

Z=7707

b. Floating Bi-Octal Verify

- 1. Set P to the third location of the region containing the floating bi-octal routines
- 2. Set A=first data word location on the tape
- 3. Turn on reader and insert tape
- 4. Press Run switch
- 5. Discrepancy Stop

A=address at which discrepancy was found Z=0001

6. Format error on the tape

Z=0007

The tape must be removed because the computer will not accept the remainder.

7. Program Stop

A=0000

Ż=7707

- 3. Space Required  $106_8 = 70_{10}$  locations
- 4. Temporary Storage Requirements locations 0074 through 0077
- 12. Caution to User The contents of location 7777 can not be verified or punched unless it is the first location of the selected region. The tape containing the bi-octal routines can not be loaded beginning at locations 7776 through 0077 since some part of the floating bi-octal will overlap temporary storage regions.
- 13. Equipment Configuration Minimum 160 Computer

TITLE: Convert Binary Coded Decimal to Binary IDENTIFICATION: L 021 CATEGORY: Information Processing PROGRAMMERS: J. Pederson DATE: August 1960

## B. PURPOSE

This subroutine will convert a binary coded decimal number of up to six digits to the equivalent binary number in 22 bit arithmetic format. The binary coded decimal number is stored one digit per word with the digit as the low order four bits of the word.

## C. USAGE

# 1. Operational Procedure

The address of the high order digits of the decimal number is specified by the contents of storage location OOLO. The number of digits in the decimal number is specified by the contents of storage location OOLL. The resulting binary number will be stored in location OOL2 and OOL3 with the high order portion of the word in OOL2. The 22 bit arithmetic format uses the high order bit of the low order

word as a buffer to catch overflows, thus this bit must be a zero and is not considered as an information bit. The low order bit of the high order word will be considered as the 2<sup>11</sup> bit.

On completion, the contents of location 10 will point one location beyond the low order digit of the decimal number. Contents of 0011 will be unchanged. The routine uses the high order four bits of location 0013 to catch the overflow from the multiply process. This overflow is added to the low order four bits of 0012. On completion of the routines,

L 021 - 1

the program reassembles words 0012 and 0013 to the 22 bit arithmetic format. The assumption in the conversion routine is that the numbers are positive. Any sign indication will have to be added later.

- 2. Argument or Parameters None
- 3. Space Required 37 locations
- 4. Temporary Storage Requirements
  - 0010 Contains address of high order digit of decimal number
  - 0011 Contains count of number of digits in decimal number
  - 0012 High order binary result
  - 0013 Low order binary result
  - 0070 Counter used in routine
  - 0077 Mask (0377)
- 10. Timing The routine takes 230.4 + 198.4 N microseconds where N is the number of decimal digits to be converted. The routine will take approximately 1.2 milliseconds to convert a five decimal digit number. The time to convert binary coded decimal information to the corresponding binary information is given in the table below. These times are derived on the assumption that the binary coded decimal information is stored one digit per word with the high order digit of the number given first.

The break in the time sequence between 3 and 4 digits, 6 and 7 digits, 9 and 10 digits is based on changing from a single to double to triple to quadruple precision binary representation.

#### CONVERSION TIME

Number of decimal digits	Conversion time in milliseconds
2	0.11
3	0.18

## L 021 - 2

# CONVERSION TIME (Cont.)

Number of decimal digits	Conversion time in milliseconds
4	1.03
5	1.23
6	1.43
7	2.6
8	2.9
9	3.4
10	5.0

•

11. Accuracy - The routine is good for up to six decimal digit numbers.

13. Equipment Configuration - Minimum 160 Computer.

TITLE: Resident Service Library IDENTIFICATION: RS 022 (Replaces RS 017) CATEGORY: Service Routines PROGRAMMERS: L. Kuller DATE: December 1960

B. PURPOSE

Selecting the proper routine enables instructions to be loaded into the memory from punched paper tape or the on-line electric typewriter; or the contents of the memory to be dumped on punched paper tape or the on-line typewriter. The accuracy of the punched paper tape may be verified and the check sum of a block of memory may be determined. The contents of memory exclusive of RS 022 may be cleared.

The following service routines comprise the resident service library:

Check Sum	Flex Tape Punch	Clear Memory
Bi-Octal Punch	Flex Tape Verify	
Bi-Octal Verify	Type Load	
Flex Tape Load	Type Dump	

## C. USAGE

- 1. Operational Procedure Load the tape of RS 022 as follows:
  - 1. Set P=7400
  - 2. Set Load-Clear switch in LOAD position
  - 3. Program Stop

P=7776 A=7776

4. If Check Sum is desired: Select Check Sum Program and sum from location 7400 through 7776; If RS 022 has been correctly loaded a check sum of 0160 will be obtained.

160.018

RS 022 - 1

- a. Check Sum Used to determine if the data or instructions are correctly stored in a specified region of memory. A check sum is performed by summing all the words within a region.
  - 1. Set P=7400
  - 2. Set A=initial address of the region
  - 3. Press Run switch
  - 4. Computer stops with P=7610, A=0000, Z=7701
  - 5. Set A=last address of the region
  - 6. Press Run switch again after returning it to center position
  - 7. Program Stop

P=7604

A=Check sum of the region

Z=7707

- 8. Compare A with known check sum
- 9. To rerun program clear A and proceed from Step 2 above.
- b. Bi-Octal Punch Used to punch out portions of the 160 memory in
   bi-octal format.
  - 1. Start Punch motor
  - 2. Set P=7401
  - 3. Set A=initial address of the region
  - 4. Press Run switch
  - 5. Computer stops with P=7624; A=0000; Z=7701
  - 6. Set A=last address to be punched
  - 7. Press Run switch after returning it to center position
  - 8. Program Stop

P=7621

A=0000

Z=7707

9. To repeat, go back to Step 3 above.

- c. Bi-Octal Verify Bi-Octal Verify is used to verify the accuracy of a tape prepared by Bi-Octal Punch.
  - 1. Set P=7402
  - 2. Set A=location of first data word on the tape
  - 3. Turn on reader and insert tape anywhere on the blank leader
  - 4. Press Run switch. Computer checks the data on the tape against the current content of the memory. The format is also verified.
  - 5. Computer stops on finding a discrepancy or format error:

P=7441

A=address where error occured

Z=0001

To continue checking the tape press Run switch after returning it to center position.

6. Program Stop

P=7432

A=0000

Z=7707

- 7. To repeat the program insert new tape into reader, set initial address and press Run switch after returning it to center position.
- d. Flex Tape Load Used to read 160 program tapes prepared on a Flexowriter, by the Flex Tape Dump program or an OSAP listing and store in the storage locations specified by the tape.
  - 1. Turn on reader
  - 2. Insert tape someplace on the blank leader
  - 3. Set P=7403

RS 022 - 3

- 4. Press Run switch. Program will store and check the information following the first carriage return character on the tape.
- 5. Computer stops on finding a discrepancy:

P=7515

A=address at which the discrepancy occured

Z=0001

6. Program Stop:

P=7470

A=0000

Z=7707

7. Repeat the program by putting a new tape in the reader. Push Run switch after returning it to the center position.

Characters O through 7, carriage return, tab, and period are recognized by the program. The illegal code 75 will cause computation to stop as explained in the paragraph on limitations (see No. 13 - Caution to user). The illegal code 76, which can be punched by OSAP, causes the program to ignore all characters on that line. All other characters are ignored by the program. The carriage return defines the beginning of a line.

Tape may be prepared in an eight digit format giving the four digits of the address followed by the four digits of the instruction or constant. A space or tab may or may not be inserted between the address and the data in this format. The program always takes the last four characters and stores them at the address specified by the first four characters.

Tape may also be prepared in a four digit format in which a carriage return followed by a tab followed by four characters of data make up the line. The program will take the four characters and store them at the next consecutive memory location following that at which information was last stored.

RS 022 - 4

If an insufficient number of digits in either format is present on a line, the data on that line will be discarded. A period appearing after a carriage return or a tab is interpreted as an end of file code and will cause the program to stop.

Example of format accepted by Flex Tape Load, Flex Tape Verify and Type Load The following format will be accepted.

1463	30 51	Comments on the program	
	41 63		
	5403	No periods are allowed except as an end of	
		file mark	
1502	6552		
	43 05		
4506	0112		
5602			
	0273		
	1783		

The period causes the program to stop.

The Flex Tape Load program would process the above tape and cause the following information to be stored in memory:

Location	Contents
1463	3051
1464	4163
1465	5403
1502	6552
1503	4305
4506	0112
5602	0273

The last entry is missing because the program ignored the 8 and rejected the data because only three recognizable characters appeared on the line.

- e. Flex Tape Punch Used to produce punched paper tape listings of a program suitable for off-line printing on a Flexowriter.
  - 1. Turn on Punch
  - 2. Set P=7404
  - 3. Set A=initial address
  - 4. Press Run switch
  - 5. Computer stops with
    - P=7677
    - A=0000

Z=7701

- 6. Set A=address of last word to be listed
- 7. Press Run switch after returning it to center position

Flex Tape Punch will produce the specified listing allowing up to 48 listings on each page, with a double space preceding each listing with an address divisible by eight. Each listing shows the address where the information was stored (4 digits) followed by a tab, followed by the information (4 digits). A stop code is punched at the end of each page. A blank leader and trailer are punched in addition to the listings.

- 8. Program Stop
  - P=7674
  - **A=0000**
  - Z=7707
- 9. To repeat insert initial address in A and press Run switch after returning it to center position.
- f. Flex Tape Verify Used to verify the accuracy of a tape prepared

RS 022 - 6

by Flex Tape Punch.

- 1. Turn on reader
- 2. Insert Flexowriter tape into reader someplace on the blank leader.
- 3. Set P=7405
- 4. Press Run switch. On encountering a carriage return the program will begin assembling information according to the format rules given under Flex Tape Load. It will check this information against the current contents of the memory.
- 5. Discrepancy Computer stops

P=7515

A=address of discrepancy

Z=0001

Press Run switch after returning it to center position. Program will continue to check the rest of the tape.

6. Program Stop

P=7470

A=0000

Z=7707

- 7. To repeat the program insert a new tape in the reader and press the Run switch after returning it to center position.
- g. Type Load Used to store data received from the on-line electric typewriter.
  - 1. Turn on the electric typewriter
  - 2. Put Operation Mode switch into CLEAR position
  - 3. Press Operation Mode switch into COMPUTER position. The ready light should be on and the Input Request light off.

RS 022 - 7

- 4. Check to ensure Input Disconnect switch is in center position.
- 5. Set P=7406
- 6. Press Run switch. The status indicator will immediately show an input (IN) condition. The input request light and the ready light on the typewriter cabinet will also be on.
- 7. Type in instructions and data using the format described in the Flex Tape Load program.
- 8. Discrepancy Computer stops

P=7515

A=address of the discrepancy

Z=0001

To continue the program press the Run switch after returining

it to the center postion.

- 9. End of File code typed. Computer stops
  - P=7470
  - **A=0000**
  - Z=7707
- 10. To repeat the program press the Run switch after returning it to the center position.
- h. Type Dump Produces listings of programs and data directly on the on-line electric typewriter.
  - 1. Turn on the typewriter
  - 2. Put Operation Mode switch in the CLEAR position
  - 3. Put Operation Mode switch in the COMPUTER position
  - 4. Check to ensure Input Disconnect switch is in center position
  - 5. Set P=7407
  - 6. Set A=initial address of the region to be listed

- 7. Press Run switch
- 8. Computer stops

P=7677

A=0000

Z=7701

- 9. Set A=address of the last word to be listed.
- 10. Press Run switch after returning it to center position. Type Dump will produce the specified listing allowing up to 48 listings on each page, with a double space preceding each listing with an address divisible by eight. Each listing shows the address where the information was stored (4 digits) followed by a tab, followed by the information (4 digits). Computer stops to allow the operator to change paper.
- 11. End of Page

P=7743

**A=0000** 

Z=7702

Continue by pressing the Run switch after returning it to center position.

12. Program Stop - Typewriter shows listing is completed by an end of file code (carriage return followed by a period).

P=7674

**A=0000** 

Z=7707

- 13. To repeat insert the initial address in A and press the Run switch after returning it to center position.
- i. Clear Memory Clears locations 0000 through 7377. The region

## RS 022 - 9

occupied by RS 022 and 7777 are not cleared.

- 1. Set P=7410
- 2. Press Run switch
- 3. Program Stop (0000 through 7377 clear) P= 7417 A=0000 Z=7707
- 4. Computer will start the Flex Tape Load program automatically and read a Flexowriter program tape inserted in the reader if the Run switch is pressed after returning it to center position.
- 3. Space required  $377_8 = 255_{10}$  locations
- 4. Temporary Storage Requirements Locations 0070 through 0077
- 10. Timing Output approximately 60 frames per second

Input approximately 350 frames per second

12. Caution to user - Locations 7400 through 7776 are used by RS 022. Location 7777 cannot be loaded, verified, summed, punched or listed by any of the service routines in RS 022 unless it is the first location of the selected region. Due to storage limitations in RS 022, when the illegal Flexowriter code 75 is received in the Flex Load, Flex Verify of Type Load programs, the computation stops with the computer in an OUTPUT status. If the Run-Step switch is returned to the center position, P and A will both contain 7545 and Z=7465. The Clear switch must be pressed to clear this condition.

# 14. Equipment

Configuration - Standard 160 Computer.

# 160.019

#### A. IDENTIFICATION

TITLE: Punched Paper Tape Duplicator IDENTIFICATION: S 023 (Replaces S 013) CATEGORY: Service Routines PROGRAMMERS: J. Pederson DATE: December 1960

B. PURPOSE

This program produces multiple copies of a given seven level punched paper tape.

- C. USAGE
  - 1. Operation Procedure
    - a. Enter Tape
      - 1. Turn on reader, insert S 023 tape and load starting P = 0000
      - Place tape to be duplicated on the reader and enter with
         P=0000. Tape will be read in until succeeding blank frames indicate the end of the tape.
      - 3. Program Stop

P=0214

A=0000

**Z=7701** 

- 4. If more information remains to be duplicated press switch after returning it to center position.
- Error Stop More than 6395 frames have been entered.
   P=0206

A=7777

- b. Verify
  - 1. Place tape on reader and run with P=0001
  - 2. Program Stop

P=0034

**Z=**770**7** 

3. Error Stop

P=0361

A=0000

Z=7705

## c. Punch

- 1. Turn on Punch
- 2. Set P=0002 A=number of copies desired (in octal)
- 3. Press Run switch
- 4. Program Stop

P=0320

Z=7707

The program will punch an 18 inch leader between copies.

# d. To Verify multiple copies

- 1. Place tape in the reader
- 2. Set P=0001; A=number of copies to be verified
- 3. Error Stop

P=0361

Z=7705

Tear out bad copy. Master Clear. Place tape on the reader and set P=0030. Press Run switch. Alternative method: Set P=0001, A=remainder of the tape to be verified and press Run switch. Program Stop with P=0034

Z=7707

The program will copy up to 6395 frames of seven level tape and produce the number of copies specified by the A Register. It also produces an 18 inch leader between copies. Use S 025 for tapes greater than 6395 frames.

3. Storage Requirements: Program 0000 - 0377

Tape Image 00400 - 7775

13. Equipment Configuration - Minimum 160 Computer

S 023 - 2

# 160.020

## A. IDENTIFICATION

TITLE: Tape Leader Preparation IDENTIFICATION: S 024 (replaces S-001) CATEGORY: Service Routines PROGRAMMERS: R. Olson DATE: December 1 960

#### B. PURPOSE:

Used to prepare paper tape leaders for identifying program tapes. The numerical characters 0 through 9, the letters of the alphabet, as well as  $\leftarrow$ , ), (, can be punched on a tape leader.

- C. USAGE:
  - 1. Operational Procedures Program S O24 can be loaded anywhere in memory except locations OO16 through O100. The P register will contain the initial address + 221 when loading is completed.
    - 1. Master Clear
    - 2. Turn on Punch
    - 3. Enter initial address of program in both the P and A registers.
    - 4. Press Run switch Two frames of blank leader will be punched.
    - 5. Set A to code for the desired character to be punched from the character code table.
    - 6. Press Run switch Desired character will be punched RETURN to step (5) to continue punching additional characters.

In order to space words enter 0050 into the A register in step (5) above.

S 024 - 1

The programmer must allow sufficient blank leader between his program and the program heading. Most of the resident service routines used to dump the contents of memory or reproduce paper tape are designed to prepare sufficient blank leader for spacing. CHARACTER CODES:

Character	Code	Character	Code
0	0	K	24
l	l	L	25
2	2	M	26
3	3	N	27
4	4	0	30
5	5	P	31
6	6	Q	32
7	7	R	33
8	10	S	34
9	11	Т	35
A	12	U	36
В	13	V	37
С	14	W	40
D	15	X	41
Е	16	Y	42
F	17	Z	43
G	20	<b></b>	<u>1</u> 44
Н	21	-	45
I	22	(	46
J	23	)	47
		space	50

- 2. Arguments or Parameters None
- 3. Space Required  $172_8 = 122_{10}$  locations
- 4. Temporary Storage Requirements Locations 0070 through 0076
- 10. Timing Output approximately 60 frames per second
- 12. Caution to user Nake certain that at least two inches of blank tape separate heading and program.
- 13. Equipment configurations Minimum 160 computer
- 14. Peferences See S-001 Tape Leader Preparation

- A. IDENTIFICATION
  - TITLE: Punched Paper Tape Duplicator (for tapes of more than 6395 frames)

IDENTIFICATION: S 025

**CATEGORY:** Service Routines

PROGRAMMER: R. M. Olson

DATE: February, 1961

B. PURPOSE

This routine is designed to reproduce paper tapes of more than 6395 frames by placing the paper tape image on magnetic tape.

- C. USAGE
  - 1. Operational Procedure
    - a. Load Program Tape S 025
      - 1) Place S 025 tape in the reader and set P = 0050.
      - 2) Set load switch and press run.
      - 3) Program stop
        - P = 0406
        - A = 2161
        - Z = 0000
    - b. Enter Tape to be Duplicated
      - 1) Place tape to be duplicated in the reader.
      - Load a reel of magnetic tape onto tape unit. Check the following items:

١

- a) Magnetic tape unit 1 selected.
- b) BINARY parity selected.

- c) The tape is run forward past load-point, or is set to load point and the CLEAR button has been pushed.
- d) The magnetic tape unit has a green ready light on.

The magnetic tape units need not be touched during the rest of the operations.

- 3) Set P = 0050
- 4) Press Run switch
- 5) Temporary program stop
  - $\mathbf{P}=0167$
  - A = 0000
  - Z = 7700

At this stop there are two options:

- a) If more tape is to be duplicated; press the Run switch after returning it to the center position.
- b) If at the end of the tape: Master Clear, set P = 0166, and press the Run switch. This will transfer the last partial block of data onto magnetic tape.
- 6) Final program stop.
  - P = 0204
  - A = 2161
  - A = 7700
- 7) Error Halt (parity error)
  - P = 0207
  - A = 2161
  - Z = 7750

- c. Verify Master Tape and Copies
  - 1) Place tape in reader.
  - 2) Set P = 0.052
  - 3) Press the Run switch
  - 4) Proper verify stop

P = 0320

A = 2161

Z = 7700

5) Improper verfiy stop

P = 0316

$$A = 2161$$

Z = 7700

6) Error Halt (parity error)

P = 0306

A = 2161

Z = 7752

- d. Punch New Copies
  - 1) Turn on punch
  - 2) Set P = 0054
  - 3) Press the Run switch
  - 4) Program stop
    - P = 0400
    - A = 2161
    - Z = 7700
  - 5) Error Halt (parity error)
    - P = 0376
    - A = 2161
    - Z = 7754

- 3. Space Required  $324_8 = 212_{10}$  locations.
- 4. Temporary Storage Requirements locations 0070 through 0076.
- 12. Caution to user Make certain that the magnetic tape unit is set to BINARY mode and the Tape Unit 1 is selected.
- 13. Equipment configurations Standard 160 computer.

TITLE: Flexowriter Tape to ANelex IDENTIFICATION: S 026 (Flexlex) CATEGORY: Service Routines PROGRAMMER: Bud Vitoff DATE: February, 1961

- B. PURPOSE
  - Flexlex was designed primarily for printing OSAP listing tapes. It can be used efficiently whenever the ANelex is available for use immediately after assembly.
  - The routine can be used for printing any paper tape prepared by or for a Flexowriter.
- C. USAGE
  - 1. Operational Procedure
    - a. Load program into 0000 through 0650.
    - b. Turn on reader. Insert tape to be printed anywhere on its blank leader.
    - c. Master clear and start. A page eject is executed before printing starts.
    - d. When ten consecutive blank frames are detected, a page eject is executed and printing stops. Starting at this point enters a closed "page eject and stop" loop.
    - e. A master clear restarts the program.
    - f. A closed "page eject and stop" loop can be entered by setting P = 0001.
  - 7. Programmed Stops

Z = 7700: Page eject loop entered at 0001

Z = 7702: Page eject loop entered after ten consecutive blank frames.

- Z = 0004: Program check sum failure. Reload program.
- 9. Output format
  - a. Lines per page: 56
  - b. Flexowriter code interpretation (7th level is ignored):
    - carriage return and tabulator codes cause appropriate printing action, with tab stops after every 12 columns (i.e. in columns 13, 25, 37, etc.)\*
    - 2. delete codes and illegal codes are ignored.
    - 3. all other non-printing codes are represented by the indicated substitutes:

Code	Meaning	Substitute
02	color shift	I
43	stop	*
47	upper case	:
5 <b>7</b>	lower case	?
61	backspace	(

- c. An automatic carriage return is executed after 120 columns have been "set" for a line of print.
- 10. Timing

Printing speed varies with the amount to be printed on each line, but OSAP listings run about 325 lines per minute.

11. Equipment configuration

Basic 160 computer and ANelex.

Tab stops <u>must</u> be equally spaced across the page; however, the routine may be easily changed to provide one of the following options:

- 1. tab interval fixed at a value other than 12, or
- tab interval fixed, with provision for changing it at the beginning of each run (by manually changing the contents of register A at a programmed stop).

The tab interval is set at the beginning of a run by the instructions in locations OlO7 and OllO:

Location	Current	Change 1	Change 2
0107	LDN 14		LDN xx
0110	LDN 14	LDNxx	HLT Ol

Load the program, and make the change in core. Master clear and start. Error stop 0004 will display the calculated new check sum in register A. Permanent change:

Enter the new check sum into location 0650 and punch a new bi-octal tape. Temporary change:

Start. Program stop 7704 will display the programmed check sum in register A. (Of course, the check sum difference should be accounted for by your changes.) Start to enter the program.

TITLE: 160 ANelex Dump IDENT NUMBER: S 029 CATEGORY: Composite Output PROGRAMMER: T. A. Ammerman DATE: April, 1961

## B. PURPOSE

List 120 character BCD tapes on the ANelex printer, 1000 lines per minute. The tapes may be prepared either on or off line. The 160 Computer provides control.

# C. USAGE

- 1. Operational Procedure:
  - a. Load program tape
    - 1) Turn on reader and insert S 029 tape
    - 2) Master Clear
    - 3) Set Load-Clear switch to LOAD
    - 4) Run
  - b. Load magnetic tape
    - 1) Place tape to be listed on tape unit.
    - 2) Select unit number 1
    - 3) Select CODED mode
    - 4) Press WRITE LOCKOUT button
  - c. Select 160 ANelex
    - 1) Set 160 1604 ANelex switch to the 160 position.
  - d. Set desired parameters in A
    - A = 0000 Eject enough paper to clear printer
    - A = 0001 Single space
    - A = 0002 Double space
    - A = 0003 Spacing under program control
    - A > 0003 Illegal code (however will result in single spaced listing

- e. Set P = 0100
- f. Run
- g. Stop A = 0020

This denotes end of file. If more records are to be printed, reset parameters and Run. A stop with A  $\neq$  0020 indicates an error (see Error Stops).

- 3. Space required:  $6217_8 = 3215_{10}$  locations
- 7. Error Stops:
  - a. Parity error record will be read three times before the computer stops. To continue listing press Run, bad record will be printed and routine will continue
  - b. ANelex drops out of READY depress Ready button on the ANelex and printing will continue.
- 9. Output: Print out of the BCD tape at 1000 lines per minute.
- 12. Restrictions:

In order to obtain the maximum speed of 1000 lpm from the ANelex it is necessary to restrict the number of characters to the first 47 on the print wheels. Those used are shown in table 1. Table 2 lists the characters which will appear as blanks.

## Table 1. Usable Characters

0	А	К	U	(
1	В	L	V	)
2	С	$\mathbf{M}$	W	1
3	D	Ν	X	*
4	$\mathbf{E}$	0	Y	,
5	$\mathbf{F}$	Р	Z	:
6	G	Q	•	~
7	Н	R	-	
8	Ι	S	+	
9	J	Т	=	

# Table 2. Non-recognized Characters

ŧ	t	=	1	2
≤	С	^	↓ ·	?
%	C	V	>	;
\$	$\rightarrow$	_	<	

Machine Configuration:
 ANelex printer, 160 computer, Amper FR 3/4 00 tape handler.

TITLE:Single Precision Fractional Square RootIDENTIFICATION:S 042CATEGORY:Demonstration RoutinePROGRAMMER:Sanford ElkinDATE:February, 1961

#### B. PURPOSE

This is a demonstration routine. It will find the square root of a proper fraction with a maximum error of  $2^{-11}$ .

- C. USAGE
  - 1. Operational Procedure: Load the bioctal tape starting at cell 0, and clear. Place the number N in the A register, and start.  $X = \sqrt{N}$  will appear in the A register. Place a new N in A and repeat.
  - 3. Space Used: Octal cells 100-206, plus locations 0, 1, 7, and 55-67.
  - Timing: Each iteration about 2.25 milliseconds, maximum of 25 milliseconds.
  - 11. Accuracy: Maximum error is 2<sup>-11</sup>.

#### D. MATHEMATICAL METHOD

Newton-Raphson iteration with X = 1/2 (X + N/X) and X = 1, stopping when  $\Delta X \leq 2^{-11}$ . The Single Precision Divide Subroutine is used.

TITLE:	Single Precision Divide Subroutine
IDENTIFICATION:	S 043
CATEGORY:	Library Routine
PROGRAMMER:	Sanford Elkin
DATE:	February, 1961

#### **B. PURPOSE**

This subroutine will divide a positive 23-bit fraction by a positive 11-bit fraction, giving a rounded 11-bit fractional quotient.

#### C. USAGE:

- Operational Procedure: The dividend (a and b) must be placed in locations 60 and 61 respectively, and the divisor (x) in 62. The contents of a must be less than the contents of x, and both must be positive.
   b contains 12 low order magnitude bits, which may be all zeroes. The routine is entered at the symbolic address DVDSBR, and the return address must be in cell 7. The quotient (y) will be in cell 63.
- 3. Space Required:  $27_{10} = 33_8$  locations, plus locations 7 and 60-63.
- 10. Timing: 2.0 milliseconds
- 11. Accuracy: 11 bits, with answer being rounded.
- 12. Cautions to User: The dividend is destroyed by the subroutine. If the true quotient equals or exceeds  $1 2^{-12}$ , the octal value 4000 will be in cell 63.
- D. MATHEMATICAL METHOD:

Repeated subtractions are used.

TITLE:	9-Bit Quick Multiply
IDENTIFICATION	S 044
CATEGORY:	Library Routine
PROGRAMMER:	Sanford Elkin
DATE:	February, 1961

### **B**. **PURPOSE**

This subroutine will multiply two signed ll-bit numbers together in about 600 microseconds, giving a signed answer accurate to approximately 10 bits.

## C. USAGE

- 1. Operational Procedure: The two numbers and their product are interpreted as signed fractions with magnitude less than unity. The multiplicand must be in cell 10 and the multiplier in cell 11. Cells 70-72 are used for temporary storage, and the product will be placed in the A register. The routine is entered at the symbolic address MPY9B, and cell 2 must contain the return address.
- 3. Space Required: 181 or 265 locations, plus locations 10, 11, and 70-72.
- 10. Timing: Average 595 microseconds, maximum 660 microseconds.

11. Accuracy: Average -  $1 \times 2^{-11}$ , worst case -  $3 \times 2^{-11}$ .

# D. MATHEMATICAL METHOD

 $2^{-10}$  is added to the absolute value of each factor, and the two low-order bits of each are truncated. If either resulting number is 0 or 1, 0 or the other factor becomes the answer. Each of the three octal digits of the resultant multiplier is examined, and the partial product of each with the resultant multiplicand is obtained. The bits in each partial product which are less significant than  $2^{-12}$  are truncated, and the sum of the partial products is truncated to  $2^{-11}$ . The sign of the product is then obtained, and the answer is placed in the A register.

TITLE:	Integer Divide
IDENTIFICATION:	S 045
CATEGORY:	Library Routine
PROGRAMMER:	Sanford Elkin
DATE:	March, 1961

#### B. PURPOSE

This subroutine will divide a positive 23 bit integer by a positive 11 bit integer, giving a 12 bit quotient with an 11 bit remainder.

## C. USAGE

- Operational Procedure: The 23 bit integer must be placed in a (70) and b (71), the divisor in x (72), and the return address in exit (7). x must be greater than a (a being the more significant half). The routine must be entered at DVDINT. The quotient will be in y (73) and the remainder in a (70).
- 3. Space Required:  $22_{10} = 26_8$  locations.
- 4. Temporary Storage: Octal locations 7 and 70-74.
- 10. Timing: 2.0 milliseconds.

#### D. MATHEMATICAL METHOD

Repeated subtractions are used.

TITLE:	Paper Tape Edit Program
IDENTIFICATION:	S 046
CATEGORY:	Service Routine
PROGRAMMER:	Harold C. Schnackel
DATE:	February 8, 1961

**B. PURPOSE** 

This program permits changes to be made to symbolic paper tapes prepared for assembly via FLAP, OAR, or OSAP. Changes may be in the form of replacements, insertions, or deletions of complete lines relative to the tape to be corrected.

- C. USAGE
  - 1. Operational procedure
    - a.) Machine load bioctal program tape at location 0000.
    - b.) Position correction tape in reader, master clear, and run.
    - c.) When correction tape has stopped, position the tape to be corrected in the reader, and run. The original tape will be read in and the corrected tape will be punched out.
    - d.) Normal stops (octal)
      - 1.) Location 0611: correction tape has been read in correctly. Run from here to read tape to be corrected.
      - 2.) Location 1026: END psuedo-op on the original tape has been encountered and the tape has been edited correctly and completely.
      - 3.) Location 1116: WAI psuedo-op on the original tape has been encountered. Continuation is left to the discretion of the user.
  - 2. Arguments, or Parameters: none
  - 3. Space required
    - a.) Program plus transient storage occupies locations 0000 through 1122.
    - b.) Input from the correction tape occupies locations 1123 through 7776 as needed.
  - 4. Temporary storage requirements: see C3
  - 5. Alarms, or Print-outs: none
  - 6. Error Returns: none
  - 7. Error Stops (octal)
    - a.) Location 0444: The additive field of the current correction code caused reference to be made to a line which should have been referenced by the next location symbol on the original tape. Continuation will cause the current correction code to be bypassed and the next to be processed.
    - b.) Location 0524: Computer capacity for holding the corrections has been exceeded. Corrections must be reorganized into two or more passes.

- c.) Location 0707: A non-digit character with the exception of blank, space, and delete code, is present in the additive field of the correction code line. A CR is the only legal termination of this field. Correction tape must be corrected.
- d.) Location 0764: Computer storage was completely searched without finding a correction code. This is due to a machine error.
- e.) Location 1011: An illegal edit code (outside the set d,i,r,z) has been encountered. User must correct the correction tape and restart.
- f.) Location 1027: The tape to be corrected has been processed. However, all corrections were NOT processed. Somewhere on the correction tape a correction code has referenced a nonexistent location symbol. Depressing RUN here will cause the first unprocessed correction code to be punched out and a stop to occur at 1112.
- 8. Input and Output Tape Mountings: none
- 9. Input and Output Formats

FLAP, OSAP, and OAR formats may be used on the tape to be corrected. The format of a correction specification line on the correction tape is as follows:

- a.) Tab
- b.) A letter of the set d,i,r,z where
  - d = delete
  - i = insert
  - r = replace

z = end of correction tape

c.) Tab

- d.) Location symbol on original tape
- e.) Tab
- f.) Pure decimal digit address relative to the location symbol. The absence of a location symbol means that this numerical quantity is an absolute line count.
- g.) Carriage Return

The following example illustrates formats of input and output tapes.

Input tape to be corrected:

abcd	1df	qxr	
	adn	22	
	sbf	qxr	1
	sti	cntr	
	ldf	02	
	jfi	02	
		next	
		subr	
next	aod	cntr	
	h1t	00	
	end		

## Corrections to be applied:

	r	abcd	1
	adn	33	
	sti	efg	
	d	abcd	2
	r	abcd	6
		return	
	i	abcd	8
		4756	
	r	next	
return	aod	cntr	
	nzb	abcd	
	z		

Corrected tape:

abcd	1df	qxr
	adn	33
	sti	efg
	sti	cntr
	ldf	02
	jfi	02
		return
		subr
		4756
return	aod	cntr
	nzb	abcd
	h1t	00
	end	

- 10. Timing: Limited by paper tape reader and paper tape punch.
- 11. Accuracy: not applicable.
- 12. Cautions to user:
  - a.) Tape to be corrected must begin with a carriage return.

.

- b.) Tape containing the corrections must begin with a carriage return.
- c.) Any character in the additive field of the correction specification line that is not of the set (null, space, digit, delete code) will cause an error stop.
- d.) The additive field of the correction specification line may be terminated only by a carriage return.
- e.) The correction specification line identification, i.e., the symbol and additive fields, is always relative to the original program listing.
- f.) There must be a delete code for every line to be deleted.

- g.) There may be any number (within the capacity of the Edit Program) of consecutive insertions or replacements following a single insertion or replacement code, respectively.
- h.) A replacement of line n with m new lines is equivalent to deleting line n and inserting the m new lines at n + 1.
- i.) An insertion results in a line or lines inserted <u>AHEAD</u> of the line specified in the correction code.
- j.) The order of corrections (correction line identification) must be according to the original list.
- k.) The symbolic identification of a line of the original listing must be made either by the location symbol of the line itself or by relative reference to the last symbol preceding the line.
- 1.) The same line in the original listing may not be referenced by more than one correction code.
- 13. Equipment configuration: minimum
- 14. References: none

TITLE:	Prime Factor Extractor
IDENTIFICATION:	S 047
CATEGORY:	Demonstration Routine
PROGRAMMER:	Sanford Elkin
DATE:	February, 1961

**B. PURPOSE** 

This is a demonstration routine which will find the prime factors of any number up to  $4095_{10}$  (=7777<sub>8</sub>).

#### C. USAGE

- 1. Operational Procedure:
  - a) Load the bioctal tape starting at location zero, and clear.
  - b) Place the number in the A register
  - c) Run. A prime factor will appear in A.
  - d) Run again. The quotient will appear in A. If the quotient is one, the prime factors have been extracted and the routine may be begun again with b). Otherwise repeat c) and d).
- 3. Space Required:  $112_{10} = 160_8$  locations (including the divide subroutine), plus locations 0, 1, 6, 7, and 31-64.
- D. METHOD

The number is divided by primes from 2 to  $61_{10}$  (=75 $_8$ ), and the remainder tested for zero.

TITLE:BI-OCTAL DUMP 2IDENTIFICATION:S 049CATEGORY:Resident Service RoutinePROGRAMMER:H. C. Schnackel modified by C. M. AtchisonDATE:April 4, 1961

## **B. PURPOSE**

This program will sequencially dump in BI-OCTAL (machine-load format), the information stored in core memory beginning with the starting address, and ending at the terminating address minus one. The output tape can be loaded by use of the "Load" reader mode on the 160 computer.

### C. USAGE

- 1. Operational Procedure
  - a. Load BI-OCTAL Program Tape at 7732<sub>8</sub>.
  - b. Set P register at 77328.
  - c. Set A register equal to first word location to be dumped.
  - d. Run.
  - e. Set A register to last word location to be dumped plus one.
  - f. Punch on.
  - g. Run.

#### 3. Space Required

- a. Decimal--37 locations high core
- b. Octal----45 locations high core
- 4. Temporary Storage Requirements Uses and restores location 0.

# 12. Cautions to User

- a. The program is not relocatable.
- b. The program does not punch leader or trailer in the output tape.
- 13. Equipment Configuration
  - a. Basic 4k 160 with paper tape input and output.

TITLE:	TRACK
IDENTIFICATION:	S 050
CATEGORY:	Service Routines
PROGRAMMER:	R. Beale
DATE:	March, 1961

### **B. PURPOSE**

Trace a program, providing a flex-coded paper tape as output. Only the beginning and ending addresses of a consecutive instruction string appear as output, thus the object program is executed at higher speed than is possible using a full trace.

#### C. USAGE

- 1. Operational Procedure
  - a. Clear memory
  - b. Machine load the bioctal tape starting at 7000--correct loading will end with P = 7577.
  - c. Machine load the object program without altering locations 7000-76008. Position input data tape in paper tape reader if required.
  - d. Set P = 7000 A = starting address of program to be traced. Run. Halt 7701 will immediately occur--P = 7002. Without otherwise altering console, set A = normal contents of A at start of object program. Turn on punch, run.
- 3. Space required 7000 through 7534  $535_8 = 349_{10}$
- 10. Timing

Depending on the nature of the object program, its instructions are executed at 10-500 per second. The average is close to 75 per second.

12. Cautions to User

Because each instruction must be interpreted before execution, the timing relationships within a program are altered--it is not possible to trace most card to tape programs for this reason. The track program attempts to faithfully execute a sequence of instructions regardless of its correctness. If proper selection of peripheral equipment does not precede the activation of the equipment, the computer hangs on a "sel" error indication. Punching by the track program does not alter the object program external function selections or senses. Each instruction is executed from upper core, rather than from its normal position in memory; therefore programmed error stops or halts in the object program show P = 7146.

TITLE:Binary to 4-bit Decimal ConversionIDENTIFICATION:S 051CATEGORY:Library RoutinePROGRAMMER:Sanford ElkinDATE:March 1961

## B. PURPOSE

This subroutine will convert a 24 bit binary integer into a decimal integer with each digit in successive cells.

## C. USAGE

- 1. Operational Procedure: The 24 bit integer must be placed in locations BINDEC + 100<sub>8</sub> and BINDEC + 101<sub>8</sub>, and the return address in cell 6. The 8-digit answer will be put in cells  $70_8-77_8$ , with the units digit in  $77_8$ .
- 3. Space Required:  $67_{10} = 103_8$  locations.
- 4. Temporary Storage: Octal locations 6 and 70-77.
- 10. Timing = Approximately 4.3 milliseconds per decimal digit.
- D. MATHEMATICAL METHOD

The binary integer is divided by  $12_8$ . The remainder is stored in the appropriate location and the quotient used as a new binary integer.

TITLE:Paper Tape VerifyIDENTIFICATION:S 052CATEGORY:Service RoutinesPROGRAMMER:R. BealeDATE:January, 1961

#### B. PURPOSE

The program is used to verify copies of an original paper tape.

- C. USAGE
  - 1. Operation procedure:
    - a. Master Clear
    - b. Machine load Paper Tape Verify program at zero
    - c. Master Clear
    - d. Insert original tape into reader
    - e. Run
    - f. On HLT 01, P = 0107; insert second tape into reader and run without altering console
    - g. On HLT 02, P = 0130: the last tape is equivalent to original-to verify another tape, place it in reader and run without altering console--upon successful verification step g may be repeated.
  - 3. Space Required:  $135_8 = 93_{10}$
  - 7. Error Stops: On ERR 01, P = 0132: the last tape is not equivalent to the original--to continue verifying tapes, place new tape in reader and run without altering console. This will execute Step 1g.
  - 10. Timing: 350 frames/second
  - 13. Equipment Configuration: Minimum System

#### D. METHOD OR ALGORITHM

A series of sequence-sensitive check sums is formed for each tape and tested for equivalence. There is no limit on the lengths of tapes to be verified.

E. FLOW CHART Not applicable.

TITLE:ALNUPIDENTIFICATION:D 053CATEGORY:Resident Display RoutinePROGRAMMER:C. M. AtchisonDATE:April 7, 1961

#### B. PURPOSE

This routine will punch character messages in paper tape that are legible to an unskilled observer. These characters are formed in a 5 by 7 matrix on an output tape. The standard 160 Flexowriter coded paper tape is used as input.

#### C. USAGE

- 1. Operational Procedure:
  - a. Prepare Flexowriter (Standard CDC 160 code) input tape.
  - b. Load BI-OCTAL program tape at location zero.
  - c. Turn punch on.
  - d. Place Flex input tape in reader.
  - e. Run from zero.
  - f. Normal stop: P = 140, Z = HLT 77.
- 3. Space Required
  - a. 574<sub>8</sub> locations.
  - b.  $380_{10}$  locations.
- Temporary Storage Requirements

   a. Variable according to length of input file starting at location 600g.
- 5. Cautions to User
  - a. The program does not punch leader or trailer on the output paper tape.
- 13. Equipment Configuration
  - a. Standard 160 coded Flexowriter for preparation of input tape.
  - b. 160 computer with paper tape input and output.

TITLE:	PARBIT
IDENTIFICATION:	S 054
CATEGORY:	Subroutine
PROGRAMMER:	R. A. Zemlin
DATE:	3 May 1961

#### B. PURPOSE

For applications in which the 160 is to punch paper tape for subsequent rereading, it is desirable practice to use the seventh level as a parity check on the remaining six levels, preferably using odd parity. PARBIT is a routine for calculating even or odd parity bits for 6-bit characters, and may conveniently be used to form 7-bit checked characters for output or to check 7-bit input characters for proper parity.

#### C. USAGE

- 1. Return address should be stored at location "exit". Transfer to locations "even" or "odd" for forming even or odd parity.
- 2. Enter with 6-bit character in A5-A0. Contents of the remaining positions of A are ignored. On return A5 contains the parity bit, and the remaining positions of A contain zeros.
- 3,4. Space required is 13 (decimal) or 15 (octal) cells, of which one is a temporary cell.
- 10. Execution time is 115.2  $\mu$ s. (odd) or 108.8  $\mu$ s. (even).

#### PARBIT

odd	lsn	40	entrance for odd parity
even	stf	х	entrance for even parity
	sha	02	
	lsf	х	
	stf	х	
	1pn	12	
	sha	12	
	sha	02	
	lsf	х	
	lpn	40	
	jfi	1	
exit	bss	1	storage for return address
x	bss	1	temporary storage

TITLE: One Sixty Assembly Program IDENTIFICATION: OSAP CATEGORY: Assembly Program PROGRAMMERS: R. Hyer DATE: September 1960

## B. PURPOSE

The OSAP Program accepts 160 Computer instructions expressed in symbolic form, assigns absolute locations to the symbolic addresses, performs the necessary work of relative addressing to provide an absolute machine code for input to the 160 Computer.

Data prepared on punched paper tape or punched cards will be accepted by the OSAP assembly program, or the input may be converted to magnetic tape and then this medium used for input.

The final output will be punched paper tape suitable for input to the 160 Computer using one of the program controlled loading routines.

OSAP is available in various versions for 160 Computers with different peripheral equipment. The version described here assumes a minimum 160 Computer using only paper tape input and output.

## C. USAGE

1. Theory of Operation - OSAP operates as a two pass assembly program with an optional correction pass and an optional final conversion pass.

During the first pass OSAP reads the symbolic tape and produces a symbol table which specifies the location of symbols found in the location portion of the program and also an undefined symbol

#### table.

The undefined symbol table lists all symbols occurring in the Address and Additive field which did not occur in the location field. At the end of the first pass OSAP will punch out the contents of the undefined symbol table. On the second pass OSAP reads in the symbolic tape and produces a listing tape which includes the information from the original symbolic tape and the final absolute assignment of the program. The listing tape then can be used to produce an optional binary tape for input to the 160 Computer. Optionally, the contents of the symbol table may be punched out. Two location counters are used. Absolute locations are assigned to symbolic instructions and quantities according to the current value of a location counter. The location counter is set to an initial value by an origin type pseudo instruction and is then advanced by one for each computer word created by the assembly program. Each time a symbol occurs in the location field of the coding form, the corresponding value of the location counter is assigned as the absolute location of that symbolic location.

The two counters used are the program location counter (PRG) and the constant location counter (CON). The program location counter normally set to 0100 at the start of an assembly run but may be set by a pseudo instruction to any value from 0000 to 7776. (In order not to interfere with the CON locations from 0000 to 0077 PRG should be set to 0100 and no lower). When in use, the program location counter is advanced by one for each line of coding assembled. In other words, PRG creates the contents of the P register for the machine language program being assembled. The constant location counter is used to assign constants and special information in the range of 0000 to 0077 and the constant location counter is limited to this range. An Error Stop will occur if the

OSAP - 2

CON exceeds this range.

The symbols TEM 0, TEM 1, ..., TEM 7 are permanently assigned to give corresponding location values of 70 to 77. Other symbols may be assigned to these locations in the course of a program.

2. Operation Codes

The mnemonic operation codes accepted by OSAP expressed as 3 characters - normally the first two characters define the instruction and the third character defines the address mode, unique instructions are given a three character operation code.

The codes are:

$_{\rm LP}$	Logical Product	(02,	10,	11,	12,	13)
LS	Logic Sum	(03,	14,	15,	16,	17)
LD	Load	(04,	20,	21,	22,	23)
LC	Load Complement	(05,	24,	25,	26,	27)
AD	Add	<b>(</b> 06,	30,	31,	32,	33)
SB	Subtract	(07,	34,	35,	36,	37)
$\mathbf{ST}$	Store	(40,	41,	42,	43)	
$\mathbf{SR}$	Shift Replace	(44,	45,	46,	47)	
$\mathbf{R}\mathbf{A}$	Replace Add	(50,	51,	52,	53)	
AO	Replace Add One	(54,	55,	56,	57)	
ZJ	Zero Jump	(60,	64)			
NZ	Non-Zero Jump	(61,	65)			
$_{\rm PJ}$	Positive Jump	(62,	6)			
$\mathbf{NJ}$	Negative Jump	(63,	67)			

The address mode control characters are:

- N No Address
- D Direct Address
- I Indirect Address
- F Forward Relative
- B Backward Relative
- R Relative

If the address mode is R, OSAP will select the correct direction.

The unique operations are:

SHA Shift A (01)
HLT Halt (77)
JPI Indirect Jump (70)
JFI Forward Indirect (71)
INP Input (72)
OUT Output (73)
OTN Output (74)
EXF External Function (75)
INA Input to A (76)

## 3. Control (PSEUDO) Instructions

Control instructions are included in OSAP to control the advancing and setting of the location counters, to provide convenient methods of controlling the operation of OSAP and to introduce information in a form different from the normal format. Control instructions are written in the same format as the standard 160 instructions and any special meaning is explained under each instruction.

- a. ORG (Origin) The instruction ORG will cause the current location counter to be assigned the numeric value as specified by the sum of the Address and the Additive field. Normally the quantity in the Address and Additive field will be a number, however, it is legal to use a symbol in either or both fields, provided the symbol has been assigned a numeric value by the time the ORG instruction occurs during the first pass. If an undefined symbol is given in either field, the OSAP will stop and indicate the fact by the stop coding.
- b. CON (Constant Location Counter) Normally the CON instruction is given with no information in the Address or Additive field, OSAP will use the constant location counter as the current location counter which will continue from its previous value.

If a value is given in Address or Additive field, the numeric value will be calculated as in origin and this numeric value will be used as the current value of the constant location counter.

c. PRG (Program Location Counter) This instruction causes the program location counter to be used as the current location counter in a manner similar to CON as given above.

Comments on ORG, CON and PRG

These three instructions do not cause the location counter to advance on assembling. Thus the address specified applies to the next instruction to be assembled. If a symbol is given in the location field, this symbol will be assigned the numeric value assigned to the next location.

- BLR (Block Reserve) The BLR instruction will advance the current location counter by the amount specified in the Address plus Additive field; in addition if a symbol is given in the Location field, that symbol will be assigned to the first numeric address in the block. The Code BSS will also cause the same action.
- e. WAI (Wait Input) WAI will cause OSAP to stop and allow for insertion of a new tape for input. On pressing the run switch, assembly will continue.

If on a Wait the operator desires to execute the END function, the program will be started at a different location after master clearing.

f. END (End of Data for Assembly) The occurrence of an end code will cause OSAP to prepare for the next pass. On repositioning paper tape, the operator operates the Run switch to continue with the next pass.

- g. EQU (Equivalence Statement) The EQU instruction assigns the numeric value of Address plus Additive to the symbol given in Location. Address and Additive may be symbolic provided they are defined prior to their occurrence on the first pass. Equivalence will not cause the location counter to step.
- h. REM (Remarks Statement) All that follows the OP code on a REM statement will be taken as remarks and will be ignored by OSAP. A REM instruction will not cause the location counter to advance.
- i. DEC (Decimal Number) This instruction will cause the digits given in Address field to be converted from decimal to binary and stored.
- j. BCD, FLX, TTY These three instructions will cause the information given, starting in the comment field, to be converted to BCD (for printer listing), Flexowriter code (for typewriter listing) or Teletype code, and store two characters per word in successive locations. The maximum number of characters under this option is 56. The end of the characters to be coded in this form is indicated by occurrence of slash followed by a period (/.).

The coded information then can be used by a short subroutine to provide output from the 160. The subroutine will use the occurrence of the pair /. to indicate the end of data. If an odd number of characters are given, an additional space will be included to provide complete words.

k. BCR, FLR, TTR These three instructions will cause information to be converted as above and stored one character per word in the right six bits of the word. Conversion will be stopped by the occurrence of the character pair /. and these two characters will not be included in the converted data. This form of information may be obtained as output with single output instruction, but require twice as much storage as information prepared by the BCD, FLX and TTY instructions.

- 4. Preparation of Input
  - a. Card Input

The card format is as follows:

Columns 2-7 10-12 15-20 23-28 31-80 Location OP Address Additive Comment

Numbers and symbols may be punched left justified and OSAP will right justify the numbers. Also blank columns in a field will be ignored as for example the symbol A P will be treated as AP.

Column 1 is reserved for identification and the character in that column will be used to indicate differing card formats.

b. Punched Paper Tape

For punched paper tape input, the tab function indicates the end of a field and a carriage return (CR) indicates the end of the last field of a line. The format is then:

LOC TAB OP TAB ADDRESS TAB ADDITIVE COMMENT CR

A tab may be replaced by a carriage return at any position in the line. Spaces, code delete, and stop code are ignored in the assembly. A line of typing may be eliminated in the case of an error by typing a slash followed by a carriage return (/CR).

# 5. Rules of Operation

The following rules are followed by the assembly program:

- a. A line containing no information in Location, OP, Address, and Additive fields will be ignored by the assembly, but will appear in the listing tape.
- b. If no information appears in the OP field, the quantity formed by the Address plus the Additive will be stored as a full 12bit number.
- c. Information specified by the Additive field will be added to information specified in the Address Field modulus 2<sup>12</sup> -1. If a minus sign (-) is the first character of the Additive field, the Additive is subtracted from Address.
- d. All non-printing characters are ignored (except control characters).
- e. All symbols are left justified and spaces are added to make a total of six characters.
- f. All numbers are right justified and left most zeros are assumed in the conversion from octal or decimal to binary.
- g. Symbols in the Address and Additive field are converted to numeric by table lookup using the symbol table. The two numbers are then combined according to rule c to produce a numeric value. The resulting 12-bit number is then reduced to an execution address.
- h. If the numeric value is between 0000 and 0077, combine it with the operation code to form the instruction.
- i. If the operation code indicates a relative address operation and the numeric value is greater than 0077, attempt to make

a relative address by subtracting the location of the instruction from the numeric value and obtain a number less than 0077 for forward relative. If this fails, subtract the numeric value from the location of the instruction to obtain a relative backward address. If this fails, assume the address zero and flag a possible error on the listing.

- j. If no operation code is given, use the four digit numeric value as the word.
- k. If the operation code does not indicate relative addressing, use the value 00 and flag a possible error in the listing.
- 6. Operating Instructions
  - a. Load OSAP Model Zero program starting at location zero using machine load. Turn on the punch and reader and place the tape to be assembled on the reader: start with P = 0000. The program will come to a stop with P = 1044; return the run switch to neutral and run again. The undefined symbols in your program (if any) will be punched and the program will stop with P - 1270, a = 0000, and Z = 7750. This last stop indicates the first pass of the assembly is completed.
  - b. Rewind input tape and place it on the reader. Return the Run switch to neutral (do not Step or Clear) and run again to perform the second pass. A stop with P - 2126 and Z = 7776 indicates the program is complete and the punched tape may be listed on a Flexowriter. If a sorted symbol list is desired, return the Run switch to RUN after the above stop and a symbol listing will be punched. Program stop at this time is P = 2243, A = 0000, Z = 0000.

# OSAP CODING FORM



<u> </u>			·······	· · · · · · · · · · · · · · · · · · ·
				PAGE NO
				DATE
				PROGRAMMER
LOCATION	OP	ADDRESS	ADDITIVE	COMMENTS
		ADDITEOS	ADDITIVE	COMMENTS
	<u> </u>			
	· · · · ·		- + - + - +	
<u> </u>			- 1 1 - 4 1 - 4	
<u> </u>			<u> </u>	
			1 1 1 1	
<u> </u>	· · · · · · · · · · · · · · · · · · ·		<u> </u>	
<u> </u>	I			
<u></u>	A A	· · · · · · · · · · · · · · · · · · ·	- k I k I	
	<u> </u>		<u> </u>	
			<u> </u>	
<u> </u>	· · · · · ·			
<u> </u>		···· I _ I I I	kkk	
· · · · · · · · ·			· · · · · · · · · · · · · · · · · · ·	
		<u> </u>		
<u> </u>				
			L L	
- t - t - t - t			IIIIIII	
- <b>I</b>		· _ · _ · _ · _ · _ · _ · _ · _		
		· · · · · · · · · · · · · · · · · · ·	<u>↓ ↓ ↓ ↓ ↓ ↓ ↓ ↓ ↓ ↓ ↓ ↓ ↓ ↓ ↓ ↓ ↓ ↓ ↓ </u>	

160.006

TITLE: OSAP Correction Routine IDENTIFICATION: OCR CATEGORY: Assembly Routines PROGRAMMERS: A. Perro DATE: December 1960

## B. PURPOSE

OCR is designed to correct an OSAP listing tape and to produce a new tape suitable for assembly under OSAP control. OCR is capable of changing an address, deleting an address (or addresses) three types of additions and one special corrective routine.

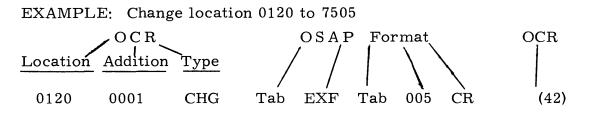
## C. USAGE

- 1. Operational Procedure
  - a. Load bi-octal tape containing OCR with P = 0000
  - b. Place correction tape into reader and set P = 0002 (Flexowriter Format)
  - c. Press Run switch
  - d. Program Stop
    - P = 0754A = 0000 Z = 7770
  - e. Turn on punch. Insert assembly tape to be corrected in reader. Set P = 0000. Run.
  - f. OCR will output corrected flex tape for new OSAP assembly.
  - g. Load OSAP
  - h. Assemble new flex tape under OSAP control.

Correction Tape Preparation - The tape must be in Control Data Flexowriter coding in the following format:

Location	Addition	Type
4 Characters	4 Characters	3 Characters

These must be in sequence and immediately followed by the correction in OSAP input format and a period at the end.



All of this must be in sequence with no additional spaces. Each change or group must end with a period (Flexcode 42). The end of a correction tape must be a Flexowriter stop code (77).

#### Correction Entries:

Corrections to areas with existing locations:

### ADD - Addition

Insertion of a new instruction or instructions between existing instructions. The new instruction will be inserted at the location specified and the existing instruction will be moved forward according to the number of insertions.

## CHG - Change

Replace an instruction with another. This restricts the operator to one change per location on a line basis.

## DEL - Delete

Delete an address or addresses beginning with the location specified.

New insertions where no locations are listed:

This format varies from the others being preceded by NLL.

Format: NLL Location Add. Type OSAP input format EAL - Add just after a location

EBL - Instructions added before a group of addresses, <u>but</u> not at the beginning of a program.

EXAMPLE:		PRG	6000
		WAI	
6000	2114	LDI	P etc.

Add instructions starting at 5770 to 6000 between WAI and 6000.

OCR format: Location contains the location nearest - 6000 Additions contain the number 0010 Type EBL - This will save the WAI, insert the octal 10 instructions and continue.

EAL - Address just after a location

EXAMPLE:	0025	1750	KILO	1750
			WAI	
			PRG	6000

Add instructions between 0025 and WAI

Use the same format as for EBL.

To correct a pseudo Op at the beginning of a program with no locations listed:

NPO - Followed by the OSAP input format and ending with a period. This one entry will not have any location or type instruction.

EXAMPLE:			CON		0010
	0010	0000		В	
	0011	0000		С	
	Change	CON to C	CON 0050		
			CON		0050
	0050	0000		В	
	0051	0000		С	

# USE OF THE FPP-33 SIMULATOR WITH THE MODEL 160 COMPUTER

The FPP-33 is an easy to use programming language designed for solving scientific computing problems on the Model 160 Computer.

A limited repertoire of 1604 instructions is used. These are written in 1604 format, with an upper and lower instruction in each address. Each instruction in the Simulator consists of an operation code, an index designator, a break-point code, and a base execution address. All addresses are in octal notation. In section 7 there is a short table showing octal to decimal conversions.

The FPP-33 occupies a portion of the computer memory, leaving octal addresses 0020 to 1017 available to the programmer. This is the equivalent of 512 decimal 1604 addresses. (This represents 160 locations 0100 through 4074.) Each of these addresses may hold two instructions or one data word. Data words are entered as decimal floating point numbers.

A repertoire of 21 instructions is available in the FPP-33. These are standard 1604 numeric operation codes. Mnemonic codes are not available in the Simulator.

1

## OPERATIONAL PROCEDURE

# A. LOAD SIMULATOR TAPE

- 1. Clear Memory Clears all of memory without exceptions
  - 1) Master Clear
  - 2) Set Enter-Sweep switch to Sweep
  - 3) Hold Clear button on Z Register down
  - 4) Press Run switch while holding clear button on Z Register
  - 5) Return Run switch to neutral position
  - 6) Master Clear
- Load FPP-33 Tape Uses all of memory except 0020 through 1017 (1604 Locations)
  - 1) Turn on Paper Tape Reader
  - 2) Insert tape on the blank leader
  - Master Clear This must follow any readjustment of the reader
  - 4) Set P=4100
  - 5) Set Load switch
  - 6) Press Run switch
  - 7) Computer stops with P=0060

A=0024

Z=0000

8) If tape fails to read in correctly, repeat starting with step 2).

- 3a. Check Sum Tests me mory to determine if the FPP-33 or any other routine has been read in correctly.
  The Check Sum routine, including a floating bi-octal dump, occupies 46 octal locations and may be loaded anywhere.
  - 1) Turn on the reader and position tape
  - 2) Master Clear
  - Set P= first 160 location to be used. Start at any location between 0100 and 4030
  - 4) Set Load Clear switch to LOAD
  - 5) Push Run switch
- 3b. Verify Verifies the loading of a program tape through the

 $check \ sum$ 

- 1) Master Clear
- 2) Set P to the first 160 location into which the check sum routine was loaded.
- 3) Set A to the first 160 address of the area to be summed
- 4) Press Run switch
- 5) Computer will stop with Z=7700
- 6) Set A to the last 160 address of the area to be summed
- 7) Press Run Switch
- 8) Program Stop A= check sum

Z = 7730

To check the loading of the FPP-33 simulator tape set A=4100, then to 0060. The check sum 0035 will be displayed in A if the tape has been read correctly into memory.

## B. LOAD A PROGRAM OF INSTRUCTIONS

1a. Loading Instructions from Flexowriter Tape

- 1) Place tape in reader
- 2) Turn on reader
- 3) Master Clear
- 4) Set P=7400
- 5) Set A=0000 (unless offsetloading is desired)
- 6) Press Run switch
- 7) Program Stop P=7462

A = 0000

$$Z = 7777$$

1b. Find and Correct Input Instruction - In loading Flexowriter tape if the last instruction is not followed by a carriage return and a semicolon, the instruction tape will not stop. If it goes completely out of the reader, the input instruction of the reader subroutine is destroyed.

If is then necessary to reload the 1604 Simulator or to find and correct the input instruction.

- 1) Reinsert the Flexowriter tape in the reader
- 2) Master Clear
- 3) Set P=7400
- 4) Press Run switch
- 5) Computer stops with P-address of the input instruction
- 6) Master Clear
- 7) Set P= address of the input instruction
- 8) Set Enter-Sweep Switch to Enter position
- 9) Set Z=7667
- 10) Press Step switch once
- 11) Return Enter switch to neutral
- 12) Master Clear
- 2. Entering Instructions Directly from the Typewriter
  - 1) Master Clear
  - 2) Set P=7402
  - 3) Press Run switch
  - Type in locations and instructions in one of the acceptable formats for paper tape
  - 5) Return Run switch to neutral position after entering the entire program
  - 6) Master Clear
  - NOTE: In case of error: Carriage return and retype the location and instructions.

## C. DATA LOAD

- Loading Data (Including constants for use in a program) Data must be entered in floating point format. The numbers are expressed as decimal fractions followed by an unbiased exponent. Example: 1604.0 is .1604
  - 1) Insert tape in reader
  - 2) Turn on reader
  - 3) Master Clear
  - 4) Set P=7404
  - 5) Press Run switch
  - 6) Program error-Address is out of range or exponent can not be converted, master clear, set P=7404 and press Run switch
  - 7) Program Stop P=7761

A=0000

## Z = 7722

- NOTE: If the tape has run out of the reader because the last data word was not followed by a carriage return and a semi-colon proceed as in B1b above, however, set P-7404 in step 3.
- 2. Loading Data directly from the Typewriter
  - 1) Master Clear
  - 2) Set P=7406

- 3) Press Run switch
- Type in locations and data in the format used for Flexowriter tape
- 5) Return Run switch to center position after all data have been entered
- 6) Master Clear
- NOTE: If an error is made in typing a location, set Run switch to center, master clear, reset P to 7406, Run and start typing the location again.

If an error is made in a data word, type "x" and begin the data word again, provided the x is used <u>before</u> the exponent reading has been completed with tab or C.R. The x causes the routine to ignore the previous information in the data word. It has <u>no</u> effect on the address. The X may be followed by a carriage return and/or a tab. The input routine looks for a minus sign, a decimal point, or a final semi-colon, ignoring everything else.

## E. PROGRAM START

- 1. Start operation of the program -
  - 1) Load reader if program calls for tape input
  - 2) Start punch if program calls for tape output
  - 3) Master Clear
  - 4) Set A=first 1604 instruction address of the program

5) Press Run switch

# F. MANUAL DATA OUTPUT

- Simulator A Register Dump dumps a floating decimal number.
   via the typewriter
  - 1) Master Clear
  - 2) Set P=7410
  - 3) Press Run switch
  - 4) Program Stop

P=7766 A=0013 Z=7713

- Instruction Dump The contents of consecutive locations may be punched on paper or listed on the typewriter in octal notation.
  - 1) Master Clear
  - 2) Set P=7401 (produces octal tape)

Set P=7403 (typewriter listing)

- 3) Set A=first 1604 location to be dumped
- 4) Press Run switch
- 5) Computer stops
- 6) Set A=last 1604 location to be dumped (for one instructionA= first location step 3)
- 7) Press Run switch

Data may be dumped using the instruction dump routine to punch a tape. This produces a data tape in octal format. Such a tape may be read back into the 160 in the same way that instruction tapes are loaded, using the instruction load routine (P= 7400). If the A register contains zeros, the tape reads into the same data locations from which it was punched. The data may be offset loaded into different locations. by setting the desired increment in the A register.

- Data Dump The contents of consecutive locations may be punched on paper or listed on the typewriter in decimal notation.
  - 1) Master Clear
  - Set P=7405 (data dump via tape output not presently available)
     Set P=7407 (typewriter listing)
  - 3) Set A=first FPP-33 data location
  - 4) Press Run switch
  - Computer stops; Set A=last FPP-33 data location
     NOTE: To dump a single location, set A=the same address as step 3).
  - 6) Press Run switch

## G. MANUAL INPUT-OUTPUT OPERATIONS

1. Instruction Load and Dump

Paper Tape: load, P=7400, run

dump, P=7401, A=first address, run

A-last address, run

Typewriter: load, P=7402, run

dump, P=7403, A=first address, run

2. Data Load and Dump

Paper Tape: load, P=7404, run

dump, P=7405, (not presently available)

Typewriter: load, P-7406, run

dump, P=7404, A=first address, run

For successive addresses move

switch to center and back to RUN.

3. A Register Dump P-7410, run

H. PROGRAMMED INPUT-OUTPUT SUBROUTINES (under program control) These subroutines permit input and output under program control. In each case an exit is made to the next <u>upper</u> instruction of the program following execution of the subroutine. They are all entered by a selective return jump command (75 4 m). The various subroutine entry instructions are tabulated below:

10

1. Input Subroutine Entry

Paper Tape	75	40	1224
Typewriter	75	40	1226

## 2. Output Subroutine Entry

Paper Tape

data word followed by tab	75	40	1230
data word followed by C.R.	75	40	1232
Typewriter			
data word followed by tab	75	40	1234
data word followed by C.R.	75	40	1236

## I. STOPS

## 1. Normal Stops

Stops in machine operation occur at the end of manual load and dump operations, at breakpoint stops and error stops. For each of these stops certain specific digits will be displayed in the P, A and Z registers of the Control panel. In order to determine whether, for example, information has been correctly entered, the display panel should be checked to see whether a normal stop has occurred, or if an error produced the stop. The numbers displayed by the P, A and Z registers of the console following various stops are listed below:

11

Normal Stop	P	A		
1604 Simulator Load	0060	0024	0000	*
Instruction Load	7462	0000	7777	
Data Load	7761	0000	7722	
Breakpoint Stop	6515	(address)	7700	
Selective Stop	7650	0 or 4	7707	
Instruction Dump	4111	0000	7777	
Data Dump	7766	(address + 1)	7707	
A Register Dump		0013	7713	

\*This is the only stop for which the Z register is <u>not</u> illuminated with a green background display.

# 2. Breakpoint Stops

The breakpoint operation is useful for the initial check-out of a program; as soon as a program works, it is usual to set all the breakpoint designators to zero. This must be done before a FPP-33 program can be run on the 1604. Such a program will run about a thousand times faster on the 1604 than on the 160 using the FPP-33.

Using breakpoint designators, an octal breakpoint code number, 0001, 0002, or 0004 is manually entered into the 160 location 0005 as follows:

- 1) Master Clear
- 2) Set P register to 0005
- 3) Set Z to desired octal digit
- 4) Set Enter-Sweep switch to Enter
- 5) Set Run-Step switch to Step
- 6) Return the Enter-Sweep switch to center position
- 7) Master Clear

The FPP-33 takes the logical product of the digit in the breakpoint designator of an instruction and the number in 160 location 0005. If the result is zero, the program continues, if non-zero, the program stops with the location of the instruction displayed in the A register. If the breakpoint occurs on a lower instruction, 4000 plus the address will be displayed.

The following are some combinations that may be used to cause breakpoint stops:

Contents of location 0005	Breakpoint designator
0001	1, 3, 5, 7
0002	2, 3, 6, 7
0004	4, 5, 6, 7

To restart the program after a breakpoint stops:

1) Master Clear

- 2) Set desired address in A
- 3) Press Run switch

## 3. Program Error Stops

If an error has been made in writing the program or a data error occurs the computer will stop and the following will be displayed on the console.

Typewriter Output

Move the run switch to center and back to Run and the error information will be typed out:

Paper Tape Output

- 1) Master Clear
- 2) Turn punch on
- 3) Set P = 7762
- 4) Run

When paper tape is used, the error code is preceded by a stop code to allow the operation in the Flexowriter prior to listing. In both cases the format is:

- 1) an error code
- contents of the designated index register of the instruction which caused the error stop

- 3) upper or lower instruction and its location
- 4) both instructions of the program step

An example of error output is:

с			
b	0005		
u	0042	6010	0020
		7540	1157

This shows an illegal operation code, c, was used in the upper instruction at location 0042. The content of index register number 1, used in this instruction, is 5. Both the upper and lower instructions at location 0042 are outputted, the u indicates the illegal operation code 60 in the upper instruction.

The following error codes are used to show the cause of error stops:

- $\ensuremath{\mathsf{c}}$  illegal operation code
- d index designator fault
- e exponent fault, the exponent exceeds the permitted range of  $\pm$  three decimal digits
- i fault caused by contents of index register
  - a) index register negative for search instruction
  - b) contents of index register greater than y for an index skip instruction.

- r address range fault, an address outside the permitted octal range 0020 to 1017
- s skip instruction placed in lower position in equality or threshold search, and in storage or index skip instructions.
- a an illegal argument has been presented to a subroutine

#### **FPP-33 INSTRUCTIONS**

#### A. INSTRUCTION REPERTOIRE

- (1) Load A (12, b, m)+
- (2) Load A, complement (13, b, m)+
- (3) Store A(20, b, m)+
- (4) A Jump (22, j, m)
- (5) Floating Add (30, b, m)+
- (6) Floating Subtract (31, b, m)+
- (7) Floating Multiply (32, b, m)+
- (8) Floating Divide (33, b, m)+
- (9) Storage Skip (36, b, m)+ (upper instruction only)
- (10) Enter Index (50, b, y)+
- (11) Exit to 160 (51, o, m)
- (12) Increase Index (51, b, y)++
- (13) Load Index Upper (52, b,  $m_{ij}$ )+
- (14) Load Index Lower (53, b,  $m_1$ )+
- (15) Index Skip (54, b, y)+ (upper only)
- (16) Store Index Upper (56, b,  $m_u$ )
- (17) Store Index Lower (57, b,  $m_1$ )
- (18) Equality Search (64, b, m) (upper only)
- (19) Threshold Search (65, b, m) (upper only)
- (20) Selective Jump (75, j, m)+++
- (21) Selective Stop (76, j, m)+++

- + Indirect addressing is not provided, b+7 will produce an error stop.
- ++(51, 0, y) is the Exit to 160 instruction.
- +++j=0 or 4 only j + any other number produces an error stop.

## B. INSTRUCTION EXPLANATION

A program using the FPP-33 has an upper and lower instruction in each location. Each instruction is made up of eight octal digits. The first two octal digits are the operation code, the next one is the index designator, b, this is followed by a one digit break-point code and a four digit execution address. The index designator, b, is used to specify which one of the six available index registers is to be used in performing the instruction. If no index register is to be used, the index designator is zero. The break-point code permits interruption of the program at any desired instruction. If no interruption is desired, the break-point code is zero.

In the enter index and increase index instructions, the last four octal digits specify an octal number, y, rather than an octal execution address, m. The A jump, selective jump, and selective stop instructions are not indexable; a jump designator, j, replaces the usual index designator b as the third octal digit of each jump instruction.

The index registers, numbered 1 through 6, are used as address modifiers or an skip or jump conditioners. When used as an address modifier, the content of the designated index register is added to the base execution address before the specific instruction

19

is interpreted by the computer. This permits ready programming of a loop to perform the same series of operations on a number of data words arranged in sequence. Index registers may be used to modify the base execution address of such instructions as load A; load A complement; store A; floating add, subtract, multiply, and divide; and storage skip. The result must be a valid address within the range 0020 to 1017 or a range fault stop will occur.

The second function of index designators, to control skip and jump operations, will be explained in the detailed description of these operations.

A program step is shown below:

0076	12	00	0165	(upper instruction)
	30	50	0273	(lower instruction)

The program step is in location 0076. The upper instruction is Load A(12) with the contents of address 0165 (no index register is used). The lower instruction is floating add (30) the contents of address 0273 + B where B is the contents of index register 5. The next instruction of the program will be the upper instruction in location 0077. Locations are in octal notation, so location 0077 will be followed by location 0100.

20

Detailed operation of the various available instructions is explained below:

1. Load A (12 b m)

This instruction clears the A register and replaces its contents with an operand whose location is specified by the sum of the base execution address, m, and the contents of the designated index register.

2. Load A, Complement (13 bm)

This instruction clears the A register and replaces its contents with the negative of an operand whose location is specified by the sum of the base execution address, m, and the contents of the designated index register.

3. Store A (20 bm)

This instruction stores the contents of the A register at the storage location specified by the sum of the base execution address, m, and the contents of the designated index register. The contents of the A register are not modified by this instruction.

#### 4. A Jump (22 j m)

This instruction has eight sub-instructions which cause a change in the program sequence because of a specified condition of the A register. The index registers are not used for address modification in this instruction. The jump designator, j, in the instruction specified which sub-instruction is to be performed. In jump conditions 22 0, 22 1, 22 4, and 22 5, both negative and positive zero are treated as zero. In jump conditions 22 2, 22 3, 22 6, and 22 7, plus zero is treated as a positive number and minus zero is treated as a negative number.

Assuming the jump condition is satisfied, any jump instruction interrupts the normal program sequence and transfers program control to the location specified in the execution address, m. A return jump includes a provision for later return to the next upper instruction of the main program sequence. This is explained later in the instructions for writing subroutines.

The sub-instructions and the conditions required to cause a jump in the program sequence are as follows:

22 0 m - Jump if the A register content is zero
22 1 m - Jump if the A register content is not zero
22 2 m - Jump if the A register content is positive

22 3 m - Jump if the A register content is negative
22 4 m - Return jump if the A register content is zero
22 5 m - Return jump if the A register content is not zero
22 6 m - Return jump if the A register content is positive
22 7 m - Return jump if the A register content is negative

5. Floating Add (30 b m)

This instruction forms the algebraic sum of two floating-point quantities. An operand is read from the storage location specified by the sum of the base execution address and the contents of the specified index register. This operand is added to the previous contents of the A register. The result is normalized and rounded and left in the A register at the end of the sequence.

6. Floating Subtract (31 b m)

An operand in floating-point format is subtracted from the previous contents of the A register, also in floating-point format. The operand is read from the storage location specified by the sum of the base execution address and the contents of the specified index register. The result is normalized and rounded in the A register.

### 7. Floating Multiply (32 b m)

This instruction forms the product of a floating-point operand with the previous contents of the A register, also in floatingpoint format. The operand is read from the storage location specified by the sum of the base execution address and the contents of the specified index register. The result is rounded and normalized in the A register.

### 8. Floating Divide (33 b m)

This instruction forms the quotient of two quantities in floatingpoint format. The dividend must be loaded into the A register prior to the execution of this instruction. The divisor is read from the storage location specified by the sum of the base execution address and the contents of the specified index register. The quotient is rounded and normalized in the A register at the end of the operation.

#### 9. Storage Skip (36 b m)

This instruction should always be an upper instruction in a program step. It causes the computer to sense the sign bit of the quantity in the storage location designated by the sum of the base execution address and the contents of the specified

 $\mathbf{24}$ 

index register. If the quantity is negative, an exit is performed. If the quantity is positive, a half exit is performed. None of the quantities in the operational registers are modified by this instruction. A half exit proceeds to the lower instruction of the program step, while an exit proceeds to the upper instruction of the next program step. Therefore a skip instruction should always be an upper instruction. The Simulator gives an error stop if this restriction is violated.

10. Enter Index (50 b y)

This instruction replaces the contents of the designated index register with the octal number y contained in the instruction itself. No storage reference is made in this instruction. If zero is used as the index designator, this instruction becomes the pass instruction.

There are six index registers available, numbered one through six. The operand y may be any number from 0000 through 7777 in octal notation. Note that the largest positive number that can be used in the Simulator system is 3777 (octal). Numbers 4000 to 7777 are treated as negative numbers in the 160. The following brief table may be helpful in using this instruction and the increase index instruction:

Octal	Decimal
0000	0000
0001	0001
•	•
•	
•	
3776	2046
3777	2047
4000	-2047
4001	-2046
7776	-0001
7777	-0000

To enter minus two into Index 3, the command would be; 50 30 7775. The result of indexing must yield a valid address within the address range 0020 to 1017. If the address lies outside this range, a range fault stop occurs for the instruction which uses the index register to generate the address-- and not on the 50 or 51 instruction which sets the number into the index register.

#### 11. Exit from Simulator to 160 (51 0 m)

This command is used to enter a subroutine written in basic 160 language. Its use is explained in more detail in the section on subroutines.

12. Increase Index (51 b y)

This instruction adds the operand y to the contents of the designated index register. No storage reference is made in this instruction. See number 10 above.

13. Load Index (upper) (52 b  $m_{11}$ )

This instruction replaces the contents of the designated index register with the address from the upper instruction at the designated storage location.

14. Load Index (lower) (53 b  $m_1$ )

This instruction replaces the contents of the designated index register with the address from the lower instruction at the designated storage location.

# 15. Index Skip (54 b y)

This instruction compares the quantity in the designated index register with the operand, y. If the quantity, B, in the index register is less than y, the B is increased one count and half exit is performed. When the two quantities y and B become equal, the designated index register is cleared to zero and a full exit is performed. A half exit proceeds to the lower instruction of the program step, and a full exit proceeds to the upper instruction of the next program step. If the quantity in the index register is greater than the operand, y, there is an error stop. That is, the Simulator assumes the operand, y, is the maximum value the index register will be allowed to attain.

16. Store Index (upper) (56 b  $m_u$ )

This instruction stores the contents of the designated index register in the address portion of the upper instruction contained in the storage location specified by the base execution address. The remaining bits at the specified storage location are not modified in this operation. This instruction effectively inserts an address in the upper or first instruction of the specified storage location.

# 17. Store Index (lower) (57 b $m_1$ )

This instruction stores the contents of the designated index register in the address portion of the lower instruction contained in the storage location specified by the base execution address. The remaining bits at the specified storage location are not modified in this operation. This instruction effectively inserts an address in the lower or second instruction at the specified storage location.

#### 18. Equality Search (64 b m)

A list of operands is searched to find one that is equal to the content of the A register. The number of items in the list is specified by the content of the designated index register. These items are located in a consecutive list beginning at the location specified by the base execution address. The search begins with the last operand in the list, namely the one at address m + B - 1, where B is the contents of the designated index register. The content of the designated index register is reduced by one for each operand examined. The search continues until an operand is reached that is equal to the contents of the A register or until the contents of the designated index register are reduced to zero. If the search is terminated by finding an operand equal

to the value in A, an exit is performed. The address of the operand which satisfied the criterion is given by the sum of the base execution address and the final contents of the index register. If no operand in the list is equal to the value in A, then a half exit is performed. In the equality comparison made here, plus zero and the minus zero are treated as equal.

19. Threshold Search (65 b m)

This instruction searches a list of operands to find the first one that is greater than the contents of the A register. The number of items in the list is specified by the contents of the designated index register. These items are located in a consecutive list beginning at the location specified by the base execution address. The search begins with the last operand in the list. The content of the designated index register is reduced by one for each operand examined. The search continues until an operand is reached that is greater than the contents of the A register or until the contents of the designated index register are reduced to zero. If the search is terminated by finding an operand greater than the value in A, an exit is performed. The address of the operand which satisfied the criterion is given by the sum of the base execution address and the final contents of the index register. If no operand in the list is greater than the value in A, then a

half exit is performed. In the comparison made here plus zero is considered as greater than minus zero.

20. Selective Jump (75 j m)

This instruction has two sub-instructions in the Simulator system which cause a jump in program sequence. The index registers are not used for address modification in this instruction. The index designator in the instruction specified which of the two jumps is to be made.

75 0 m - Jump unconditionally

75 4 m - Return jump unconditionally

The use of any number other than 0 or 4 as the index designator will cause an error stop.

21. Selective Stop (76 j m)

This instruction has two sub-instructions which cause the program to stop. The index registers are not used for address modification in this instruction. The index code in the instruction specifies which of the two stops is to be made. A normal or a return jump to the base execution address occurs on restart.

76 0 m - Stop unconditionally (normal jump on restart)76 4 m - Stop unconditionally (return jump on restart)

The use of any number other than 0 or 4 as the index designator will cause an error stop.

Note that in using a storage skip (36 b m) or index skip (54 b y) command, the instruction is followed by either an exit or half exit. An exit proceeds to the next program step, a half exit proceeds to the lower instruction of a program step. There-fore, these two commands should always be used as upper instructions. Similarly, the equality search (64 b m) and thres-hold search (65 b m) commands should be used only as upper instructions. The Simulator gives an error stop if this requirement is not satisfied.

The enter index (50 b y) instruction becomes a pass or "do nothing" instruction if 0 is used as the index designator. The instruction 5000 0000 performs a pass to the next instruction. It may be used, for example, to fill a lower instruction in order to place a skip or search command in an upper instruction.

The various commands to enter index, load index, increase index, and store index may be used to modify instructions during the operation of a program. This is useful in writing a program that requires the repeated execution of a small loop within a larger loop.

#### C. BREAKPOINT

Breakpoint provides a means of stopping the operation of a program at a desired point. The digit immediately following the index designator of an instruction is used for this purpose. If no breakpoint stop is desired, this digit is zero. The Simulator takes the logical product (the bit by bit product) of the digit in the breakpoint field of the instruction and the number in basic 160 location 0005. If the result is zero, the program continues, if non-zero, the program stops with the address of the instruction displayed in the A panel. If the instruction to be executed is a lower instruction, 4000 plus the address will be displayed.

For example: if a one, a three, or a seven is entered in 160 location, 0005 and the following program is being operated:

		Breakpoint designator	
0037	12	00	0166
	30	00	0167
0040	20	00	0172
	32	01	0172

The program will stop on the lower instruction in location 0040 and the octal number 4040 will be displayed in the A panel. After a breakpoint stop, the operator may examine a portion of

memory, or insert anything into memory. To restart, master clear, insert the desired address in A, and hit the Run switch to continue the program.

# D. ARITHMETIC SUBROUTINES

Subroutines are relocatable. They may be loaded in any portion of the available memory, using the offset load routine to be described later.

A subroutine is entered using a selective return jump instruction (75 4 address). On completion of the subroutine, the next upper instruction of the program is performed. The selective return jump may be either a lower or an upper instruction. If it is an upper instruction, the lower half is not used and is filled in with zeros. On completion of the subroutine, the desired function is in the A register.

### E. PROGRAM EXAMPLE

A Simple program example is given below: To compute  $(x_i - x)$  for 100 values of  $x_i$ . Store  $x_i$  in locations 0100-0243 (octal). Store constant x in 0247.

0476	50	10	0000	set index register 1 to zero
	50	00	0000	pass to next instruction
0477	12	10	0100	load A with $x_i$ using index 1
	31	00	0247	floating subtract x
0500	30	10	0100	store x <sub>i</sub> - x in 0100 plus i, using index 1
	50	00	0000	pass to next instruction
0501	54	10	0143	index skip
0502	(nex	t inst	ruction	in the program.)

This short program loop computes  $(x_i - x)$  for 100 values of xi, and stores  $(x_i - x)$  in the locations where the original  $x_i$  were stored. The loop is part of a program to compute a serial correlation with variable lag. Note the use of pass instructions, the selective jump goes to an upper instruction and the index skip must be used as an upper instruction. To avoid interrupting the sequence of commands, a pass instruction is used. This part of the serial correlation program occupies octal locations 0476-0501 of the 1604 Simulator.

# F. DATA WORD FORMAT

Data and constants are entered as a decimal fraction followed by an unbiased exponent. Each is preceded by the appropriate sign. If no sign is given, the quantity is assumed to be positive,

For example,

		coefficient	exponent
1046.	Would be entered	1046	4
-10.46		1046	2

The format of an input or output word is:

 $\pm$  . coefficient (tab)  $\pm$  exponent

followed by carriage return or tab.

The plus sign is not required. You may use a space or nothing preceding the decimal point. The coefficient may be any number of <u>decimal</u> digits up to and including nine digits, with the decimal point to the left of the most significant digit. The exponent carries its own sign and may be any number of decimal digits up to and including three digits.

# ELABORATIONS ON OPERATIONAL PROCEDURE

A. TO LOAD INSTRUCTIONS (a program of instructions)

Instructions may be entered directly from the typewriter, or from paper tape prepared on the Flexowriter, or may be reentered from paper tape prepared by the 160.

- Flexowriter instruction tapes may be parpared in several formats. An acceptable format is:
  - 1) C.R. (carriage return)
  - 2) 1604 location (4 octal digits)
  - 3) Tab
  - 4) 1604 upper instruction (8 octal digits)
  - 5) C.R. and tab
  - 6) 1604 lower instruction (8 octal digits)

Step 2) through 7) are repeated as often as required to complete the program. The lower instruction area of the last instruction must be filled in. The last 1604 instruction is followed by a carriage return and a semicolon to indicate the end of the tape operation.

Other instruction formats are acceptable. The one most often used specifies only the first 1604 location (step 2), above) and repeats steps 4) - 7) as often as required to complete the program.

Alphabetic comments may follow the instructions; letters and spaces are ignored by the Simulator's instruction reader subroutine.

The following instruction format corresponds to Steps 2) - 7) preceded by a carriage return:

Location	Ins	truc	etion	
0035	12	00	0166	Upper
	31	00	0170	Lower
0036	20	00	0170	Upper
	76	00	0035	Lower

Or step 5) may be a tab, step 7) a carriage return and tab,

and steps 1 - 3 may be performed only once:

Location	Upper Instr	uction	Lower Inst	ruction
0035	1200	0166	3100	0170
	2000	0171	7600	0035

2. To load instructions from Flexowriter tape:

- Place tape in reader, wider side toward the console, and depress the reader arm.
- 2) Turn reader on
- 3) Master clear

4) Set P to 7400

5) Set A to zero unless offset loading is desired

6) Run

Offset loading is discussed in the section on subroutines. On a normal stop the following will be displayed on the console:

If the last instruction is not followed by a carriage return and a semicolon, the instruction tape will not stop. If it goes completely out of the reader the input instruction of the reader subroutine is destroyed. It is then necessary eithe to reload The Simulator or to find and correct the input instruction:

- 1) Reinsert the tape in the reader
- 2) Master Clear
- 3) Set P to 7400 and Run
- A stop will occur with P at the address of the input instruction.
- 5) Master Clear\*
- 6) Set P to the address shown in step  $4^*$
- 7) Set Enter-Sweep to Enter
- 8) Set Z to 7667
- 9) Step once with Run-Step switch
- 10) Return Enter-Sweep switch to center position
- 11) Master Clear

 $\ast$  Master Clear and reset P to have the 160 operating in the correct phase for re-entry.

3. To enter instructions directly from the typewriter:

- a. Master Clear
- b. Set P to 7402
- c. Set Run-Step switch to Run
- d. Type in locations and instructions in one of the acceptable formats for paper tape.
- e. When the entire program has been entered, set Run switch to center position and
- f. Master Clear

If an error is made in typing an instruction, carriage return and retype the location and instruction. Typing a wrong location will probably also require restoring the proper contents of that location.

B. TO LOAD DATA (including constants for use in a program) Data must be entered in floating point form. The numbers are expressed as decimal fractions followed by an unbiased exponent.

For example: 1604.0 would be entered as .1604 4

 Flexowriter data tapes are prepared in the following format:

- 1) C.R. (carriage return)
- 2) 1604 location (4 octal digits)
- 3) Tab
- 4) Sign of the coefficient (plus, space, minus or nothing).
- 5) Decimal point
- 6) The coefficient, any number of <u>decimal</u> digits up to nine digits. Digits after the first nine will be ignored. Missing digits will be assumed to be trailing zeros.
- 7) Tab
- 8) Sign of the exponent (plus, space, minus or nothing).
- The exponent, any number of decimal digits up to three digits. Digits after the third one will be ignored.
- 10) C.R.

Steps 2) through 10) are repeated as often as necessary. After the last piece of data, the carriage return must be followed by a semicolon to indicate the end of the data tape. A location must be specified for each data word.

Both the coefficient and the exponent carry a sign. If no sign is used, the sign is assumed to be positive. For example, to enter the decimal numbers 1234.5, - 12.34 and .00012 into locations 0116 and the following format could be used:

location	coefficient	exponent
0116	.12345	4
0117	1234	2
0120	.12	- 3

Leading zeros on the exponent, and trailing coefficient zeros need not be entered. A coefficient followed by a carriage return, or by two tabs, will indicate an exponent of zero. Spaces or non-numeric comments may be entered before, in, or after a data word. The letter x has a special function and should not be used in any comments made before the exponent field is terminated. Any kind of comment except a <u>period</u> or minus sign may follow the termination of the exponent reading.

To correct an error in preparing the tape, a delete code or an x may be used. An x following the data causes all previous information in the data word to be ignored, provided that the x is used <u>before</u> the exponent reading has been completed with a tab or carriage return. The x will not have any effect on the location field. An error in a location may be corrected only by using the delete code.

An entry -.0 followed by C.R. may be used as an end of file mark for program convenience in dealing with records of variable length. This "file mark" must be sensed by programming.

If instructions and data are punched on the same tape for convenience in reading, each group is terminated by a semicolon. A few inches of leader between them helps the operator to identify the end of the instructions and the beginning of the data.

Data tapes may be prepared without having the location specified. These tapes must be read into the desired locations under control of the user's program. How to enter data under program control will be discussed later.

- 2. To load prepared data tapes into tape specified locations:
  - a. Insert data tape in reader, wide side nearer the console, and depress reader arm.
  - b. Turn reader on
  - c. Master Clear
  - d. Set P to 7404
  - e. Run

When the data tape has read in the following should be displayed on the console:

$$P = 7761$$
  $A = 0000$   $Z = 7722$ 

A program error stop will occur if an address is out of range or if an exponent cannot be converted. To attempt reloading after an error stop: reposition the tape, master clear, set P to 7404 and run. If the last data word is not followed by a carriage return and a semi-colon, the data tape will not stop. If it goes completely out of the reader, the input instruction of the Simulator's data reading subroutine is destroyed. In this event, either reload the Simulator or correct the input instruction as described in section B1b, but with P set to 7404 to enter data.

- 3. To load data directly from the typewriter:
  - a. Master Clear
  - b. Set P to 7406.
  - c. Run
  - d. Type in locations and data in the format used for Flexowriter tape.
  - e. When data have been entered set Run switch to center position.
  - f. Master Clear

If an error is made in typing a location, set Run switch to center, Master Clear, reset P to 7406, Run and start typing the location again.

If an error is made in a data word, type "x" and begin the data word again, provided the x is used before the exponent reading has been completed with tab or C.R. The x causes the routine to ignore the previous information in the data word. It has no effect on the address. The "x" may be followed by a carriage return and/or a tab. The input routine looks for a minus sign, a decimal point. or a final semicolon, ignoring everything.

## C. DATA INPUT UNDER PROGRAM CONTROL

Data input called for during a program may be from prepared paper tape or directly from the typewriter. Input and output during a program are obtained by using subroutines. In each case, the sub-routine is entered by a return jump. On completion of the sub-routine, an exit to the next upper instruction of the program is made. The return jump may be either a selective return jump (75 4 m) or an A jump (22 b m) as desired.

 Input from paper tape, under program control. The word format for the data tapes differs from that described in section B1 in that the 1604 location need not be specified. Tapes that have been prepared with the location specified may be loaded under program control into any desired location because the subroutine recognizes a minus sign or period as the beginning of the data word. The format for data tapes to be loaded under program control is the same as that shown in Section B1a with steps b) and c) omitted: The tape is begun with a carriage return. Each data word

may then be entered in the following format:

sign. coefficient (tab) sign exponent (C.R.) If the sign is negative, a minus sign is typed; if positive, the sign may be omitted. After the last piece of data, the carriage return is followed by a semicolon to mark the end of input.

The instruction used to enter the input subroutine is

7540 1224

This causes one data word to be read from the data tape into the A register of the Simulator. To read a block of date into sequential locations, a program is required.

As an example, a program is shown below. This program is written in the form of a single loop to store 150 data words in locations 0100 to 0326.

Location	Upper Instru	ction	Lower Instr	uction
0023	(previous	)	5050	0000
0024	7540	1224	0000	0000
0025	2050	0100	5000	0000
0026	5450	0225	7500	0024
0027	(next instruct	tion)		

The program example is based on the following reasoning: The upper instruction in location 0023 may be any previous part of the program.

0023 lower - enter zero in index register 5

0024 upper - return jump to data input subroutine lower = this instruction is not used

0025 upper - store data word in location (0100 + B) where B is the content of index register 5.

lower - pass to the next instruction

- 0026 upper index skip. Compare the contents, B of index 5 with octal 0225 (the number of times the register should be incremented, which is the number of data locations minus one). If B is not equal to 0225, the instruction adds one to B and proceeds to the lower instruction. When B = 0225, index 5 is cleared to 0000 and the lower instruction is skipped.
  - lower selective jump to location 0024. The next data word is read and stored in the next location in sequence.

0027 (next upper instruction) - When 226 octal locations (150 decimal) have been filled with data words,

the program proceeds to location 0027 for the next instruction of the program.

2. Data input from the typewriter, under program control. When the program calls for direct typed input, the letters "IN" will be displayed in the Status Display panel. The instruction to call for typewriter input is:

7540 1226

The data format is the same as that described for paper tape in Section C1. An x may be used to correct typing errors in the data word, if used before the carriage return. The input subroutine reads one data word from typed input. To read a block of data into sequential locations, a program loop is required. See Section C1 for an example of such a loop.

If input from the typewriter is called for more than once during the operation of a program, the operator needs to know which of the inputs is desired. This may be accomplished in several ways. One of these is for the program to contain instructions to position the typewriter so input would follow one or more carriage returns or one or more tabs. The position of the typewriter carriage would thus identify the input called for by the program. Another method is for the programmer to use a subroutine which would type a tabulating

number when data input is called for. The subroutine is entered by a return jump and the tabulating number typed would be the contents of the execution address plus B (where B is the content of the disignated index register). The instructions to enter the subroutine are 7540 (addr.) upper, return jump to first address of subroutine, 00b0 y lower, tabulating number (y + B) where y is a four digit octal number and B the contents of the designated index register, b.

# D. DATA OUTPUT UNDER PROGRAM CONTROL

The results of computations may be punched on paper tape or typed out by the typewriter. In either case, output is handled by a subroutine in the Simulator. The subroutine is entered by a return jump. On completion of the output subroutine, an exit is made to the next upper instruction of the main program.

1. Output Punched on Paper Tape.

The output subroutine punches the word contained in the Simulator accumulator. During this operation, the contents of the accumulator are lost. Therefore, if an answer is to be used in later computations, it should be stored before the punch instruction is given. Two output formats are provided. To obtain a data word followed by a carriage return, the instruction is:

# 7540 1236

For data followed by a tab, use

7540 1234

# SUBROUTINES

Subroutines are always entered by using a return jump. There are three instructions which have return jump capabilities, viz. the Selective Jump, the "A" Jump and the Selective Stop. Normal exits from subroutines are usually made through use of a normal jump. The following is an example of a subroutine to square the contents of the accumulator.

Program to enter "square" subroutine							quare the ecumulator
	progra	am	Square		SLJ	0	0
					STA	0	Below
Trash	SLJ	4	Square		FMU	0	Below
	0	0	0		SLJ	0	Square
	STA	0	Garbage Below		0	0	0
	SLS	0	Wait		0	0	0
Garbage	0	0	0				
	0	0	0				
Wait	progra	am					

At "TRASH" a return jump is made to the subroutine i.e., "SQUARE". The return jump causes the address "TRASH + 1" to be inserted in the address field of the upper instruction of "SQUARE". The return jump then jumps to the lower instruction of "SQUARE". When the subroutine has finished squaring the number a normal jump is made to "SQUARE". The upper instruction of square now reads "SLJ O TRASH +1". Hence, the exit from the subroutine is made to the next upper instruction following "TRASH". Had the instruction "SLJ 4 SQUARE" been the lower instruction of "TRASH" the exit from the subroutine would still have been made to the upper instruction of "TRASH + 1".

# OFFSET LOADING

For some programs especially subroutines, it is desirable to be able to relocate them.

To allow the programmer to do this with a minimum amount of difficulty, offset loading capabilities have been incorporated in the instruction load routine and the data load routine.

To illustrate the usage of offset loading consider the following program to transfer five numbers from one area in memory to another.

	Symbolic Coding					olute	Coding
Start	PAS	0	0	0020	50	0	00000
	ENI	1	0		50	1	00000
	LDA	1	А	0021	12	1	00030
	STA	1	В		20	1	00040
	ISK	1	M - 1	0022	54	1	00004
	SLJ	0	Start + 1		75	0	00021
	SLS	0	Start	0023	76	0	00020
	PAS	0	0		50	0	00000
А		al		0030	. 1	1	
A + 1		a2		0031	.34	2	
A + 2		a3		0032	.6	0	
A + 3		a4		0033	.85	9	
A + 4		a5		0034	.0	0	

To place the above program beginning in location fifty it would be necessary to type the program in the following manner:

# Absolute Coding

0020	50	0	00000
	50	1	00000
0021	12	1	00030/
	20	1	00040/
0022	54	1	00004
	75	0	00021/

# 0023 76 0 00020/

50 0 00000

To use the instruction load routine for paper tape, it is necessary to set P = 7400. To load the above instructions at location 0050 it is necessary to set P = 7400 and set A = 0030, i.e., the increment. The load routine adds the increment to the locations, i.e., 0020, 0021, etc. The load routine also adds the increment to those addresses in instructions which are followed by a slash.

Since the addresses in location 0051 have been modified, it is therefore necessary to load the data beginning at location 0060 rather than at location 0030.

To use the data load routine for paper tape, it is necessary to set P = 7721. The data tape is prepared as originally indicated. To load the data tape beginning at location 0060 rather than at location 0030, it is necessary to set P = 7721 and A = 0030, i.e., the increment. The data load routine than adds the increment to the locations, i.e., 0030, 0031, etc.

If the programmer desires to offset certain locations and not offset others, a minus is used to indicate those locations which are <u>not</u> to be offset. Consider the following example.

-0020	75	0	00021/
	50	0	00000
0021	12	0	00023/
	20	0	00024/
0022	75	0	00025
	50	0	00000

If, for example, an increment of 0020 is used, the first 1604 word will still be placed in location 0020. The following two 1604 words will be placed in locations 0041 and 0042.

The final property necessary for offset loading Simulator programs is the capability of modifying 160 addresses in Simulator programs containing both 1604 instructions and 160 instructions. 160 addresses which must be modified are followed by a period. Consider the following example.

0020	12	0	00300/
	51	0	00023/
0021	20	3	00102
	67	0	16002
0022	70	0	17101
	03	0	00000
0023	75	4	01066
	00	0	00000

0024	76	0	00020/
	00	0	00000

In the above example those addresses followed by a slash are offset by the increment. The 160 address, 0300, os offset by 4 times the increment. This is consistent with the fact that 4 160 words are needed to make up 1 1604 word.

### BASIC 160 INSTRUCTIONS IN A FPP-33 PROGRAM

When it is desirable to write a subroutine or some other part of a program in basic 160 language, the command used to exit from the FPP-33 to basic 160 is:

#### 510 b m

No index register is used. A breakpoint may be used if desired. The execution address is the address of the first instruction to be executed on normal re-entry to FPP-33. The instruction immediately following the "exit to 160" instruction is the first 160 instruction to be executed.

Normal re-entry to FPP-33 is effected by the 160 instruction 7001. The next FPP-33 instruction to be executed is the upper instruction of the location specified by the address of the last executed "exit to 160" command. An example of exit to 160 and re-enter FPP-33 follows:

Location	Instruc	Instruction		
0021	5100	0023	exit to 160, $0023$ is the FPP-33	
			address of the first instruction to	
			be executed on re-entry.	
	0504		first basic 160 instruction	
0022	7001	0000	re-enter FPP-33	
	0000	0000	This is not used. An upper instruc-	
			tion is the first to be executed on	
			re-entry.	
0023	(	)	next instruction of FPP-33 program	

In using exit to 160 commands, remember that one Simulator location is equivalent to four basis 160 locations. A basic 160 instruction contains four octal digits.

# C. TO OFFSET LOAD A PROGRAM THAT CONTAINS 160 INSTRUCTIONS

The program is offset by placing the desired increment in the A register as before. This modifies the storage locations of the instructions.

The following codes are used in preparing a routine that can be offset loaded:

A slash following an address: the load routine adds the increment which was entered in the A register to the address. A minus sign preceding a location indicates that this location is not to be offset.

> An address followed by a period is offset by four times the specified increment. This allows 160 insertions in a 1604 program to be offset loaded by the same load procedure.

A semicolon is used to indicate the end of the routine.

The program steps in the following example may be offset loaded:

0020	1200	0300/	1604 instructions exit to 160, set normal return
	5100	0023/	for 0023/
0021	2030	0102	160 instructions
	6701	6002	7001 is a normal return, 7101
			is a special return to 0300.
0022	7001	7101	
	0300	0000	(which is the 1604 address $0060/$ )
0023	7540	1066	
	0000	0000	
0024	7600	0020/	1604 instructions
	0000	0000	

#### D. STANDARD SUBROUTINE ENTRY AND EXIT

-

;

The practice that a subroutine is entered by a return jump instruction has been adopted. Three instructions in the Simulator have return

jump possibilities, namely the A jump, the selective jump and the selective stop. The usual exit from a subroutine is by means of a pair of normal jumps, one at the end of the subroutine and the other in the upper instruction of the first location. The return jump may be located in either an upper or a lower instruction, but the first instruction of the main program to be executed after performing a standard subroutine is always the upper instruction of the next 1604 word after the one which contained the return jump.

	Example:	:	return jump to subroutine.
Location	Instructio	on	
0076	1210 003	26	load A with the contents of address (0026 + B)
	7540 012	25	return jump to location 0125. This is an exit to a subroutine whose first instruction is in location 0125.
0077	2010 05:	26	next step in main program, store the function of x in address (0526 + B).
	The subr	routine:	
0125	7500 000	000	The return jump causes the next loca- tion in the main program $(0076 + 1)$ to be inserted in the address field of the upper instruction of the first

subroutine location. This instruction then becomes 7500 0077, a jump to location 0077.

( ) The lower instruction of location 0125is the first instruction of the subroutine.

The last instruction of the subroutine is a normal jump to the entry location 0125 (7500 0125). The upper instruction in this location now reads jump to location 0077, an exit to the next upper instruction of the main program.

When control is returned to the main program, the desired function is usually in the Simulator accumulator A and may be stored or operated on in the next sequence of instructions of the main program.

E. MATHEMATICAL SUBROUTINES FOR USE ON 33-BIT FLOATING POINT PACKAGE (FPP-33)

The subroutines are written in a combination of FPP-33 instructions and basic 160 instructions. All subroutines are relocatable in the available storage locations by use of the offset load routine of FPP-33. All of the subroutines are on punched paper tape in Flexowriter code (which is used for the offset load routine) and if a listing of the routine is desired, it may be obtained by typing out the tape on the Flexowriter.

The subroutine available are: ARCTANGENT X SINE X COSINE X ARCCOSINE X ARCCOSINE X SERIES EXPANSION (BASIC) EXPONENTIAL  $(2^X, e^X, 10^X)$ SQUARE ROOT LOG TO BASE 2 PLOT

All routines are written as having location 00000 as the starting point and must be offset loaded to the desired location in the FPP-33 program. Offset locations are indicated by a slash (/) as for example, 0034/ refers to a location which is 34B locations following the base location to which a routine is offset loaded.

Routines are entered by performing a return jump (7540 xxx) instruction to the location specified as the entrance of the subroutine. The return jump may be in the upper or lower instruction of the particular word. Return from the subroutine will, in all cases, be to the upper instruction of the next word of the main program.

- A. IDENTIFICATION TITLE: FPP-33 Subroutine: Arctangent IDENTIFICATION NUMBER: FPP 33-1 PROGRAMMER: Payne
- B. PURPOSE

Given a number X. Find the arctangant of X using the Maclaurin series as given on page 137 in Hastings.

#### C. USAGE

1. Operational Procedure:

If  $-1 \leq X \leq 1$ , use the series directly.

If X > 1, then take Arctangent of 1/X and subtract this value

from  $\overline{\mathcal{T}_2}$  to get arctangent of X..

If X < -1 then subtract Arctangent 1/X from - $\frac{1}{2}$  to get

Arctangent of X.

2. Entry:

A contains the number X in floating point

3. Exit:

A contains the answer in radians

B6 is used, but is reset to its original value before exit.

4. Error Conditions:

None

5. Subroutines Used:

Basic

6. Remarks and Restrictions:

Uses 51<sub>8</sub> permanent and 0 erasable locations. Basic is located at 0040/ (incorporated on an offset Flex tape)

- A. IDENTIFICATION TITLE: FPP-33 Subroutine: Sine Cosine IDENTIFICATION NUMBER: FPP-33-2 PROGRAMMER: Payne
- B. PURPOSE

Given X, compute the Sin X or Cos X (where X is in radians)

- C. USAGE
  - 1. Operational Procedure:

The framework for the program is around the Sin X routine.

 $\cos X$  uses the  $\sin X$  as a subroutine where  $\cos X = ...$ 

Sin (  $\frac{1}{2}$  + X)

2. Entry:

A contains the angle in radians (X)

3. Exit:

A contains the value of Sin X or Cos X.

B6 is used, but reset to its original value before exit.

4. Error Conditions:

None.

5. Subroutines Used:

Basic is incorporated in Sin X. Cos X incorporated both Basic and Sin X.

6. Remarks and Restrictions:

Sin X uses 44 permanent FPP-33 locations and 0 erasable. Cos x uses 4 permanent FPP-33 locations and 0 erasable. This is an offset program on flex tape with Sin X at 0000/ and Cos X at 0045/. Basis is at 0033/. (entry addresses). Accuracy is within 1 or 2 in the ninth decimal place.

- A. IDENTIFICATION TITLE: FPP-33 Subroutine: Arcsine, Arccosine IDENTIFICATION NUMBER: FPP 33-3 PROGRAMMER: Payne
- B. PURPOSE

Given a number X, this subroutine will find the Arccos of X or

the Arcsin of X.

- C. USAGE
  - 1. Operational Procedure:

The formula for the program is found on page 163 in Hastings.

Arccos X =  $\sqrt{1-x} \mathcal{V}(X)$ , where  $\mathcal{V}(X)$ =  $a_0 + a_1 x + a_2 x^2 + ... + a_7 x^7$ Arcsin X is evallated by using Arccos X as a subroutine where Arcsin X =  $\sqrt[7]{2}$  - Arccos X.

2. Entry:

A contains the number  $\boldsymbol{X}_{\scriptscriptstyle\bullet}$ 

3. Exit:

A contains Arcsin X or Arccos X.

B6 is used, but reset to its original value.

4. Error Conditions:

None.

5. Subroutines Used:

Arccos X incorporated SQRT and Basic.

Arcsin X incorporated SQRT, Basic, and Arccos X.

6. Remarks and Restrictions:

Arccos X uses 55 permanent locations, 0 erasable locations. Arcsin X uses 5 permanent locations, 0 erasable locations. This is an offset program on flex tape entry is a Arccos X 0000/ Arcsin X 0055/. Basic is used to evaluate the series. The SQRT subroutine is also incorporated with the following entry points: Basic 0022/, SQRT 0034/. Accuracy is within 3 or 4 in the eighth decimal place.

- A. IDENTIFICATION TITLE: FPP-33 Subroutine - Basic (series expansion) IDENTIFICATION NUMBER: FPP 33-4 PROGRAMMER: Mansfield
- B. PURPOSE

Compute the value of a given series  $\sum_{i=0}^{n} c_i x^i$  of n terms. (n = 1, 2... n)

#### C. USAGE

1. Operational Procedure:

A code word must have been previously loaded in A before going to Basic. The code word contains in octal NNNOXXXX OOOOTTTT for which the following interpretations are used.

NNN is the number of terms in the series not including  $\boldsymbol{C}_{0}\text{.}$ 

XXXX is the address of the floating point number X to be

used by the series.

TTTT is the address of the first coefficient  $\mathop{\rm C}\nolimits_O$  in the table of coefficients.

0000 are trash and ignored by the subroutine.

2. Entry:

A contains the code word.

3. Exit:

A contains the answer

B6 is used, but reset to its original value before exit.

4. Error Conditions:

None

5. Remarks and Restrictions:

Uses  $11_8$  FPP-33 locations (permanent) and 0 erasable locations. This routine is on offset flexowriter tape.

- A. IDENTIFICATION TITLE: FPP-33 Subroutine - Exponential IDENTIFICATION NUMBER: FPP 33-5 PROGRAMMER:
- B. PURPOSE

Calculate  $2^{x}$ ,  $e^{x}$ , or  $10^{x}$ 

- C. USAGE
  - 1. Operational Procedure:

This basic subroutine calculates  $2^{x}$ , but  $e^{x}$  and  $10^{x}$  may be calculated by performing one preliminary multiplication on X using a constant contained in the subroutine. The multiplication factors for  $e^{x}$  and  $10^{x}$  are stored in the subroutine as shown:

 $e^{\rm X}\,$  factor is stored at 00338 plus the starting address

 $10^{x}$  factor is stored at 00348 plus the starting address As an example of the use of this subroutine, it is assumed that the subroutine has been offset loaded by 07008. The main program to enter the subroutine by a return jump is as follows for  $2^{x}$ :

Loc.	Upper inst.	Lower inst.	Remarks
0400	1200 0100	7540 0700	Load x in accumu- lator from 0100 and Jump to the sub- routine.

For  $e^{x}$  a possible entrance is

Loc.	Upper inst.	Lower inst.	Remarks
0377	1200 0100	3200 0733	Load x into acc. Mult. by factor in 0733 (in subroutine)
0400	7540 0700	0000 0000	Return jump to sub- routine, lower instruction is skipped.
0401	2000 0200		On return from sub- routine, store e <sup>x</sup> in 0200, the lower in- struction is up to you.

## 2. Entry:

A contains the number x (premultiplied if  $e^x$  and  $10^x$  are desired)

3. Remarks and Restrictions:

Entry is by a return jump to the first address in the subroutine.  $35^8$  permanent locations are required. This routine is on an offset flex tape.

- A. IDENTIFICATION TITLE: FPP-33 Subroutine-Square Root IDENTIFICATION NUMBER: FPP 33-6 PROGRAMMER:
- B. PURPOSE

Given a number X in the accumulator, find the square root of the number by the use of the Newton iteration method and leave the square root in the accumulator.

### C. USAGE

1. Entry:

A contains the number X in floating point

2. Exit:

A contains the square root in floating point

3. Remarks:

This routine used 21 permanent locations and is on offset flex tape.

- A. IDENTIFICATION TITLE: FPP-33 Subroutine-Log to Base 2 IDENTIFICATION NUMBER: FPP 33-7 PROGRAMMER:
- B. PURPOSE

Given a floating point number in A, calculate the log to the base

2 of this number.

- C. USAGE
  - 1. Entry:

A contains the number X in floating point.

2. Exit:

A contains the log to the base 2 of the value of X.

3. Remarks and Restrictions:

Routine uses 478 permenent locations and is on an offset

flex tape.

- A. IDENTIFICATION TITLE: FPP-33 Subroutine-Trig Routines IDENTIFICATION: FPP 33-8 PROGRAMMER:
- B. PURPOSE

This tape combines the following subroutines with the given

entrances:

SIN X	0000/
COS X	0045/
ARCTAN X	0051/
BASIC	0033/

C. USAGE

See writeups of the original routines.

#### A. IDENTIFICATION

TITLE: FPP-33 Subroutine: Plot IDENTIFICATION: FPP 33-9 CATEGORY: Mathematical Subroutine PROGRAMMER: H. Theiste DATE: March, 1961

#### B. PURPOSE

The purpose of this routine is to plot results on the on-line plotter in either of two ways:

- 1. Moving from previous plot point to present plot point in a straight line with pen down.
- 2. Moving from previous plot point to present plot point with pen up, plot a symbol to represent desired point.

As written, the routine uses output from routines written in 1604 simulator language. The method is applicable for plotting either fixed or floating point results.

### C. USAGE

1. Operational Procedure -

Before any plotting can be done, the routine must be provided with the X and Y scale factors. The scale factor (F) is determined by dividing 100 by the number of units per inch on the plotted output. Thus, if the X scale were l'' = 4 units and the Y scale were 1'' = .5 units, the scale factors are

F (X) = 
$$\frac{100}{4}$$
 = 25  
F (Y) =  $\frac{100}{0.5}$  = 200

These are stored in locations (0073) and (0074) respectively. It is the task of the user to set the X and Y scale factors in these locations. After the scale factors have been set up, the initial values of  $X_0$  and  $Y_0$  must be provided to the routine. This is acconplished by a return jump to location 0070/of the plot routine with the address of  $X_0$  in B6.

Two entries are provided for plotting results from the 1604 simulator routine, depending on whether the plot is to be a line plot or a point plot. In either case, X and any Yvalues must be stored in consecutive locations with X first.

If a line plot is desired, i.e., move between points with the pen down, a return jump is made to location 0000/with the address of the X value in B6. The pen will move from its present position to the point X, Y along a nearly straight line, and will exit.

If a point plot is desired, i.e., move between points with the pen up and plot a symbol at the desired point, a return jump is made to location 0110/with the address of X in B6. This routine uses B1, but restores the original contents.

To load the plot subroutine:

- a. FPP-33 routine must be in the computer.
- b. Turn on reader and insert PLOT tape anywhere on leader.
- c. Set P = 7400
- d. A = First 1604 location of subroutine
- e. Press Run Switch
- f. Line Plot
   Set B6 to location of X-coord. Return jump
   to first location of Plot routine.
- g. Point Plot
  Set B6 to location of X-coord. Return jump
  to location 0110/of Plot routine.
- h. Set  $X_0$  and  $Y_0$ Set B6 to location of  $X_0$ -coord. Return jump to location 0070/of Plot routine.

- 3. Space Required -110<sub>8</sub> FPP-33 locations =  $440_8$  or  $288_{10}$  160 locations.
- 4. Temporary Storage -

The point plot routine uses B1, but restores the original contents before exit. The contents of B6 remain unchanged by the routine. Therefore, if several points are to be plotted, the address of X will always be in B6. Also X and Y are left unchanged by the routine.

11. Accuracy -

The plotted point will be accurate to the nearest 1/100th of an inch.

 Equipment Configuration -Minimum 160 computer with California Computer Products Company Plotter.

#### D. METHOD

To plot a given point, the routine multiplies each coordinate (X  $\$  or Y  $\$  ) by its scale factor and retains only the integer portion of the coefficient of the floating point number, discarding the fractional portion. It then subtracts the previous coordinates to obtain values of  $\Delta X$  and  $\Delta Y$ , representing actual pen motion.

The routine then determines which value has the greater magnitude,  $\Delta X$  or  $\Delta Y$ . This indicates along which axis most of the pen motion will occur. The larger quantity (in magnitude) is called  $R_{I_1}$  and the other L.

 $R_L$  is divided by L to obtain the ratio R between the two motions. The directions of pen motion for  $R_L$  and L are determined and two plotter outputs are set up  $P_1$  and  $P_2$ .  $P_1$  to move the pen one unit in the  $R_L$  and L directions and  $P_2$  to move the pen only in the  $R_L$  direction. The three quantities  $R_L$ , L and R are made positive to serve as counters and a fourth quantity T is obtained by R-2.

L is decremented by one and, if it remains positive, a  $P_1$  output is given to the plotter; whereupon T is decremented by one and, if it remains positive,  $R_L$  is decremented by one and a  $P_2$  pulse is given to the plotter. If, however, T goes negative R is added to the negative quantity,  $R_L$  is decremented by one and process is repeated starting with decrementing L by one. If L goes negative, and if  $R_L$  is at least one,  $R_L$  is decremented and a  $P_2$  output is given to the plotter until  $R_L$  goes negative, at which time the X and Y coordinate values are updated and an exit is made from the routine.

#### 160 LOW SPEED EQUIPMENT

#### SELECT

#### STATUS RESPONSE

4102 Select PT reader

#### 0010 Typewriter not ready

- 4104 Select PT punch
- 4210 Select typewriter output
- 4220 Select keyboard input
- 4240 Request typewriter response

## 163 and 164 MAGNETIC TAPES

SELECT

#### STATUS RESPONSE

111 <b>x</b>	Write	0001	Coded mode
113x	Read forward	0002	Not ready
112x	Backspace	0004	Parity error in last operation
116 <b>x</b>	Rewind	0010	Program error
115x	Rewind unload	0020	End-of-file mark read
llhx	Request tape status	0040	End of tape or load point

x = 1, 2, 3 or 4 for tape units
For alternate MTS use 12 -For assembly mode use 21 -For alternate MTS assembly mode use 22 --

#### 160 COMPUTER PROGRAMMING TRAINING PROBLEMS

The following series of problems is designed to introduce the programmer to the various features of the 160 Computer in an orderly sequence.

- Problem 1: This problem is designed to show the addressing modes of the 160 Computer. Write the problem with the following specifications: Add two numbers A and B together and store the results in location C.
  - A is in location 0040, B is in location 0065, C is in location 0072.
     The program is stored somewhere between locations 1000 to 1100.
  - b. A is in 1000, B is in 1002, C goes to 1005. Program is in the range of locations 1010 to 1100.
  - c. A, B and C as in b. Program is in 0700 to 0777.
  - d. A, B, C as in b. Program is in locations 4000 to 4100.
- NOTE: Problem a. can be written using direct addressing. Problem b. can be written as backward relative addressing. Problem c. can be written as forward relative addressing. Problem d. can be written as indirect addressing.
- Problem 2: This problem is designed to show the conditional jump ability of the 160 computer.

- a. If A is equal to B, do C plus D
- b. If A is larger than B, do C minus D
- c. If A is less than B, do D minus C

NOTE: In all cases store the sum at E, stop if condition is not satisfied.

The following conditions apply: Location 0040 holds A Location 0132 holds B Location 1000 holds C Location 1750 holds D Location 0050 holds E

The program is written to start at location 0140 or higher.

- Problem 3: This is a problem in controlling the execution of a subroutine and loop control. A tape with the program will be provided. Execute the routine which starts at location 1000. This routine ends with the instruction 7007 (i.e., the routine exists to the location specified in location 0007).
  - a. Execute the above routine 10 times (decimal). The program is written to start at location 2035.
  - b. Execute the routine 100 times (decimal). The control program starts at location 4070.
- Problem 4: Given 100 (decimal) numbers in successive storage locations starting at location 0476. Add up this list of numbers and store the sum at location 0050. The program starts at location 4730.

- Problem 5: Given 100 (decimal) pairs of numbers which are stored starting at location 1000 and 2000 respectively. Add the pairs and store the sums in a list starting at location 3000. (i. e. add the number in 2000 and store the sum at 3000 and do it for the next locations, etc.)
- Problem 6: Read in information from punched paper tape until the code octal 45 is encountered, then read in the next ten frames of tape and store the information in locations 0150 and up.
- Problem 7: (Problem 7 is designed to show use of paper tape input and output.)
  - a. Duplicate paper tape from the reader to the punch.
  - b. Duplicate paper tape with levels 6 to 1 only (no seventh level)
  - c. Generate a binary output pattern on punched paper tape. (the binary output pattern consists of all possible binary configurations of hole and no hole on paper tape.
- Problem 8: (Sideways add) Count the number of ones contained in the accumulator on starting the routine. Display the binary count in the A register after stopping the machine.
- Problem 9: (Table lookup) Take the number contained in the A register and see if it is in a table of numbers in locations 1000 to 1011. If the number in A is in the table, stop and display the address of the number in the table. If the number is not in the table, stop the machine with all zeros in A.

			0	1	2	3	4	5	6	7	]		0	1	2	3	4	5	6	7
0000	0000	0000	0000								{	0400								
to	to	0000	1			000 <b>3</b> 0011						0400 0410		0257 0265	0258	0259 0267		0261 0269		
0777 (Octal)	0511 (Decimal	0020				0019						0420	0272	0273	0274	0275	0276	0277	0278	0279
(00.0)	(2000)	0030				0027 0035						0430			0282 0290					
		0040				0033						0440	1		0290					
	Decimal	0060				0051						<b>046</b> 0	0304	0305	0306	0307	0308	0309	0310	0311
	- 4096 - 8192	0070	0056	0057	0058	0059	0060	0061	0062	0063		0470	0312	0313	0314	0315	0316	0317	0318	0319
	- 12288	0100	0064	0065	0066	0067	0068	0069	0070	0071		0500	0320	0321	0322	0323	0324	0325	0326	0327
	- 16384	0110				0075									0330					
	- 20480 - 24576	0120	1			0083 0091									0338 0346					
	- 28672	0140				0099									0354					
		0150				0107									0362					
		0160	0112			0115 0123									0370 0378					
			0128									0600			0386					1
		0210	0136			0139									0394 0402					
			0152									0630	0408	0409	0410	0411	0412	0413	0414	0415
		0240				0163									0418					
		0250	0168			0171									0426 0434		_			
			0184												0442					
			0192												0450 0458					• •
		1.	0208												0466					1
			0216												0474					
			0224 0232			0227									0482 0490					
			0240									0760	0496	0497	0498	0499	0500	0501	0502	0503
		0370	0248	0249	0250	0251	0252	0253	0254	0255		0770	0504	0505	0506	0507	0508	0509	0510	0511
											1		<u></u>							
	•	e	0	1	2	3	4	5	6	7	]		0	1	2	3	4	5	6	7
1000	0512		0512	0513	0514	0515	0516	0517	051.8	0519		1400	0768	0769	0770	0771	0772	0773	0774	0775
1000 to 1777	0512 to 1023	1010	0512 0520	0513 0521	0514 0522	0515 0523	0516 0524	0517 0525	0518 0526	0519 0527		1410	0768 0776	0769 0777	0770 0778	0771 0779	0772 0780	0773 0781	0774 0782	0775 0783
to	to	1010 1020	0512 0520	0513 0521 0529	0514 0522 0530	0515 0523 .0531	0516 0524 0532	0517 0525 0533	0518 0526 0534	0519 0527 05 <b>3</b> 5		1410 1420	0768 0776 0784	0769 0777 0785	0770	0771 0779 0787	0772 0780 0788	0773 0781 0789	0774 0782 0790	0775 0783 0791
to 1777	to 1023	1010 1020 1030 1040	0512 0520 0528 0536 0544	0513 0521 0529 0537 0545	0514 0522 0530 0538 0546	0515 0523 .0531 0539 0547	0516 0524 0532 0540 0548	0517 0525 0533 0541 0549	0518 0526 0534 0542 0550	0519 0527 0535 0543 0551		1410 1420 1430 1440	0768 0776 0784 0792 0800	0769 0777 0785 0793 0801	0770 0778 0786 0794 0802	0771 0779 0787 0795 0803	0772 0780 0788 0796 0804	0773 0781 0789 0797 0805	0774 0782 0790 0798 0806	0775 0783 0791 0799 0807
to 1777	to 1023	1010 1020 1030 1040 1050	0512 0520 0528 0536 0544 0552	0513 0521 0529 0537 0545 0553	0514 0522 0530 0538 0546 0554	0515 0523 .0531 0539 0547 0555	0516 0524 0532 0540 0548 0556	0517 0525 0533 0541 0549 0557	0518 0526 0534 0542 0550 0558	0519 0527 0535 0543 0551 0559		1410 1420 1430 1440 1450	0768 0776 0784 0792 0800 0808	0769 0777 0785 0793 0801 0809	0770 0778 0786 0794 0802 0810	0771 0779 0787 0795 0803 0811	0772 0780 0788 0796 0804 0812	0773 0781 0789 0797 0805 0813	0774 0782 0790 0798 0806 0814	0775 0783 0791 0799 0807 0815
to 1777	to 1023	1010 1020 1030 1040	0512 0520 0528 0536 0544 0552 0560	0513 0521 0529 0537 0545 0553 0561	0514 0522 0530 0538 0546 0554 0562	0515 0523 .0531 0539 0547	0516 0524 0532 0540 0548 0556 0564	0517 0525 0533 0541 0549 0557 0565	0518 0526 0534 0542 0550 0558 0566	0519 0527 0535 0543 0551 0559 0567		1410 1420 1430 1440	0768 0776 0784 0792 0800 0808	0769 0777 0785 0793 0801 0809 0817	0770 0778 0786 0794 0802	0771 0779 0787 0795 0803 0811 0819	0772 0780 0788 0796 0804 0812 0820	0773 0781 0789 0797 0805 0813 0821	0774 0782 0790 0798 0806 0814 0822	0775 0783 0791 0799 0807 0815 0823
to 1777	to 1023	1010 1020 1030 1040 1050 1060	0512 0520 0528 0536 0544 0552 0560 0568	0513 0521 0529 0537 0545 0553 0561 0569	0514 0522 0530 0538 0546 0554 0562 0570	0515 0523 .0531 0539 0547 0555 0563	0516 0524 0532 0540 0548 0556 0564 0572	0517 0525 0533 0541 0549 0557 0565 0573	0518 0526 0534 0542 0550 0558 0566 0574	0519 0527 0535 0543 0551 0559 0567 0575		1410 1420 1430 1440 1450 1460 1460	0768 0776 0784 0792 0800 0808 0816 0824	0769 0777 0785 0793 0801 0809 0817 0825	0770 0778 0786 0794 0802 0810 0818	0771 0779 0787 0795 0803 0811 0819 0827	0772 0780 0788 0796 0804 0812 0820 0828	0773 0781 0789 0797 0805 0813 0821 0829	0774 0782 0790 0798 0806 0814 0822 0830	0775 0783 0791 0799 0807 0815 0823 0823 0831
to 1777	to 1023	1010 1020 1030 1040 1050 1060 1070 11100 1110	0512 0520 0528 0536 0544 0552 0560 0568 0576 0584	0513 0521 0529 0537 0545 0553 0561 0569 0577 0585	0514 0522 0530 0538 0546 0554 0562 0570 0578 0586	0515 0523 0531 0539 0547 0555 0563 0571 0579 0587	0516 0524 0532 0540 0548 0556 0564 0572 0580 0588	0517 0525 0533 0541 0549 0557 0565 0573 0581 0581	0518 0526 0534 0542 0550 0558 0566 0574 0582 0590	0519 0527 0535 0543 0551 0559 0567 0575 0583 0591		1410 1420 1430 1440 1450 1460 1470 1500 1510	0768 0776 0784 0792 0800 0808 0816 0824 0832 0840	0769 0777 0785 0793 0801 0809 0817 0825 0833 0841	0770 0778 0786 0794 0802 0810 0818 0826 0834 0842	0771 0779 0787 0795 0803 0811 0819 0827 0835 0843	0772 0780 0788 0796 0804 0812 0820 0828 0836 0844	0773 0781 0789 0797 0805 0813 0821 0829 0837 0845	0774 0782 0790 0798 0806 0814 0822 0830 0838 0846	0775 0783 0791 0799 0807 0815 0823 0831 0839 0847
to 1777	to 1023	1010 1020 1030 1040 1050 1060 1070 1100 1110 1120	0512 0520 0528 0536 0544 0552 0560 0568 0576 0584 0592	0513 0521 0529 0537 0545 0553 0561 0569 0577 0585 0593	0514 0522 0530 0538 0546 0554 0562 0570 0578 0586 0594	0515 0523 0531 0539 0547 0555 0563 0571 0579 0587 0595	0516 0524 0532 0540 0548 0556 0564 0572 0580 0588 0596	0517 0525 0533 0541 0549 0557 0565 0573 0581 0589 0597	0518 0526 0534 0542 0550 0558 0566 0574 0582 0590 0598	0519 0527 0535 0543 0551 0559 0567 0575 0583 0591 0599		1410 1420 1430 1440 1450 1460 1470 1500 1510 1520	0768 0776 0784 0792 0800 0808 0816 0824 0832 0840 0848	0769 0777 0785 0793 0801 0809 0817 0825 0833 0841 0849	0770 0778 0786 0794 0802 0810 0818 0826 0834 0834 0842 0850	0771 0779 0787 0795 0803 0811 0819 0827 0835 0843 0843	0772 0780 0788 0796 0804 0812 0820 0828 0836 0844 0852	0773 0781 0789 0797 0805 0813 0821 0829 0837 0845 0853	0774 0782 0790 0798 0806 0814 0822 0830 0838 0846 0854	0775 0783 0791 0799 0807 0815 0823 0831 0839 0847 0855
to 1777	to 1023	1010 1020 1030 1040 1050 1060 1070 1100 1110 1120 1130 1140	0512 0520 0528 0536 0544 0552 0560 0568 0576 0584 0592 0600 0608	0513 0521 0529 0537 0545 0553 0561 0569 0577 0585 0593 0601 0809	0514 0522 0530 0538 0546 0554 0562 0570 0578 0586 0594 0602 0610	0515 0523 .0531 0539 0547 0555 0563 0571 0579 0587 0595 0603 0611	0516 0524 0532 0540 0548 0556 0564 0572 0580 0588 0596 0604 0612	0517 0525 0533 0541 0549 0557 0565 0573 0581 0589 0597 0605 0613	0518 0526 0534 0542 0550 0558 0566 0574 0582 0590 0598 0606 0614	0519 0527 0535 0543 0551 0559 0567 0575 0583 0591 0599 0607 0615		1410 1420 1430 1440 1450 1460 1470 1500 1510 1520 1530	0768 0776 0784 0792 0800 0808 0816 0824 0832 0840 0848 0856	0769 0777 0785 0793 0801 0809 0817 0825 0833 0841 0849 0857	0770 0778 0786 0794 0802 0810 0818 0826 0834 0842	0771 0779 0787 0795 0803 0811 0819 0827 0835 0843 0851 0859	0772 0780 0788 0796 0804 0812 0820 0828 0836 0844 0852 0860	0773 0781 0789 0797 0805 0813 0821 0829 0837 0845 0853 0861	0774 0782 0790 0798 0806 0814 0822 0830 0838 0846 0854 0862	0775 0783 0791 0799 0807 0815 0823 0831 0839 0847 0855 0863
to 1777	to 1023	1010 1020 1030 1040 1050 1060 1070 1100 1110 1120 1130 1140 1150	0512 0520 0528 0536 0544 0552 0560 0568 0576 0584 0592 0600 0608 0616	0513 0521 0529 0537 0545 0553 0561 0569 0577 0585 0593 0601 0609 0617	0514 0522 0530 0538 0546 0554 0562 0570 0578 0586 0594 0602 0610 0618	0515 0523 0531 0539 0547 0555 0563 0571 0579 0587 0595 0603 0611 0619	0516 0524 0532 0540 0548 0556 0564 0572 0580 0588 0596 0604 0612 0620	0517 0525 0533 0541 0549 0557 0565 0573 0581 0589 0597 0605 0613 0621	0518 0526 0534 0542 0550 0558 0566 0574 0582 0590 0598 0606 0614 0622	0519 0527 0535 0543 0551 0559 0567 0575 0583 0591 0599 0607 0615 0623		1410 1420 1430 1440 1450 1460 1470 1510 1510 1520 1530 1540 1550	0768 0776 0784 0792 0800 0808 0816 0824 0832 0840 0848 0856 0864 0872	0769 0777 0785 0793 0801 0809 0817 0825 0833 0841 0849 0857 0865 0873	0770 0778 0786 0794 0802 0810 0818 0826 0834 0842 0850 0858 0856 0874	0771 0779 0787 0795 0803 0811 0819 0827 0835 0843 0851 0859 0867 0875	0772 0780 0788 0796 0804 0812 0820 0828 0836 0844 0852 0860 0868 0876	0773 0781 0789 0797 0805 0813 0821 0829 0837 0845 0853 0861 0869 0877	0774 0782 0790 0798 0806 0814 0822 0830 0838 0846 0854 0854 0854 0862 0870 0878	0775 0783 0791 0799 0807 0815 0823 0831 0839 0847 0855 0863 0871 0879
to 1777	to 1023	1010 1020 1030 1040 1060 1060 1070 1110 1120 1130 1140 1150 1160	0512 0520 0528 0536 0544 0552 0560 0568 0576 0584 0592 0600 0608	0513 0521 0529 0537 0545 0553 0561 0569 0577 0585 0593 0601 0609 0617 0625	0514 0522 0530 0538 0546 0554 0562 0570 0578 0586 0594 0586 0594 0602 0610 0618 0626	0515 0523 0531 0539 0547 0555 0563 0571 0579 0587 0595 0603 0611 0619 0627	0516 0524 0532 0540 0548 0556 0564 0572 0580 0588 0596 0604 0612 0620 0628	0517 0525 0533 0541 0549 0557 0565 0573 0581 0581 0589 0597 0605 0613 0621 0629	0518 0526 0534 0542 0550 0558 0566 0574 0582 0590 0598 0606 0614 0622 0630	0519 0527 0535 0543 0551 0559 0567 0575 0583 0591 0599 0607 0615 0623 0631		1410 1420 1430 1440 1450 1460 1470 1510 1510 1520 1530 1540 1550 1560	0768 0776 0784 0792 0800 0808 0816 0824 0832 0840 0848 0856 0864 0856 0864 0872 0880	0769 0777 0785 0793 0801 0809 0817 0825 0833 0841 0849 0857 0865 0873 0881	0770 0778 0786 0794 0802 0810 0818 0826 0834 0842 0850 0858 0866	0771 0779 0787 0795 0803 0811 0819 0827 0835 0843 0851 0859 0867 0875 0883	0772 0780 0788 0796 0804 0812 0820 0828 0836 0844 0852 0860 0868 0868 0876 0884	0773 0781 0789 0797 0805 0813 0821 0829 0837 0845 0853 0861 0869 0877 0885	0774 0782 0790 0798 0806 0814 0822 0830 0838 0846 0854 0862 0870 0878 0886	0775 0783 0791 0799 0807 0815 0823 0831 0839 0847 0855 0863 0871 0879 0887
to 1777	to 1023	1010 1020 1030 1040 1050 1060 1070 1100 1120 1140 1150 1140 1150 1160 1170	0512 0520 0528 0536 0544 0552 0560 0568 0576 0584 0592 0600 0608 0616 0624 0632 0640	0513 0521 0529 0537 0545 0553 0561 0569 0577 0585 0593 0601 0609 0617 0625 0633 0641	0514 0522 0530 0546 0554 0552 0570 0578 0586 0594 0594 0602 0610 0618 0626 0634 0642	0515 0523 .0531 0539 0547 0555 0563 0571 0579 0585 0603 0611 0619 0627 0635 0643	0516 0524 0532 0540 0548 0556 0564 0572 0580 0588 0596 0604 0612 0620 0628 0636	0517 0525 0533 0541 0549 0557 0565 0573 0581 0581 0581 05897 0605 0613 0621 0629 0637 0645	0518 0526 0534 0542 0558 0558 0558 0558 0574 0582 0598 0606 0614 0622 0630 0638 0646	0519 0527 0535 0543 0559 0567 0575 0583 0599 0607 0615 0623 0631 0639 0647		1410 1420 1430 1440 1440 1460 1470 1500 1510 1520 1530 1550 1550 1550 1570 1600	0768 0776 0784 0792 0800 0808 0816 0824 0832 0840 0848 0856 0864 0872 0880 0888 0896	0769 0777 0785 0793 0801 0809 0817 0825 0833 0841 0849 0857 0865 0873 0881 0889 0897	0770 0778 0794 0802 0810 0818 0826 0834 0842 0850 0858 0866 0874 0882 0890 0898	0771 0779 0787 0795 0803 0811 0819 0827 0835 0843 0851 0859 0867 0875 0883 0891	0772 0780 0796 0804 0812 0820 0828 0836 0844 0852 0860 0868 0866 0868 0876 0892 0900	0773 0781 0797 0797 0805 0813 0829 0837 0845 0853 0861 0869 0877 0885 0893 0901	0774 0782 0790 0798 0806 0814 0822 0830 0838 0846 0854 0854 0870 0878 0878 0878 0894	0775 0783 0791 0799 0807 0815 0823 0831 0839 0847 0855 0863 0871 0879 0887 0895
to 1777	to 1023	1010 1020 1030 1040 1050 1060 1070 1100 1120 1130 1140 1150 1150 1150 11200 1210	0512 0520 0528 0536 0544 0552 0560 0568 0576 0584 0592 0600 0608 0616 0624 0632 0640 0648	0513 0521 0529 0537 0545 0553 0561 0569 0577 0585 0593 0601 0609 0617 0625 0633 0641 0649	0514 0522 0530 0538 0546 0554 0562 0570 0578 0586 0594 0602 0610 0618 0626 0634 0642 0650	0515 0523 .0531 0539 0547 0555 0563 0579 0587 0595 0603 0611 0619 0627 0635 0643 0651	0516 0524 0532 0540 05566 0564 0572 0580 0588 0596 0604 0612 0620 0628 0636 0644 0652	0517 0525 0533 0541 0557 0565 0573 0581 0581 0589 0597 0605 0613 0621 0629 0637 0645 0653	0518 0526 0534 0542 0558 0558 0558 0558 0574 0582 0590 0598 0606 0614 0622 0630 0638 0646 0654	0519 0527 0535 0543 0551 0559 0567 0575 0583 0591 0599 0607 0615 0623 0631 0639 0647 0655		1410 1420 1430 1440 1450 1460 1470 1500 1510 1520 1530 1540 1550 1560 1570 1600 1610	0768 0776 0784 0792 0800 0808 0816 0824 0832 0840 0848 0856 0864 0872 0880 0888 0896 0904	0769 0777 0785 0793 0801 0809 0817 0825 0833 0841 0849 0857 0865 0873 0881 0889 0897 0905	0770 0778 0794 0802 0810 0818 0826 0834 0842 0850 0858 0866 0874 0882 0890 0898 0906	0771 0779 0787 0795 0803 0811 0819 0827 0835 0843 0851 0859 0867 0875 0883 0891 0899 0907	0772 0780 0788 0796 0804 0812 0820 0828 0836 0844 0852 0860 0868 0860 0868 0876 0884 0892 0900 0908	0773 0781 0789 0797 0805 0813 0829 0837 0845 0853 0861 0869 0877 0885 0893 0901 0909	0774 0782 0790 0798 0806 0814 0822 0830 0838 0846 0854 0854 0870 0878 0878 0886 0894 0902 0910	0775 0783 0799 0807 0815 0823 0831 0839 0847 0855 0863 0871 0879 0887 0895 0903 0911
to 1777	to 1023	1010 1020 1030 1040 1050 1060 1070 1100 1120 1130 1140 1150 1160 1160 11200 1210 1220 1230	0512 0520 0528 0536 0544 0552 0560 0568 0576 0584 0592 0600 0608 0616 0624 0632 0640 0648 0656	0513 0521 0529 0537 0545 0553 0561 0569 0577 0585 0593 0601 0609 0617 0625 0633 0641 0649 0657 0665	0514 0522 0530 0538 0546 0554 0570 0578 0570 0578 0594 0602 0610 0618 0626 0634 0642 0650 0658 0650	0515 0523 0539 0547 0555 0563 0571 0579 0595 0603 0611 0619 0627 0635 0643 0643 0651 0659 0667	0516 0524 0532 0540 0548 0556 0564 0572 0580 0588 0596 0604 0612 0620 0628 0636 0644 0652 0664 06652 06668	0517 0525 0533 0541 0549 0557 0565 0573 0581 0583 0587 0605 0613 0621 0637 0645 0637 0645 0663 0661 0669	0518 0526 0534 0542 0550 0558 0566 0574 0582 0598 0606 0614 0622 0630 0638 06464 0662 0662	0519 0527 0535 0543 0551 0559 0567 0575 0575 0575 0583 0591 0599 0607 0615 0623 0631 0639 0647 0655 0663 0671		1410 1420 1430 1440 1460 1460 1510 1510 1520 1530 1540 1550 1550 1570 1600 1610 1620 1630	0768 07767 0784 0792 0800 0808 0816 0824 0832 0840 0832 0840 0848 0856 0864 0864 0880 0888 0896 09912 0920	0769 0777 0785 0793 0801 0809 0817 0825 0833 0841 0849 0857 0865 0873 0881 0889 0887 0905 0913 0921	0770 0778 0786 0794 0802 0810 0818 0826 0834 0850 0858 0858 0856 0874 0882 0890 0898 0996 0914 0922	0771 0779 0795 0803 0811 0819 0827 0835 0843 0851 0859 0867 0875 0883 0891 0889 0907 0915	0772 0780 0786 0796 0804 0812 0820 0828 0836 0844 0852 0860 0868 0876 0868 0876 0868 0876 0892 0900 0908 0916	0773 0781 0789 0797 0805 0813 0829 0837 0845 0853 0861 0869 0877 0885 0893 0901 0909 0917 0925	0774 0782 0790 0798 0806 0814 0822 0830 0838 0854 0854 0862 0870 0878 0878 0878 0878 0878 0894 0902 0910 0918	0775 0783 0799 0807 0815 0823 0831 0839 0847 0855 0863 0871 0879 0887 0895 0903 0911 0919 0927
to 1777	to 1023	1010 1020 1030 1040 1050 1060 1070 1100 1110 1120 1140 1150 1140 1150 1160 1170 1220 1220 1220 1220	0512 0520 0528 0536 0544 0552 0560 0568 0576 0584 0592 0600 0608 0616 0624 0640 0648 0640 0648 0656 0664 06672	0513 0529 0529 0557 0553 0561 0569 0577 0585 0593 0661 0669 0663 0663 0641 0649 0665 0663	0514 0522 0530 0538 0554 0554 0554 0570 0578 0592 0610 0618 0626 0634 0650 0658 06642 0650	0515 0523 0531 0539 0547 0555 0563 0571 0595 0603 0611 0619 0627 0635 0643 0651 0667	0516 0524 0532 0540 0548 0556 0564 0572 0580 0588 0596 0612 0620 0628 0636 0644 0652 0668 06688 06686	0517 0525 0533 0541 0549 0557 0565 0573 0581 0589 0695 0695 0663 0663 0663 0663 0669 0669 0669	0518 0526 0534 0542 0550 0558 0566 0574 0582 0598 0698 0698 0614 0622 0630 0638 0646 0654 0670 0678	0519 0527 0535 0543 0559 0567 0575 0583 0591 0599 0607 0615 0623 0631 0639 0647 0655 0663 0679		1410 1420 1430 1440 1450 1460 1470 1500 1510 1520 1530 1540 1550 1550 1560 1570 1600 1610 1620 1630 1640	0768 0776 0784 0792 0800 0808 0816 0824 0832 0848 0856 0864 0856 0864 0858 0886 0888 0886 09888 0994 0912 0920	0769 0777 0785 0793 0801 0809 0817 0825 0841 0849 0857 0857 0857 0857 0857 0857 0859 0897 0905 09913 0921	0770 0778 0786 0794 0802 0810 0828 0826 0834 08450 0858 0858 0858 0858 0858 0858 08	0771 0779 0787 0795 0803 0811 0827 0827 0843 0851 0843 0851 0867 0875 0883 0891 0899 0907 0915	0772 0780 0786 0796 0804 0812 0820 0828 0836 0844 0852 0860 0868 0868 0868 0876 0884 0892 0900 0908 0916 0922	0773 0789 0789 0797 0805 0813 0821 0829 0837 0845 0863 0861 0869 0877 0885 0893 0901 0909 0901 0909 0925 0933	0774 0782 0790 0798 0806 0814 0822 0830 0845 0845 08454 08454 08454 08454 08454 08454 08454 08454 08454 08454 09450 0910 0918 0926 0924	0775 0783 0791 0799 0807 0815 0823 0831 0839 0847 0855 0863 0871 0879 0887 0895 0903 0911 0919 0927 0935
to 1777	to 1023	1010 1020 1030 1040 1050 1060 1070 1100 1120 1130 1150 1150 1160 1170 1220 1220 1220 1240 1250	0512 0520 0528 0536 0544 0552 0560 0568 0576 0584 0592 0600 0608 0616 0624 0632 0640 0648 0656	0513 0529 0529 0537 0545 0553 0561 0569 0659 0659 0669 0669 0669 0669 0669	0514 0522 0530 0538 0546 0554 0554 0554 0554 0554 0602 0610 0610 0610 0618 0626 0634 0642 0658 0666 0674 0682	0515 0523 0531 0539 0547 0555 0563 0571 0595 06611 0611 0619 0627 0635 0643 0659 0663	0516 0524 0532 0540 0548 0556 0584 0596 0612 0620 0612 0622 0620 0644 0652 0668 06684	0517 0525 0533 0541 0549 0557 0565 0573 0605 0613 0613 0629 0637 0645 0653 0661 0669 06677 0685	0518 0526 0534 0542 0550 0558 0566 0574 0582 0696 0614 0622 0630 0638 0646 0654 06654 06654 06654 06654 06656	0519 0527 0535 0543 0559 0567 0575 0583 0591 0599 0607 0615 0623 0631 0639 0647 0655 0663 0671 0679 0687		1410 1420 1420 1450 1450 1460 1510 1510 1520 1530 1550 1550 1550 1550 1560 1570 1600 1610 1620 1640 1650	0768 0776 0784 0792 0800 0808 0816 0824 0832 0840 0848 0856 0864 0864 0868 0866 0868 0866 0904 0912 0920 0920	0769 0775 0785 0793 0801 0809 0817 0825 0833 0841 08457 0865 0865 0865 0865 0865 0865 0865 0865	0770 0778 0786 0794 0802 0810 0818 0826 0834 0850 0858 0858 0856 0874 0882 0890 0898 0996 0914 0922	0771 0779 0787 0795 0803 0811 0819 0827 0843 0851 0859 0867 0867 0863 0883 0891 0899 0907 0915 0923 0931	0772 0780 0788 0796 0804 0812 0820 0828 0836 0844 0852 0860 0868 0868 0868 0868 0868 0884 0892 0900 0908 0916 0924 0932 0940	0773 0781 0789 0797 0805 0813 0821 0829 0853 0869 0853 0869 0869 0869 0869 0869 0869 0869 0869	0774 0782 07900 0798 0806 0814 0822 0830 0854 0854 0854 0870 0870 0870 0870 0870 0870 0910 0910 0910 0914	0775 0783 0799 0807 0815 0823 0831 0839 0847 0855 0863 0871 0879 0887 0895 0903 0911 0919 0927 0935 0943
to 1777	to 1023	1010 1020 1030 1040 1050 1060 1070 1100 1120 1130 1140 1150 1150 1210 1220 1230 1240 1250 1260	0512 0520 0528 0536 0544 0552 0560 0568 0576 0584 0576 0584 0576 0600 0608 0616 0624 0632 0640 0648 0656 0664 0672 0680	0513 0529 0537 0553 0553 0553 0553 0553 0553 0553	0514 0522 0530 05538 0564 0562 0570 0570 0570 0570 0594 0690 0610 0626 0626 0626 0650 0650 0658 0666 0674 0662 0662 0682	0515 0523 0531 0539 0547 0555 0563 0571 0595 0603 0611 0619 0627 0625 0643 0651 0643 0651 06659 0667 0675	0516 0524 0532 0540 0548 0556 0588 0596 0604 0612 0620 0620 0628 0636 0626 0664 0652 06660 06688 0676 06688	0517 0525 0533 0541 0549 0557 0565 0573 0605 0613 0621 0629 0637 0665 0663 0661 0669 0667 0665	0518 0526 0534 0550 0558 0556 0574 0582 0598 0606 0614 0622 0630 0638 0646 0654 0662 0678 0686 0686	0519 0527 0535 0543 0551 0559 0567 0575 0583 0591 0599 0607 0615 0623 0631 0639 0647 0655 0663 0671 0679 0685		1410 1420 1420 1450 1450 1460 1510 1510 1520 1530 1550 1550 1560 1570 1600 1610 1620 1630 1660	0768 0776 0784 0792 0800 0808 0816 0824 0832 0840 0848 0856 0864 0864 0864 0888 0866 0904 0912 0928 09928 0936 0934	0769 0777 0785 0793 0801 0809 0817 0825 0833 0841 0849 0857 0865 0865 0865 0865 08697 0995 0913 0921 0929 0937	0770 0778 0786 0794 0802 0810 0818 0826 0834 0858 0858 0858 0856 0858 0856 0858 0866 0854 0882 0890 0888 0996 0931	0771 0779 0787 0795 0803 0811 0819 0827 0843 0851 0859 0867 0867 0863 0891 0899 0997 0915 0923 0931 0939 0937	0772 0780 0788 0796 0804 0812 0820 0828 0836 0844 0852 0860 0868 0866 0864 0884 0892 0900 0908 0916 0924 0932 0948	0773 0781 0789 0797 0805 0813 0821 0829 0837 0865 0869 0869 0869 0869 0869 0869 0869 0869	0774 0782 0790 0798 0806 0814 0822 0830 0854 08654 08654 08654 0866 0870 0870 0870 0870 0970 0910 0918 0922 0910 0918	0775 0783 0791 0799 0807 0815 0823 0831 0839 0847 0855 0863 0871 0879 0887 0895 0903 0911 0919 0927 0935 0943 0951
to 1777	to 1023	1010 1020 1030 1040 1050 1060 1070 1100 1120 1130 1150 1150 1160 1170 1220 1220 1220 1240 1250 1250 1250 1250	0512 0520 0528 0536 0544 0552 0560 0568 0576 0584 0576 0584 0592 0600 0608 0616 0624 0640 0648 0656 0664 0656 0664 06704	0513 0521 0529 0537 0545 0553 0561 0569 0657 0669 0669 0669 0669 0669 0669 0669 066	0514 0522 0530 0538 0554 0554 0554 0554 0594 0650 0610 0618 0660 0658 0660 0653 0660 0674 0662 0674 0662 0674 06682 0676	0515 0523 0531 0539 0547 0555 0563 0571 0595 0603 0611 0619 0627 0635 0643 0651 0655 0663 0667 0675 0683 0699 0707	0516 0524 0532 0540 0548 0556 0564 0556 0604 0612 0620 0628 0636 0644 0652 0660 06688 0636 0668 0668 0676 0668 0676 0668	0517 0525 0533 0541 0549 0557 0565 0573 0605 0613 0663 0663 0663 0663 0669 06677 06655 0669 06677 06655 0669 0677	0518 0526 0534 0542 0550 0558 0566 0574 0598 0606 0614 0622 0630 0638 06646 0654 0662 0670 0678 0670 0678 0678 0678 0678 0678	0519 0527 0535 0543 0559 0567 0575 0575 0583 0591 0599 0607 0615 0623 0631 0639 0647 0655 0663 0671 0679 0687 0695 0703 0711		1410 1420 1420 1450 1450 1460 1510 1510 1520 1530 1550 1550 1550 1550 1560 1570 1600 1610 1620 1640 1650 1660 1670	0768 0776 0784 0792 0800 0808 0816 0824 0832 0840 0848 0856 0864 0856 0864 0888 0886 0904 0912 0920 0928 0926 0926	0769 0775 0785 0793 0801 0809 0817 0825 0833 0841 0845 0865 0873 0865 0865 0873 0889 0897 0905 0913 0921 0929 0923 0923 0953 0953	0770 0778 0786 0794 0802 0810 0818 0826 0834 0858 0858 0858 0858 0858 0858 0858 085	0771 0779 0787 0795 0803 0811 0819 0827 0843 0851 0859 0867 0863 0883 0891 0899 0907 0915 0923 0931 0939 0947 0955	0772 0780 0788 0796 0804 0812 0820 0828 0840 0844 0852 0860 0868 0868 0868 0868 0868 0868 086	0773 0781 0789 0797 0805 0813 0821 0829 0853 0861 0869 0869 0869 0869 0869 0869 0869 0869	0774 0782 0790 0798 0806 0814 0822 0830 0854 0854 0854 0864 0870 0870 0870 0878 0886 0894 0902 0910 0918 0926 0934 0950 0958 0956	0775 0783 0791 0799 0807 0815 0823 0831 0839 0847 0855 0863 0871 0879 0887 0895 0903 0911 0919 0927 0935 0943 0951 0959 0967
to 1777	to 1023	1010 1020 1030 1040 1050 1060 1070 1100 1120 1130 1140 1140 1140 1170 1220 1240 1220 1240 1250 1260 1260 1270 1300 1310	0512 0520 0528 0536 0544 0552 0560 0568 0576 0584 0592 0600 0608 0616 0624 0632 0640 0648 0656 0664 0672 0680 0668 0666 0664 0672 0680 0688 0696	0513 0529 0537 0545 0553 0561 0569 0593 0601 0609 0617 0625 0633 0641 0649 0647 0665 0673 0681 0689 0687 0689 0687 0689	0514 0522 0530 0538 0546 0554 0562 0570 0578 0586 0594 0602 0610 0618 0626 0634 0642 0650 0658 0666 0674 0682 0698	0515 0523 0531 0539 0547 0555 0563 0571 0595 0595 0595 0603 0611 0619 0627 0635 0663 0651 0663 0659 0667 0683 0699 0707 0715 0723	0516 0524 0532 0540 0548 0556 0564 0572 0580 0588 0596 0604 0612 0628 0636 0638 0636 0638 0636 0644 0652 0668 0668 0668 0668 0668 0776 0700 0776 0724	0517 0525 0533 0541 0557 0565 0673 0581 0597 0605 0613 0621 0669 0637 0645 0663 0663 0663 0669 06677 0685 0693 0701 0709 0717 0725	0518 0526 0534 0552 0550 0558 0566 0574 0598 0606 0614 0622 0630 0638 0646 0654 06662 0670 0678 0686 0686 0686 0694 0702	0519 0527 0535 0543 0559 0567 0575 0575 0575 0583 0591 0599 0607 0615 0623 0631 0639 0647 0655 0663 0671 0679 0687 0695 0663 0703 0711 0719		1410 1420 1420 1450 1450 1460 1470 1500 1510 1520 1530 1550 1550 1550 1550 1550 1600 1610 1620 1630 1640 1650 1660 1670 1710 1710	0768 0776 0784 0792 0800 0808 0816 0824 0824 0824 0826 0848 0848 0848 0848 0848 0848 0848 084	0769 0777 0785 0793 0801 0805 0817 0825 0833 0841 0849 0857 0865 0873 0849 0887 0905 0901 0921 0921 0923 0945 0945 0969 0967	0770 0778 0786 0794 0802 0810 0828 0826 0850 0850 0850 0850 0850 0850 0850 085	0771 0779 0787 0795 0803 0811 0819 0827 0827 0827 0843 0851 0859 0867 0875 0883 0891 0899 0907 0915 0923 0931 0939 0947 0955	0772 0780 0786 0796 0804 0812 0820 0828 0836 0844 0852 0860 0868 0868 0868 0866 0868 0868 086	0773 0789 0789 0789 0805 0813 0829 0853 0853 0853 0853 0853 0853 0853 0893 0901 0909 0909 0901 0925 0931 0941 0941 0957 0955	0774 0782 0790 0798 0806 0814 0822 0830 0854 0854 0854 0854 0854 0854 0854 085	0775 0783 0791 0799 0807 0815 0823 0831 0839 0847 0855 0863 0871 0879 0887 0895 0903 0911 0927 0935 0943 0951 0959 0967 0975 0983
to 1777	to 1023	1010 1020 1030 1040 1050 1060 1070 1100 1110 1120 1140 1150 1140 1150 1210 1220 1220 1240 1250 1260 1270 1300 1310 1320	0512 0520 0528 0536 0544 0552 0560 0568 0576 0584 0576 0584 0592 0600 0608 0616 0624 06648 0664 06648 0664 06648 0666 06648 0666 0664 0672 0680 0688 0696 0704 0712 0720 0720	0513 0529 0529 0553 0553 0561 0569 0593 0601 0609 0617 0625 0633 0661 0665 0663 0665 0663 0665 0665 0665 0665	0514 0522 0530 0558 0554 0554 0594 0602 0610 0618 0626 0634 06626 0634 06626 06634 06660 06666 06674 06682 06660 06698 0706 0712 0730	0515 0523 0531 0539 0547 0555 0563 0571 0595 0603 0611 0619 0627 0635 0643 0651 0667 06675 0663 0667 06675 0669 0707 0715	0516 0524 0532 0540 0548 0556 0564 0572 0580 0588 0596 0612 0620 0628 0636 0636 0668 0668 0668 0668 0668 066	0517 0525 0533 0541 0549 0557 0565 0673 0669 0669 0669 0669 0669 0669 0669 066	0518 0526 0534 0534 0550 0558 0566 0574 0598 0696 06598 0696 0638 06664 06634 06622 0630 0678 06664 06644 06622 0670 06778 0670 0772 0710 0718 0726 0734	0519 0527 0535 0543 0559 0567 0575 0575 0575 0583 0591 0599 0607 0615 0623 0631 0639 0647 0655 0663 0671 0679 0687 0695 0703 0711 0719 0727		1410 1420 1440 1450 1460 1470 1500 1510 1520 1530 1550 1550 1560 1550 1600 1610 1630 1640 1650 1660 1670 1770 1770 1730	0768 0776 0784 0792 0800 0808 0816 0824 0832 0848 0848 0848 0848 0848 0848 0848 084	0769 0775 0785 0785 0793 0801 0809 0817 0825 0841 0849 0857 0857 0857 0857 0857 0857 0857 0857	0770 0778 0786 0794 0802 0810 0826 0826 0826 0858 0858 0858 0858 0858 0858 0858 085	0771 0779 0787 0795 0803 0811 0827 0827 0843 0843 0843 0843 0843 0843 0843 0843	0772 0780 0786 0796 0804 0812 0820 0828 0836 0844 0852 0860 0868 0876 0884 0892 0900 0908 0916 0924 0932 0940 0956 0964 0956	0773 0789 0789 0789 0805 0813 0821 0829 0837 0845 0863 0861 0869 0877 0885 0893 0901 0909 0917 0925 0933 0941 0949 0957 0955 0973 0985	0774 0782 0790 0798 0806 0814 0822 0830 0842 0830 0845 08454 08454 08454 08454 08454 08454 08454 08454 09450 0910 0918 0926 0934 0950 0958 0956 0974 0990	0775 0783 0791 0799 0807 0815 0823 0831 0839 0847 0855 0863 0871 0879 0887 0895 0903 0911 0919 0927 0935 0943 0951 0959 0967 0995 0981
to 1777	to 1023	1010 1020 1030 1040 1050 1060 1070 1100 1120 1120 1130 1150 1160 1170 1220 1240 1250 1240 1250 1250 1250 1250 1250 1250 1250 125	0512 0520 0528 0536 0544 0552 0560 0568 0576 0584 0576 0584 0592 0600 0608 0616 0624 0640 0648 0666 0664 0664 0664 0668 0668	0513 0529 0529 0557 0553 0561 0569 0601 0669 0665 0663 0663 0665 0665 0663 0667 0665 0663 0667 0665 0673 0667 0705 0705 0729 0737	0514 0522 0530 0538 0554 0554 0554 0554 0594 0610 0618 06626 0634 0650 0653 06660 0674 06682 06690 0674 06698 0706 07714 0722 07300 0738	0515 0523 0531 0539 0547 0555 0563 0571 0595 0603 0611 0619 0627 0635 0663 0667 0663 0667 06675 0663 0667 06675 06673 0675 06673 070715 0707 0715	0516 0524 0532 0540 0548 0556 0564 0556 0564 0556 0612 0620 0612 0620 0628 0636 0644 0652 0660 06688 06686 06688 0676 06688 0700 0700	0517 0525 0533 0541 0549 0557 0565 0577 0605 0597 0605 0613 0669 0663 0669 0669 0669 0669 0669 066	0518 0526 0534 0542 0550 0558 0566 0574 0582 0606 0614 0622 0630 0638 06646 0654 0662 0670 0678 06686 0694 0702 0710 0718 0726	0519 0527 0535 0543 0559 0567 0575 0583 0591 0599 0607 0615 0623 0631 0639 0647 0655 0663 0671 0695 0703 0711 0719 0727 0735		1410 1420 1420 1450 1450 1460 1510 1510 1520 1530 1550 1550 1550 1550 1550 1600 1610 1620 1630 1640 1650 1660 1670 1710 1720 1740	0768 0776 0784 0792 0800 0808 0816 0824 0832 0840 0848 0856 0864 0856 0864 0872 0880 0986 0994 0920 0920 0928 0936 0944 0952 0960 0984	0769 0775 0785 0793 0801 0809 0817 0825 0833 0841 0849 0855 0873 0865 0873 0865 0873 0865 0913 0921 0995 0991 0929 0937 0945 0953 0961 0969 0997	0770 0778 0786 0794 0802 0810 0818 0826 0834 0858 0858 0858 0858 0858 0858 0858 085	0771 0779 0787 0795 0803 0811 0819 0827 0843 0851 0859 0867 0863 0883 0891 0899 0907 0915 0923 0931 0939 0947 0955	0772 0780 0788 0796 0804 0812 0820 0828 0836 0844 0852 0860 0868 0876 0884 0892 0900 0908 0916 0922 0940 0948 0956 0944 0956	0773 0781 0789 0797 0805 0813 0821 0829 0853 0861 0869 0869 0869 0869 0869 0869 0869 0869	0774 0782 0790 0798 0806 0814 0822 0830 0854 0854 0854 0854 0870 0878 0886 0894 0910 0918 0926 0934 0942 0950 0958 0958	0775 0783 0791 0799 0807 0815 0823 0831 0839 0847 0855 0863 0871 0879 0887 0895 0903 0911 0919 0927 0935 0943 0951 0959 0967 0975 0983 0991 0999
to 1777	to 1023	1010 1020 1030 1050 1060 1070 1100 1110 1120 1130 1140 1150 1210 1220 1220 1220 1220 1250 1260 1270 1310 1320 1330 1340 1350 1360	0512 0520 0528 0536 0544 0552 0560 0568 0576 0584 0576 0584 0592 0600 0608 0616 0624 06648 0664 06648 0664 06648 0666 06648 0666 0664 0672 0680 0688 0696 0704 0712 0720 0720	0513 0529 0537 0545 0553 0561 0569 0657 0655 0653 0661 0669 0641 0649 06657 0665 0673 0681 0689 0687 0665 0673 0681 0705 0705 0713 0729	0514 0522 0530 0538 0546 0552 0570 0578 0586 00594 0690 0610 0618 0626 0634 0642 0658 0666 0674 0682 0658 0666 0674 0682 0690 0698 0706 0772 0730 0730 0746 0754	0515 0523 0531 0539 0547 0555 0663 0657 06595 0663 0643 0659 06675 0683 06619 06675 0683 0691 0699 0707 0715 0723 0731 0739	0516 0524 0532 0540 0548 0556 0564 06572 0580 0588 0658 0658 0658 0658 0658 0658	0517 0525 0533 0541 0549 0557 0565 0613 0589 0629 0637 0645 0663 0629 0637 0645 0663 0663 0663 0663 0663 0663 0663 066	0518 0526 0534 0542 0550 0558 0566 0574 0582 06590 0670 06700 0670 06700 06790 0702 0700 0702 0700 0700 0700 0700 0	0519 0527 0535 0543 0559 0567 0575 0583 0591 0599 0607 0615 0623 0631 0639 0647 0655 0663 0671 0679 0687 0665 0663 0671 0679 0687 0703 0711 0719 0727		1410 1420 1420 1450 1450 1460 1470 1500 1510 1520 1530 1550 1550 1550 1550 1550 1550 155	0768 0776 0784 0792 0800 0808 0816 0824 0824 0824 0826 0848 0848 0848 0848 0848 0848 0848 084	0769 0777 0785 0793 0801 0805 0833 0841 0849 0857 0865 0873 0881 0889 09913 09913 09913 0993 09953 09953 09953 09951 0969	0770 0778 0786 0794 0802 0810 0826 0826 0826 0858 0858 0858 0858 0858 0858 0858 085	0771 0779 0787 0795 0803 0811 0819 0827 0825 0843 0851 0859 0867 0875 0883 0891 0899 0907 0915 0923 0931 0939 0947 0955 0943 0971 0995 0947	0772 0780 0786 0796 0804 0812 0820 0828 0836 0844 0852 0860 0868 0868 0868 0866 0868 0868 086	0773 0789 0789 0789 0805 0813 0829 0853 0861 0863 0853 0853 0853 0853 0893 0901 0909 0907 0925 0931 0941 0949 0957 0955 0981 0989	0774 0782 0790 0798 0806 0814 0822 0830 0854 0854 0854 0854 0854 0854 0854 085	0775 0783 0799 0807 0815 0823 0831 0839 0847 0855 0863 0871 0855 0863 0871 0895 0887 0895 0903 0911 0927 0935 0943 0959 0967 0959 0967 0999 1007

						-													
	0	1	2	3	4	5	6	7		0	1	2	3	4	5	6	7		
2000	1024 10 <b>32</b>	1025 1033	1026 1034	1027 1035	1028 1036	1029 1037	$1030 \\ 1038$	1031 1039		0   1280 0   1288								2000 to	1024 to
					1044 1052					0 1296 0 1304								2777	1535
2040	1056	1057	1058	1059	1060	1061	1062	1063	244	0 1312	1313	1314	1315	1316	1317	1318	1319	(Octal)	)   (Decimal)
2060	1072	1073	1074	1075	1068 1076	1077	1078	1079		0 1320 0 1328								<b>.</b>	
2070	1080	1081	1082	1083	1084	1085	108 <b>6</b>	1087	247	0 1336	1337	1338	1339	1340	1341	1342	1343		Decimal )- 4096
					1092					0 1344								20000	- 8192
					1100 1108				251	0   1352 0   1360	1353 1361								) - 12288 ) - 16384
2130	1112	1113	1114	1115	1116	1117	1118	1119	253	0 1368	1369	1370	1371	1372	1373	1374	1375	50000	- 20480
					1124 1132					0 1376 0 1384									) - 24576 ) - 28672
					1140 1148					0 1392									
					1156 1164				260	0 1408 0 1416	1409 1417								
					1172 1180					0 1424	1425	1426	1427	1428	1429	1430	1431		
2240	1184	1185	1186	1187	1188	1189	1190	1191		0 1432 0 1440									
					1196 1204					0 1448 0 1456									
					1212					1464									
2300	1216	1217	1218	1219	1220	1221	1222	1223	270	1472	1473	1474	1475	1476	1477	1478	1479		
					1228 1236														
2330	1240	1241	1242	1243	1244	1245	1246	1247	273	) 1488 ) 1496	1497	1498	1499	1500	1501	1502	1503		
					1252 1260					0 1504 0 1512									
2360	1264	1265	1266	1267	1268	1269	1270	1271	276	1520	1521	1522	1523	1524	1525	1526	1527		
2310	1212	1213	12/4	1275	1276	12//	1278	1279	277	1528	1529	1530	1531	1532	1533	1534	1535		
	0	1	2	3	4	5	6	7		0	1	2	3	4	5	6	7		
3000									340									2000	1 150/
3010	1536 1544	1537 1545	1538 1546	1539 1547	1540 1548	1541 1549	1542 1550	1543 1551	341	0 1792 0 1800	1793 1801	1794 1802	1795 1803	1796 1804	1797 1805	1798 1806	1799 1807	3000 to	1536   to
3010 3020	1536 1544 1552	1537 1545 1553	1538 1546 1554	1539 1547 1555	1540 1548 1556	1541 1549 1557	1542 1550 1558	1543 1551 1559	341 342	0 1.792 0 1800 0 1808	1793 1801 1809	1794 1802 1810	1795 1803 1811	1796 1804 1812	1797 1805 1813	1798 1806 1814	1799 1807 1815	to 3777	to 2047
3010 3020 3030 3040	1536 1544 1552 1560 1568	1537 1545 1553 1561 1569	1538 1546 1554 1562 1570	1539 1547 1555 1563 1571	1540 1548 1556 1564 1572	1541 1549 1557 1565 1573	1542 1550 1558 1566 1574	1543 1551 1559 1567 1575	341 342 343 344	0 1792 0 1800 0 1808 0 1816 0 1824	1793 1801 1809 1817 1825	1794 1802 1810 1818 1826	1795 1803 1811 1819 1827	1796 1804 1812 1820 1828	1797 1805 1813 1821 1829	1798 1806 1814 1822 1830	1799 1807 1815 1823 1831	to 3777	to
3010 3020 3030 3040 3050	1536 1544 1552 1560 1568 1576	1537 1545 1553 1561 1569 1577	1538 1546 1554 1562 1570 1578	1539 1547 1555 1563 1571 1579	1540 1548 1556 1564	1541 1549 1557 1565 1573 1581	1542 1550 1558 1566 1574 1582	1543 1551 1559 1567 1575 1583	341 342 343 344 345 346	0 1792 0 1800 0 1808 0 1816 0 1824 0 1832 0 1840	1793 1801 1809 1817 1825 1833 1841	1794 1802 1810 1818 1826 1834 1842	1795 1803 1811 1819 1827 1835 1843	1796 1804 1812 1820 1828 1836 1844	1797 1805 1813 1821 1829 1837 1845	1798 1806 1814 1822 1830 1838 1846	1799 1807 1815 1823 1831 1839 1847	to 3777	to 2047
3010 3020 3030 3040 3050 3060	1536 1544 1552 1560 1568 1576 1584	1537 1545 1553 1561 1569 1577 1585	1538 1546 1554 1562 1570 1578 1586	1539 1547 1555 1563 1571 1579 1587	1540 1548 1556 1564 1572 1580	1541 1549 1557 1565 1573 1581 1589	1542 1550 1558 1566 1574 1582 1590	1543 1551 1559 1567 1575 1583 1591	341 342 343 344 345 346	0 1.792 0 1800 0 1808 0 1816 0 1824 0 1832	1793 1801 1809 1817 1825 1833 1841	1794 1802 1810 1818 1826 1834 1842	1795 1803 1811 1819 1827 1835 1843	1796 1804 1812 1820 1828 1836 1844	1797 1805 1813 1821 1829 1837 1845	1798 1806 1814 1822 1830 1838 1846	1799 1807 1815 1823 1831 1839 1847	to 3777	to 2047
3010 3020 3030 3040 3050 3060 3070 3100	1536 1544 1552 1560 1568 1576 1584 1592 1600	1537 1545 1553 1561 1569 1577 1585 1593 1601	1538 1546 1554 1562 1570 1578 1586 1594 1602	1539 1547 1555 1563 1571 1579 1587 1595 1603	1540 1548 1556 1564 1572 1580 1588 1596 1604	1541 1549 1557 1565 1573 1581 1589 1597 1605	1542 1550 1558 1566 1574 1582 1590 1598 1606	1543 1551 1559 1567 1575 1583 1591 1599 1607	341 342 343 344 345 346 347 350	0 1792 0 1800 0 1808 0 1816 0 1824 0 1832 0 1840 0 1848 0 1856	1793 1801 1809 1817 1825 1833 1841 1849 1857	1794 1802 1810 1818 1826 1834 1842 1850 1858	1795 1803 1811 1819 1827 1835 1843 1851 1859	1796 1804 1812 1820 1828 1836 1844 1852 1860	1797 1805 1813 1821 1829 1837 1845 1853 1861	1798 1806 1814 1822 1830 1838 1846 1854 1862	1799 1807 1815 1823 1831 1839 1847 1855 1863	to 3777	to 2047
3010 3020 3030 3040 3050 3060 3070 3100 3110 3120	1536 1544 1552 1560 1568 1576 1584 1592 1600 1608 1616	1537 1545 1553 1561 1569 1577 1585 1593 1601 1609 1617	1538 1546 1554 1562 1570 1578 1586 1594 1602 1610 1618	1539 1547 1555 1563 1571 1579 1587 1595 1603 1611 1619	1540 1548 1556 1564 1572 1580 1588 1596 1604 1612 1620	1541 1549 1557 1565 1573 1581 1589 1597 1605 1613 1621	1542 1550 1558 1566 1574 1582 1590 1598 1606 1614 1622	1543 1551 1559 1567 1575 1583 1591 1599 1607 1615 1623	341 342 343 344 345 346 347 350 351 352	0 1792 0 1800 0 1808 0 1816 0 1824 0 1832 0 1840 0 1848 0 1856 0 1864 0 1872	1793 1801 1809 1817 1825 1833 1841 1849 1857 1865 1873	1794 1802 1810 1818 1826 1834 1842 1850 1858 1866 1874	1795 1803 1811 1819 1827 1835 1843 1851 1859 1867 1875	1796 1804 1812 1820 1828 1836 1844 1852 1860 1868 1876	1797 1805 1813 1821 1829 1837 1845 1853 1861 1869 1877	1798 1806 1814 1822 1830 1838 1846 1854 1862 1870 1878	1799 1807 1815 1823 1831 1839 1847 1855 1863 1871 1879	to 3777	to 2047
3010 3020 3030 3040 3050 3060 3070 3110 3120 3130	1536 1544 1552 1560 1568 1576 1584 1592 1600 1608 1616 1624	1537 1545 1553 1561 1569 1577 1585 1593 1601 1609 1617 1625	1538 1546 1554 1552 1570 1578 1586 1594 1602 1610 1618 1626	1539 1547 1555 1563 1571 1579 1587 1595 1603 1611 1619 1627	1540 1548 1556 1564 1572 1580 1588 1596 1604 1612 1620 1628	1541 1549 1557 1565 1573 1581 1589 1597 1605 1613 1621 1629	1542 1550 1558 1566 1574 1582 1590 1598 1606 1614 1622 1630	1543 1551 1559 1567 1575 1583 1591 1599 1607 1615 1623 1631	341 342 343 344 345 346 347 350 351 352 353	0 1792 0 1800 0 1808 0 1816 0 1824 0 1832 0 1840 0 1848 0 1856 0 1864 0 1872 0 1880	1793 1801 1809 1817 1825 1833 1841 1849 1857 1865 1873 1881	1794 1802 1810 1818 1826 1834 1842 1850 1858 1866 1874 1882	1795 1803 1811 1819 1827 1835 1843 1851 1859 1867 1875 1883	1796 1804 1812 1820 1828 1836 1844 1852 1860 1868 1876 1884	1797 1805 1813 1821 1829 1837 1845 1853 1861 1869 1877 1885	1798 1806 1814 1822 1830 1838 1846 1854 1862 1870 1878 1886	1799 1807 1815 1823 1831 1839 1847 1855 1863 1871 1879 1887	to 3777	to 2047
3010 3020 3030 3040 3050 3060 3070 3110 3120 3130 3140 3150	1536 1544 1552 1560 1568 1576 1584 1592 1600 1608 1616 1624 1632 1640	1537 1545 1553 1561 1569 1577 1585 1593 1601 1609 1617 1625 1633 1641	1538 1546 1554 1562 1570 1578 1586 1594 1602 1610 1618 1626 1634 1642	1539 1547 1555 1563 1571 1579 1587 1595 1603 1611 1619 1627 1635 1643	1540 1548 1556 1564 1572 1580 1588 1596 1604 1612 1620 1628 1636 1644	1541 1549 1557 1565 1573 1581 1589 1597 1605 1613 1621 1629 1637 1645	1542 1550 1558 1566 1574 1582 1590 1598 1606 1614 1622 1630 1638 1646	1543 1551 1559 1567 1575 1583 1591 1599 1607 1615 1623 1631 1639 1647	341 342 343 344 345 346 347 350 351 352 353 354 355	0 1792 0 1800 0 1808 0 1816 0 1824 0 1832 0 1840 0 1856 0 1856 0 1866 0 1872 0 1880 0 1888 0 1896	1793 1801 1809 1817 1825 1833 1841 1849 1857 1865 1873 1881 1889 1897	1794 1802 1810 1818 1826 1834 1842 1850 1858 1856 1874 1882 1890 1898	1795 1803 1811 1819 1827 1835 1843 1851 1859 1867 1875 1883 1891 1899	1796 1804 1812 1820 1828 1836 1844 1852 1860 1868 1876 1884 1892 1900	1797 1805 1813 1821 1829 1837 1845 1853 1861 1869 1877 1885 1893 1901	1798 1806 1814 1822 1830 1838 1846 1854 1862 1870 1878 1886 1894 1902	1799 1807 1815 1823 1831 1839 1847 1855 1863 1871 1879 1887 1895 1903	to 3777	to 2047
3010 3020 3030 3040 3050 3060 3070 3110 3120 3130 3140 3150 3160	1536 1544 1552 1560 1568 1576 1584 1592 1600 1608 1616 1624 1632 1640 1648	1537 1545 1553 1561 1569 1577 1585 1593 1601 1609 1617 1625 1633 1641 1649	1538 1546 1554 1562 1570 1578 1586 1594 1602 1610 1618 1626 1634 1642 1650	1539 1547 1555 1563 1571 1579 1587 1595 1603 1611 1619 1627 1635 1643 1651	1540 1548 1556 1564 1572 1580 1588 1596 1604 1612 1620 1628 1636	1541 1549 1557 1565 1573 1581 1589 1597 1605 1613 1621 1629 1637 1645 1653	1542 1550 1558 1566 1574 1582 1590 1598 1606 1614 1622 1630 1638 1646 1654	1543 1551 1559 1567 1575 1583 1591 1599 1607 1615 1623 1631 1639 1647 1655	341 342 343 344 346 346 346 351 351 352 353 354 355 355	0 1792 0 1800 0 1808 0 1816 0 1824 0 1848 0 1848 0 1856 0 1864 0 1872 0 1880 0 18880 0 1886 0 1896 0 1904	1793 1801 1809 1817 1825 1833 1841 1849 1857 1865 1873 1881 1889 1897 1905	1794 1802 1810 1818 1826 1834 1842 1850 1858 1856 1874 1882 1890 1898 1906	1795 1803 1811 1819 1827 1835 1843 1851 1859 1867 1875 1883 1891 1899 1907	1796 1804 1812 1820 1828 1836 1844 1852 1860 1868 1876 1884 1892 1900 1908	1797 1805 1813 1821 1829 1837 1845 1853 1861 1869 1877 1885 1893 1901 1909	1798 1806 1814 1822 1830 1838 1846 1854 1862 1870 1878 1866 1894 1902 1910	1799 1807 1815 1823 1831 1839 1847 1855 1863 1871 1879 1887 1895 1903 1911	to 3777	to 2047
3010 3020 3030 3040 3050 3060 3070 3110 3120 3130 3140 3150 3160 3170	1536 1544 1552 1560 1568 1576 1584 1592 1600 1608 1616 1624 1632 1640 1648 1656	1537 1545 1553 1561 1569 1577 1585 1593 1601 1609 1617 1625 1633 1641 1649 1657	1538 1546 1554 1562 1570 1578 1586 1594 1602 1610 1618 1626 1634 1642 1658	1539 1547 1555 1563 1571 1579 1587 1595 1603 1611 1619 1627 1635 1643 1651 1659	1540 1548 1556 1564 1572 1580 1588 1596 1604 1612 1620 1628 1636 1644 1652 1660	1541 1549 1557 1565 1573 1581 1589 1597 1605 1613 1621 1629 1637 1645 1653 1661	1542 1550 1558 1566 1574 1582 1590 1598 1606 1614 1622 1630 1638 1646 1654 1662	$\begin{array}{c} 1543\\ 1551\\ 1559\\ 1567\\ 1575\\ 1583\\ 1591\\ 1599\\ 1607\\ 1615\\ 1623\\ 1631\\ 1639\\ 1647\\ 1655\\ 1663\\ \end{array}$	341 342 344 344 345 346 351 352 353 354 355 356 357	0 1792 0 1808 0 1816 0 1816 0 1820 0 1840 0 1848 0 1856 0 1864 0 1872 0 1880 0 1888 0 1888 0 1896 0 1904 0 1912	1793 1801 1809 1817 1825 1833 1841 1849 1857 1865 1873 1881 1889 1897 1905 1913	1794 1802 1810 1818 1826 1834 1842 1850 1858 1866 1874 1882 1890 1898 1906 1914	1795 1803 1811 1819 1827 1835 1843 1851 1859 1867 1875 1883 1891 1899 1907 1915	1796 1804 1812 1820 1828 1836 1844 1852 1860 1868 1876 1884 1892 1900 1908 1916	1797 1805 1813 1821 1829 1837 1845 1845 1861 1869 1877 1885 1893 1901 1909 1917	1798 1806 1814 1822 1830 1838 1846 1854 1862 1870 1878 1886 1894 1902 1910 1918	1799 1807 1815 1823 1831 1839 1847 1855 1863 1871 1879 1887 1895 1903 1911 1919	to 3777	to 2047
3010 3020 3030 3040 3050 3060 3070 3110 3120 3130 3140 3150 3160 3170 32200 3210	1536 1544 1552 1560 1568 1576 1584 1592 1600 1608 1616 1624 1632 1640 1648 1656 1664 1672	1537 1545 1553 1561 1569 1577 1585 1593 1601 1609 1617 1625 1633 1641 1649 1657 1665 1673	1538 1546 1554 1552 1570 1578 1586 1594 1602 1610 1618 1626 1634 1642 1650 1658 1666 1674	1539 1547 1555 1563 1571 1579 1587 1595 1603 1611 1619 1627 1635 1643 1651 1659 1667	1540 1548 1556 1564 1572 1580 1588 1596 1604 1612 1620 1628 1636 1644 1652 1660 1668 1676	1541 1549 1557 1565 1573 1581 1589 1597 1605 1613 1629 1637 1645 1653 1661 1669 1677	1542 1550 1558 1566 1574 1582 1590 1598 1606 1614 1622 1630 1638 1646 1654 1662 1670 1678	1543 1551 1559 1567 1575 1583 1591 1599 1607 1615 1623 1631 1639 1647 1655 1663 1671 1679	341 342 343 344 345 346 350 351 352 353 354 355 356 357 360 361	0 1792 0 1808 0 1808 0 1816 0 1824 0 1832 0 1840 0 1848 0 1856 0 1864 0 1872 0 1888 0 1888 0 1896 0 1904 0 1912 0 1920 0 1928	1793 1801 1809 1817 1825 1833 1841 1849 1857 1865 1873 1881 18897 1905 1913 1921	1794 1802 1810 1818 1826 1834 1842 1850 1858 1866 1874 1882 1890 1898 1906 1914 1922 1930	1795 1803 1811 1819 1827 1835 1843 1851 1859 1867 1875 1883 1891 1899 1907 1915 1923 1931	1796 1804 1812 1820 1828 1836 1844 1852 1860 1868 1876 1884 1892 1900 1908 1916 1924 1932	1797 1805 1813 1821 1829 1837 1845 1853 1861 1869 1877 1885 1893 1901 1909 1917 1925 1933	1798 1806 1814 1822 1830 1838 1846 1854 1862 1870 1878 1886 1894 1902 1910 1918 1926 1934	1799 1807 1815 1823 1831 1839 1847 1855 1863 1871 1879 1887 1895 1903 1911 1919 1927 1935	to 3777	to 2047
3010 3020 3030 3040 3050 3060 3100 3110 3120 3120 3140 3150 3160 3170 3220 3220	1536 1544 1552 1560 1568 1576 1584 1592 1600 1608 1616 1624 1632 1640 1648 1656 1664 1672 1680	1537 1545 1553 1569 1577 1585 1593 1601 1609 1617 1625 1633 1641 1649 1657 1665 1673 1681	1538 1546 1554 1570 1578 1586 1594 1602 1610 1618 1626 1634 1642 1650 1658 1666 1674 1682	1539 1547 1555 1563 1571 1579 1587 1595 1603 1611 1619 1627 1635 1643 1651 1659 1667 1675 1683	1540 1548 1556 1564 1572 1580 1588 1596 1604 1612 1620 1628 1636 1644 1652 1660 1668 1676 1684	1541 1549 1557 1565 1573 1581 1589 1597 1605 1613 1621 1629 1637 1645 1653 1661 1669 1677 1685	1542 1550 1558 1566 1574 1582 1590 1598 1606 1614 1622 1630 1638 1646 1654 1662 1670 1678 1686	1543 1551 1559 1567 1575 1583 1591 1599 1607 1615 1623 1631 1639 1647 1655 1663 1671 1679 1687	341 342 343 344 345 346 350 351 352 355 355 355 356 357 360 361 362	0 1792 0 1808 0 1808 0 1816 0 1824 0 1822 0 1840 0 1848 0 1856 0 1864 0 1872 0 1888 0 1888 0 1896 0 1904 0 1912 0 1920 0 1928 0 1936	1793 1801 1809 1817 1825 1833 1841 1849 1857 1865 1873 1881 18897 1905 1913 1921 1929 1937	1794 1802 1810 1818 1826 1834 1842 1850 1858 1866 1874 1882 1890 1898 1906 1914 1922 1930 1938	1795 1803 1811 1819 1827 1835 1843 1851 1859 1867 1875 1883 1891 1899 1907 1915 1923 1931 1939	1796 1804 1812 1820 1828 1836 1844 1852 1860 1868 1876 1868 1876 1884 1892 1900 1908 1916 1924 1932 1940	1797 1805 1813 1821 1829 1837 1845 1853 1861 1869 1877 1885 1893 1901 1909 1917 1925 1933 1941	1798 1806 1814 1822 1830 1838 1846 1854 1862 1870 1878 1886 1894 1900 1918 1926 1934 1942	1799 1807 1815 1823 1839 1847 1855 1863 1871 1879 1887 1803 1903 1911 1919 1927 1935 1943	to 3777	to 2047
3010 3020 3030 3040 3050 3060 3100 3110 3120 3140 3150 3140 3150 3160 3170 3220 3220 3220 3240	1536 1544 1552 1560 1568 1576 1584 1592 1600 1608 1614 1624 1632 1640 1648 1656 1664 1672 1680 1688 1696	1537 1545 1553 1553 1561 1569 1577 1585 1593 1601 1609 1617 1625 1633 1641 1649 1657 1665 1673 1689 1689	1538 1546 1554 1562 1570 1578 1586 1594 1602 1618 1626 1634 1658 1666 1674 1688 1666 1674 1690	1539 1547 1555 1563 1571 1579 1595 1603 1611 1619 1625 1643 1651 1659 1667 1675 1683 1699	1540 1548 1556 1564 1572 1580 1588 1596 1604 1612 1620 1628 1636 1644 1652 1660 1668 1676 1668 1676 1682 1700	1541 1549 1557 1565 1573 1581 1587 1605 1613 1629 1637 1645 1653 1661 1669 1677 1685 1693 1701	1542 1550 1558 1566 1574 1582 1598 1606 1614 1622 1630 1638 1646 1654 1662 1670 1678 1686 1694 1702	1543 1551 1559 1567 1575 1583 1591 1599 1607 1615 1623 1631 1639 1647 1655 1663 1671 1679 1687 1695 1697 1695	341 342 343 344 345 346 347 350 351 352 353 354 355 355 356 357 360 361 362 363 364	0 1792 0 1800 0 1816 0 1816 0 1824 0 1824 0 1840 0 1846 0 1846 0 1864 0 1864 0 1888 0 1886 0 1888 0 1896 0 1904 0 1912 0 1920 0 1926 0 1944 0 1952	1793 1801 1809 1817 1825 1833 1841 1849 1857 1865 1873 1881 1889 1897 1905 1913 1921 1929 1935 1953	1794 1802 1818 1826 1834 1850 1858 1850 1858 1866 1874 1882 1890 1898 1906 1914 1922 1930 1938 1946 1954	1795 1803 1811 1819 1827 1835 1843 1851 1859 1867 1875 1875 1875 1875 1899 1907 1915 1923 1931 1939 1947 1947	1796 1804 1812 1820 1828 1836 1844 1852 1860 1868 1876 1868 1876 1908 1916 1924 1932 1940 1948	1797 1805 1813 1821 1829 1837 1845 1853 1861 1869 1877 1883 1901 1909 1917 1925 1933 1941 1949	1798 1806 1814 1822 1830 1838 1846 1854 1862 1870 1878 1886 1894 1902 1910 1918 1926 1934 1942 1958	1799 1807 1815 1823 1831 1839 1847 1855 1863 1871 1875 1903 1911 1919 1927 1935 1951	to 3777	to 2047
3010 3020 3030 3040 3050 3060 3100 3110 3120 3130 3130 3150 3160 3170 3220 3220 3220 3220 3220 3220	1536 1544 1552 1560 1568 1576 1584 1592 1600 1608 1616 1624 1632 1640 1648 1656 1664 1672 1680 1688 1696 1704	1537 1545 1553 1561 1569 1577 1585 1593 1601 1609 1617 1625 1633 1641 1649 1657 1665 1673 1681 1689 1697 1705	1538 1546 1554 1562 1570 1578 1586 1594 1602 1610 1618 1626 1634 1634 1650 1658 1666 1674 1688 1668 1690 1698 1706	1539 1547 1555 1563 1571 1579 1587 1595 1603 1611 1619 1625 1643 1651 1659 1667 1675 1683 1691 1699 1707	1540 1548 15564 1564 1572 1580 1588 1596 1604 1612 1620 1628 1636 1644 1652 1660 1668 1676 1688 1676	1541 1549 1557 1565 1573 1581 1589 1597 1605 1613 1621 1621 1637 1645 1653 1661 1669 1677 1685 1693 1701 1709	1542 1550 1558 1566 1574 1582 1598 1606 1614 1622 1638 1646 1654 1654 1654 1670 1678 1686 1694 1702	1543 1551 1559 1567 1575 1583 1591 1599 1607 1615 1623 1631 1639 1647 1655 1663 1671 1679 1687 1695 1703 1711	341 342 343 344 345 346 350 351 355 355 355 355 355 355 355 356 356 356	0 1792 0 1800 0 1808 0 1816 0 1816 0 1824 0 1824 0 1822 0 1840 0 1848 0 1864 0 1864 0 1864 0 1888 0 1866 0 1904 0 1912 0 1920 0 1928 0 1936 0 1952 0 1960	1793 1801 1809 1817 1825 1833 1841 1849 1857 1865 1873 1865 1973 1905 1913 1921 1929 1937 1945 31961	1794 1802 1810 1818 1826 1834 1842 1850 1858 1866 1874 1880 1898 1906 1914 1922 1930 1938 1946 1954 1954	1795 1803 1811 1819 1827 1835 1843 1851 1859 1867 1875 1883 1891 1899 1907 1915 1923 1931 1939 1947 1955 1963	1796 1804 1812 1820 1828 1836 1844 1852 1860 1884 1892 1900 1908 1916 1924 1932 1940 1948 1956	1797 1805 1813 1821 1829 1837 1845 1853 1861 1869 1877 1885 1893 1901 1917 1925 1933 1941 1949 1957 1965	1798 1806 1814 1822 1830 1838 1846 1854 1862 1870 1878 1876 1878 1894 1902 1910 1918 1926 1934 1942 1958 1966	1799 1807 1815 1823 1831 1839 1847 1855 1863 1871 1879 1887 1895 1903 1911 1919 1927 1935 1943 1951 1959 1967	to 3777	to 2047
3010 3020 3030 3040 3050 3060 3070 3110 3120 3130 3140 3150 3160 3170 3220 3210 3220 3230 3240 3250 3260	1536 1544 1552 1560 1568 1576 1584 1576 1688 1616 1624 1632 1640 1648 1656 1664 1672 1680 1688 1696 1704 1712	1537 1545 1553 1561 1569 1577 1585 1593 1601 1609 1617 1625 1633 1641 1649 1657 1665 1673 1681 1689 1697 1705	1538 1546 1554 1562 1570 1578 1586 1594 1602 1618 1622 1634 1642 1658 1666 1674 1682 1698 1706 1714	1539 1547 1555 1563 1571 1579 1587 1595 1603 1611 1619 1627 1635 1643 1651 1659 1667 1675 1683 1691 1699 1707 1715	1540 1548 1556 1564 1572 1580 1588 1596 1604 1612 1620 1628 1636 1644 1652 1660 1668 1676 1668 1676 1684 1692 1700	1541 1549 1557 1565 1573 1581 1589 1597 1605 1613 1621 1629 1637 1645 1653 1661 1669 1677 1685 1693 1701 1709	1542 1550 1558 1566 1574 1582 1590 1598 1606 1614 1622 1630 1638 1646 1654 1662 1670 1678 1686 1694 1702 1710	1543 1551 1559 1567 1575 1583 1591 1599 1607 1615 1623 1631 1639 1647 1655 1663 1671 1679 1687 1695 1703 1711	341 342 343 344 345 346 350 351 352 353 354 355 356 357 360 361 362 363 364 365 364	0 1792 0 1800 0 1816 0 1816 0 1824 0 1824 0 1840 0 1846 0 1846 0 1864 0 1864 0 1888 0 1886 0 1888 0 1896 0 1904 0 1912 0 1920 0 1926 0 1944 0 1952	1793 1801 1809 1817 1825 1833 1841 1849 1857 1865 1873 1865 1873 1881 18897 1905 1913 1921 1929 1937 1945 1953 1961	1794 1802 1810 1818 1826 1834 1842 1850 1858 1866 1874 1882 1890 1898 1906 1914 1922 1930 1938 1946 1954 1954 1952 1970	1795 1803 1811 1819 1827 1835 1843 1851 1859 1867 1875 1883 1891 1899 1907 1915 1923 1931 1939 1947 1955 1963 1971	1796 1804 1812 1820 1828 1836 1844 1852 1860 1868 1876 1884 1892 1900 1908 1916 1924 1932 1940 1948 1956	1797 1805 1813 1821 1829 1837 1845 1853 1861 1869 1877 1885 1893 1901 1909 1917 1925 1933 1941 1949 1957	1798 1806 1814 1822 1830 1838 1846 1854 1862 1870 1878 1886 1894 1902 1910 1918 1926 1934 1942 1950 1958 1966 1974	1799 1807 1815 1823 1831 1839 1847 1855 1863 1871 1879 1895 1903 1911 1919 1927 1935 1943 1951 1959 1967	to 3777	to 2047
3010 3020 3030 3040 3050 3060 3110 3120 3140 3150 3140 3150 3140 3120 3220 3220 3220 3220 3220 3220 322	1536 1544 1552 1560 1568 1576 1584 1592 1600 1608 1614 1624 1632 1640 1648 1656 1664 1672 1688 1696 1704 1712 1720	1537 1545 1553 1561 1569 1577 1585 1593 1601 1609 1617 1625 1633 1641 1649 1657 1665 1673 1689 1697 1705 1713 1721	1538 1546 1554 1562 1570 1578 1586 1594 1602 1618 1626 1634 1642 1650 1658 1666 1674 1682 1690 1698 1706 1714 1722	1539 1547 1555 1563 1571 1579 1595 1603 1611 1619 1625 1643 1651 1643 1651 1675 1683 1699 1707 1715 1723	1540 1548 1556 1564 1572 1580 1588 1596 1604 1612 1620 1628 1636 1644 1652 1660 1668 1676 1668 1676 1668 1670 1708 1716 1724	1541 1549 1557 1565 1573 1581 1587 1605 1613 1629 1637 1645 1653 1661 1669 1677 1685 1701 1709 1717 1725 1733	1542 1550 1558 1566 1574 1582 1598 1606 1614 1622 1630 1638 1646 1654 1662 1670 1678 1686 1694 1702 1710 1718 1726	1543 1551 1559 1567 1575 1583 1591 1599 1607 1615 1623 1631 1639 1647 1655 1663 1671 1679 1685 1703 1711 1719 1727 1735	341 342 343 344 345 346 350 351 352 353 354 355 355 355 355 355 355 355 355	0 1792 0 1800 0 1816 0 1816 0 1824 0 1824 0 1840 0 1846 0 1846 0 1864 0 1864 0 1864 0 1888 0 1866 0 1864 0 1888 0 1896 0 1904 0 1912 0 1920 0 1944 0 1952 0 1968 0 1976 0 1984	1793 1801 1809 1817 1825 1833 1841 1849 1857 1865 1873 1865 1873 1881 1889 1897 1905 1913 1921 1929 1937 1945 1953 1961 1969 1977 1985	1794 1802 1810 1818 1826 1834 1850 1858 1866 1874 1882 1890 1898 1906 1914 1922 1930 1938 1941 1954 1954 1954 1954 1970 1978	1795 1803 1811 1819 1827 1835 1843 1851 1859 1867 1875 1889 1907 1915 1923 1931 1931 1947 1955 1963 1971 1979	1796 1804 1812 1820 1828 1836 1844 1852 1860 1868 1876 1884 1892 1900 1908 1916 1924 1932 1940 1956 1964 1972 1980	1797 1805 1813 1821 1829 1837 1845 1853 1861 1869 1877 1885 1901 1909 1917 1925 1933 1941 1957 1955 1973 1981	1798 1806 1814 1822 1830 1838 1846 1854 1862 1870 1878 1886 1894 1902 1910 1918 1926 1934 1942 1958 1958 1958 1966 1974 1982	1799 1807 1815 1823 1831 1839 1847 1855 1863 1871 1875 1903 1911 1919 1927 1935 1951 1959 1957 1958 1959	to 3777	to 2047
3010 3020 3030 3040 3050 3060 3100 3110 3120 3130 3140 3150 3160 3170 3220 3210 3220 3240 3250 3260 3250 3260 3270	1536 1544 1552 1560 1568 1576 1584 1592 1600 1608 1616 1624 1632 1640 1648 1656 1664 1672 1680 1688 1696 1704 1712 1720	1537 1545 1553 1553 1561 1569 1577 1585 1593 1601 1609 1617 1625 1633 1641 1649 1657 1665 1673 1681 1689 1697 1705 1713 1721	1538 1546 1554 1562 1570 1578 1586 1594 1602 1610 1618 1626 1634 1634 1658 1666 1674 1688 1666 1674 1698 1706 1714 1722	1539 1547 1555 1563 1571 1579 1587 1595 1603 1611 1619 1625 1643 1651 1659 1667 1675 1683 1699 1707 1715 1723 1731 1739	1540 1548 1556 1564 1572 1580 1588 1596 1604 1612 1620 1628 1636 1644 1652 1660 1668 1676 1668 1676 1684 1690 1708 1716 1724	1541 1549 1557 1565 1573 1581 1589 1597 1605 1613 1621 1637 1645 1653 1661 1669 1677 1685 1693 1701 1709 1717 1725	1542 1550 1558 1566 1574 1582 1590 1598 1606 1614 1622 1638 1646 1654 1654 1662 1670 1678 1686 1694 1702 1710 1718 1726	1543 1551 1559 1567 1575 1583 1591 1599 1607 1615 1623 1631 1639 1647 1655 1663 1671 1679 1687 1695 1703 1711 1719 1727 1735 1743	341 342 343 344 345 346 350 351 352 353 354 355 356 356 360 361 362 363 364 365 366 367 370 371	0 1792 0 1808 0 1808 0 1816 0 1824 0 1824 0 1824 0 1840 0 1846 0 1864 0 1864 0 1864 0 1866 0 1864 0 1872 0 1888 0 1896 0 1904 0 1912 0 1920 0 1922 0 1926 0 1952 0 1968 0 1976 0 1984 0 1992	1793 1801 1809 1817 1825 1833 1841 1849 1857 1865 1873 1865 1873 1865 1913 1905 1913 1921 1929 1937 1945 1953 1961 1969 1977	1794 1802 1810 1818 1826 1834 1842 1850 1858 1866 1874 1882 1890 1898 1906 1914 1922 1930 1938 1946 1954 1970 1978	1795 1803 1811 1819 1827 1835 1843 1851 1859 1867 1875 1883 1891 1899 1907 1915 1923 1931 1939 1947 1955 1963 1971 1979	1796 1804 1812 1820 1828 1836 1844 1852 1860 1884 1892 1900 1908 1916 1924 1932 1940 1948 1956 1954 1954 1954 1958	1797 1805 1813 1821 1829 1837 1845 1853 1861 1869 1877 1885 1893 1901 1909 1917 1925 1933 1941 1949 1957 1965 1973 1981	1798 1806 1814 1822 1830 1838 1846 1854 1862 1870 1878 1876 1878 1894 1902 1910 1918 1926 1934 1942 1950 1958 1966 1974 1982	1799 1807 1815 1823 1831 1839 1847 1855 1863 1871 1879 1887 1903 1911 1919 1927 1945 1945 1967 1967 1967 1963 1991	to 3777	to 2047
3010 3020 3030 3040 3050 3060 3070 3110 3120 3130 3140 3140 3140 3140 3140 3210 3220 3240 3220 3240 3240 3240 3260 3260 3260 3260 3260 3260 3260 3270	1536 1544 1552 1560 1568 1576 1584 1592 1600 1608 1616 1624 1632 1640 1648 1656 1664 1672 1680 1688 1696 1704 1712 1720 1728	1537 1545 1553 1553 1561 1569 1577 1585 1593 1601 1609 1617 1625 1633 1641 1649 1657 1665 1673 1665 1713 1721 1721 1721 1725	1538 1546 1554 1562 1570 1578 1586 1594 1692 1610 1618 1626 1634 1642 1650 1658 1666 1674 1642 1690 1698 1704 1714 1722 1730	$\begin{array}{c} 1539\\ 1547\\ 1555\\ 1563\\ 1571\\ 1579\\ 1595\\ 1603\\ 1611\\ 1619\\ 1627\\ 1635\\ 1643\\ 1651\\ 1659\\ 1667\\ 1675\\ 1683\\ 1691\\ 1699\\ 1707\\ 1715\\ 1723\\ 1731\\ 1739\\ 1747\\ 1755\\ \end{array}$	1540 1548 1556 1564 1572 1580 1588 1596 1604 1612 1620 1628 1636 1664 1652 1660 1668 1676 1668 1676 1700 1708 1716 1724 1732 1740 1748	1541 1549 1557 1565 1573 1581 1587 1605 1613 1621 1629 1637 1645 1653 1661 1669 1677 1685 1693 1701 1709 1717 1725	1542 1550 1558 1566 1574 1582 1590 1598 1606 1614 1622 1630 1638 1646 1654 1662 1670 1678 1662 1670 1678 1684 1702 1710 1718 1726 1734 1758	$\begin{array}{c} 1543\\ 1551\\ 1559\\ 1567\\ 1575\\ 1583\\ 1591\\ 1599\\ 1607\\ 1615\\ 1623\\ 1631\\ 1639\\ 1647\\ 1655\\ 1663\\ 1671\\ 1655\\ 1703\\ 1711\\ 1719\\ 1727\\ 1735\\ 1743\\ 1751\\ 1759\\ \end{array}$	341 342 343 344 345 346 350 351 352 353 354 355 356 357 360 361 362 363 364 365 366 367 370 371 372 373	0 1792 0 1808 0 1808 0 1816 0 1824 0 1822 0 1840 0 1822 0 1840 0 1848 0 1856 0 1864 0 1872 0 1864 0 1872 0 1888 0 1864 0 1904 0 1912 0 1920 0 1920 0 1928 0 1936 0 1944 0 1952 0 1968 0 1984 0 1985 0 1984 0 1985 0 1985	1793 1801 1809 1817 1825 1833 1841 1849 1857 1865 1873 1865 1873 1881 18897 1905 1913 1921 1929 1937 1945 1953 1961 1969 1977 1985 1993 2001 2009	1794 1802 1810 1818 1826 1834 1850 1858 1850 1858 1866 1874 1882 1890 1898 1904 1914 1922 1930 1938 1946 1954 1954 1970 1978 1986 1994 2002 2010	1795 1803 1811 1819 1827 1835 1843 1851 1859 1867 1875 1883 1891 1907 1917 1923 1931 1947 1955 1963 1971 1979 1987 1995	1796 1804 1812 1820 1828 1836 1844 1852 1860 1868 1876 1884 1892 1900 1908 1916 1924 1930 1948 1956 1964 1972 1980 1988 1996 2004 2012	1797 1805 1813 1821 1829 1837 1845 1853 1861 1869 1877 1885 1893 1901 1919 1917 1925 1933 1941 1949 1957 1957 1973 1981 1989 1997 2005 2013	1798 1806 1814 1822 1830 1838 1846 1854 1862 1870 1878 1886 1894 1902 1910 1918 1926 1934 1950 1958 1966 1974 1950 1978 1990 1998 2006 2014	1799 1807 1815 1823 1831 1839 1847 1855 1863 1871 1879 1887 1903 1911 1919 1927 1943 1951 1959 1967 1975 1983 1991 1999 1997 2007 2015	to 3777	to 2047
3010 3020 3030 3040 3050 3060 3110 3120 3140 3150 3140 3150 3140 3150 3210 3220 3230 3240 3250 3260 3250 3260 3270 3300 3310 3310 3320 3330 3340	1536 1544 1552 1560 1568 1576 1584 1592 1600 1608 1616 1624 1632 1640 1648 1656 1664 1672 1688 1696 1704 1712 1720 1728 1736	1537 1545 1553 1551 1561 1569 1577 1585 1593 1601 1605 1673 1665 1673 1689 1657 1665 1673 1689 1689 1697 1713 1721 1729 1737 1745 1753 1751	1538 1546 1554 1562 1570 1578 1586 1594 1602 1610 1618 1626 1634 1642 1650 1658 1666 1674 1689 1690 1698 1706 1714 1722 1730 1738 1746	$\begin{array}{c} 1539\\ 1547\\ 1555\\ 1563\\ 1571\\ 1579\\ 1595\\ 1603\\ 1611\\ 1619\\ 1627\\ 1635\\ 1643\\ 1651\\ 1659\\ 1667\\ 1675\\ 1683\\ 1691\\ 1699\\ 1707\\ 1715\\ 1723\\ 1731\\ 1739\\ 1747\\ 1755\\ 1763\\ \end{array}$	1540 1548 1556 1564 1572 1580 1588 1596 1604 1612 1620 1628 1632 1660 1668 1644 1652 1660 1668 1676 1684 1692 1700 1708 1716 1724 1732	1541 1549 1557 1565 1573 1581 1587 1605 1613 1621 1629 1637 1645 1653 1661 1669 1677 1685 1701 1709 1717 1725 1733 1741 1749	1542 1550 1558 1566 1574 1598 1606 1614 1622 1630 1638 1646 1654 1654 1670 1678 1684 1670 1678 1684 1702 1710 1718 1726 1734 1742 1750	1543 1551 1559 1567 1575 1583 1591 1599 1607 1615 1623 1631 1639 1647 1655 1663 1671 1679 1685 1703 1711 1719 1727 1735 1743 1751 1759	341 342 343 344 345 346 350 351 352 353 354 355 355 355 355 356 357 360 361 362 363 364 365 366 367 370 371 372 373 374	0 1792 0 1800 0 1816 0 1816 0 1816 0 1824 0 1824 0 1840 0 1848 0 1856 0 1864 0 1864 0 1872 0 1888 0 1886 0 1886 0 1904 0 1912 0 1920 0 1944 0 1952 0 1944 0 1952 0 1960 0 1976 0 1984 0 1992 0 2008 0 2016	1793 1801 1809 1817 1825 1833 1841 1849 1857 1865 1873 1865 1873 1881 1889 1897 1905 1913 1921 1929 1935 1953 1961 1969 1977 1985 1993 2001 2009 2017	1794 1802 1810 1818 1826 1834 1850 1858 1866 1874 1882 1890 1898 1906 1914 1922 1930 1938 1946 1954 1954 1954 1954 1954 1954 1954 1954	1795 1803 1811 1819 1827 1835 1843 1851 1859 1867 1875 1875 1875 1875 1875 1975 1915 1923 1931 1937 1947 1947 1947 1955 1963 2013 2011	1796 1804 1812 1820 1828 1836 1844 1852 1860 1868 1876 1908 1916 1924 1932 1940 1948 1956 1944 1972 1980 1948 1996 2004 2012 2002	1797 1805 1813 1821 1829 1837 1845 1853 1861 1869 1877 1909 1917 1925 1933 1941 1949 1957 1945 1973 1981 1949 1997 2005 2013 2021	1798 1806 1814 1822 1830 1838 1846 1854 1862 1870 1878 1866 1894 1902 1910 1918 1926 1934 1942 1958 1966 1974 1988 2006 2014 2022	1799 1807 1815 1823 1831 1839 1847 1855 1903 1911 1919 1927 1935 1951 1959 1967 1975 1983 1991 1999 1997 2007 2015 2023	to 3777	to 2047
3010 3020 3030 3040 3050 3060 3100 3110 3120 3130 3140 3150 3160 3170 3220 3210 3220 3240 3250 3260 3250 3260 3270 3310 3320 3310 3320 3330 3330 3350 3360 3350 3360 3350 3360 336	1536 1544 1552 1560 1568 1576 1584 1592 1600 1608 16164 1632 1640 1648 1656 1664 1672 1680 1688 1696 1704 1712 1720 1728 1736 1744 1752 1760	1537 1545 1553 1553 1561 1569 1577 1585 1593 1601 1609 1617 1625 1633 1641 1649 1657 1665 1673 1689 1689 1697 1705 1713 1721 1729 1737 1745 1753	1538 1546 1554 1562 1570 1578 1586 1594 1602 1610 1618 1626 1634 1634 1650 1658 1666 1674 1688 1766 1714 1722 1730 1738 1746 1758	$\begin{array}{c} 1539\\ 1547\\ 1555\\ 1563\\ 1571\\ 1579\\ 1587\\ 1595\\ 1603\\ 1611\\ 1619\\ 1625\\ 1643\\ 1651\\ 1659\\ 1667\\ 1675\\ 1683\\ 1691\\ 1699\\ 1707\\ 1715\\ 1723\\ 1771\\ 1775\\ 1747\\ 1755\\ 1761\\ 1779\\ \end{array}$	1540 1548 15564 1564 1572 1580 1588 1596 1604 1612 1628 1636 1644 1652 1660 1668 1676 1668 1676 1682 1700 1708 1716 1724 1732 1740 1748 1756 1764	1541 1549 1557 1565 1573 1581 1589 1597 1605 1613 1621 1621 1637 1645 1653 1661 1669 1677 1685 1693 1701 1709 1717 1725 1733 1741 1749 1757 1773 1781	1542 1550 1558 1566 1574 1582 1590 1598 1606 1614 1622 1638 1646 1654 1654 1662 1670 1678 1686 1694 1702 1710 1718 1726 1734 1742 1750 1758 1768 1774 1782	1543 1551 1559 1567 1575 1583 1591 1599 1607 1615 1631 1639 1647 1655 1631 1639 1647 1655 1663 1671 1679 1687 1687 1697 1711 1719 1727 1735 1743 1751 1759 1767 1775 1775 1775 1775 1783	341 342 343 344 345 346 350 351 352 353 354 355 356 355 356 357 360 361 362 363 364 365 366 367 370 371 372 373 374 375 376	0 1792 0 1808 0 1808 0 1816 0 1824 0 1822 0 1840 0 1822 0 1840 0 1848 0 1856 0 1864 0 1872 0 1864 0 1872 0 1888 0 1864 0 1904 0 1912 0 1920 0 1920 0 1928 0 1936 0 1944 0 1952 0 1968 0 1984 0 1985 0 1984 0 1985 0 1985	1793 1801 1809 1817 1825 1833 1841 1849 1857 1865 1873 1865 1873 1865 1973 1905 1913 1921 1929 1937 1945 1953 1969 1977 1985 1993 2001 2009 2017 2025 2033	1794 1802 1810 1818 1826 1834 1842 1850 1858 1866 1874 1882 1890 1898 1906 1914 1922 1930 1938 1946 1954 1956 1970 1978 1986 1994 2002 2010 2018 2026 2034	1795 1803 1811 1819 1827 1835 1843 1851 1859 1867 1875 1883 1891 1899 1907 1915 1923 1931 1939 1947 1955 1963 1971 1979 1987 1995 2003 2011 2019 2027 2035	1796 1804 1812 1820 1828 1836 1844 1852 1860 1868 1876 1884 1892 1900 1908 1916 1924 1932 1940 1948 1956 1964 1972 1980 1988 1996 2004 2012 2020	1797 1805 1813 1821 1829 1837 1845 1853 1861 1869 1877 1885 1893 1901 1909 1917 1925 1933 1941 1949 1957 1965 1973 1981 1989 1997 2005 2013 2021 2029 2037	1798 1806 1814 1822 1830 1838 1846 1854 1862 1870 1878 1876 1878 1886 1894 1902 1910 1918 1926 1934 1942 1950 1958 1966 1974 1982 1990 1998 2006 2014 2020 2038	1799 1807 1815 1823 1831 1839 1847 1855 1963 1971 1975 1943 1951 1967 1975 1963 1991 1967 1975 1963 1991 1999 2007 2015 2023 2039	to 3777	to 2047

1																	
(	0	1	2	3	4	5	6	7	[	0	1	2	3	4	5	6	7
4000 2048 4000 to to 4010									440	0 2304 0 2312	2305						
4777 2559 4020										0 2320 0 2328							
(Octal) (Decimal) 4030 4040									444		2329						
Octal Decimal 4050 4060									445	0 2344	2345 2353						
<b>10000 - 4096</b> 4070								1	447		2361						
20000 - 8192 30000 - 12288 4100	2112	2113	2114	2115	2116	2117	2118	2119	450	0 2368	2369	2370	2371	2372	2373	2374	2375
40000 - 16384 4110	2120	2121	2122	2123	2124	2125	2126	2127	451	0 2376	2377	2378	2379	<b>23</b> 80	2381	2382	2383
<b>50000 - 20480</b> <b>60000 - 24576</b> <b>4120</b> <b>4130</b>										0   2384 0   2392							
70000 - 28672 4140	2144 2152									0 2400 0 2408							
4160	2160	2161	2162	2163	2164	2165	2166	2167	456	0 2416	2417	2418	2419	2420	2421	2422	2423
4170	2168	2169	2170	2171	2172	2173	2174	2175	457	2424	2425	2426	2427	2428	2429	2430	2431
4200 4210									460	) 2432 ) 2440	2433 2441			-			
4210	2192	2193	2194	2195	2196	2197	2198	2199	462	2448	2449	<b>24</b> 50	2451	2452	2453	2454	2455
4230	2200 2208									0 2456 0 2464							
4250	2216	2217	2218	2219	2220	2221	2222	2223	465	2472	2473	2474	2475	2476	2477	2478	2479
4260 4270	2224 2232									0 2480 0 2488							
4300	2240	2241	2242	2243	2244	2245	2246	2247	470	2496	2497	2498	2499	2500	2501	2502	2503
4310	2248	2249	<b>22</b> 50	2251	2252	2253	<b>22</b> 54	2255	471	2504	<b>2</b> 505	<b>2</b> 506	2507	<b>2</b> 508	<b>2</b> 509	2510	2511
	2256 2264									0   2512 0   2520							
	2272								474	2528	2529	2530	2531	2532	2533	2534	2535
	2280 2288								476	0 2536 0 2544	2545	2546	2547	2548	2549	2550	2551
4370	2296	2297	2298	2299	2300	2301	2302	2303	477	2552	2553	2554	2555	2556	2557	2558	2559
ſ	·									[							]
	0	1	2	3	4	5	6	7		0	1	2	3	4	5	6	7
5000 2500 5010	<b>2</b> 560	2561	2562	2563	2564	2565	2566	2567		2816	2817	2818	2819	2820	2821	2822	2823
to to 5020 5777 3071 5020	2560 2568 2576	2561 2569 2577	2562 2570 2578	2563 2571 2579	2564 2572 2580	2565 2573 2581	2566 2574 2582	2567 2575 2583	541 542	) 2816 ) 2824 ) 2832	2817 2825 2833	2818 2826 2834	2819 2827 2835	2820 2828 2836	2821 2829 2837	2822 2830 2838	2823 2831 2839
Social         Social<	2560 2568 2576 2584	2561 2569 2577 2585	2562 2570 2578 2586	2563 2571 2579 2587	2564 2572 2580 2588	2565 2573 2581 2589	2566 2574 2582 2590	2567 2575 2583 2591	541 542 543	) 2816 ) 2824 ) 2832 ) 2832 ) 2840	2817 2825 2833 2841	2818 2826 2834 2842	2819 2827 2835 2843	2820 2828 2836 2844	2821 2829 2837 2845	2822 2830 2838 2846	2823 2831 2839 2847
to         to         5010           5777         3071         5020           Octal)         (Decimal)         5040           5050         5050	2560 2568 2576 2584 2592 2600	2561 2569 2577 2585 2593 2601	2562 2570 2578 2586 2594 2602	2563 2571 2579 2587 2595 2603	2564 2572 2580 2588 2596 2604	2565 2573 2581 2589 2597 2605	2566 2574 2582 2590 2598 2606	2567 2575 2583 2591 2599 2607	541 542 543 544 545	<ul> <li>2816</li> <li>2824</li> <li>2832</li> <li>2840</li> <li>2848</li> <li>2856</li> </ul>	2817 2825 2833 2841 2849 2857	2818 2826 2834 2842 2850 2858	2819 2827 2835 2843 2851 2859	2820 2828 2836 2844 2852 2860	2821 2829 2837 2845 2853 2861	2822 2830 2838 2846 2854 2862	2823 2831 2839 2847 2855 2863
to         500         5010           5777         3071         5020           Octal)         (Decimal)         5040           5050         5050         5050	2560 2568 2576 2584 2592	2561 2569 2577 2585 2593 2601 2609	2562 2570 2578 2586 2594 2602 2610	2563 2571 2579 2587 2595 2603 2611	2564 2572 2580 2588 2596 2604 2612	2565 2573 2581 2589 2597 2605 2613	2566 2574 2582 2590 2598 2606 2614	2567 2575 2583 2591 2599 2607 2615	541 542 543 544 545 545	<ul> <li>2816</li> <li>2824</li> <li>2832</li> <li>2832</li> <li>2840</li> <li>2848</li> </ul>	2817 2825 2833 2841 2849 2857 2865	2818 2826 2834 2842 2850 2858 2866	2819 2827 2835 2843 2851 2859 2867	2820 2828 2836 2844 2852 2860 2868	2821 2829 2837 2845 2853 2861 2869	2822 2830 2838 2846 2854 2862 2862 2870	2823 2831 2839 2847 2855 2863 2871
to         500         5010           5777         3071         5020           Octal)         (Decimal)         5040           5050         5060         5060           5070         5070         5070	2560 2568 2576 2584 2592 2600 2608	2561 2569 2577 2585 2593 2601 2609 2617	2562 2570 2578 2586 2594 2602 2610 2618	2563 2571 2579 2587 2595 2603 2611 2619	2564 2572 2580 2588 2596 2604 2612 2620	2565 2573 2581 2589 2597 2605 2613 2621	2566 2574 2582 2590 2598 2606 2614 2622	2567 2575 2583 2591 2599 2607 2615 2623	541 542 543 544 545 546 547	<ul> <li>2816</li> <li>2824</li> <li>2832</li> <li>2840</li> <li>2840</li> <li>2848</li> <li>2856</li> <li>2864</li> </ul>	2817 2825 2833 2841 2849 2857 2865 2873	2818 2826 2834 2842 2850 2858 2866 2874	2819 2827 2835 2843 2851 2859 2867 2875	2820 2828 2836 2844 2852 2860 2868 2868 2876	2821 2829 2837 2845 2853 2861 2869 2877	2822 2830 2838 2846 2854 2862 2870 2878	2823 2831 2839 2847 2855 2863 2871 2879
to         5010         5010           to         to         5020           5777         3071         5020           Octal)         (Decimal)         5040           5050         5060         5050           5050         5060         5070           5110         5110         5110	2560 2568 2576 2584 2592 2600 2608 2616 2624 2632	2561 2569 2577 2585 2593 2601 2609 2617 2625 2633	2562 2570 2578 2586 2594 2602 2610 2618 2626 2626 2634	2563 2571 2579 2587 2595 2603 2611 2619 2627 2635	2564 2572 2580 2588 2596 2604 2612 2620 2628 2628 2636	2565 2573 2581 2589 2597 2605 2613 2621 2629 2637	2566 2574 2582 2590 2598 2606 2614 2622 2630 2638	2567 2575 2583 2591 2599 2607 2615 2623 2631 2639	541 542 543 544 545 546 546 547 550 551	<ul> <li>2816</li> <li>2824</li> <li>2832</li> <li>2840</li> <li>2848</li> <li>2856</li> <li>2864</li> <li>2872</li> <li>2880</li> <li>2888</li> </ul>	2817 2825 2833 2841 2849 2857 2865 2873 2881 2889	2818 2826 2834 2842 2850 2858 2866 2874 2882 2890	2819 2827 2835 2843 2851 2859 2867 2875 2883 2891	2820 2828 2836 2844 2852 2860 2868 2876 2884 2892	2821 2829 2837 2845 2853 2861 2869 2877 2885 2893	2822 2830 2838 2846 2854 2862 2870 2878 2886 2894	2823 2831 2839 2847 2855 2863 2871 2879 2887 2895
to         500         5010           to         to         5020           5777         3071         5020           Octal)         (Decimal)         5050           5060         5060           5070         5110           5120         5130	2560 2568 2576 2584 2592 2600 2608 2616 2624 2632 2640 2648	2561 2569 2577 2585 2593 2601 2609 2617 2625 2633 2641 2649	2562 2570 2578 2586 2594 2602 2610 2618 2626 2634 2642 2650	2563 2571 2579 2587 2595 2603 2611 2619 2627 2635 2643 2651	2564 2572 2580 2588 2596 2604 2612 2620 2628 2628 2636 2644 2652	2565 2573 2581 2589 2597 2605 2613 2621 2629 2637 2645 2653	2566 2574 2582 2590 2598 2606 2614 2622 2630 2638 2646 2654	2567 2575 2583 2591 2599 2607 2615 2623 2631 2639 2647 2655	541 542 543 544 545 546 547 550 551 552	0       2816         0       2824         0       2832         0       2840         0       2848         0       2848         0       2856         0       2864         0       2872         0       2880	2817 2825 2833 2841 2849 2857 2865 2873 2881 2889 2897	2818 2826 2834 2842 2850 2858 2866 2874 2882 2890 2898	2819 2827 2835 2843 2851 2859 2867 2875 2883 2891 2899	2820 2828 2836 2844 2852 2860 2868 2876 2884 2892 2900	2821 2829 2837 2845 2853 2861 2869 2877 2885 2893 2901	2822 2830 2838 2846 2854 2862 2870 2878 2886 2894 2902	2823 2831 2839 2847 2855 2863 2871 2879 2887 2885 2903
to         500         5010           to         to         5020           5777         3071         5030           Octal)         (Decimal)         5030           5060         5060         5060           5070         5110         5120           5130         5130         5130           5130         5140         5130	2560 2568 2576 2584 2592 2600 2608 2616 2624 2632 2640 2648 2648	2561 2569 2577 2585 2593 2601 2609 2617 2625 2633 2641 2649 2657	2562 2570 2578 2586 2594 2602 2610 2618 2626 2634 2642 2650 2658	2563 2571 2579 2587 2595 2603 2611 2619 2627 2635 2643 2651 2659	2564 2572 2580 2588 2596 2604 2612 2620 2628 2636 2644 2652 2660	2565 2573 2581 2589 2597 2605 2613 2621 2629 2637 2645 2653 2661	2566 2574 2582 2590 2598 2606 2614 2622 2630 2638 2646 2654 2654 2662	2567 2575 2583 2591 2599 2607 2615 2623 2631 2639 2631 2639 2647 2655 2663	541 542 543 544 545 546 547 550 551 552 553 554	) 2816 ) 2824 ) 2832 ) 2840 ) 2848 ) 2856 ) 2864 ) 2872 ) 2880 ) 2888 ) 2888 ) 2896 ) 2904 ) 2912	2817 2825 2833 2841 2849 2857 2865 2873 2881 2889 2897 2905 2913	2818 2826 2834 2842 2850 2858 2866 2874 2882 2890 2898 2906 2914	2819 2827 2835 2843 2851 2859 2867 2875 2883 2891 2899 2907 2915	2820 2828 2836 2844 2852 2860 2868 2876 2884 2892 2900 2908 2916	2821 2829 2837 2845 2853 2861 2869 2877 2885 2893 2901 2909 2917	2822 2830 2838 2846 2854 2862 2870 2878 2886 2894 2902 2910 2918	2823 2831 2839 2847 2855 2863 2871 2879 2887 2895 2903 2911 2919
to         1500         5010           to         to         5020           5777         3071         5020           Octal)         (Decimal)         5040           5050         5060         5050           5060         5070         5100           5110         5120         5130           5130         5140         5150           5160         5160         5160	2560 2568 2576 2592 2600 2608 2616 2624 2632 2640 2648 2648 2656 2664 2664	2561 2569 2577 2585 2593 2601 2609 2617 2625 2633 2641 2649 2657 2665 2673	2562 2570 2578 2586 2594 2602 2610 2618 2626 2634 2642 2642 2650 2658 2666 2674	2563 2571 2579 2587 2595 2603 2611 2619 2627 2635 2643 2643 2651 2659 2667 2675	2564 2572 2580 2588 2596 2604 2612 2620 2628 2636 2644 2652 2660 2668 2676	2565 2573 2581 2589 2597 2605 2613 2621 2629 2637 2645 2653 2661 2659 2677	2566 2574 2582 2590 2598 2606 2614 2622 2630 2638 2646 2654 2654 2654 2654 2670 2678	2567 2575 2583 2599 2607 2615 2623 2631 2639 2647 2655 2663 2671 2679	541 542 543 544 545 546 547 550 551 552 553 553 555 555 556	<ul> <li>2816</li> <li>2824</li> <li>2832</li> <li>2840</li> <li>2848</li> <li>2864</li> <li>2864</li> <li>2888</li> <li>2886</li> <li>2896</li> <li>2904</li> <li>2910</li> <li>2920</li> <li>2928</li> </ul>	2817 2825 2833 2841 2849 2855 2873 2865 2873 2881 2889 2897 2905 2913 2921 2929	2818 2826 2834 2842 2850 2858 2866 2874 2882 2890 2898 2906 2914 2922 2930	2819 2827 2835 2843 2851 2859 2867 2875 2883 2891 2899 2907 2915 2923 2931	2820 2828 2836 2844 2852 2860 2868 2876 2884 2892 2900 2908 2916 2924 2932	2821 2829 2837 2845 2853 2861 2869 2877 2885 2893 2901 2909 2917 2925 2933	2822 2830 2838 2846 2854 2862 2870 2878 2886 2894 2902 2910 2918 2926 2934	2823 2831 2839 2847 2855 2863 2871 2879 2887 2895 2903 2911 2919 2927 2925
to         500         5010           to         5020         5020           5777         3071         5030           Octal)         (Decimal)         5030           5060         5060         5060           5070         5110         5120           5130         5140         5150           5160         5160         5160           5170         5170         5170	2560 2568 2576 2584 2592 2600 2608 2616 2624 2632 2640 2648 2656 2664 2664 2672 2680	2561 2569 2577 2585 2593 2601 2609 2617 2625 2633 2641 2649 2655 2665 2665 2665 2673 2681	2562 2570 2578 2596 2596 2602 2610 2618 2618 2626 2634 2642 2650 2658 2666 2674 2682	2563 2571 2579 2587 2603 2611 2619 2627 2635 2643 2651 2651 2651 2667 2675 2683	2564 2572 2580 2588 2596 2604 2612 2620 2628 2636 2644 2652 2660 2668 2676 2684	2565 2573 2581 2589 2597 2605 2613 2621 2629 2637 2645 2653 2669 2677 2685	2566 2574 2582 2590 2598 2606 2614 2622 2630 2638 2646 2654 2654 2654 2678 2678 2686	2567 2575 2583 2591 2607 2615 2623 2631 2639 2647 2655 2663 2671 2679 2687	541 542 543 544 545 546 547 550 551 552 553 553 555 555 556	) 2816 ) 2824 ) 2832 ) 2840 ) 2848 ) 2856 ) 2864 ) 2872 ) 2880 ) 2888 ) 2888 ) 2896 ) 2904 ) 2912 ) 2920	2817 2825 2833 2841 2849 2855 2873 2865 2873 2881 2889 2897 2905 2913 2921 2929	2818 2826 2834 2842 2850 2858 2866 2874 2882 2890 2898 2906 2914 2922 2930	2819 2827 2835 2843 2851 2859 2867 2875 2883 2891 2899 2907 2915 2923 2931	2820 2828 2836 2844 2852 2860 2868 2876 2884 2892 2900 2908 2916 2924 2932	2821 2829 2837 2845 2853 2861 2869 2877 2885 2893 2901 2909 2917 2925 2933	2822 2830 2838 2846 2854 2862 2870 2878 2886 2894 2902 2910 2918 2926 2934	2823 2831 2839 2847 2855 2863 2871 2879 2887 2895 2903 2911 2919 2927 2925
to         100         5010           to         to         5020           5777         3071         5020           Octal)         (Decimal)         5030           5060         5060         5060           5070         5100         5110           5130         5130         5130           5140         5150         5160           5170         5120         5130           5170         5120         5120	2560 2568 2576 2584 2592 2600 2608 2616 2624 2632 2640 2648 2656 2664 2656 2664 2672 2680	2561 2569 2577 2585 2593 2609 2617 2625 2633 2641 2649 2657 2665 2673 2681 2689	2562 2570 2578 2594 2602 2610 2618 2626 2634 2642 2634 2642 2650 2658 2666 2674 2682 2682 2690	2563 2571 2579 2587 2595 2603 2611 2619 2627 2635 2643 2643 2651 2659 2667 2675 2683 2691	2564 2572 2580 2588 2596 2604 2612 2620 2628 2636 2644 2652 2644 2652 2668 2644 2652 2668 2684 2684 2692	2565 2573 2581 2589 2597 2605 2613 2621 2629 2637 2645 2653 2661 2669 2677 2685 2693	2566 2574 2582 2598 2606 2614 2622 2630 2638 2646 2654 2662 2670 2678 2686 2694	2567 2575 2583 2599 2607 2615 2623 2631 2639 2647 2655 2663 2667 2679 2687 2685	541 542 543 544 545 546 547 550 551 552 553 554 555 556 557 560	<ul> <li>2816</li> <li>2832</li> <li>2840</li> <li>28480</li> <li>2856</li> <li>2864</li> <li>2872</li> <li>2880</li> <li>2888</li> <li>2896</li> <li>2912</li> <li>2920</li> <li>2928</li> <li>2936</li> <li>2944</li> </ul>	2817 2825 2833 2841 2849 2857 2865 2873 2881 2889 2897 2905 2913 2921 2929 2937 2945	2818 2826 2834 2850 2858 2856 2874 2882 2890 2898 2906 2914 2922 2930 2938 2946	2819 2827 2835 2843 2859 2867 2875 2883 2891 2899 2907 2915 2923 2931 2939 2947	2820 2828 2836 2844 2852 2860 2868 2876 2884 2892 2900 2908 2916 2924 2924 2932 2940 2948	2821 2829 2837 2845 2853 2861 2869 2877 2885 2893 2901 2909 2917 2925 2933 2941 2949	2822 2830 2838 2846 2854 2862 2870 2878 2886 2894 2902 2910 2918 2926 2934 2942 2950	2823 2831 2839 2847 2855 2863 2871 2879 2887 2895 2903 2911 2919 2927 2935 2943 2951
to         5010         5010           to         to         5020           5777         3071         5030           Octal)         (Decimal)         5040           5050         5060         5070           5100         5110         5120           5130         5140         5150           5160         5150         5160           5170         5200         5210           5220         5220         5220	2560 2568 2576 2584 2592 2600 2608 2616 2624 2632 2640 2648 2656 2664 2664 2664 2664 2668 2688 2688 268	2561 2567 2585 2593 2601 2609 2617 2625 2633 2641 2641 2657 2657 2665 2673 2681 2689 2689 2689 26897 2705	2562 2570 2578 2586 2594 2602 2610 2618 2626 2634 2642 2658 2666 2658 2666 2674 2682 2690 2698 2706	2563 2571 2579 2587 2595 2603 2611 2619 2627 2635 2643 2651 2655 2667 2675 2683 2691 2699 2707	2564 2572 2580 2588 2596 2604 2612 2620 2628 2636 2644 2652 2664 2668 2668 2668 2668 2684 2692 2700 2708	2565 2573 2581 2589 2605 2613 2621 2629 2637 2645 2653 2669 2669 2669 2669 2693 2701 2709	2566 2574 2582 2598 2606 2614 2622 2630 2638 2646 2654 2670 2678 2686 2694 2702 2710	2567 2575 2583 2599 2607 2615 2623 2631 2639 2647 2655 2663 2671 2679 2687 2695 2703 2711	541 542 543 544 545 546 547 550 551 552 553 554 555 556 557 560 561 562	2816         2824         2824         2832         2848         2848         2848         2848         2880         2888         2888         2896         2912         2920         2928         2928         2928         2928         2928         2928         2920         2920         2920         2920         2920         2920         2920         2920         2920         2920         2920         2920         2920         2920         2920         2920         2920         2920         2920         2936	2817 2825 2833 2841 2849 2857 2865 2873 2881 2889 2897 2905 2913 2921 2929 2937 2945 2953 2961	2818 2826 2834 2850 2858 2866 2874 2882 2890 2898 2904 2914 2922 2930 2938 2946 2954 2954	2819 2827 2835 2843 2859 2867 2875 2883 2891 2899 2907 2915 2923 2931 2939 2947 2955 2963	2820 2828 2834 2852 2860 2868 2876 2884 2892 2900 2908 2916 2924 2924 2924 2924 2924 2924 2924 292	2821 2829 2837 2845 2853 2861 2869 2877 2885 2893 2901 2909 2917 2925 2933 2941 29257 2949 2957 2965	2822 2830 2838 2846 2854 2862 2870 2878 2886 2894 2902 2910 2918 2926 2934 2926 2934 2942 2950 2958 2956	2823 2831 2839 2847 2855 2863 2871 2879 2887 2895 2903 2911 2919 2927 2927 2925 2943 2951 2959 2967
to         5010         5010           to         to         5020           5777         3071         5030           Octal)         (Decimal)         5030           5060         5060         5060           5070         5100         5110           5120         5130         5140           5150         5160         5150           5160         5150         5120           5120         5120         5120           5120         5120         5120           5120         5120         5120           5120         5120         5120           5120         5120         5120           5120         5120         5120           5120         5120         5220           5220         5230         5230	2560 2568 2576 2584 2592 2600 2608 2616 2624 2632 2640 2648 2656 2664 2672 2680 2688 2696 2688 2696 2688	2561 2563 2577 2585 2593 2601 2609 2617 2625 2633 2641 2649 2665 2665 2665 2665 2665 2665 2665 266	2562 2578 2578 2586 2594 2602 2610 2618 2626 2634 2658 2666 2658 2666 26674 2682 2690 2699 2699 2706 2714	2563 2571 2579 2587 2595 2603 2611 2619 2627 2635 2643 2651 2667 2667 2667 2667 2667 2663 2669 2667 2669 2667 2669 2669 2699 2707 2715	2564 2572 2580 2596 2604 2612 2620 2628 2636 2644 2652 2668 2668 2668 2668 2668 2668 2668	2565 2573 2589 2605 2613 2621 2629 2637 2645 2653 2661 2669 2667 2669 2667 2669 2701 2709 2717	2566 2574 2582 2590 2598 2606 2614 2622 2638 2646 2654 2664 2664 2670 2678 2676 2678 2686 2694 2702 2718	2567 2575 2583 2599 2607 2615 2623 2631 2631 2631 2647 2655 2663 2671 2679 2687 2687 2687 2695 2703 2711 2719	541 542 543 544 545 556 551 552 556 556 557 560 561 562 556	2816         2821         2832         2840         2832         2840         2840         2840         2840         2840         2840         2840         2880         2880         2880         28904         2904         2920         2928         2936         2952         2968         2968	2817 2825 2833 2841 2849 2857 2865 2873 2881 2887 2905 2913 2921 2929 2937 2945 2945 2951 2951 2951 2951 2951	2818 2826 2834 2842 2850 2858 2866 2874 2882 2890 2898 2906 2914 2922 2930 2938 2946 2954 2956 2970	2819 2827 2835 2843 2859 2867 2875 2875 2883 2899 2907 2915 2923 2915 2923 2931 2931 2947 2955 2963 2971	2820 2828 2836 2844 2852 2860 2868 2876 2884 2892 2908 2916 2924 2932 2948 2954 2948 2954 2954 2954	2821 2829 2837 2845 2853 2861 2869 2877 2885 2893 2901 2909 2917 2925 2933 2941 2949 2957 2955 2973	2822 2830 2838 2846 2854 2862 2870 2878 2886 2894 2902 2910 2918 2926 2934 2942 2950 2950 2956 2956 2974	2823 2831 2839 2847 2855 2863 2871 2879 2887 2895 2903 2911 2919 2927 2943 2951 2951 2951 2955
to         100         5010           to         to         5020           5777         3071         5030           Octal)         (Decimal)         5040           5050         5060         5050           5000         5070         5100           5110         5110         5120           5130         5140         5150           5160         5160         5160           5120         5220         5220           5220         5220         5220           5220         5220         5220           5220         5220         5230           5240         5250         5250	2560 2568 2576 2584 2592 2600 2608 2616 2624 2632 2640 2648 2640 2648 2656 2664 2656 2664 2688 2688 2696 2704 2712 2720 2728	2561 2563 2577 2585 2593 2601 2607 2617 2625 2633 2641 2649 2657 2665 2673 2689 2697 2705 2713 2771 2771 2729	2562 2570 2578 2586 2594 2602 2618 2626 2634 2642 2650 2658 2666 2674 2682 2690 2698 2706 2714 2772 2772	2563 2579 2587 2595 2603 2611 2619 2627 2635 2643 2651 2659 2667 2675 2683 2691 2699 2707 2715 27723 2773	2564 2572 2580 2588 2596 2604 2612 2620 2628 2642 2652 2660 2668 2676 2684 2692 2700 2708 2716 2774 2724	2565 2573 2589 2597 2605 2613 2621 2629 2637 2645 2653 2661 2669 2677 2685 2693 2701 2709 2717 2725 2725 2773	2566 2574 2582 2590 2598 2606 2614 2622 2630 2638 2646 2654 2654 2654 2662 2670 2678 2686 2694 2710 2718 2776 2776	2567 2575 2583 2599 2607 2615 2623 2631 2639 2647 2655 2663 2671 2679 2687 2687 2687 2695 2703 2711 2719 2727 2725	541 542 543 544 545 546 547 550 551 552 553 554 555 556 557 560 561 562 563 564 563	2816         2880         2832         2840         2912         2920         2928         2936         2936         2944         2952         2960         2976         2984	2817 2825 2833 2841 2849 2857 2865 2873 2881 2889 2897 2905 2913 2921 2929 2937 2945 2953 2961 2969 2977 2985	2818 2826 2834 2842 2850 2858 2866 2874 2882 2890 2898 2914 2922 2930 2914 2922 2930 2938 2946 2954 2954 2954 2978 2978	2819 2827 2835 2843 2851 2859 2867 2875 2883 2891 2907 2915 2923 2931 2939 2947 2955 2963 2971 2979 2987	2820 2828 2836 2844 2852 2860 2868 2876 2884 2892 2900 2908 2916 2924 2932 2940 2948 2956 2956 2956 2964 2972 2980	2821 2829 2837 2845 2853 2861 2869 2877 2885 2893 2901 2907 2917 2925 2933 2941 2949 2957 2955 2973 2981 2989	2822 2830 2838 2846 2854 2862 2870 2878 2886 2894 2910 2918 2926 2934 29250 2958 2958 2958 2956 2974 2982 2990	2823 2831 2839 2847 2855 2863 2871 2879 2887 2895 2903 2911 2911 2919 2927 2935 2943 2951 2959 2955 2975 2983 2991
to         5010         5010           to         to         5020           5777         3071         5030           Octal)         (Decimal)         5040           5050         5060         5050           5060         5070         5100           5110         5120         5130           5140         5140         5150           5160         5160         5170           5120         5220         5220           5220         5220         5220           5220         5220         5220           5220         5220         5220           5220         5220         5220           5220         5220         5220           5240         5250         5260	2560 2568 2576 2584 2592 2600 2608 2616 2624 2632 2640 2648 2648 2656 2664 2672 2680 2688 2696 2688 2696 2704 2712 2712	2561 2563 2577 2585 2593 2601 2607 2617 2625 2633 2641 2649 2657 2665 2673 2665 2673 2689 2697 2705 2771 2721 2721 2722 27237	2562 2578 2586 2594 2610 2618 2626 2634 2642 2658 2665 2658 2666 2674 2682 2698 2706 2698 2714 2722 2730 2738	2563 2579 2587 2595 2603 2611 2619 2627 2635 2643 2659 2667 2659 2667 2663 2669 2667 2675 2683 2699 2707 2715 2723 2731 2739	2564 2572 2580 2588 2596 2604 2612 2620 2628 2644 2652 2660 2668 2666 2668 2666 2668 2668 266	2565 2573 2581 2589 2597 2605 2613 2621 2629 2637 2645 2653 2661 2669 2667 2669 2667 2669 2667 2669 2701 2709 2717 2725 2773 2773 27741	2566 2574 2582 2590 2598 2606 2614 2622 2630 2638 2646 2654 2662 2662 2662 2662 2662 2662	2567 2575 2583 2591 2599 2607 2615 2623 2631 2639 2647 2653 2663 2671 2679 2687 2663 2671 2679 2687 2695 2703 2711 2719 2727 2735 2743	541 542 543 544 545 546 547 550 551 552 553 554 555 556 557 560 561 562 563 564 565 566	2816         2821         2832         2840         2840         2840         2840         2840         2840         2840         2840         2840         2840         2840         2840         2840         2840         2840         2880         2912         2912         2920         2928         2936         2944         2952         2960         2976	2817 2825 2833 2841 2849 2857 2865 2873 2881 2889 2897 2905 2913 2921 2929 2937 2945 2953 2961 2969 2977 2985 2993	2818 2826 2834 2842 2850 2858 2866 2874 2882 2890 2898 2904 2914 2922 2930 2914 2923 2938 2946 2954 2954 2970 2978 2986 2994	2819 2827 2835 2843 2851 2859 2867 2875 2897 2997 2915 2923 2939 2947 2955 2963 2971 2979 2987 2987	2820 2828 2836 2844 2852 2860 2868 2876 2884 2892 2900 2908 2916 2924 2932 2940 2916 2924 2932 2940 2948 2956 2964 2972 2988 2996	2821 2829 2837 2845 2853 2861 2869 2877 2909 2901 2909 2917 2925 2933 2941 2949 2957 2949 2957 2949 2957 2949 2957 2981 2989 2997	2822 2830 2838 2846 2854 2854 2870 2878 2886 2894 2902 2918 2926 2934 2925 2934 2942 2950 2958 2966 2974 2982 2990 2998	2823 2831 2839 2847 2855 2863 2871 2879 2887 2895 2903 2911 2919 2927 2935 2943 2951 2959 2967 2975 2983 2991 2999
to         100         5010           to         to         5020           5777         3071         5030           Octal)         (Decimal)         5030           5060         5070         5060           5070         5100         5110           5120         5130         5140           5150         5160         5150           5160         5150         5160           5170         5120         5120           5120         5120         5120           5120         5120         5120           5120         5120         5120           5140         5150         5160           5210         5220         5230           5220         5230         5240           5250         5260         5270	2560 2568 2576 2584 2592 2600 2608 2616 2624 2632 2640 2648 2656 2664 2672 2688 2656 2664 2672 2688 2696 2704 2712 2720 2720	2561 2563 2577 2585 2593 2601 2609 2617 2625 2633 2641 2649 2667 2665 2673 2681 2689 2697 2705 2713 2775 2713 2721 2729 2737 2745	2562 2578 2578 2586 2594 2602 2618 2623 2642 2642 2650 2658 2662 2664 2662 2664 2664 2664 2690 2698 2706 2778 27730 2738 2746	2563 2571 2579 2587 2595 2603 2611 2619 2625 2643 2651 2659 2665 2665 2665 2665 2665 2665 2665	2564 2572 2588 2596 2604 2612 2620 2628 2636 2652 2664 2652 2664 2668 2668 2668 2668 2668 2676 2684 2700 2716 2772 2710 2714 2732 2740 2748	2565 2573 2581 2589 2597 2605 2613 2621 2623 2645 2665 2665 2665 2665 2667 2685 2701 2701 2701 2701 2717 2725 2733 2741 2749	2566 2574 2582 2590 2598 2606 2614 2622 2630 2638 2646 2654 2662 2670 2678 2686 2694 2702 2718 2726 2718 2726 2734 2742 2750	2567 2575 2583 2599 2607 2615 2623 2631 2639 2647 2655 2663 2647 2655 2663 2671 2679 2687 2695 2703 2711 2719 2727 2735 2743 2751	541 542 543 544 545 554 551 552 553 554 555 556 557 560 561 562 563 564 565 566 567	2816         2832         2832         2840         2912         2920         2920         2920         2920         2920         29260         2968         2976         2984         2992	2817 2825 2833 2841 2849 2857 2865 2873 2881 2889 2905 2905 2913 2921 2929 2937 2945 2953 2969 2977 2985 2993 3001	2818 2826 2834 2842 2850 2858 2866 2874 2882 2890 2898 2906 2914 2922 2930 2938 2946 2954 2954 2954 2970 2978 2986 2994 3002	2819 2827 2835 2843 2851 2857 2875 2887 2987 2915 2923 2931 2937 2947 2955 2963 2971 2979 2987 2995 3003	2820 2828 2836 2844 2852 2860 2868 2876 2884 2892 2900 2908 2916 2924 2932 2940 2948 2956 29564 2972 2980 2988 2996 3004	2821 2829 2837 2845 2853 2861 2869 2901 2917 2925 2933 2941 2955 2949 2957 2955 2953 2941 2955 2973 2981 2989 2997 3005	2822 2830 2838 2846 2854 2862 2870 2878 2886 2894 2902 2910 2918 2926 2934 2942 2950 2956 2956 2974 2982 2990 2998 3006	2823 2831 2839 2847 2855 2863 2871 2879 2887 2895 2903 2911 2919 2927 2935 2943 2951 2951 2951 2957 2983 2991 2997
Solo         Solo <th< td=""><td>2560 2568 2576 2584 2592 2600 2608 2616 2624 2632 2640 2648 2648 2656 2664 2672 2688 2696 2704 2712 2720 2728 2720 2728 2736 2744</td><td>2561 2563 2577 2585 2593 2601 2607 2617 2625 2633 2641 2649 2657 2665 2673 2681 2689 2697 2705 2771 2729 2771 2771 2772 2771 2773 2771 2775 2775 2753 2761</td><td>2562 2570 2578 2586 2594 2610 2618 2626 2634 2642 2650 2658 2660 2658 2666 2674 2682 2690 2698 2706 2714 2772 2772 2773 2774 2774 2774</td><td>2563 2571 2587 2595 2603 2611 2619 2627 2633 2651 2659 2667 2675 2683 2691 2699 2707 2715 2773 2773 2773 2773 27747 2755 2763</td><td>2564 2572 2580 2588 2596 2604 2612 2620 2628 2645 2660 2668 2676 2684 2692 2700 2708 2716 2774 2774 2774 2774 2774</td><td>2565 2573 2589 2597 2605 2613 2621 2629 2637 2645 2663 2661 2669 2677 2685 2693 2701 2709 2717 2725 2733 2741 2749 2757 2757</td><td>2566 2574 2582 2590 2598 2606 2614 2622 2630 2638 2646 2654 2654 2654 2662 2670 2678 2686 2694 2770 27718 2772 2772 2774 2774 2775 2758 2758</td><td>2567 2575 2583 2599 2607 2615 2623 2631 2639 2647 2655 2663 2671 2679 2687 2695 2703 2711 2719 2727 2723 2723 2743 2751 2759 2767</td><td>541 542 543 544 545 546 547 550 551 552 553 554 555 556 557 560 561 562 566 563 564 565 566 567 570 571</td><td>2816         2880         2832         2840         2912         2920         2920         2920         2920         2920         2920         2920         2920         2920         2920         29244         2952         2960         2976         2984         29920         3000         3008         3016</td><td>2817 2825 2833 2841 2849 2857 2865 2873 2881 2889 2897 2905 2913 2921 2929 2937 2945 2953 2961 2969 2977 2985 2993 3001 3009 3017</td><td>2818 2826 2834 2842 2850 2858 2866 2874 2882 2890 2898 2914 2922 2930 2914 2922 2930 2938 2946 2954 2954 2954 2978 2986 2994 3002 3010 3018</td><td>2819 2827 2835 2843 2851 2859 2867 2875 2987 2997 2915 2923 2931 2939 2947 2955 2963 2971 2979 2987 2995 3003 3011 3019</td><td>2820 2828 2836 2844 2852 2860 2868 2876 2884 2892 2900 2908 2916 2924 2932 2940 2948 2956 2956 2956 2964 2972 2980 2988 2996 3004 3012 3020</td><td>2821 2829 2837 2845 2853 2861 2869 2877 2909 2907 2925 2933 2941 2949 2957 2957 2957 2957 2957 2957 2957 3005 3013 3021</td><td>2822 2830 2838 2846 2854 2862 2870 2878 2886 2894 2910 2918 2926 2934 2942 2950 2958 2956 2974 2958 2966 2978 2998 3006 3014 3022</td><td>2823 2831 2839 2847 2855 2863 2871 2879 2887 2995 2903 2911 2911 2919 2927 2935 2943 2951 2959 2963 2975 2983 2991 2999 3007 3015 3023</td></th<>	2560 2568 2576 2584 2592 2600 2608 2616 2624 2632 2640 2648 2648 2656 2664 2672 2688 2696 2704 2712 2720 2728 2720 2728 2736 2744	2561 2563 2577 2585 2593 2601 2607 2617 2625 2633 2641 2649 2657 2665 2673 2681 2689 2697 2705 2771 2729 2771 2771 2772 2771 2773 2771 2775 2775 2753 2761	2562 2570 2578 2586 2594 2610 2618 2626 2634 2642 2650 2658 2660 2658 2666 2674 2682 2690 2698 2706 2714 2772 2772 2773 2774 2774 2774	2563 2571 2587 2595 2603 2611 2619 2627 2633 2651 2659 2667 2675 2683 2691 2699 2707 2715 2773 2773 2773 2773 27747 2755 2763	2564 2572 2580 2588 2596 2604 2612 2620 2628 2645 2660 2668 2676 2684 2692 2700 2708 2716 2774 2774 2774 2774 2774	2565 2573 2589 2597 2605 2613 2621 2629 2637 2645 2663 2661 2669 2677 2685 2693 2701 2709 2717 2725 2733 2741 2749 2757 2757	2566 2574 2582 2590 2598 2606 2614 2622 2630 2638 2646 2654 2654 2654 2662 2670 2678 2686 2694 2770 27718 2772 2772 2774 2774 2775 2758 2758	2567 2575 2583 2599 2607 2615 2623 2631 2639 2647 2655 2663 2671 2679 2687 2695 2703 2711 2719 2727 2723 2723 2743 2751 2759 2767	541 542 543 544 545 546 547 550 551 552 553 554 555 556 557 560 561 562 566 563 564 565 566 567 570 571	2816         2880         2832         2840         2912         2920         2920         2920         2920         2920         2920         2920         2920         2920         2920         29244         2952         2960         2976         2984         29920         3000         3008         3016	2817 2825 2833 2841 2849 2857 2865 2873 2881 2889 2897 2905 2913 2921 2929 2937 2945 2953 2961 2969 2977 2985 2993 3001 3009 3017	2818 2826 2834 2842 2850 2858 2866 2874 2882 2890 2898 2914 2922 2930 2914 2922 2930 2938 2946 2954 2954 2954 2978 2986 2994 3002 3010 3018	2819 2827 2835 2843 2851 2859 2867 2875 2987 2997 2915 2923 2931 2939 2947 2955 2963 2971 2979 2987 2995 3003 3011 3019	2820 2828 2836 2844 2852 2860 2868 2876 2884 2892 2900 2908 2916 2924 2932 2940 2948 2956 2956 2956 2964 2972 2980 2988 2996 3004 3012 3020	2821 2829 2837 2845 2853 2861 2869 2877 2909 2907 2925 2933 2941 2949 2957 2957 2957 2957 2957 2957 2957 3005 3013 3021	2822 2830 2838 2846 2854 2862 2870 2878 2886 2894 2910 2918 2926 2934 2942 2950 2958 2956 2974 2958 2966 2978 2998 3006 3014 3022	2823 2831 2839 2847 2855 2863 2871 2879 2887 2995 2903 2911 2911 2919 2927 2935 2943 2951 2959 2963 2975 2983 2991 2999 3007 3015 3023
to         to         5010           to         to         5020           5777         3071         5020           Octal)         (Decimal)         5030           5060         5060         5050           5060         5070         5100           5110         5120         5130           5140         5140         5150           5160         5160         5170           5120         5220         5220           5220         5220         5220           5220         5220         5230           5240         5250         5260           5270         5300         5310           5310         5310         5310	2560 2568 2576 2584 2592 2600 2608 2616 2624 2624 2640 2648 2648 2656 2664 2664 2672 2688 2696 2704 2712 2720 2712 2720 2728 2726 2728 2736 2744 2752	2561 2565 2577 2585 2593 2601 2607 2617 2625 2633 2641 2657 2665 2673 2665 2673 2665 2673 2665 2713 2721 2721 2772 2772 2772 2772 2773 2775 2775 2775	2562 2578 2586 2594 2610 2618 2626 2634 2642 2658 2668 2668 2668 2668 2674 2682 2698 2716 2772 2730 2738 2776 2754 2754	2563 2579 2587 2595 2603 2611 2619 2627 2635 2643 2659 2667 2663 2669 2667 2663 2669 2707 2715 2723 2731 2739 2747 2755 2763 2771	2564 25780 2588 2596 2604 2612 2620 2628 2636 2644 2652 2660 2668 2666 2668 2676 2708 2716 2772 2732 27740 27748 2756 27764 2772	2565 2573 2581 2589 2597 2605 2613 2621 2629 2637 2645 2653 2661 2669 2667 2668 2669 2667 2669 2677 2685 2693 2701 2773 2773 2773	2566 2574 2582 2590 2598 2606 2614 2622 2630 2638 2646 2654 2662 2662 2662 2662 2662 2710 2718 2726 2774 2726 2774 2758 2758	2567 2575 2583 2599 2607 2615 2623 2631 2639 2647 2653 2663 2671 2679 2687 2665 2703 2711 2719 2727 2735 2743 2751 2759 2767 2775	541 542 543 544 545 556 551 552 553 554 555 556 557 560 561 562 566 567 566 567 570 571 572 573	2816         2824         2824         2840         2840         2840         2840         2840         2840         2840         2840         2840         2840         2840         2840         2880         2880         2904         2912         2920         2923         2926         2968         2952         2968         2976         2984         2992         3000         3008         3016         3032	2817 2825 2833 2841 2849 2857 2865 2873 2881 2887 2905 2913 2921 29297 2937 2945 2953 2945 2953 2969 2977 2985 2993 3001 3009 3017 3025 3033	2818 2826 2834 2842 2850 2858 2866 2874 2882 2890 2990 2990 2990 2993 2996 2914 2922 2930 2938 2946 2954 2954 2970 2978 2986 29978 2986 29978 2986 29978 2986 29970 2978 2986 29970 2930 2930 2930 2930 2930 2930 2930 293	2819 2827 2835 2843 2851 2857 2875 2887 2927 2915 2923 2931 2939 2931 2939 2931 2939 2947 2955 2953 2971 2953 2953 2971 2953 2953 2973 2953 2953 2973 2953 2953 2953 2953 2953 2953 2953 295	2820 2828 2836 2844 2852 2860 2868 2876 2884 2892 2900 2908 2916 2924 2932 2940 2948 29564 2972 2980 2988 29564 2972 2980 2988 3004 3012 3020 3028	2821 2829 2837 2845 2853 2861 2869 2901 2917 2925 2933 2941 2949 2955 2973 2981 2989 2997 3005 3013 3021 3029 3037	2822 2830 2838 2846 2854 2862 2870 2878 2886 2990 2910 2918 2926 2934 2942 2950 2950 2956 2974 2982 2990 2998 3006 3014 3020 3038	2823 2831 2839 2847 2855 2863 2871 2879 2887 2895 2903 2911 2919 2927 2935 2943 2951 2959 2955 2943 2955 2975 2983 2991 2999 3007 3015
to         100         5010           to         to         5020           5777         3071         5030           Octal)         (Decimal)         5030           5060         5060         5070           5100         5100         5100           5110         5120         5130           5140         5150         5160           5170         5120         5130           5140         5150         5160           5120         5220         5230           5220         5230         5240           5270         5270         5300           5310         5310         5320           5330         5340         5320	2560 2568 2576 2584 2592 2600 2608 2616 2624 2632 2640 2648 2656 2664 2672 2680 2688 2696 2704 2712 2720 2728 2776 2744 2752 2768 2776 2768 2776	2561 2563 2577 2585 2593 2601 2609 2617 2625 2633 2641 2649 2657 2665 2673 2681 2689 2697 2775 2771 2745 2745 2775 2775 2761 27777 2785	2562 2578 2578 2578 2594 2602 2618 2626 2634 2642 2650 2658 2662 2658 2666 2674 2682 2690 2698 2706 2714 2722 2714 2722 2714 2746 2774 2778	2563 2571 2579 2587 2595 2603 2611 2619 2627 2635 2643 2651 2659 2667 2675 2683 2691 2699 2707 2715 2723 2731 2739 2747 2747 2755 2771 2779 27771 2779	2564 2572 2588 2596 2604 2612 2620 2628 2632 2644 2652 2662 2668 2676 2684 2692 2700 2708 2776 2774 2772 2774 2776 2776 2776 2776	2565 2573 2581 2589 2597 2605 2613 2621 2623 2645 2663 2661 2669 2677 2685 2693 2701 2709 2717 2725 2713 2741 2749 2757 2773 2773	2566 2574 2582 2590 2598 2606 2614 2622 2630 2638 2646 2654 2664 2664 2664 2702 2710 2718 2726 2718 2726 2734 2742 2750 2758 2774 2774 2774 2774	2567 2575 2583 2599 2607 2615 2623 2631 2639 2647 2655 2663 2671 2679 2687 2695 2703 2711 2719 2727 2735 2743 2759 2759 2767 2775 2775 2775 2775	541 542 543 544 545 556 551 552 556 557 560 561 562 563 564 565 566 567 570 571 572 572 573 574	2816         2824         2822         2840         2840         2840         2840         2840         2840         2840         2840         2840         2840         2840         2840         2840         2840         2840         2840         2840         2840         2840         2912         2920         2928         2936         2944         2952         2960         2984         2992         3000         3008         3016         3024         303040	2817 2825 2833 2841 2849 2857 2865 2873 2881 2889 2897 2905 2913 2929 2937 2945 2953 2953 2953 2969 2977 2985 2993 3001 3009 3017 3025 30341	2818 2826 2834 2842 2850 2858 2866 2874 2882 2890 2898 2906 2914 2922 2930 2938 2946 2954 2954 2954 2954 2970 2978 2986 2994 3010 3018 3026 3034 3042	2819 2827 2835 2843 2851 2859 2867 2975 2923 2937 2937 2939 2947 2955 2963 2971 2979 2987 2995 3003 3011 3019 3027 3035 3043	2820 2828 2836 2844 2852 2860 2868 2876 2884 2892 2908 2908 2916 2924 2932 2940 2948 2956 2956 2956 2956 2972 2980 2988 2996 3004 3012 3020 3024	2821 2829 2837 2845 2853 2861 2869 2909 2917 2925 2933 2941 2949 2957 2949 2957 2965 2973 2941 2969 2973 3005 3013 3021 3029 3037 3045	2822 2830 2838 2846 2854 2862 2870 2878 2886 2894 2902 2910 2918 2926 2934 2942 2950 2958 2958 2958 2958 2974 2982 2990 2998 3006 3014 3022 3038 3046	2823 2831 2839 2847 2855 2863 2871 2879 2887 2895 2903 2911 2919 2927 2935 2943 2951 2959 2957 2983 2991 2995 2975 2983 2991 2997 3007 3015 3023 3031 3039
Solo         Solo <th< td=""><td>2560 2568 2576 2584 2592 2600 2608 2616 2624 2632 2640 2648 2656 2664 2672 2688 2696 2688 2696 2688 2704 2712 2720 2728 2776 2744 27752 2768 2768 2768 2776</td><td>2561 2563 2577 2585 2593 2601 2607 2617 2625 2633 2641 2649 2657 2665 2673 2665 2673 2665 2713 2771 2729 2771 2771 2773 2771 2773 2771 2773 2773</td><td>2562 2570 2578 2586 2594 2610 2618 2626 2634 2642 2650 2658 2660 2658 2662 2674 2682 2690 2698 2706 2714 2772 2772 2730 2774 2772 2774 2774 2774 2774 2774 277</td><td>2563 2571 2587 2595 2603 2611 2619 2627 2635 2643 2651 2659 2667 2675 2683 2699 2707 2715 2773 2773 2773 2773 27747 2775 2763 2771 2775 2787 2775 2787 2775 2787 2775 2787 2775 2787 2775 2787 2775 2787 2775 2787 2775 2787 2775 2787 2775 2787 2775 2787 2775 2787 2775 2787 2775 2787 2775 2787 2775 2787 2775 2775</td><td>2564 2572 2580 2588 2596 2604 2612 2620 2628 2644 2652 2660 2668 2676 2684 2692 2700 2708 2716 2774 2772 27740 27748 2774 27756 2774 27780 27786 27780 27786 27780 27786 27780 27786 27780 27786 27780 27780 27780 27786 27780 27790 27780 277780 27780 27780 27780 27780 27780 2778</td><td>2565 2573 2589 2597 2605 2613 2629 2637 2645 2661 2669 2677 2685 2661 2669 2677 2685 2693 2701 2705 2773 2741 2749 2757 2755 2773 2781 2789 2787 2789 2787 2789</td><td>2566 2574 2582 2590 2598 2606 2614 2622 2630 2638 2646 2662 2662 2662 2662 2662 2710 2718 2726 2774 2774 27750 2758 2776 2774 2758 2776 2774 2778 2778 2778 2778 2778 2778 2778</td><td>2567 2575 2583 2599 2607 2615 2623 2631 2639 2647 2655 2763 2671 2679 2687 2695 2703 2711 2719 2727 2735 2743 2751 2759 2767 2775 2783 2799 2799 2807</td><td>541 542 543 544 545 546 547 550 551 552 553 555 556 557 560 561 562 563 566 567 570 571 572 573 575 575 576</td><td>2816         2824         2824         2840         2840         2840         2840         2840         2840         2840         2840         2840         2840         2840         2840         2880         2880         2904         2912         2920         2923         2926         2968         2952         2968         2976         2984         2992         3000         3008         3016         3032</td><td>2817 2825 2833 2841 2849 2857 2865 2873 2881 2889 2897 2905 2913 2921 2929 2937 2945 2953 2961 2961 2961 2963 2993 3001 3009 3017 3025 3033 3041 3049</td><td>2818 2826 2834 2842 2850 2858 2866 2874 2882 2890 2898 2914 2922 2930 2914 2922 2930 2914 2954 2954 2954 2954 2954 2994 3002 3010 3018 3026 3034 30250 3058</td><td>2819 2827 2835 2843 2851 2859 2867 2875 2987 2915 2923 2937 2939 2947 2955 2963 2971 2979 2987 2995 3003 3011 3019 3027 3035 3051</td><td>2820 2828 2836 2844 2852 2860 2868 2876 2884 2892 2900 2908 2916 2924 2932 2940 2948 2956 2964 2956 2964 29780 2988 2996 3004 3012 3020 3028 3036 3040</td><td>2821 2829 2837 2845 2853 2861 2869 2877 2909 2907 2917 2925 2933 2941 2949 2957 2955 2973 2981 2989 2997 3005 3013 3021 3029 3037 3045 3053 3051</td><td>2822 2830 2838 2846 2854 2862 2870 2878 2886 2894 2910 2918 2926 2934 2925 2958 2958 2958 2958 2958 2996 2998 3006 3014 3022 3030 3038 3054 3054 3062</td><td>2823 2831 2839 2847 2855 2863 2871 2879 2887 2995 2903 2911 2911 2919 2927 2935 2943 2951 2959 2967 2975 2983 2991 2999 3007 3015 3023 3031 3039 3047 3055 3063</td></th<>	2560 2568 2576 2584 2592 2600 2608 2616 2624 2632 2640 2648 2656 2664 2672 2688 2696 2688 2696 2688 2704 2712 2720 2728 2776 2744 27752 2768 2768 2768 2776	2561 2563 2577 2585 2593 2601 2607 2617 2625 2633 2641 2649 2657 2665 2673 2665 2673 2665 2713 2771 2729 2771 2771 2773 2771 2773 2771 2773 2773	2562 2570 2578 2586 2594 2610 2618 2626 2634 2642 2650 2658 2660 2658 2662 2674 2682 2690 2698 2706 2714 2772 2772 2730 2774 2772 2774 2774 2774 2774 2774 277	2563 2571 2587 2595 2603 2611 2619 2627 2635 2643 2651 2659 2667 2675 2683 2699 2707 2715 2773 2773 2773 2773 27747 2775 2763 2771 2775 2787 2775 2787 2775 2787 2775 2787 2775 2787 2775 2787 2775 2787 2775 2787 2775 2787 2775 2787 2775 2787 2775 2787 2775 2787 2775 2787 2775 2787 2775 2787 2775 2787 2775 2775	2564 2572 2580 2588 2596 2604 2612 2620 2628 2644 2652 2660 2668 2676 2684 2692 2700 2708 2716 2774 2772 27740 27748 2774 27756 2774 27780 27786 27780 27786 27780 27786 27780 27786 27780 27786 27780 27780 27780 27786 27780 27790 27780 277780 27780 27780 27780 27780 27780 2778	2565 2573 2589 2597 2605 2613 2629 2637 2645 2661 2669 2677 2685 2661 2669 2677 2685 2693 2701 2705 2773 2741 2749 2757 2755 2773 2781 2789 2787 2789 2787 2789	2566 2574 2582 2590 2598 2606 2614 2622 2630 2638 2646 2662 2662 2662 2662 2662 2710 2718 2726 2774 2774 27750 2758 2776 2774 2758 2776 2774 2778 2778 2778 2778 2778 2778 2778	2567 2575 2583 2599 2607 2615 2623 2631 2639 2647 2655 2763 2671 2679 2687 2695 2703 2711 2719 2727 2735 2743 2751 2759 2767 2775 2783 2799 2799 2807	541 542 543 544 545 546 547 550 551 552 553 555 556 557 560 561 562 563 566 567 570 571 572 573 575 575 576	2816         2824         2824         2840         2840         2840         2840         2840         2840         2840         2840         2840         2840         2840         2840         2880         2880         2904         2912         2920         2923         2926         2968         2952         2968         2976         2984         2992         3000         3008         3016         3032	2817 2825 2833 2841 2849 2857 2865 2873 2881 2889 2897 2905 2913 2921 2929 2937 2945 2953 2961 2961 2961 2963 2993 3001 3009 3017 3025 3033 3041 3049	2818 2826 2834 2842 2850 2858 2866 2874 2882 2890 2898 2914 2922 2930 2914 2922 2930 2914 2954 2954 2954 2954 2954 2994 3002 3010 3018 3026 3034 30250 3058	2819 2827 2835 2843 2851 2859 2867 2875 2987 2915 2923 2937 2939 2947 2955 2963 2971 2979 2987 2995 3003 3011 3019 3027 3035 3051	2820 2828 2836 2844 2852 2860 2868 2876 2884 2892 2900 2908 2916 2924 2932 2940 2948 2956 2964 2956 2964 29780 2988 2996 3004 3012 3020 3028 3036 3040	2821 2829 2837 2845 2853 2861 2869 2877 2909 2907 2917 2925 2933 2941 2949 2957 2955 2973 2981 2989 2997 3005 3013 3021 3029 3037 3045 3053 3051	2822 2830 2838 2846 2854 2862 2870 2878 2886 2894 2910 2918 2926 2934 2925 2958 2958 2958 2958 2958 2996 2998 3006 3014 3022 3030 3038 3054 3054 3062	2823 2831 2839 2847 2855 2863 2871 2879 2887 2995 2903 2911 2911 2919 2927 2935 2943 2951 2959 2967 2975 2983 2991 2999 3007 3015 3023 3031 3039 3047 3055 3063

	0	1	2	3	4	5	6	7	]		0	1	2	3	4	5	6	7		
6000		3073	3074	3075	3076	3077	3078	3079		6400	3328	3329			3332				6000	3072
6010 6020	3080						3086 3094	3087 3095		6410 6420	1	3337 3345		3339 3347	3340 3348	3341 3349	3342 3350		to 6777	to 3583
6030 6040		3097		3099	3100	3101		3103		6430 6440	3352	3353 3361		3355 3363	3356 3364	3357 3365				(Decimal)
6050	3112	3113	3114	3115	3116	3117	3118	3119		6450	3368	3369	3370	3371	3372	3373	3374	3375		
							3126	3127 3135		6460 6470		3377 3385			3380 3388					Decimal - 4096
							3142			6500		3393			3396				20000	- 8192 - 12288
6110 6120	3144	3145 3153	3146 3154	3147 3155	3148 3156	3149 3157	3150 3158	3151 3159		6510 6520		3401 3409			3404 3412				40000	- 16384
6130	3160	3161	3162	3163	3164	3165	3166 3174	3167		6530 6540		3417 3425		3419 3427	3420 3428	3421 3429				- 20480 - 24576
6150	3176	3177	3178	3179	3180	3181	3182	3183		6550	3432	3433	3434	3435	3436	3437	3438	3439	70000	- 28672
							3190 3198			6560 6570		3441 3449			3444 3452					
6200	3200	3201	3202	3203	3204	3205	3206			6600		3457		3459	3460		3462			
6220	3216	3217	3210 3218	3211 3219	3212 3220	3213 3221	3214 3222	3215 3223		6610 6620	3464 3472		3466 3474		3468 3476		3470 3478			
	3224 3232		3226 3234		3228 3236		3230 3238	3231 3239		6630 6640		3481 3489	3482 3490		3484 3492	3485 3493	3486 3494			
6250	3240 3248	3241	3242	3243	3244	3245	3246 3254	3247		6650	3496 3504	3497	3498	3499	3500	3501	3502 3510	3503		
					3260		3262			6670			3514			<b>3</b> 517				
1	3264 3272			3267 3275		3269 3277	3270	3271 3279		6700 6710	3520 3528		35 <b>22</b> 3530		3524 3532		3526			
6320	3280	3281	3282	3283	3284	3285	3278 3286	3287		6720	3536	3537	3538	3539	3540	3541		3543		
	3288 3296			3291 3299		3293 3301	3294 3302				3544 3552		3546 3554			3549 3557		3551 3559		
					3308 3316		3310 3318				3560 3568		3562 3570			3565 3573		3567 3575		
							3326				3576				3580					
ſ								7		[		1	 2	2		5		7		
	0	1	2	3	4	5	6	7	ſ		0	1	2	3	4	5	6	7		1
7000 7010	3584 3592	3585 3593	3586 3594	3587 3595	3588 3596	3589 3597	3590 3598	3591 3599			3840 3848	3841 3849	3842 3850	3843 3851	3844 3852	3845 3853	3846 3854	3847 3855	7000 to	3584 to
7010 70 <b>2</b> 0	3584 3592 3600	3585 3593 3601	3586 3594 3602	3587 3595 3603	3588 3596 3604	3589 3597 3605	3590 3598 3606	3591 3599 3607		7410	3840	3841 3849 3857	3842	3843 3851 3859	3844 3852	3845 3853 3861	3846 3854 3862	3847	to 7777	
7010 7020 7030 7040	3584 3592 3600 3608 3616	3585 3593 3601 3609 3617	3586 3594 3602 3610 3618	3587 3595 3603 3611 3619	3588 3596 3604 3612 3620	3589 3597 3605 3613 3621	3590 3598 3606 3614 3622	3591 3599 3607 3615 3623		7410 7420 7430 7440	3840 3848 3856 3864 3872	3841 3849 3857 3865 3873	3842 3850 3858 3866 3874	3843 3851 3859 3867 3875	3844 3852 3860 3868 3876	3845 3853 3861 3869 3877	3846 3854 3862 3870 3878	3847 3855 3863 3871 3879	to 7777	to 4095
7010 7020 7030 7040 7050 7060	3584 3592 3600 3608 3616 3624 3632	3585 3593 3601 3609 3617 3625 3633	3586 3594 3602 3610 3618 3626 3634	3587 3595 3603 3611 3619 3627 3635	3588 3596 3604 3612 3620 3628 3636	3589 3597 3605 3613 3621 3629 3637	3590 3598 3606 3614 3622 3630 3638	3591 3599 3607 3615 3623 3631 3639		7410 7420 7430 7440 7450 7460	3840 3848 3856 3864 3872 3880 3888	3841 3849 3857 3865 3873 3881 3889	3842 3850 3858 3866 3874 3882 3890	3843 3851 3859 3867 3875 3883 3891	3844 3852 3860 3868 3876 3884 3892	3845 3853 3861 3869 3877 3885 3893	3846 3854 3862 3870 3878 3886 3894	3847 3855 3863 3871 3879 3887 3895	to 7777	to 4095
7010 7020 7030 7040 7050 7060 7070	3584 3592 3600 3608 3616 3624 3632 3640	3585 3593 3601 3609 3617 3625 3633 3641	3586 3594 3602 3610 3618 3626 3634 3642	3587 3595 3603 3611 3619 3627 3635 3643	3588 3596 3604 3612 3620 3628 3636 3636 3644	3589 3597 3605 3613 3621 3629 3637 3645	3590 3598 3606 3614 3622 3630 3638 3646	3591 3599 3607 3615 3623 3631 3639 3647		7410 7420 7430 7440 7450 7460 7470	3840 3848 3856 3864 3872 3880 3888 3896	3841 3849 3857 3865 3873 3881 3889 3897	3842 3850 3858 3866 3874 3882 3890 3898	3843 3851 3859 3867 3875 3883 3891 3899	3844 3852 3860 3868 3876 3884 3892 3900	3845 3853 3861 3869 3877 3885 3893 3901	3846 3854 3862 3870 3878 3886 3894 3902	3847 3855 3863 3871 3879 3887 3895 3903	to 7777	to 4095
7010 7020 7030 7040 7050 7060 7070 7100 7110	3584 3592 3600 3608 3616 3624 3632 3640 3648 3656	3585 3593 3601 3609 3617 3625 3633 3641 3649 3657	3586 3594 3602 3610 3618 3626 3634 3642 3650 3658	3587 3595 3603 3611 3619 3627 3635 3643 3651 3659	3588 3596 3604 3612 3620 3628 3636 3644 3652 3660	3589 3597 3605 3613 3621 3629 3637 3645 3653 3661	3590 3598 3606 3614 3622 3630 3638 3646 3654 3662	3591 3599 3607 3615 3623 3631 3639 3647 3655 3663		7410 7420 7430 7440 7450 7460 7470 7500 7510	3840 3848 3856 3864 3872 3880 3888 3896 3904 3912	3841 3849 3857 3865 3873 3881 3889 3897 3905 3913	3842 3850 3858 3866 3874 3882 3890 3898 3906 3914	3843 3851 3859 3867 3875 3883 3891 3899 3907 3915	3844 3852 3860 3868 3876 3884 3892 3900 3908 3916	3845 3853 3861 3869 3877 3885 3893 3901 3909 3917	3846 3854 3862 3870 3878 3886 3894 3902 3910 3918	3847 3855 3863 3871 3879 3887 3895 3903 3911 3919	to 7777	to 4095
7010 7020 7030 7040 7050 7060 7070 7100 7110 7120 7130	3584 3592 3600 3608 3616 3624 3632 3640 3648 3656 3664 3672	3585 3593 3601 3609 3617 3625 3633 3641 3649 3657 3665 3673	3586 3594 3602 3610 3618 3626 3634 3642 3650 3658 3666 3674	3587 3595 3603 3611 3619 3627 3635 3643 3651 3659 3667 3675	3588 3596 3604 3612 3620 3628 3636 3644 3652 3660 3668 3676	3589 3597 3605 3613 3621 3629 3637 3645 3653 3661 3669 3677	3590 3598 3606 3614 3622 3630 3638 3646 3654 3662 3670 3678	3591 3599 3607 3615 3623 3631 3639 3647 3655 3663 3671 3679		7410 7420 7430 7440 7450 7460 7470 7500 7510 7520	3840 3848 3856 3864 3872 3880 3888 3896 3904 3912	3841 3849 3857 3865 3873 3881 3889 3897 3905 3913 3921	3842 3850 3858 3866 3874 3882 3890 3898 3906 3914 3922	3843 3851 3859 3867 3875 3883 3891 3899 3907 3915 3923	3844 3852 3860 3868 3876 3884 3892 3900 3908	3845 3853 3861 3869 3877 3885 3893 3901 3909 3917 3925	3846 3854 3862 3870 3878 3886 3894 3902 3910 3918 3926	3847 3855 3863 3871 3879 3887 3895 3903 3911 3919 3927	to 7777	to 4095
7010 7020 7030 7040 7050 7060 7070 7100 7110 7120 7130 7140	3584 3592 3600 3608 3616 3624 3632 3640 3648 3656 3664 3672 3680	3585 3593 3601 3609 3617 3625 3633 3641 3649 3657 3665 3673 3681	3586 3594 3602 3610 3618 3626 3634 3642 3650 3658 3666 3674 3682	3587 3595 3603 3611 3619 3627 3635 3643 3651 3659 3667 3675 3683	3588 3596 3604 3612 3620 3628 3636 3644 3652 3660 3668 3676 3684	3589 3597 3605 3613 3621 3629 3637 3645 3653 3661 3669 3677 3685	3590 3598 3606 3614 3622 3630 3638 3646 3654 3662 3670 3678 3686	3591 3599 3607 3615 3623 3631 3639 3647 3655 3663 3671 3679 3687		7410 7420 7430 7450 7450 7460 7470 7500 7510 7520 7530 7540	3840 3848 3856 3864 3872 3880 3888 3896 3904 3912 3920 3928 3936	3841 3849 3857 3865 3873 3881 3889 3897 3905 3913 3921 3929 3937	3842 3850 3858 3866 3874 3882 3890 3898 3906 3914 3922 3930 3938	3843 3851 3859 3867 3875 3883 3891 3899 3907 3915 3923 3931 3939	3844 3852 3860 3868 3876 3884 3892 3900 3908 3916 3924 3932 3940	3845 3853 3861 3869 3877 3885 3893 3901 3909 3917 3925 3933 3941	3846 3854 3862 3870 3878 3886 3894 3902 3910 3918 3926 3934 3942	3847 3855 3863 3871 3879 3887 3895 3903 3911 3919 3927 3935 3943	to 7777	to 4095
7010 7020 7030 7040 7050 7060 7070 7110 7120 7130 7140 7150 7160	3584 3592 3600 3608 3616 3624 3632 3640 3648 3656 3664 3664 3672 3680 3688 3696	3585 3593 3601 3609 3617 3625 3633 3641 3649 3657 3665 3673 3681 3689 3697	3586 3594 3602 3610 3618 3626 3634 3642 3650 3658 3666 3674 3682 3690 3698	3587 3595 3603 3611 3619 3627 3635 3643 3651 3659 3667 3675 3683 3691 3699	3588 3596 3604 3612 3620 3628 3636 3644 3652 3664 3676 3684 3692 3700	3589 3597 3605 3613 3621 3629 3637 3645 3653 3645 3669 3677 3685 3693 3701	3590 3598 3606 3614 3622 3630 3638 3646 3654 3654 3654 3670 3678 3686 3694 3702	3591 3599 3607 3615 3623 3631 3639 3647 3655 3663 3671 3679 3687 3695 3695 3703		7410 7420 7430 7440 7450 7460 7470 7500 7510 7520 7530 7540 7550 7560	3840 3848 3856 3864 3872 3880 3888 3896 3904 3912 3920 3928 3936 3944 3952	3841 3849 3857 3865 3873 3881 3889 3897 3905 3913 3921 3929 3937 3945 3953	3842 3850 3858 3866 3874 3882 3890 3898 3906 3914 3922 3930 3938 3946 3954	3843 3851 3859 3867 3875 3883 3891 3899 3907 3915 3923 3931 3939 3947 3955	3844 3852 3860 3868 3876 3884 3892 3900 3908 3916 3924 3932 3940 3948 3956	3845 3853 3861 3869 3877 3885 3893 3901 3909 3917 3925 3933 3941 3949 3957	3846 3854 3862 3870 3878 3886 3894 3902 3910 3918 3926 3934 3942 3950 3958	3847 3855 3863 3871 3879 3887 3903 3911 3919 3927 3935 3943 3951 3959	to 7777	to 4095
7010 7020 7030 7040 7050 7070 7100 7110 7120 7130 7140 7150 7160 7170	3584 3592 3600 3608 3616 3624 3632 3640 3648 3656 3664 3672 3680 3688 3696 3704	3585 3593 3601 3609 3617 3625 3633 3641 3649 3657 3665 3673 3681 3681 3697 3705	3586 3594 3602 3610 3618 3626 3634 3642 3650 3658 3666 3674 3682 3698 3706	3587 3595 3603 3611 3619 3627 3635 3643 3651 3659 3667 3675 3683 3699 3707	3588 3596 3604 3612 3620 3628 3636 3644 3652 3660 3668 3668 3668 3676 3684 3692 3700 3708	3589 3597 3605 3613 3621 3621 3637 3645 3653 3661 3669 3677 3685 3695 3695 3695 3701 3709	3590 3598 3606 3614 3622 3630 3638 3646 3654 3662 3670 3678 3686 3694 3702 3710	3591 3599 3607 3615 3623 3631 3639 3647 3655 3663 3671 3679 3687 3695 3703 3711		7410 7420 7430 7440 7450 7460 7470 7500 7510 7510 7520 7530 7540 7550 7560 7570	3840 3848 3856 3864 3872 3880 3888 3896 3904 3912 3920 3928 3936 3934 3936 3960	3841 3849 3857 3865 3873 3881 3889 3897 3905 3913 3921 3929 3937 3945 3953 3953 3961	3842 3850 3858 3866 3874 3898 3990 3998 3906 3914 3922 3930 3938 3946 3954 3954	3843 3851 3859 3867 3875 3883 3891 3899 3907 3915 3923 3931 3939 3947 3955 3963	3844 3852 3860 3868 3876 3892 3900 3908 3916 3924 3948 3948 3956 3964	3845 3853 3861 3869 3877 3885 3893 3901 3909 3917 3925 3933 3941 3949 3957 3965	3846 3854 3862 3870 3878 3896 3894 3902 3910 3918 3926 3934 3942 3950 3958 3966	3847 3855 3863 3871 3879 3887 3895 3903 3911 3919 3927 3935 3943 3951 3959 3967	to 7777	to 4095
7010 7020 7030 7040 7050 7060 7070 7100 7110 7110 7130 7140 7150 7160 7170 7200 7210	3584 3592 3600 3608 3616 3624 3632 3640 3648 3656 3664 3672 3680 3688 3696 3704 3712 3720	3585 3593 3601 3609 3617 3625 3633 3641 3649 3657 3685 3673 3681 3689 3697 3705 3713 3721	3586 3594 3602 3610 3618 3626 3634 3642 3650 3658 3666 3674 3682 3690 3698 3706 3714 3722	3587 3595 3603 3611 3619 3627 3635 3643 3651 3659 3667 3675 3683 3691 3699 3707 3715 3723	3588 3596 3604 3612 3620 3628 3636 3644 3652 3660 3668 3668 3668 3674 3692 3700 3708 3716 3724	3589 3597 3605 3613 3629 3637 3645 3653 3665 3669 3677 3685 3693 3701 3709 3717 3725	3590 3598 3606 3614 3622 3630 3638 3646 3654 3654 3654 3662 3670 3678 3686 3694 3702 3710 3718 3726	3591 3599 3607 3615 3623 3631 3639 3647 3655 3663 3671 3675 3687 3695 3703 3711 3719 3727		7410 7420 7430 7440 7450 7460 7470 7500 7510 7520 7530 7550 7550 7560 7570 7600 7610	3840 3848 3856 3864 3872 3880 3888 3896 3904 3912 3920 3928 3936 3944 3952 3960 3968 3976	3841 3849 3857 3865 3873 3881 3889 3897 3905 3913 3921 3929 3937 3945 3953 3961 3969 3977	3842 3850 3858 3864 3874 3882 3890 3898 3906 3914 3922 3930 3938 3946 3954 3954 3962 3970	3843 3851 3859 3867 3875 3883 3891 3899 3907 3915 3923 3931 3939 3947 3955 3963 3971 3979	3844 3852 3860 3868 3876 3884 3892 3900 3908 3916 3924 3932 3940 3948 3956 3964 3972 3980	3845 3853 3861 3869 3877 3885 3893 3901 3909 3917 3925 3933 3941 3949 3957 3965 3973 3981	3846 3854 3862 3870 3878 3886 3894 3902 3910 3918 3926 3934 3942 3950 3958 3966 3974 3982	3847 3855 3863 3871 3879 3887 3895 3903 3911 3919 3927 3935 3943 3951 3959 3967 3975 3983	to 7777	to 4095
7010 7020 7030 7050 7050 7060 7070 7110 7120 7130 7140 7150 7150 7170 7200 7210 7230	3584 3592 3600 3608 3616 3624 3632 3640 3648 3656 3664 3656 3688 3696 3704 3712 3720 3728 3736	3585 3593 3607 3609 3617 3625 3633 3641 3649 3657 3665 3673 3681 3689 3705 3713 3721 3729 3737	3586 3594 3602 3610 3618 3626 3634 3642 3650 3658 3666 3674 3682 3690 3706 3714 3722 3730	3587 3595 3603 3611 3619 3627 3635 3643 3651 3655 3663 3667 3675 3683 3691 3699 3707 3715 3723 3731 3739	3588 3596 3604 3612 3620 3628 3636 3644 3652 3660 3668 3676 3684 3692 3700 3708 3716 3724 3740	3589 3597 3605 3613 3621 3629 3637 3645 3653 3665 3663 3667 3685 3693 3701 3709 3717 3725 3733 3741	3590 3598 3606 3614 3622 3630 3638 3646 3654 3654 3678 3678 3678 3678 3694 3702 3710 3718 3726 3734	3591 3599 3607 3615 3623 3631 3639 3647 3655 3663 3671 3679 3687 3695 3703 3711 3719 3727 3735 3743		7410 7420 7430 7440 7450 7460 7470 7500 7510 7520 7530 7540 7550 7550 7560 7570 7600 7610 7620	3840 3848 3856 3864 3872 3880 3888 3896 3904 3912 3920 3928 3936 3934 3952 3960 3944 3952 3960	3841 3849 3857 3865 3873 3881 3889 3897 3905 3913 3921 3921 3921 3923 3945 3953 3961 3969 3977 3985	3842 3850 3858 3866 3874 3882 3890 3998 3906 3914 3922 3930 3938 3946 3954 3954 3962 3970 3978 3986	3843 3851 3859 3867 3875 3883 3891 3899 3907 3915 3923 3931 3939 3947 3955 3963 3971 3979 3987	3844 3852 3860 3868 3876 3884 3892 3900 3908 3916 3924 3932 3940 3948 3956 3964 3972	3845 3853 3861 3869 3877 3885 3893 3901 3909 3917 3925 3931 3949 3957 3965 3973 3981 3989	3846 3854 3862 3878 3878 3894 3902 3910 3918 3926 3934 3942 3950 3958 3966 3974 3982 3990	3847 3855 3863 3871 3895 3903 3911 3919 3927 3943 3951 3959 3967 3975 3983 3991	to 7777	to 4095
7010 7020 7030 7050 7050 7060 7070 7100 7110 7120 7130 7140 7150 7150 7160 7170 7200 7210 7220 7230 7240	3584 3592 3600 3608 3616 3624 3632 3640 3648 3656 3664 3656 3688 3696 3704 3712 3720 3722 3720 3728 3736 3744	3585 3593 3609 3617 3625 3633 3641 3649 3657 3665 3663 3663 3663 3663 3663 3705 3713 3721 3729 3737 3737	3586 3594 3602 3618 3626 3634 3642 3650 3658 3666 3664 3668 3664 3668 3674 3668 3674 3668 3706 3714 3732 3738 3738 3738	3587 3595 3603 3611 3619 3627 3635 3643 3651 3659 3665 3683 3691 3699 3707 3715 3723 3731 3739 3747	3588 3596 3604 3612 3620 3628 3636 3644 3652 3660 3668 3676 3684 3692 3700 3708 3716 3724 3742 3748	3589 3597 3605 3613 3621 3629 3637 3645 3653 3661 3665 3663 3661 3669 3677 3685 3693 3701 3709 3717 3725 3733 3741 3749	3590 3598 3606 3614 3622 3630 3638 3646 3654 3654 3654 3670 3678 3686 3694 3702 3710 3718 3726 3734 3742 3750	3591 3599 3607 3615 3623 3631 3639 3647 3655 3663 3671 3679 3687 3695 3703 3711 3719 3727 3745 3743 3751		7410 7420 7430 7450 7450 7460 7510 7510 7520 7530 7540 7550 7540 7550 7540 7570 7600 7600 7600 7630 7640	3840 3848 3856 3864 3872 3880 3988 3994 3912 3920 3928 3936 3944 3952 3960 3968 3976 3988 3976	3841 3849 3857 3865 3873 3885 3987 3905 3913 3929 3937 3945 3953 3961 3969 3977 3985 3993 4001	3842 3850 3858 3866 3874 3882 3890 3938 3946 3954 3954 3954 3970 3978 3988 3994 4002	3843 3851 3859 3867 3875 3883 3891 3997 3915 3923 3939 3947 3955 3963 3971 3979 3987 3995 4003	3844 3852 3860 3868 3876 3884 3900 3908 3916 3924 3940 3948 3956 3964 3972 3980 3980 3980 3996 4004	3845 3853 3869 3877 3885 3893 3909 3917 3925 3933 3941 3949 3957 3965 3973 3981 3989 3997 4005	3846 3854 3862 3870 3878 3886 3894 3902 3910 3918 3924 3934 3934 3950 3958 3966 3974 3982 3998 4006	3847 3855 3863 3871 3879 3887 3895 3903 3911 3919 3925 3943 3951 3959 3967 3975 3983 3991 3999	to 7777	to 4095
7010 7020 7040 7050 7060 7070 7110 7120 7130 7130 7150 7150 7150 7150 7160 7170 7220 7230 7220 7230 7240 7250 7260	3584 3592 3600 3608 3616 3624 3632 3640 3648 3656 3664 3664 3664 3688 3696 3704 3712 3720 3728 3736 374 3736 3740	3585 3593 3601 3609 3617 3625 3633 3641 3649 3657 3665 3673 3661 3669 36697 3705 3713 3729 3737 3745 3773 3745	3586 3594 3602 3610 3618 3626 3634 3662 3658 3662 3662 3662 3662 3662 3662 3662 366	3587 3595 3603 3611 3619 3627 3635 3643 3651 3659 3667 3675 3683 3691 3699 3707 3715 3723 3731 3739 3745 3763	3588 3596 3604 3612 3620 3628 3636 3644 3652 3660 3668 3668 3668 3668 3684 3692 3700 3708 3716 3724 3732 3740 3748 3756	3589 3597 3605 3613 3621 3629 3637 3645 3653 3661 3669 3675 3685 3693 3701 3709 3717 3725 3733 3741 3749 3757 3765	3590 3598 3608 3614 3622 3630 3638 3646 3654 3654 3654 3662 3670 3678 3686 3694 3702 3710 3718 3726 3734 3742 3750 3758	3591 3599 3607 3615 3623 3631 3639 3647 3655 3663 3671 3675 3687 3695 3703 3711 3719 3727 3735 3743 3751 3759 3767		7410 7420 7430 7450 7450 7450 7510 7530 7530 7530 7550 7550 7550 7550 755	3840 3848 3856 3864 3882 3888 3896 3912 3920 3928 3936 3936 3934 3952 3960 3968 3976 3968 3976 3968 4000 4008 4016	3841 3849 3857 3865 3983 3883 3883 3889 3905 3913 3921 3923 3937 3945 3953 3961 3969 3977 3965 3993 4001 4009 4017	3842 3850 3858 3866 3874 3882 3990 3914 3922 3930 3938 3946 3954 3954 3954 3962 3970 3978 3986 3994 4002 4012	3843 3851 3859 3867 3875 3883 3891 3997 3915 3923 3947 3955 3963 3947 3955 3963 3971 3979 3987 3995 4003 4011 4019	3844 3852 3860 3868 3876 3884 3892 3900 3908 3916 3924 3924 3940 3948 3956 3964 3956 3964 3972 3980 3988 3996 4004 4012 4020	3845 3853 3869 3887 3885 3893 3901 3917 3925 3933 3941 3949 3957 3965 3973 3965 3973 3981 3989 3997 3981 4005 4013 4013	3846 3854 3862 3878 3878 3894 3902 3910 3918 3926 3934 3942 3950 3958 3958 3966 3974 3982 3990 3998 4006 4014 4022	3847 3855 3863 3871 3879 3887 3895 3903 3911 3919 3927 3935 3943 3951 3959 3967 3975 3983 3991 3999 4007 4023	to 7777	to 4095
7010 7020 7030 7050 7060 7070 7110 7120 7130 7140 7130 7140 7150 7220 7230 7220 7220 7220 7220 7220 7250 7260 7250 7260 7270	3584 3592 3600 3608 3616 3624 3632 3640 3648 3656 3664 3672 3680 3688 3696 3712 3720 3712 3720 3728 3736 3736 3744 3752 3760 3768	3585 3593 3601 3609 3617 3625 3633 3641 3649 3657 3665 3665 3665 3665 3665 3665 3667 3669 3697 3713 3729 3713 3721 3723 3737 3745 3753 3761 3769	3586 3594 3610 3618 3623 3634 3642 3650 3658 3666 3666 3698 3706 3714 3722 3738 3714 3723 3738 3746 3754 3770	3587 3593 3603 3611 3619 3627 3635 3643 3651 3655 3663 3691 3699 3705 3715 3723 3735 3747 3755 3763 3771	3588 3596 3604 3612 3620 3628 3636 3644 3652 3668 3676 3684 3676 3700 3708 3716 3724 3740 3748 3756 3764 3772	3589 3597 3605 3613 3621 3629 3637 3645 3663 3661 3669 3677 3685 3693 3701 3709 3717 3725 3733 3741 3749 3757 3765 3773	3590 3598 3606 3614 3622 3630 3638 3646 3654 3654 3670 3678 3686 3694 3702 3710 3718 3726 3737 3758 3758 3758 3758 3758 3766 3774	3591 3599 3607 3615 3623 3631 3639 3647 3655 3663 3671 3679 3687 3695 3703 3711 3719 3727 3735 3743 3751 3759 3767 3775		7410 7420 7430 7450 7450 7450 7550 7550 7550 7550 755	3840 3848 3856 3864 3872 3880 3988 3994 3912 3920 3928 3936 3944 3952 3960 3968 3976 3984 3976 3984 4000 4008 4016 4024	3841 3849 3857 3865 3873 3885 3987 3993 3921 3929 3937 3945 3953 3961 3969 3977 3985 3993 4001 4009 4017 4025	3842 3850 3858 3866 3874 3882 3990 3938 3946 3954 3954 3954 3954 3970 3978 3988 3994 4002 4010 4018 4026	3843 3851 3859 3867 3875 3883 3891 3997 3915 3923 3931 3939 3947 3955 3963 3971 3979 3987 3995 4003 4011 4019 4027	3844 3852 3860 3868 3876 3884 3900 3908 3916 3916 3916 3916 3948 3956 3964 3972 3980 3980 3980 3996 4004 4012 4020 4028	3845 3853 3861 3869 3877 3885 3893 3909 3917 3925 3933 3941 3949 3957 3965 3973 3981 3987 3987 3987 4005 4013 4021 4029	3846 3854 3862 3870 3878 3886 3894 3902 3910 3918 3924 3934 3934 3934 3950 3958 3966 3974 3982 3998 4006 4014 4022 4030	3847 3855 3863 3871 3879 3887 3903 3911 3919 3925 3943 3951 3959 3967 3975 3983 3991 3999 4007 4015 4023 4031	to 7777	to 4095
7010 7020 7030 7050 7050 7060 7100 7110 7120 7120 7140 7150 7140 7150 7160 7170 7200 7210 7220 7240 7250 7240 7250 7240 7250 7240 7250 7260 7270	3584 3592 3600 3608 3616 3624 3632 3640 3648 3656 3664 3656 3664 3688 3696 3704 3712 3720 3728 3736 3736 3744 3752 3760 3768	3585 3593 3609 3617 3625 3633 3641 3649 3657 3665 3663 3663 3663 3663 3713 3721 3729 3773 3773 3773 3775 3775 3775 3775 377	3586 3594 3610 3618 3626 3634 3642 3650 3658 3666 3664 3668 3706 3714 3732 3738 3774 3773 3778	3587 3595 3603 3611 3619 3627 3635 3643 3651 3659 3665 3663 3691 3699 3707 3715 3723 3731 3739 3747 3755 3763 3771 3779	3588 3596 3604 3612 3620 3628 3636 3644 3652 3660 3668 3676 3684 3692 3700 3708 3716 3724 3732 3740 3748 3756 3764 3772 3780	3589 3597 3605 3613 3621 3629 3637 3645 3653 3665 3663 3667 3685 3693 3701 3709 3717 3725 3733 3741 3749 3757 3765 3773 3781	3590 3598 3608 3614 3622 3630 3638 3646 3654 3654 3654 3662 3670 3678 3686 3694 3702 3710 3718 3726 3734 3742 3750 3758	3591 3599 3607 3615 3623 3631 3639 3647 3655 3663 3671 3679 3687 3695 3703 3711 3719 3727 3745 3743 3751 3745 3767 3775 3783		7410 7420 7430 7450 7450 7450 7510 7530 7530 7530 7530 7530 7550 7550 755	3840 3848 3856 3864 3882 3888 3896 3912 3920 3928 3936 3994 3952 3960 3968 3976 3984 3995 3960 3968 3976 4000 40016 4024	3841 3849 3857 3865 3913 3889 3995 3913 3921 3921 3923 3937 3945 3953 3953 3961 3969 3977 3985 3993 3965 3993 4001 4009 4017 4025 4033 4041	3842 3850 3858 3866 3874 3882 3990 3914 3922 3930 3938 3946 3954 3954 3954 3954 3970 3978 3986 4002 4010 4018 4026	3843 3851 3859 3867 3875 3883 3891 3997 3915 3923 3931 3939 3947 3955 3963 3971 3979 3987 3997 3987 3997 4003 4011 4019 4027 4035 4043	3844 3852 3860 3868 3876 3884 3892 3900 3908 3916 3924 3924 3940 3948 3956 3964 3972 3980 3988 3996 3988 3998 4004 4012 4020 4028 4036 4044	3845 3853 3869 3877 3885 3893 3901 3917 3925 3933 3941 3949 3957 3965 3973 3981 3989 3997 3981 3989 3997 4005 4013 4021 4029 4037 4045	3846 3854 3862 3878 3878 3878 3902 3910 3918 3926 3934 3942 3950 3958 3958 3958 3966 3974 3982 3990 3998 4006 4014 4022 4030 4038 4046	3847 3855 3863 3871 3879 3887 3895 3903 3911 3919 3927 3943 3951 3959 3967 3975 3983 3991 3999 4007 4015 4023 4031 4039	to 7777	to 4095
7010 7020 7030 7040 7050 7060 7070 7110 7120 7130 7130 7130 7150 7150 7160 7170 7200 7210 7220 7230 7240 7220 7230 7250 7260 7250 7260 7270 7250 7250 7250 7250 7250 7250 725	3584 3592 3608 3616 3624 3624 3640 3648 3656 3664 3672 3680 3688 3696 3704 3712 3728 3736 3744 3752 3728 3736 3744 3752 3768 3776	3585 3593 3609 3617 3625 3633 3641 3649 3657 3665 3673 3665 3665 36657 36657 36657 36657 36657 36657 3763 3769 3777 3745 3769 37777 3745 3769	3586 3594 3602 3610 3618 3622 3634 3642 3658 3664 3658 3666 3674 3682 3698 3706 3714 3722 3730 3738 3746 3770 3778 3776 3778	3587 3595 3603 3611 3619 3627 3635 3643 3651 3659 3667 3675 3683 3691 3699 3707 3715 3723 3731 3739 3745 3763 3771 3779 3787 3795	3588 3596 3604 3612 3620 3628 3636 3644 3652 3660 3668 3674 3692 3700 3708 3716 3724 3732 3740 3748 3756 3764 3772	3589 3597 3605 3613 3621 3629 3637 3645 3653 3661 3669 3675 3685 3693 3701 3709 3717 3725 3733 3741 3749 3757 3765 3773 3781 3789 3797	3590 3598 3606 3614 3622 3630 3638 3646 3654 3654 3654 3662 3670 3678 3686 3694 3702 3710 3718 3726 3734 3742 3750 3758 3766 3774 3782 3790 3798	3591 3599 3607 3615 3623 3631 3639 3647 3655 3663 3671 3675 3703 3711 3719 3727 3735 3743 3751 3759 3767 3775 3783 3791		7410 7420 7430 7450 7450 7450 7450 7510 7520 7530 7550 7550 7550 7550 7550 7550 755	3840 3848 3856 3864 3882 3888 3892 3920 3928 3936 3936 3936 3944 3952 3960 3968 3976 3984 3992 4000 4008 4002 4002	3841 3849 3857 3865 3913 3889 3995 3913 3921 3923 3945 3945 3945 3993 3945 3993 4001 4001 4025 4033 4041 4049	3842 3850 3858 3866 3874 3882 3890 3914 3922 3930 3938 3946 3954 3954 3954 3954 3962 3970 3978 3986 3994 4002 4010 4012 4012	3843 3851 3859 3867 3875 3883 3891 3899 3907 3915 3923 3931 3939 3947 3955 3963 3971 3979 3987 3995 4003 4011 4019 4027 4035 4043	3844 3852 3860 3868 3876 3884 3892 3900 3908 3916 3924 3932 3948 3956 3964 3972 3980 3988 3996 4004 4012 4020 4028 4036 4044	3845 3853 3869 3887 3885 3893 3901 3917 3925 3933 3941 3949 3957 3945 3949 3957 3945 3949 3957 3949 3957 3949 3957 4005 4013 4021 4029 4037 4045	3846 3854 3862 3878 3878 3878 3894 3902 3910 3918 3926 3934 3926 3934 3950 3958 3950 3958 3966 3974 3982 3990 3998 4006 4014 4022 4030	3847 3855 3863 3871 3879 3887 3895 3903 3911 3919 3927 3935 3943 3951 3959 3967 3975 3983 3991 3999 4007 4023 4031 4039	to 7777	to 4095
7010 7020 7030 7050 7050 7060 7070 7110 7120 7120 7140 7150 7140 7150 7160 7170 7210 7220 7210 7220 7230 7240 7250 7260 7270 7260 7270 7230 7240 7230 7240 7230 7240 7230 7240 7230 7240 7250 7240 7250 7240 7250 7240 7250 7240 7110 7110 7110 7110 7120 7140 7120 7120 7120 7120 7120 7120 7120 712	3584 3592 3600 3608 3616 3624 3632 3640 3648 3656 3664 3672 3680 3688 3696 3704 3712 3720 3720 3720 3728 3736 3734 3735 3744 3752 3760 3768 3776 3776 3776 3776 3782 3800 3808	3585 3593 3601 3609 3617 3625 3633 3641 3649 3657 3665 3665 3665 3665 3665 3665 3667 3713 3721 3721 3721 3723 3737 3745 3753 3753 3769 3777 3745 3769 3777 3785 3793 3801	3586 3594 3602 3618 3626 3634 3642 3650 3658 3666 3664 3666 3668 3706 3714 3722 3730 3778 3778 3778 3776 3778 3778 3774 3789 3794 3802 3810	3587 3595 3603 3611 3619 3627 3635 3643 3651 3659 3667 3675 3683 3691 3699 3707 3715 3723 3737 3747 3755 3763 3747 3755 3763 3771 3779 3787 3795 3803 3811	3588 3596 3604 3612 3620 3628 3636 3644 3652 3660 3668 3676 3684 3692 3700 3708 3716 3724 3732 3740 3748 3756 3764 3772 3780 3788 3796 3804 3812	3589 3597 3605 3613 3621 3629 3637 3645 3653 3665 3663 3701 3709 3717 3725 3733 3741 3749 3757 3741 3749 3757 3765 3773 3781 3789 3797 3805 3813	3590 3598 3606 3614 3622 3630 3638 3646 3654 3654 3654 3678 3678 3678 3678 3694 3702 3710 3718 3726 3736 3742 3750 3758 3756 3774 3742 3750 3778 3766 3774	3591 3599 3607 3615 3623 3631 3639 3647 3655 3663 3671 3679 3687 3695 3703 3711 3719 3727 3743 3751 3743 3751 3759 3767 3775 3783 3791 3799 3807 3815		7410 7420 7430 7450 7450 7450 7550 7550 7550 7550 755	3840 3848 3856 3864 3872 3880 3988 3994 3912 3920 3928 3936 3994 3952 3960 3968 3976 3984 3992 4000 4008 40016 4024 4040 4048 4056 4064	3841 3849 3857 3865 3873 3885 3987 3995 3913 3921 3929 3937 3945 3953 3953 3969 3977 3985 3993 4001 4009 4017 4025 4033 4041 4049 4057	3842 3850 3858 3866 3874 3882 3990 3914 3922 3930 3938 3946 3954 3954 3954 3954 3954 3954 4002 4010 4018 4002 4010 4018 4026 4034 4058 4058	3843 3851 3859 3867 3875 3883 3891 3997 3915 3923 39347 3955 3963 3971 3979 3987 3995 4003 4011 4019 4027 4035 4043 4051 4051 4057	3844 3852 3860 3868 3876 3884 3990 3908 3916 3924 3940 3948 3956 3964 3972 3980 3980 3980 3980 4004 4012 4020 4028 4036 4044 4056	3845 3853 3869 3877 3885 3893 3909 3917 3925 3973 3941 3949 3957 3965 3973 3981 3987 3987 4005 4013 4021 4029 4037 4045 4061 4069	3846 3854 3862 3870 3878 3886 3894 3902 3910 3918 3924 3934 3934 39350 3958 3958 3958 3966 3974 3982 3990 4006 4014 4022 4030 4038 4046 4054 4070	3847 3855 3863 3871 3879 3887 3895 3903 3911 3919 3927 3935 3943 3951 3959 3967 3975 3983 3991 3999 4007 4015 4023 4031 4039 4047 4055 4063	to 7777	to 4095
7010 7020 7030 7040 7050 7060 7070 7110 7120 7130 7130 7150 7150 7160 7150 7160 7170 7220 7230 7250 7250 7250 7250 7250 7250 7250 725	3584 3592 3600 3608 3616 3624 3632 3640 3648 3656 3664 3656 3688 3696 3704 3712 3720 3728 3736 3744 3752 3760 3748 3744 3752 3760 3768 3776 3784 3792 3800	3585 3593 3609 3617 3625 3633 3641 3649 3657 3663 36641 3669 3667 3705 3713 3721 3725 3745 3775 3745 3775 3745 3775 3775 3745 3773 3809 3817 3809	3586 3594 3602 3618 3626 3634 3642 3650 3658 3662 3664 3662 3662 3662 3662 3662 3706 3714 3722 3730 3778 3776 3776 3776 3777 3778 3776 3778 3786 3794 3818 3818 3826	3587 3595 3603 3611 3619 3627 3635 3643 3651 3659 3667 3675 3683 3691 3699 3707 3715 3723 3731 3747 3755 3763 3747 3755 3763 3771 3779 3787 3795 3801 3819 3827	3588 3596 3604 3612 3620 3628 3636 3644 3652 3660 3684 3692 3700 3708 3716 3724 3732 3740 3748 3756 3764 3772 3780 3788 3796 3804 3828	3589 3597 3605 3613 3621 3629 3637 3645 3653 3661 3669 3667 3685 3693 3701 3709 3717 3725 3733 3741 3749 3757 3765 3773 3781 3789 3797 3805 3813 3829	3590 3598 3606 3614 3622 3630 3638 3646 3654 3654 3670 3678 3686 3694 3702 3710 3718 3726 3734 3742 3750 3758 3756 3774 3782 3798 3798 3806	3591 3599 3607 3615 3623 3631 3639 3647 3655 3663 3671 3695 3703 3711 3719 3727 3743 3751 3759 3767 3759 3767 3775 3783 3791 3799 3807 3815		7410 7420 7430 7450 7450 7450 7550 7550 7550 7550 755	3840 3848 3856 3864 3882 3888 3892 3920 3928 3920 3928 3920 3928 3936 3934 3952 39360 3968 3976 3968 3976 3968 3976 3964 4000 4000 4000 4001 4024 4040 4024 4056 4072 4072 4072 4080	3841 3849 3857 3865 3913 3889 3995 3913 3921 3929 3937 3945 3953 3937 3945 3953 3961 3969 3977 3985 3993 4001 4009 40017 40025 4003 4001 40057 4	3842 3850 3858 3866 3874 3882 3990 3914 3922 3930 3938 3946 3954 3954 3954 3954 3962 3970 3978 3986 3994 4002 4010 4012 4002 4010 4012 4050 4058 4066 4074 4062	3843 3851 3859 3867 3875 3883 3891 3997 3915 3923 3917 3923 3947 3955 3963 3947 3955 3963 3971 3979 3987 3995 4003 4011 4019 4027 4035 4043 4051 4059 <b>4075</b> <b>4075</b>	3844 3852 3860 3868 3876 3884 3990 3908 3916 3924 3932 3940 3948 3956 3964 3972 3980 3988 3996 4004 4012 4020 4028 4036 4036 4040	3845 3853 3869 3877 3885 3893 3901 3917 3925 3933 3941 3949 3957 3965 3973 3941 3949 3957 3965 3973 3981 3989 3997 4005 4013 4005 4013 4021 4029 4037 4045 4061 4065	3846 3854 3862 3878 3878 3878 3902 3910 3918 3902 3910 3918 3926 39342 3950 3958 3958 3958 3958 3956 3974 3982 3990 3998 4006 4014 4022 4030 4038 4046 4054 4062 4078 4086	3847 3855 3863 3871 3879 3887 3895 3903 3911 3919 3927 3935 3943 3951 3959 3967 3975 3983 3991 3999 4007 4015 4023 4031 4039 4047 4055 4063 4071 4079	to 7777	to 4095

# OCTAL-DECIMAL FRACTION CONVERSION TABLE

OCTAL	DEC.	OCTAL	DEC.	OCTAL	DEC.	OCTAL	DEC.
.000000	.000000	.000100	.000244	.000200	.000488	. 000300	.000732
.000001	.000003	.000101	.000247	.000201	.000492	.000301	.000736
.000002	.000007	.000102	,000251	.000202	.000495	.000302	.000740
000003	.000011	.000103	.000255	.000203	.000499	.000303	.000743
000004	.000015	.000104	.000259	.000204	.000503	.000304	.000747
000005	.000019	.000105	.000263	.000205	.000507	.000305	.000751
000006	.000022	.000106	.000267	.000206	.000511	.000306	.000755
0000007	.000026	.000107	.000270	.000207	.000514		
		1		1		.000307	.000759
000010	.000030	.000110	.000274	.000210	.000518	.000310	.000762
000011	.000034	.000111	.000278	.000211	.000522	.000311	.000766
000012	.000038	.000112	.000282	.000212	.000526	.000312	.000770
000013	.000041	.000113	.000286	.000213	.000530	.000313	.000774
000014	.000045	.000114	.000289	.000214	.000534	.000314	.000778
000015	.000049	.000115	,000293	.000215	.000537	.000315	.000782
000016	.000053	.000116	.000297	.000216	.000541	.000316	.000785
000017	.000057	.000117	.000301	.000217	.000545	.000317	.000789
	.000061		.000305				
000020		.000120	-	.000220	.000549	.000320	.000793
000021	.000064	.000121	.000308	.000221	.000553	.000321	.000797
.000022	.000068	.000122	.000312	.000222	.000556	.000322	.000801
000023	.000072	.000123	.000316	.000223	.000560	.000323	.000805
000024	.000076	.000124	.000320	.000224	.000564	.000324	.000808
000025	.000080	.000125	.000324	.000225	.000568	.000325	.000812
000026	.000083	.000126	.000328	.000226	.000572	.000326	.000816
000027	.000087	.000127	.000331	.000227	.000576	.000327	.000820
000030	.000091	.000130	.000335	.000230	.000579	.000330	.000823
000031	.000095	.000130	.000339	.000231	.000583		
						.000331	.000827
000032	.000099	.000132	.000343	.000232	.000587	.000332	.000831
000033	.000102	.000133	.000347	.000233	.000591	.000333	.000835
0000 <b>34</b>	.000106	.000134	.000350	. 000234	.000595	.000334	.000839
000035	.000110	.000135	.000354	.000235	.000598	.000335	.000843
000036	.000114	.000136	.000358	.000236	.000602	.000336	.000846
000037	.000118	.000137	.000362	.000237	.000606	.000337	.000850
000040	.000122	.000140	.000366	.000240	.000610	.000340	.000854
000041	.000125	.000141	.000370	.000241	.000614	.000341	.000858
000042	.000129	.000142	.000373	.000242	.000617	.000342	.000862
000043	.000133	.000142	.000377	.000243	.000621		
000043	.000137	4	.000381			.000343	.000865
		.000144		.000244	.000625	.000344	.000869
000045	.000141	.000145	.000385	.000245	.000629	.000345	.000873
000046	.000144	.000146	.000389	.000246	.000633	.000346	.000877
000047	.000148	.000147	.000392	.`000247	.000637	.000347	.000881
000050	.000152	.000150	.000396	.000250	.000640	.000350	.000885
000051	.000156	.000151	.000400	.000251	.000644	.000351	.000888
000052	.000160	.000152	.000404	.000252	.000648	.000352	.000892
000053	.000164	.000153	.000408	.000253	.000652	.000353	.000896
000054	.000167	.000154	.000411	.000254	.000656	.000354	.000900
000055	.000171	.000155	.000411	.000255	.000659		
						.000355	.000904
000056	.000175	.000156	.000419	.000256	.000663	.000356	.000907
000057	.000179	.000157	.000423	.000257	.000667	.000357	.000911
000060	.000183	.000160	.000427	.000260	,000671	.000360	.000915
000061	.000186	.000161	.000431	.000261	.000675	.000361	.000919
000062	.000190	.000162	.000434	.000262	.000679	.000362	.000923
000063	.000194	1	.000438	.000263	.000682	.000363	.000926
000064	.000198	.000164	.000442	.000264	.000686	.000364	.000930
000065	.000202	.000165	.000446	.000265	.000690	.000365	.000934
000066	.000205	.000166	.000450	.000266			
000067	.000209			1	.000694	.000366	.000938
		.000167	.000453	.000267	.000698	.000367	.000942
000070	.000213	.000170	.000457	.000270	.000701	.000370	.000946
000071	.000217	.000171	.000461	.000271	.000705	.000371	.000949
000072	.000221	.000172	.000465	.000272	.000709	.000372	.000953
000073	.000225	.000173	.000469	.000273	.000713	.000373	.000957
000074	.000228	.000174	.000473	.000274	.000717	.000374	.000961
000075	.000232	.000175	.000476	.000275	.000720	.000375	.000965
000076	.000236	.000176	.000480	.000276	.000724	.000376	
							.000968
000077	.000 <b>240</b>	.000177	.000484	.000277	.000728	.000377	.000972

# OCTAL-DECIMAL FRACTION CONVERSION TABLE

.000401         .000980         .000501         .001224         .00           .000402         .000988         .000502         .001228         .00           .000404         .000995         .000505         .001235         .00           .000405         .000995         .000505         .001235         .00           .000406         .000995         .000506         .001243         .00           .000411         .001007         .000510         .001251         .00           .000411         .001010         .000511         .001255         .00           .000412         .001014         .000513         .001266         .00           .000415         .001026         .000514         .001266         .00           .000415         .001027         .000514         .001266         .00           .000415         .001028         .000517         .001270         .00           .000420         .001037         .000520         .01281         .00           .000421         .001037         .000520         .01281         .00           .000422         .001043         .000523         .001233         .00           .000423         .001045         .000526	0600         .001464           0601         .001468           0602         .001472           0603         .001476           0604         .001480           0605         .001483           0606         .001483           0607         .001491           0610         .001495           0611         .001502           0613         .001506           0614         .001510           0615         .001514           0616         .001518           0617         .001522           0620         .001525           0621         .001533           0623         .001537           0624         .001541	.000700 .000701 .000702 .000703 .000704 .000705 .000706 .000707 .000710 .000711 .000712 .000713 .000714 .000715 .000716 .000717 .000720 .000721 .000722	. 001708 . 001712 . 001716 . 001720 . 001724 . 001728 . 001735 . 001739 . 001743 . 001743 . 001743 . 001747 . 001750 . 001754 . 001766 . 001770
.000402         .000984         .000502         .001228         .00           .000403         .000991         .000503         .001235         .00           .000405         .000991         .000506         .001235         .00           .000406         .000999         .000506         .001243         .00           .000407         .001003         .000507         .001241         .00           .000411         .001014         .000511         .001251         .00           .000412         .001014         .000512         .001262         .00           .000413         .001018         .000513         .001262         .00           .000414         .001029         .000516         .001274         .00           .000417         .001033         .000517         .001274         .00           .000420         .001037         .000520         .001285         .00           .000421         .001045         .000522         .001289         .00           .000422         .001045         .000523         .001289         .00           .000423         .001045         .000524         .001289         .00           .000424         .001056         .00253	602       .001472         603       .001480         604       .001483         606       .001483         606       .001487         607       .001491         610       .001495         611       .001499         612       .001502         613       .001516         6614       .001518         6617       .001522         6620       .001525         6621       .001533         6623       .001537         6624       .001541	.000701 .000702 .000703 .000704 .000705 .000706 .000707 .000710 .000711 .000712 .000713 .000714 .000715 .000716 .000717 .000720 .000721	.001712 .001716 .001720 .001724 .001728 .001731 .001735 .001743 .001743 .001750 .001754 .001758 .001762 .001766
.000402         .000984         .000502         .001228         .00           .000403         .000991         .000503         .001232         .00           .000405         .000991         .000505         .001235         .00           .000406         .000999         .000505         .001237         .00           .000407         .001003         .000507         .001247         .00           .000411         .001017         .000511         .001255         .00           .000412         .001014         .000513         .001268         .00           .000413         .001026         .000515         .001270         .00           .000415         .001026         .000516         .001274         .00           .000415         .001027         .000520         .001285         .00           .000421         .001041         .000521         .001285         .00           .000422         .001045         .000522         .001285         .00           .000423         .001052         .001285         .00         .00           .000424         .001052         .001286         .00         .00           .000425         .001052         .001286	602       .001472         603       .001480         604       .001483         606       .001483         606       .001487         607       .001491         610       .001495         611       .001499         612       .001502         613       .001516         6614       .001518         6617       .001522         6620       .001525         6621       .001533         6623       .001537         6624       .001541	.000702 .000703 .000704 .000705 .000706 .000707 .000710 .000711 .000712 .000713 .000714 .000715 .000716 .000717 .000720 .000721	. 001716 . 001720 . 001724 . 001728 . 001731 . 001735 . 001743 . 001743 . 001747 . 001750 . 001754 . 001758 . 001762 . 001766
.000403         .000988         .000503         .001232         .00           .000404         .000991         .000504         .001235         .00           .000406         .000995         .000506         .001239         .00           .000407         .001003         .000507         .001247         .00           .000411         .001007         .000511         .001255         .00           .000412         .001014         .000512         .001255         .00           .000413         .001022         .000514         .001266         .00           .000415         .001026         .000517         .001277         .00           .000417         .001033         .000517         .001281         .00           .000417         .001033         .000521         .001285         .00           .000420         .001037         .000520         .001281         .00           .000421         .001041         .000521         .001285         .00           .000422         .001045         .000522         .001280         .00           .000423         .001045         .000524         .001293         .00           .000424         .001052         .001304	603       .001476         604       .001480         605       .001483         606       .001487         607       .001491         610       .001495         611       .001499         612       .001502         613       .001506         614       .001510         615       .001514         616       .001518         617       .001525         6621       .001529         6623       .001537         6624       .001541	.000703 .000704 .000705 .000706 .000707 .000710 .000711 .000713 .000713 .000714 .000715 .000716 .000717 .000720 .000721	.001720 .001724 .001728 .001731 .001735 .001739 .001743 .001747 .001750 .001754 .001758 .001762 .001766
.000404         .000991         .000505         .001235         .00           .000405         .000999         .000505         .001233         .00           .000407         .001003         .000507         .001247         .00           .000410         .001007         .000511         .001251         .00           .000411         .001014         .000511         .001255         .00           .000413         .001014         .000512         .001255         .00           .000414         .001022         .000514         .001266         .00           .000415         .001026         .000515         .001270         .00           .000415         .001027         .000520         .001281         .00           .000421         .001041         .000521         .001285         .00           .000422         .001045         .000522         .001285         .00           .000423         .001052         .000524         .001296         .00           .000424         .001052         .000524         .001296         .00           .000425         .001052         .001285         .001296         .00           .000426         .001052         .001285	604       .001480         605       .001483         606       .001487         607       .001491         610       .001495         611       .001502         613       .001506         614       .001510         6615       .001518         6617       .001525         6621       .001529         6623       .001537         6624       .001541	.000704 .000705 .000706 .000707 .000710 .000711 .000712 .000713 .000714 .000715 .000716 .000717 .000720 .000721	.001724 .001728 .001731 .001735 .001739 .001743 .001747 .001750 .001754 .001758 .001758 .001762 .001766
.000405         .000995         .000505         .001239         .00           .000406         .000999         .000506         .001243         .00           .000407         .001003         .000507         .001241         .00           .000411         .001014         .000511         .001251         .00           .000412         .001014         .000512         .001262         .00           .000413         .001018         .000513         .001262         .00           .000414         .001022         .000514         .001266         .00           .000415         .001026         .000517         .001277         .00           .000420         .001037         .000521         .001285         .00           .000421         .001041         .000521         .001285         .00           .000422         .001045         .000522         .001293         .00           .000423         .001049         .000523         .001293         .00           .000424         .001052         .000524         .001293         .00           .000425         .001064         .000527         .001304         .00           .000426         .001066         .00533	605       .001483         606       .001487         607       .001491         610       .001495         611       .001502         613       .001506         614       .001510         615       .001514         616       .001518         617       .001522         620       .001525         621       .001533         622       .001537         623       .001541	.000705 .000706 .000707 .000710 .000711 .000712 .000713 .000714 .000715 .000716 .000717 .000720 .000721	.001728 .001731 .001735 .001739 .001743 .001747 .001750 .001754 .001758 .001762 .001766
.000406         .000999         .000506         .001243         .00           .000407         .001003         .000507         .001247         .00           .000410         .001007         .000511         .001251         .00           .000411         .001010         .000512         .001255         .00           .000412         .001014         .000512         .001258         .00           .000413         .001022         .000514         .001266         .00           .000416         .001029         .000515         .001270         .00           .000417         .001037         .000520         .001281         .00           .000420         .001041         .000521         .001285         .00           .000421         .001041         .000521         .001285         .00           .000422         .001041         .000521         .001296         .00           .000423         .001049         .000522         .001298         .00           .000424         .001052         .000524         .001296         .00           .000425         .001056         .00525         .001308         .00           .000426         .001056         .001312	606       .001487         607       .001491         610       .001495         611       .001502         613       .001506         614       .001510         615       .001514         616       .001522         620       .001525         6621       .001533         6623       .001537         6624       .001541	.000706 .000707 .000710 .000711 .000712 .000713 .000713 .000715 .000716 .000717 .000720 .000721	.001731 .001735 .001739 .001743 .001747 .001750 .001754 .001758 .001762 .001766
.000407         .001003         .000507         .001247         .00           .000410         .001007         .000510         .001251         .00           .000411         .001014         .000511         .001255         .00           .000413         .001044         .000512         .001258         .00           .000414         .001022         .000514         .001266         .00           .000415         .001026         .000515         .001274         .00           .000416         .001027         .000520         .001281         .00           .000420         .001041         .000521         .001285         .00           .000421         .001045         .000522         .001289         .00           .000422         .001045         .000523         .001289         .00           .000423         .001056         .005252         .001300         .00           .000424         .001056         .005252         .001308         .00           .000425         .001066         .00526         .001308         .00           .000431         .001071         .000531         .001316         .00           .000432         .001075         .000532	607       .001491         610       .001495         611       .001502         613       .001506         614       .001510         615       .001514         616       .001518         617       .001525         621       .001525         621       .001533         622       .001537         623       .001541	.000707 .000710 .000711 .000712 .000713 .000713 .000715 .000716 .000717 .000720 .000721	.001735 .001739 .001743 .001747 .001750 .001754 .001758 .001762 .001766
.000410         .001007         .000510         .001251         .00           .000411         .001010         .000511         .001255         .00           .000412         .001014         .000512         .001255         .00           .000413         .001018         .000513         .001262         .00           .000414         .001022         .000514         .001266         .00           .000415         .001029         .000516         .001274         .00           .000420         .001037         .000520         .001281         .00           .000421         .001045         .000521         .001289         .00           .000422         .001045         .000523         .001289         .00           .000423         .001045         .000523         .001289         .00           .000424         .001052         .001285         .00130         .00           .000425         .001066         .000525         .001304         .00           .000430         .001066         .000532         .001304         .00           .000431         .001075         .000533         .00132         .00           .000433         .001075         .000535	610       .001495         611       .001499         612       .001502         613       .001506         614       .001510         615       .001514         616       .001518         617       .001525         620       .001525         621       .001533         622       .001537         623       .001541	.000710 .000711 .000712 .000713 .000714 .000715 .000716 .000717 .000720 .000721	.001739 .001743 .001747 .001750 .001754 .001758 .001762 .001766
.000411         .001010         .000511         .001255         .00           .000412         .001014         .000512         .001258         .00           .000413         .001018         .000513         .001262         .000           .000414         .001022         .000514         .001266         .000           .000415         .001029         .000516         .001270         .00           .000417         .001033         .000520         .001281         .00           .000420         .001045         .000520         .001285         .00           .000421         .001045         .000522         .001285         .00           .000422         .001045         .000524         .001286         .00           .000424         .001052         .000526         .001306         .00           .000425         .001066         .000527         .001308         .00           .000430         .001068         .000531         .001312         .00           .000431         .001075         .000532         .001327         .00           .000433         .001075         .000534         .001327         .00           .000433         .001083         .000534 <td>611       .001499         612       .001502         613       .001506         614       .001510         615       .001514         616       .001518         617       .001522         620       .001525         621       .001533         622       .001537         623       .001541</td> <td>.000711 .000712 .000713 .000714 .000715 .000716 .000717 .000720 .000721</td> <td>.001743 .001747 .001750 .001754 .001758 .001762 .001766</td>	611       .001499         612       .001502         613       .001506         614       .001510         615       .001514         616       .001518         617       .001522         620       .001525         621       .001533         622       .001537         623       .001541	.000711 .000712 .000713 .000714 .000715 .000716 .000717 .000720 .000721	.001743 .001747 .001750 .001754 .001758 .001762 .001766
.000411         .001010         .000511         .001255         .00           .000412         .001014         .000512         .001258         .00           .000413         .001018         .000513         .001266         .00           .000414         .001022         .000515         .001266         .00           .000415         .001026         .000517         .001270         .00           .000417         .001033         .000517         .001285         .00           .000420         .001047         .000520         .001281         .00           .000421         .001045         .000522         .001285         .00           .000422         .001045         .000524         .001296         .00           .000423         .001052         .000524         .001296         .00           .000424         .001052         .001286         .000         .00         .00           .000425         .001056         .000527         .001308         .00         .00         .00         .00         .00         .00         .00         .00         .00         .00         .00         .00         .00         .00         .00         .00         .00         .00	611       .001499         612       .001502         613       .001506         614       .001510         615       .001514         616       .001518         617       .001522         620       .001525         621       .001533         622       .001537         623       .001541	.000711 .000712 .000713 .000714 .000715 .000716 .000717 .000720 .000721	.001743 .001747 .001750 .001754 .001758 .001762 .001766
.000412         .001014         .000512         .001258         .00           .000413         .001018         .000513         .001262         .00           .000414         .001022         .000514         .001266         .00           .000415         .001028         .000515         .001270         .00           .000416         .001029         .000516         .001277         .00           .000420         .001037         .000520         .001285         .00           .000421         .001045         .000522         .001289         .00           .000422         .001045         .000522         .001289         .00           .000423         .001060         .000525         .001304         .00           .000424         .001056         .000525         .001304         .00           .000425         .001060         .000526         .001304         .00           .000430         .001075         .000531         .001314         .00           .000431         .001075         .000532         .001319         .00           .000432         .001075         .000535         .001331         .00           .000433         .001074         .000537	612       .001502         613       .001506         614       .001510         615       .001514         616       .001518         6617       .001522         6620       .001525         6621       .001533         6623       .001537         6624       .001541	.000712 .000713 .000714 .000715 .000716 .000717 .000720 .000721	.001747 .001750 .001754 .001758 .001762 .001766
.000413         .001018         .000513         .001262         .000           .000414         .001022         .000514         .001266         .00           .000415         .001026         .000515         .001270         .00           .000417         .001033         .000517         .001274         .00           .000420         .001037         .000521         .001285         .00           .000421         .001045         .000522         .001289         .00           .000422         .001045         .000522         .001289         .00           .000423         .001049         .000524         .001296         .00           .000424         .001052         .000525         .001304         .00           .000427         .001060         .000527         .001308         .00           .000430         .001075         .000531         .001312         .00           .000433         .001075         .000532         .001319         .00           .000433         .001079         .000533         .001323         .00           .000433         .001079         .000535         .001335         .00           .000433         .001079         .000535	613       .001506         614       .001510         615       .001514         616       .001518         617       .001522         6620       .001525         6621       .001533         6623       .001537         6624       .001541	.000713 .000714 .000715 .000716 .000717 .000720 .000721	.001750 .001754 .001758 .001762 .001766
.000414         .001022         .000514         .001266         .000           .000415         .001029         .000516         .001270         .00           .000417         .001033         .000516         .001277         .00           .000417         .001033         .000517         .001277         .00           .000420         .001037         .000520         .001285         .00           .000421         .001041         .000522         .001285         .00           .000422         .001052         .000523         .001296         .00           .000424         .001052         .000525         .001300         .00           .000425         .001056         .000525         .001304         .00           .000426         .001064         .000527         .001308         .00           .000431         .001071         .000531         .001316         .00           .000432         .001075         .000532         .001311         .00           .000433         .001071         .000533         .001323         .00           .000433         .001075         .000533         .001316         .00           .000433         .001074         .000535	614       .001510         615       .001514         616       .001518         617       .001522         620       .001525         621       .001529         622       .001533         623       .001537         624       .001541	.000714 .000715 .000716 .000717 .000720 .000721	.001754 .001758 .001762 .001766
.000415         .00126         .000515         .001270         .00           .000416         .00129         .000516         .001274         .00           .000417         .001033         .000517         .001277         .00           .000420         .001037         .000520         .001281         .00           .000421         .001041         .000521         .001285         .00           .000422         .001045         .000522         .001293         .00           .000423         .001056         .000525         .001300         .00           .000426         .001066         .000527         .001304         .00           .000427         .001064         .000530         .001312         .00           .000430         .001068         .000533         .001312         .00           .000431         .001075         .000532         .001319         .00           .000433         .001075         .000533         .001327         .00           .000434         .001083         .000537         .001331         .00           .000435         .001091         .000536         .001331         .00           .000437         .001083         .001346	615       .001514         616       .001518         617       .001522         620       .001525         621       .001529         622       .001533         623       .001537         624       .001541	.000715 .000716 .000717 .000720 .000721	.001758 .001762 .001766
.000416         .00129         .000516         .001274         .000           .000417         .001033         .000517         .001277         .00           .000420         .001037         .000520         .001281         .00           .000421         .001041         .000521         .001285         .00           .000422         .001045         .000522         .001285         .00           .000423         .001049         .000523         .001296         .00           .000424         .001052         .000525         .001300         .00           .000425         .001066         .000527         .001308         .00           .000430         .001068         .000531         .001312         .00           .000431         .001075         .000532         .001312         .00           .000433         .001075         .000532         .001313         .00           .000433         .001075         .000533         .001327         .00           .000433         .001083         .001327         .00         .00           .000434         .001083         .001323         .00         .00           .000444         .00191         .000536         <	616       .001518         617       .001522         620       .001525         621       .001529         622       .001533         623       .001537         624       .001541	.000716 .000717 .000720 .000721	.001762 .001766
.000417         .001033         .000517         .001277         .00           .000420         .001037         .000520         .001281         .00           .000421         .001041         .000521         .001285         .00           .000422         .001045         .000522         .001289         .00           .000423         .001052         .000524         .001296         .00           .000424         .001052         .000524         .001296         .00           .000425         .001066         .000526         .001304         .00           .000426         .001064         .000537         .001308         .00           .000431         .001071         .000531         .001316         .00           .000433         .001075         .000532         .001313         .00           .000433         .001075         .000535         .001313         .00           .000433         .001087         .000536         .001327         .00           .000435         .001087         .000536         .001331         .00           .000435         .001087         .000536         .001335         .00           .000440         .00194         .000540	617       .001522         620       .001525         621       .001529         622       .001533         623       .001537         624       .001541	.000717 .000720 .000721	.001766
$\begin{array}{c ccccccccccccccccccccccccccccccccccc$	620 .001525 621 .001529 622 .001533 623 .001537 624 .001541	.000720 .000721	
.000421         .001041         .000521         .001285         .00           .000422         .001045         .000522         .001289         .00           .000423         .001052         .000523         .001293         .00           .000424         .001052         .000525         .001300         .00           .000425         .001066         .000525         .001304         .00           .000426         .001064         .000527         .001308         .00           .000430         .001668         .000530         .001312         .00           .000431         .00171         .000531         .001316         .00           .000433         .001079         .000533         .001327         .00           .000434         .001083         .000534         .001327         .00           .000435         .001087         .000535         .001331         .00           .000436         .001094         .000537         .001388         .00           .000441         .001094         .000547         .001342         .00           .000441         .001094         .000543         .001354         .00           .000441         .001102         .000544	621       .001529         622       .001533         623       .001537         624       .001541	.000721	001770
.000421         .001041         .000521         .001285         .00           .000422         .001045         .000522         .001289         .00           .000423         .001052         .000523         .001293         .00           .000424         .001052         .000525         .001300         .00           .000425         .001066         .000525         .001304         .00           .000426         .001064         .000527         .001308         .00           .000430         .001668         .000530         .001312         .00           .000431         .00171         .000531         .001316         .00           .000433         .001079         .000533         .001327         .00           .000434         .001083         .000534         .001327         .00           .000435         .001087         .000535         .001331         .00           .000436         .001094         .000537         .001388         .00           .000441         .001094         .000547         .001342         .00           .000441         .001094         .000543         .001354         .00           .000441         .001102         .000544	621       .001529         622       .001533         623       .001537         624       .001541	.000721	
$\begin{array}{c ccccccccccccccccccccccccccccccccccc$	622         .001533           623         .001537           624         .001541		
.000423         .001049         .000523         .001293         .00           .000424         .001052         .000524         .001296         .00           .000425         .001060         .000526         .001304         .00           .000426         .001064         .000527         .001308         .00           .000430         .001068         .000531         .001312         .00           .000431         .001071         .000531         .001316         .00           .000433         .001075         .000532         .001312         .00           .000433         .001079         .000533         .001327         .00           .000434         .001087         .000535         .001331         .00           .000435         .001087         .000536         .001335         .00           .000437         .00194         .000537         .001338         .00           .000437         .00194         .000537         .001338         .00           .000443         .00109         .000540         .001344         .00           .000444         .00109         .000541         .001354         .00           .000445         .001117         .000545	623 .001537 624 .001541	000722	.001773
.000424         .001052         .000524         .001296         .00           .000425         .001056         .000525         .001300         .00           .000426         .001060         .000527         .001308         .00           .000430         .001064         .000527         .001308         .00           .000431         .001075         .000531         .001316         .00           .000432         .001075         .000532         .001323         .00           .000433         .001079         .000533         .001323         .00           .000434         .001083         .000535         .001311         .00           .000435         .001091         .000536         .001323         .00           .000436         .001091         .000537         .00138         .00           .000440         .00109         .000541         .001346         .00           .000441         .001102         .000541         .001350         .00           .000442         .001106         .000542         .001354         .00           .000443         .001110         .000545         .001354         .00           .000444         .001121         .000551	624 .001541		.001777
.000425         .001056         .000525         .001300         .00           .000426         .001060         .000526         .001304         .00           .000437         .001064         .000527         .001308         .00           .000430         .001068         .000530         .001312         .00           .000431         .001071         .000532         .001316         .00           .000432         .001075         .000532         .001323         .00           .000433         .001083         .000534         .001323         .00           .000434         .001083         .000535         .001331         .00           .000435         .001091         .000536         .001335         .00           .000436         .001094         .000537         .001342         .00           .000440         .00109         .000541         .001354         .00           .000441         .001106         .000542         .001354         .00           .000443         .001110         .000544         .001354         .00           .000444         .001122         .000551         .001377         .00           .000445         .001136         .000552		.000723	.001781
$\begin{array}{c ccccccccccccccccccccccccccccccccccc$		.000724	.001785
$\begin{array}{c ccccccccccccccccccccccccccccccccccc$	625 .001544	.000725	.001789
$\begin{array}{c ccccccccccccccccccccccccccccccccccc$	626 .001548	.000726	.001792
$\begin{array}{c ccccccccccccccccccccccccccccccccccc$	627 .001552	.000727	.001796
$\begin{array}{c ccccccccccccccccccccccccccccccccccc$		.000730	.001800
$\begin{array}{c ccccccccccccccccccccccccccccccccccc$			
$\begin{array}{c ccccccccccccccccccccccccccccccccccc$		.000731	.001804
$\begin{array}{c ccccccccccccccccccccccccccccccccccc$		.000732	.001808
$\begin{array}{c ccccccccccccccccccccccccccccccccccc$		.000733	.001811
$\begin{array}{c ccccccccccccccccccccccccccccccccccc$		.000734	.001815
$\begin{array}{c ccccccccccccccccccccccccccccccccccc$	635 .001575	.000735	.001819
$\begin{array}{c ccccccccccccccccccccccccccccccccccc$	636 .001579	.000736	.001823
$\begin{array}{c ccccccccccccccccccccccccccccccccccc$	637 .001583	.000737	.001827
$\begin{array}{c ccccccccccccccccccccccccccccccccccc$		.000740	.001831
$\begin{array}{c ccccccccccccccccccccccccccccccccccc$			
$\begin{array}{c ccccccccccccccccccccccccccccccccccc$		.000741	.001834
$\begin{array}{c ccccccccccccccccccccccccccccccccccc$		.000742	.001838
$\begin{array}{c ccccccccccccccccccccccccccccccccccc$		.000743	.001842
$\begin{array}{c ccccccccccccccccccccccccccccccccccc$		.000744	.001846
$\begin{array}{c ccccccccccccccccccccccccccccccccccc$		.000745	.001850
$\begin{array}{c ccccccccccccccccccccccccccccccccccc$	646 .001609	.000746	.001853
$\begin{array}{c ccccccccccccccccccccccccccccccccccc$	647 .001613	.000747	.001857
$\begin{array}{c ccccccccccccccccccccccccccccccccccc$	650 .001617	.000750	.001861
$\begin{array}{c ccccccccccccccccccccccccccccccccccc$		.000751	.001865
$\begin{array}{c ccccccccccccccccccccccccccccccccccc$		.000752	.001869
$\begin{array}{c ccccccccccccccccccccccccccccccccccc$			.001883
$\begin{array}{c ccccccccccccccccccccccccccccccccccc$		.000753	
$\begin{array}{c ccccccccccccccccccccccccccccccccccc$		.000754	.001876
.000457         .001155         .000557         .001399         .00           .000460         .001159         .000560         .001403         .00           .000461         .001163         .000561         .001407         .00           .000462         .001167         .000562         .001411         .00           .000463         .001171         .000563         .001415         .00           .000464         .001174         .000564         .001419         .00		.000755	.001880
.000460         .001159         .000560         .001403         .000           .000461         .001163         .000561         .001407         .00           .000462         .001167         .000562         .001411         .00           .000463         .001171         .000563         .001415         .00           .000464         .001174         .000564         .001419         .00		.000756	.001884
.000461         .001163         .000561         .001407         .00           .000462         .001167         .000562         .001411         .00           .000463         .001171         .000563         .001415         .00           .000464         .001174         .000564         .001419         .00	657 .001644	.000757	.001888
.000461         .001163         .000561         .001407         .00           .000462         .001167         .000562         .001411         .00           .000463         .001171         .000563         .001415         .00           .000464         .001174         .000564         .001419         .00	660 .001647	.000760	.001892
.000462         .001167         .000562         .001411         .00           .000463         .001171         .000563         .001415         .00           .000464         .001174         .000564         .001419         .00	661 .001651	.000761	.001895
.000463 .001171 .000563 .001415 .00 .000464 .001174 .000564 .001419 .00		.000762	.001899
.000464 .001174 .000564 .001419 .00		.000763	.001903
		.000764	.001903
000465 001179 000565 001499 00	665 .001667		
	1000 1001001	.000765	.001911
		.000766	.001914
	666 .001670	,000767	.001918
.000470 .001190 .000570 .001434 .00	666 .001670 667 .001674	.000770	.001922
.000471 .001194 .000571 .001438 .00	666 .001670	.000771	.001926
	666 .001670 667 .001674	.000772	,001930
	666 .001670 667 .001674 670 .001678	.000773	.001934
	0666 .001670 0667 .001674 0670 .001678 0671 .001682 0672 .001686	.000774	.001937
	0666 .001670 0667 .001674 0670 .001678 0671 .001682 0672 .001686 0673 .001689	.000775	.001941
	0666       .001670         0667       .001674         0670       .001678         0671       .001682         0672       .001686         0673       .001689         0674       .001693		
	0666       .001670         0667       .001674         0670       .001678         0671       .001682         0672       .001686         0673       .001689         0674       .001693         0675       .001697		
.000477 .001216 .000577 .001461 .00	6666         .001670           667         .001674           6670         .001678           6671         .001682           6672         .001686           6673         .001689           6674         .001693           6675         .001697           6676         .001701	.000776	.001945
	0666       .001670         0667       .001674         0670       .001678         0671       .001682         0672       .001686         0673       .001689         0674       .001693         0675       .001697		.001945

# OCTAL-DECIMAL FRACTION CONVERSION TABLE

OCTAL	DEC.	OCTAL	DEC.	OCTAL	DEC.	OCTAL	DEC.
.000	.000000	. 100	. 125000	. 200	. 250000	. 300	. 375000
.001	.001953	. 101	. 126953	. 201	. 251953	.301	. 376953
.002	.003906	. 102	. 128906	. 202	. 253906	. 302	.378906
.003	.005859	. 103	. 130859	. 203	. 255859	. 303	. 380859
.004	.007812	. 104	. 132812	. 204	.257812	. 304	. 382812
.005	.009765	. 105	. 134765	. 205	. 259765	. 305	.384765
.006	.011718	. 106	. 136718	. 206	.261718	. 306	.386718
.007	.013671	. 107	. 138671	. 207	. 263671	.307	.388671
.010	.015625	. 110	. 140625	.210	. 265625	.310	. 390625
.010	.017578	.111	. 142578	.210	. 267578	.310	. 392578
			. 142578				
.012	.019531	.112	• • • •	.212	. 269531	.312	.394531
.013	.021484	.113	. 146484	.213	. 271484	.313	. 396484
.014	.023437	.114	.148437	.214	. 273437	.314	. 398437
.015	.025390	. 115	. 150390	.215	. 275390	.315	. 400390
.016	.027343	. 116	.152343	. 216	.277343	. 316	.402343
.017	.029296	.117	.154296	.217	. 279296	. 317	.404296
.020	.031250	. 120	.156250	. 220	.281250	. 320	.406250
.021	.033203	. 121	.158203	. 221	. 283203	. 321	.408203
.022	.035156	. 122	.160156	. 222	.285156	. 322	.410156
. 023	.037109	. 123	. 162109	. 223	.287109	. 323	. 412109
.024	.039062	. 124	. 164062	. 224	. 289062	. 324	. 414062
.025	.041015	. 125	. 166015	. 225	. 291015	. 325	.416015
.026	.042968	. 126	. 167968	. 226	.292968	.326	.417968
.027	.044921	. 127	. 169921	. 220	.294921	.327	.419921
					-		
.030	.046875	. 130	. 171875	. 230	. 296875	. 330	. 421875
.031	.048828	. 131	. 173828	. 231	.298828	. 331	.423828
.032	.050781	. 132	. 175781	. 232	.300781	. 332	.425781
.033	.052734	. 133	.177734	. 233	. 302734	. 333	. 427734
.034	.054687	. 134	.179687	. 234	.304687	. 334	.429687
.035	.056640	. 135	.181640	. 235	.306640	. 335	.431640
.036	.058593	. 136	. 183593	. 236	.308593	. 336	.433593
.037	.060546	. 137	.185546	. 237	.310546	. 337	.435546
.040	.062500	. 140	. 187500	. 240	.312500	. 340	. 437500
.041	.064453	. 141	. 189453	.241	. 314453	.341	.439453
.042	.066406	. 142	. 191406	.242	. 316406	.342	.441406
.043	.068359	.143	. 193359	. 243	. 318359	.343	.443359
.044	.070312	. 144	. 195312	.244	.320312	.344	.445312
.045	.072265	. 145	. 197265	. 244	. 322265	.345	.447265
-		1		1		1	
.046	.074218	. 146	. 199218	.246	.324218	. 346	. 449218
.047	.076171	. 147	.201171	. 247	.326171	.347	.451171
.050	.078125	. 150	.203125	. 250	. 328125	. 350	.453125
.051	.080078	. 151	.205078	. 251	.330078	. 351	.455078
.052	.082031	. 152	.207031	. 252	.332031	. 352	.457031
.053	.083984	. 153	. 208984	. 253	.333984	. 353	.458984
.054	.085937	. 154	.210937	. 254	. 335937	. 354	.460937
.055	.087890	. 155	.212890	. 255	.337890	. 355	.462890
.056	.089843	. 156	.214843	. 256	. 339843	. 356	.464843
.057	.091796	. 157	.216796	. 257	.341796	. 357	.466796
.060	. 093750	. 160	.218750	. 260	.343750	. 360	.468750
.061	.095703	. 161	. 220703	. 261	.345703	.361	.400703
.062	.097656	. 162	. 222656	. 261	.347656	. 362	.472656
	.099609	. 163	. 222656				.47265
.063	.101562			. 263	. 349609	. 363	
.064	. 103515	.164	. 226562	. 264	.351562	.364	. 476562
.065		. 165	. 228515	.265	.353515	. 365	.47851
.066	. 105468	.166	.230468	. 266	.355468	. 366	.480468
.067	.107421	. 167	. 232421	. 267	.357421	. 367	. 482421
.070	.109375	. 170	. 234375	. 270	.359375	. 370	.48437
.071	. 111328	. 171	.236328	.271	.361328	.371	.486328
.072	. 113281	. 172	. 238281	. 272	.363281	. 372	.488281
.073	115234	. 173	.240234	. 273	. 365234	. 373	.490234
.074	117187	. 174	.242187	. 274	.367187	. 374	. 49218
.075	. 119140	. 175	244140	.275	.369140	.375	.494140
.076	. 121093	. 176	.246093	.276	. 371093	.376	.496093
.077	. 123046	. 177	. 248046	.210	. 373046	.377	.498046
			+ -	, , , , , , , , , , , , , , , , , , , ,			•

#### 160.007

#### A. IDENTIFICATION

TITLE: Business Calculations Komplete IDENTIFICATION: BCK CATEGORY: Decimal Computation PROGRAMMER: H. Theiste DATE: March, 1961

#### B. PURPOSE

BCK refers to a technique of representing decimal numbers in the 160 Computer to combine the advantages of decimal arithmetic with the binary nature of the 160 Computer.

C. USAGE

Each word of data in BCK is the binary representation of three consecutive digits of a decimal number. By combining 2, 3, or 4 consecutive BCK data words we can obtain numbers of 6, 9, or 12 decimal digits with the low order BCK word in the lowest addressed location and higher order BCK words in higher addressed locations. Examples of the BCK representation of some decimal numbers are illustrated below (assume storage beginning at location 1000).

Decimal Number	BCK		
	Location	Contents	
654	1000	1216	
654,321	1000 1001	$\begin{array}{c} 0501\\ 1216\end{array}$	
12, 345, 678, 901	1000 1001 1002 1003	1605 1246 0531 0014	

The BCK range for one address in octal notation is 000 - 1747.

Negative numbers in BCK are expressed in tens' complement form. The ten's complement is obtained by subtracting the number from the next higher power of 10, e.g., 1,000 for a 3-digit number, 1,000,000 for a 6-digit number, etc. The three numbers in the previous example would be represented negatively as follows:

Decimal Number		BCK
	Location	Contents
-654 (346)	1000	0532
-654,321 (345,679)	1000 1001	1247 0531
-12, 345, 678, 901 (987, 654, 321, 099)	1000 1001 1002 1003	0143 0501 1216 1733

This notation implies that the range of the most significant word,  $W_{H}$ , of a number in BCK is  $-(500)_{10} < W_{H} < (500)_{10}$ . That is, if the most significant word of a BCK number is  $(500)_{10} = (0764)_8$  or greater, the BCK arithmetic routines will treat the number as a negative number.

1. Principle of Operation - BCK consists of a control routine and a number of arithmetic and logical subroutines. Through the use of the control routine, it is possible to link together a number of BCK subroutines without the necessity of generating a subroutine linkage in the main program each time a routine is used. If desired, basic 160 Computer coding may be used at any time.

The BCK subroutines are designed to operate on up to six specification parameters which will be called P, A, B, C, D, E in the following discussion.

2. Control Routine - The control routine provides the means of tying BCK subroutines together and performs the function of getting the parameters from memory to a standard location for use by the subroutines.

The two entrances to the control routine are DO and INTERP. The DO entrance causes the specified BCK subroutine to be executed once with control to be returned to 160 coding on completion. The INTERP entrance causes the control routine to continue to interpret calling sequences until the subroutine BASIC is called for.

A calling sequence consists of the address of a subroutine followed by the parameters required by the subroutine.

Examples -

To perform a multiply operation and return to basic 160 Computer coding a DO entrance is used. It is necessary that on entrance to the control routine, the A register of the 160 contains the address of the location which specifies the address of the subroutine to be executed. The parameters for the subroutine are in successive locations after the location specifying the address of the subroutine. The following coding (expressed in Assembly Language) will do the job.

Location	Ор	Address Additive
L1	LDF	02
L2	JPI	DO
L3		NEXT
NEXT		MPY
		0404
		FACTOR
		P2
		RES
L4	$\mathbf{JFI}$	01
		LOOP

#### BCK - 3

In the INTERP mode, the subroutine calling sequences are listed sequentially. Thus, if it is required to add the 6-digit numbers A and B, store the result at C, multiply by the 9-digit number D and return to basic 160 coding, the following sequence is used (expressed in Assembly Language).

Location	Ор	Address	Additive
L1 L2 L3 CODE	LDF JPI	02 INTERP CODE ADD 6 A B C MPY 0203 C D E BASIC	
L4 (etc.)			

#### 3. BCK Subroutines

(a) ADDITION

Calling Seque	ence
	ADDX
	Α
	в
	С

Description - The X in the name of the subroutine may be 3, 6, 9 or 12 to specify operation on 3, 6, 9 or 12 decimal digit numbers expressed as 1, 2, 3 or 4 BCK words. Operation is to add the BCK number starting at location A to the BCK number starting at location B and store the sum starting at location C. (b) SUBTRACTION

Calling Sequence SUBX A B C

Description - Subtract the BCK number starting at location B from the BCK number starting at location A and place the difference starting at location C.

The X in the name of the subroutine may be 3, 6, 9 or 12 as in the ADDX subroutine.

(c) MULTIPLICATION

Calling Sequence MPY P A B C

Description - Multiply the BCK number starting at location A by the BCK number starting at location B and store the product starting at location C.

The parameter P is coded as a four-digit octal number where the digits are WXYZ with the following interpretation.

- WX indicates the number of BCK words required to represent the number at A. X must be at least 1 and no more than 4.
- YX indicates the number of BCK words required to express the number at B. Z must be at least 1 and no more than 4.

The product stored starting at C will occupy WX + YZ BCK words. The multiplication takes place as if the numbers were whole numbers. The location of any assumed decimal point in the product follows the normal rules of decimal arithmetic.

(d) DIVISION

Calling Sequence

Description - Divide the BCK number starting at location A by the BCK number at location B. Store the quotient starting at location C.

The parameter P is coded as a four-digit octal number where the digits are WXYZ with the following interpretation.

- WX indicates the number of BCK words required to represent the number at A. WX must be at least 2 and no greater than 10 (decimal 8).
- YZ indicates the number of BCK words required to express the divisor at location B. YZ must be at least 1 and no more than 4.

The division follows the rules of decimal arithmetic and the quotient stored at C will consist of WX - YZ BCK words. The remainder from the division, if desired, may be found starting at location REM and consists of WX BCK words.

(e) COMPARISON

Calling Sequence

COMPAR P A B C D E

Description - The quantity starting at location A is compared with the quantity starting at location B. As a result of the comparison, a transfer of control will take place as follows:

If A is greater than B, the next instruction will be obtained from location C. If A is equal to B, the next instruction will be obtained from location D. If A is less than B, the next instruction will be obtained from location E.

The parameter P is coded as a four-digit octal number where the digits are WXYZ with the following interpretation.

- XYZ indicates in octal the number of words to be compared in A and B.
- W=O indicates that the numbers being compared are in BCK notation and that an algebraic comparison is to be made.
- W=4 indicates that the numbers being compared are in input/output form and have the high order digits first. This is a magnitude comparison only.
- (f) DATA MOVING

Calling Sequence MOVE P A B Description - BCK information will be moved from the area starting at location A to the area starting at location B.

The number of words to be moved and the operation are controlled by the parameter P, coded as a four-digit octal word. The octal digits are WXYZ with the following interpretation.

- XYZ indicates the number of words to be moved. XYZ is in octal notation.
- W=0 indicates words are selected from A, A + 1, A + 2, etc., and are stored at B, B + 1, B + 2, etc.
- W=4 indicates words are selected from A, A 1, A 2, etc., and are stored at B, B - 1, B - 2, etc.
- (g) UNCONDITIONAL TRANSFER

Calling Sequence GOTO A

Description - The next instruction to be executed will be obtained from location A.

(h) RETURN TO BASIC COMPUTER CODING

Calling Sequence BASIC

Description - The next instruction to be executed will be in basic 160 Computer code and is in the next location.

(i) CODE CONVERSION

Calling Sequence RECODE P A B Description - Change the coding of information starting at location B by a table lookup and simple substitution using the table starting at A.

The operation of the process is controlled by the parameter P which is coded as four octal digits WXYZ. The interpretation of the parameter is as follows:

- XYZ is the count of the number of words to be converted expressed in octal.
- W=0 indicates that the six-bit information is stored one character per word in the lower six bits of a word.
- W=4 indicates that the information is stored in the form of two sixbit characters per word.

## (j) DECIMAL TO BCK CONVERSION

Calling Sequence

Description - Convert the decimal information starting with the higher order digit in location A and lower order digits in higher storage locations to BCK form and store in memory starting at location B.

Operation of the process is controlled by the parameter P which is coded as WXYZ. WXYZ is interpreted as an octal number which specifies the total number of decimal digits to be converted.

The number of BCK words generated as a result of the conversion will be A/3 or A/3 + 1, whichever is required to provide sufficient storage.

If there is not an even multiple of 3 decimal digits available for recoding, high order zeros will be assumed.

#### (k) BCK TO DECIMAL CONVERSION

Calling Sequence

Description - Convert the BCK information starting at location A to decimal information and store the result starting at location B. B specifies the location of the high order digits of the converted result with lower order digits placed in successively higher storage locations.

Operation of the routine is controlled by the parameter P which is coded as WXYZ. WXYZ is an octal number which specifies the total number of BCK words to be converted.

The number of decimal digits generated as a result of the conversion will be A x 3.

- 4. Space required: (1046)<sub>8</sub> = (550)<sub>10</sub> locations. In addition, locations 0040-0067 are used by the routine. Each subroutine is an entity in itself so only as much of the package as is needed must be loaded into memory. Only locations 0057, 0066, and 0067 need be kept permanently.
- 9. Input: Three tapes are available for loading BCK into memory.
  - (a) Bioctal tape which includes RS-22. This tape is loaded beginning at 6332 and ends at 0067.

- (b) Bi-octal tape of BCK only. Beginning location is 6731, ending location is 0067.
- (c) OSAP symbolic tape for assembly. Must be preceded by an ORG instruction.

•

**10.** BCK Subroutines

-

			•
Name of	Starting Loca		Execution
Subroutine	6332	6731	Time
ADD 3	6366	6765	.27 ms
ADD 6	6365	6764	.4854 ms
ADD 9	6364	6763	.6979 ms
ADD 12	6363	6762	.90-1.03ms
SUB 3	6421	7020	.26 ms
SUB 6	6420	7017	.4554 ms
SUB 9	6417	7016	.6579 ms
SUB 12	6416	7015	.85-1.03ms
МРҮ	6740	7337	8-36 ms Variable
COMPAR	6622	7221	.32 ms
MOVE	6713	7312	Inc=6.4(12+21W)ms Dec=6.4(15+21W)ms
GOTO	6704	7303	44.8 us
BASIC	6710	7307	38.4 us
RECODE	6450	7047	Variable
BCDBCK	6521	7120	.41ms min.
BCKBCD	6561	7160	.40ms min.
DO	0066	0066	
INTERP	0067	0067	

# A. IDENTIFICATION

TITLE: Calculational Interpretive Programming System IDENTIFICATION: CALINT 3-61 CATEGORY: Floating Point Decimal Computation PROGRAMMER: J. A. Pederson DATE: March, 1961

# B. PURPOSE

CALINT is an interpretive programming system for the 160 Computer. It is particularly suitable for calculations involving formula evaluation and parameter studies. CALINT performs arithmetic in floating point decimal format. Thus, in programming it is only necessary to specify the decimal point in any convenient form and the system will take care of positioning throughout operation.

Input of the program and data is either via the on-line typewriter or by punched paper tape prepared off-line on a Flexowriter. Output is to the typewriter or on paper tape for listing on a Flexowriter.

# C. USAGE

1. Theory of Operation - CALINT instructions consist of the basic arithmetic operations, decision operations and single valued higher function such as sine, cosine, square root, etc.

The result of most operations usually goes to the CALINT accumulator. Hence, instructions are considered to be in the form

## A = B opn C

where A is the CALINT accumulator, B is the first operand, C the second operand and opn the operation to be performed.

Operation Codes - The instructions available in CALINT are listed below.
 Detailed descriptions of the individual instructions are given in a later paragraph.

Instruction	Code	General Form	Operation
add	+ (, )	A = B + C	$B + C \longrightarrow A$
subtract	-	A = B - C	$B - C \rightarrow A$
multiply	×	$A = B \times C$	$B  C \longrightarrow A$
divide	1	A = B / C	$B \div C \longrightarrow A$
transfer positive	pg	pg C	if A $\geq$ 0, go to C
transfer negative	ng	ng C	if $A < 0$ , go to $C$
transfer zero	zg	zg C	if $A = 0$ , go to C
pass	ps	ps	do nothing
subroutine entry	se	B se C	$C \rightarrow A$ , enter subroutine at $B$
square root	rt	rt C	$\sqrt{C} \rightarrow A$
sine	si	si C	$\sin C \rightarrow A$
cosine	со	co C	cos C→A
tangent	tn	tn C	$\tan C \rightarrow A$
arctangent	at	at C	atan C→A
logarithm	lg	lg C	$\log C \rightarrow A$
exponential	e	e C	$e^{C} \longrightarrow A$
subroutine return	sr	sr C	return to main program
input	in	in C	one number from input device →C
output, tab	ot	ot C	one number from C, followed by a tab,—⇒ output device
output, carriage return	oc	oc C	output one number from C, followed by CR, →> output device

Instruction	Code	General Form	Operation
unconditional transfer	go	go C	unconditional transfer to C
data transfer	р	Bp C	B→C
clear C	Z	z C	zero's→C
execute machine code	mc	mc C	next instruct in machine code
set index register	sn	sn C	set index register n to C
test index register	nt	nt C	index register n increased by 1 ≤ C execute next instruction; > C execute second following instruction.
halt	h	h	stop, type address of halt instruction

3. Storage Allocations - Three areas are provided in storage for CALINT. These are for instructions, constants and variables; and are referenced i, c and v, respectively. The storage reference followed by the decimal address within a particular area selects a specific location. Thus illo, c3 and v22 specify locations instruction 110, constant 3 and variable 22.

When used as operands B and C addresses usually refer to constants or variables and are flagged with c or v. If B and C do specify an instruction, they must be preceded by i.

An operand may be complemented by preceding its storage address with a minus sign. Thus -v2 causes the complement of the quantity at variable address 2 to be entered into the operation.

The accumulator address can be specified either by the notation "a", or by leaving the address blank. For example, squaring the accumulator quantity can be expressed either as a x a, or x. This is true for most instructions.

One index register is available in CALINT. The letter "n" in a storage reference specifies the use of the index quantity in the selection of the location of an operand. If the current index quantity is 5, nv12 will specify the variable address 12 + 5 or 17.

4. Coding Format - Normal input to CALINT operation is either from the on-line typewriter or from punched paper tape. The paper tape is prepared by Flexowriter, or it is the Flexcode output of the 160 from typewriter input.

LOCN	В	OPN	С	COMMENTS
4	6	2	6	

The coding follows the general form

The digits represent the maximum number of characters to be used for each code. Each code, except LOCN, is preceded by a tab. A carriage return sets up the next line of coding.

The LOCN is given in the form ixxx, where xxx is the instruction address in which the instruction is to be stored. It is sufficient to specify only the first and in succeeding instructions leave LOCN blank, except for a tab, in which case the next instruction location is selected. The tab sets up the B operand.

B is the first operand reference. Instructions not using B ignore this code.

The OPN code is a one or two character mnemonic code. See the list in section 2. The code must be immediately followed by a tab or carriage return. A space will cause an error in translation.

C is the second operand reference. Similar to B, it may take the form ixxx, vxxx, cxxx or nothing. The implication is that the location may be preceded by either or both - and n, if the operation requires these codes. Spaces within a code are ignored, thus C1 = C 1 = C001 = C01.

The comments are used to annotate the program and are ignored on input to the computer. If the comments are extended beyond one line of coding, pass instructions (ps) must be used to cause the computer to ignore the operation portion of the next line.

All instructions are written in the lower case mode of the typewriter or Flexowriter. Since + is upper case on some Flexowriters, the lower case for this key ,(comma) is the proper code for addition.

If an error in coding is made, the code pair, x carriage return, causes the line to be deleted. Two cautions are advised with this regard. First, if multiplication (x) is specified with a blank C address the x must be followed by a tab. Second the comments line must not end with an x code.

CALINT routines are terminated by coding a carriage return, semicolon and a carriage return.

5. Number Format - Numbers are written in the general form

sign value exponent The sign may be +, - or blank (positive).

#### CALINT -5

The value consists of significant numbers with any number of leading or trailing zeros. A decimal point must be some where in the number.

The exponent is the power of the base 10, the quantity when multiplied times the value yields the true value of the expression. The exponent is expressed as the letter e, with the sign of the exponent (+, -, or blank) and up to three decimal digits as the exponent value. If the number can be conveniently expressed without exponent, the exponent does not need to be written.

The following numbers are examples of proper expression for CALINT input 1., +1.00234e-896, -3.14, .000000000034, 7840000000000. The number zero must be written 0.0.

Numbers in CALINT output appear in the form:

decimal point, value, exponent

An example of which is

.359674421 e 005

## 6. Detailed Operation Description

a. ADDITION

General Form:	А	=	в	+	С
Examples:		vl		÷	v2
				+	v2
		v2		+	
				+	
		nvl		+	v2
		-nvl		+	v2
		-nvl		+	-v2
		vl		+	-v2
		nvl		+	nv2
		а		+	v2
		v2		+	а
		а		+	а

#### Description

Form in the accumulator the sum of the two specified operands. The result is a normalized floating point number. If either operand is the

accumulator, the initial contents of the accumulator, apply as either or both operands. A test is made to see if one of the operands is zero. In this case, the addition is suppressed to avoid the loss of significance in the floating point addition operation. If the result of the addition is a zero, normalization is suppressed and the result will contain zero with the exponent of the operand with the greater exponent.

b. SUBTRACTION

General Form:	A = B - C
Examples:	(see addition)
Description:	

Form in the accumulator the result of the second operand subtracted from first operand. The remarks on addition apply to subtraction.

c. MULTIPLICATION

General Form:	$A = B \times C$
Examples:	(see addition)
Description:	

Form in the accumulator the algebraic product of the two floating point operands. The product is normalized and rounded to nine decimal digits.

d. DIVISION

General Form:	A = B / C
Examples:	(see addition)
Description:	

Form the result from dividing the first floating point operand by the second floating point operand. This quotient is normalized, rounded to nine decimal digits and placed in the accumulator register. Note that the forms a / vl and vl / a are available, thus it is possible to divide the contents of storage by the contents of the accumulator.

e. TRANSFER ON POSITIVE

General Form:	pg	С
Example:	pg	i219
Description:		
If the number contai	ned in	the accumulator is positive,

obtain the next instruction from the instruction location specified by the C address. If the number contained in the accumulator is negative, obtain the next instruction from the next sequential instruction location.

# f. TRANSFER ON NEGATIVE

General Form: ng C Example: ng i238

Description:

If the number contained in the accumulator is negative, obtain the next instruction from the instruction location specified by the C address. If the number contained in the accumulator is positive, obtain the next instruction from the next sequential instruction location.

# g. TRANSFER ON ZERO

General Form:	zg	С
Example:	zg	i198
Description		

Description:

If the number contained in the accumulator is zero, obtain the next instruction from the instruction location specified by the C address. If the number contained in the accumulator does not equal to zero, obtain the next instruction from the next sequential instruction location.

h. PASS OR DO NOTHING

General Form:psExample:c12psv39Description:Execute the next sequential instruction.The B and C address of the instruction are ignored.

# i. SUBROUTINE ENTRY

General Form:	В	se	С
Example:	i101	$\mathbf{se}$	v3
	104	se	
	105	$\mathbf{se}$	-nv6

The operand specified by the C address (or the accumulator if no C address value is given) is placed in the accumulator and a transfer is made to the instruction at the instruction location specified by B. In making the transfer, the current specification of the next instruction is saved as well as the contents of the index register n. The current contents of index register are unchanged and may be used by the subroutine. The saved contents of n and the location of the next instruction will be restored by the subroutine return instruction. Thus, the subroutine may change the contents of n.

j. SQUARE ROOT

General Form:	rt	С
Examples:	rt	nv45
	rt	-v32
	rt	
	rt	-

#### Description:

Obtain the square root of the floating point number specified by the C operand. If a negative number is used as the operand, a halt will occur. Accuracy is to within 2 in the ninth significant digit.

k. SINE

General Form: si C

Description:

Obtain the sine of the number specified by the C operand. The value of C must be express in radians.

1. CONSINE

General Form: co C

Description:

Obtain the cosine of the number specified by the C operand. The value of C must be expressed in radians.

m. TANGENT General Form: tn C

Obtain the tangent of the number specified by the C operand. The value of C must be express in radians.

n. ARCTANGENT

General Form: at C Description: Obtain the arctangent of the number specified by the C operand.

- NATURAL LOGARITHM
   General Form: lg C
   Description:
   Obtain the logarithm of the number specified in location C.
- p. EXPONENTIAL

General Form: e C Description: Raise the value e  $(2.7 \cdot \cdot \cdot)$  to the power given by the value of the C operand.

q. SUBROUTINE RETURN

General Form: sr

Description:

Exit from a subroutine. The values of the next instructions and the index register saved by the subroutine entry are restored. The next instruction executed is immediately following the instruction which caused entry into the current subroutine.

r. INPUT

General Form:	in	С
Examples:	in	а
	in	
	in	nv39
	in	c21

Read one number in from the selected input device and store it in the specified C address. If no C address is given, input will be to the accumulator. The input number must be terminated by a carriage return.

#### s. OUTPUT FOLLOWED BY TAB

General Form:	ot	С
Examples:	ot	v46
	ot	а
	ot	
	ot	nv54

Description:

Output one number from the C location on the selected output device. The number is followed by a tab code so the next outputted information will fall in a column to the right of the current number.

t. OUTPUT FOLLOWED BY A CARRIAGE RETURN

С

General Form: oc

Description:

Output one number from the location specified by C on the selected output device. The number is followed by a carriage return code, so it will be the rightmost number on the current line.

## u. UNCONDITIONAL TRANSFER OR GO

General Form:	go	С
Example:	go	i89
Description:		

Obtain the next instruction from the location specified by the C address.

## v. DATA TRANSFER OR PUT

General Form:	В	р	С
Examples:	-v1	р	vl
	-a	р	v35
	-	р	
	nv56	р	nv78
	-nv34	ŀр	nv65
	v67	р	c63

## CALINT -11

Take the number specified by the B address and place in the location specified by the C address. If a minus sign is used in the B specification, the negative of the number from B will be placed in C. Both B and C may be the accumulator.

w. SET ZERO

General Form:	z	С
Examples:	z	v3
	Z	nv56
	z	

## Description:

Replace the previous contents of the C address with the number zero. The C address may be any of the storage locations of CALINT or the accumulator.

x. MACHINE CODE

General Form:	mc	С
Example:	mc	68

Description:

The next instruction to be executed will be from the 160 computer location C and will be 160 machine code. This instruction is used to obtain operations which are not supplied in the CALINT instruction code. It is recommended that a listing of the current version of CALINT be used in deciding which locations are available as the C address. On performing a jump to RNI in machine code, the next instruction after the machine code exit instruction will be executed in CALINT. (The location of RNI in the 3-61 version of CALINT is 1220.)

y. SET INDEX

General Form:	sn	С
Example:	sn	5
	sn	0

# Description:

Replace the contents of the index register with the numerical value C given in this instruction.

z. INDEX TEST AND INCREMENT

General Form:	nt	С
Example:	nt	15
Description:		

The index register is incremented by one and then the result is compared with the value C given in the nt instruction. If the current value of the index register is less than or equal to the value C, the next sequential instruction will be executed. If the value of the index register is greater than the value C, the second instruction following the nt instruction will be executed.

7. Operating Instructions (3-61 version) - CALINT 3-61 tapes include the RS 022 service routine and thus must be loaded starting at 7400.

The memory allocation is such that constants are available from C1 to C127, variables from V1 to V127, and instructions from i0 to i305. The instruction range i0 to i209 may be used without destroying the RS 022 service routine.

If this storage allocation is not satisfactory, it may be changed by changing the contents of locations 23, 24, and 25 which define the beginning of each of the mentioned storage areas.

Presently the area of storage from 4633 and up to 7776 is allocated for instructions, constants, and variables. A suggested assignment which will give 600 instructions, 50 constants and 50 variables is:

location	specifies	current	suggested
0023	instructions	6633	5500
0024	constants	4633	5150
0025	variables	5633	4640

It should be noted that each instruction requires two 160 locations while each constant or variable requires four 160 locations.

- 1. TO LOAD CALINT MASTER TAPE
  - a. Clear 160 memory by the following steps.

- 1) Place enter Sweep switch in SWEEP
- 2) Run.
- 3) Depress clear button on right side of Z register.
- 4) Return all switches to neutral position.
- 5) Depress Clear switch.
- b. Load master program tape by the following steps.
  - 1) Turn on reader, turn off punch, place CALINT master tape in reader with seventh level toward the operator.
  - 2) Depress Load-Clear switch to CLEAR, then place it in LOAD position.
  - 3) Set P = 7400.
  - 4) Run. The paper tape will pass through the reader and stop with P = 4400
    - A = 4400
    - Z = 0000
- 2. TO LOAD PROGRAMS AND CONSTANTS TO BE EXECUTED BY CALINT
  - a. To load a program prepared on Flexowriter, or by the duplicate mode.
    - 1) Turn on reader, place program tape on reader with seventh level toward the operator.
    - 2) Depress the Load-Clear switch to CLEAR.
    - 3) Set P = 0001.
    - 4) Run. Program and data will be converted to internal form and stored in the CALINT storage. The tape will stop on reaching a semicolon followed by a carriage return as specified in the program preparation section.
  - b. To load a program and constants from the on-line typewriter.
    - 1) Turn on typewriter and place typewriter in computer control.
    - 2) Depress the Load-Clear switch on the 160 to CLEAR.
    - 3) Set P = 0002.
    - 4) Run. Type in program and data according to program preparation specifications.
  - c. To load a program and constants from the on-line typewriter and obtain a punched paper tape copy of the program and constants.
    - 1) Turn on typewriter and place typewriter in computer control.

- 2) Depress the Load-Clear switch on the 160 to CLEAR.
- 3) Turn on punch.
- 4) Set P = 0003.
- 5) Run. Type in program and data according to program preparation specifications. The end of typing must be specified by typing carriage return, semicolon, carriage return.
- 6) The punch will punch out a trailer to bring the program tape out of the punch well. This tape may be used subsequently to reload the program.
- 3. TO START A PROGRAM MANUALLY
  - a. Depress the Load-Clear switch to CLEAR.
  - b. Set A = 0xxx, where xxx is the three decimal digits of the first instruction of the program. Note that only the values 0 to 7 are available at the console and thus it is not possible to manually start at an address with an 8 or 9 as one of its digits.
  - c. Run. The program then will start execution.
- 4. TO START A PROGRAM UNDER TYPEWRITER CONTROL
  - a. Depress Load-Clear switch to CLEAR position.
  - b. Turn on typewriter and place typewriter under computer control.
  - c. Set P = 0002.
  - d. Run.
  - e. Type si xxx, where xxx is the decimal address of the first instruction to be executed. Type a carriage return.
- 5. TYPEWRITER CONTROL OPERATIONS
  - a. Depress the Load-Clear switch to the CLEAR position.
  - b. Turn on typewriter and place typewriter under computer control.
  - c. Set P = 0002.
  - d. Run.
  - e. The input light will come on the typewriter control panel and the operator may type in data and request various services. The services available are:
    - 1) Start a program as in section 4.
    - 2) Type in instructions according to input format.

- 3) Type in constants and variables according to the input format.
- 4) Start a program and trace the operation of all instructions.
- 5) Examine the contents of any variable or constant location (PEEK).
- 6) If program stopped due to a halt instruction, resume operation.
- f. The typewriter control functions may be executed any time a start has been made as given above, or any time that a halt instruction has been executed and the address of the halt is typed out. After the halt, the input light will come on indicating a request for more control operations.

The typewriter control operations are selected by typing the one or two characters on a line after the conditions mentioned above (f) occur. The characters with their meaning are as follows:

- i INSTRUCTION. The character i specifies an instruction. It must be followed by the address where the instruction is to be stored, then a tab, and then the instruction according to the input format specifications.
- v VARIABLE. The character v indicates what follows is a number to be stored in the variable storage area of the CALINT memory.
- c CONSTANT. The character c indicates what follows is a number to be stored in the constant storage are of CALINT memory.
- siXXX START followed by a carriage return. Start operation of the program at address xxx.
- tiXXX TRACE followed by a carriage return. Start operation of the program at location XXXX and trace the operation of each instruction.
- ri RESUME OPERATION followed by a carriage return. After a HALT typeout, the computer resumes operation at the next sequential CALINT instruction.

pcXXX PEEK - followed by a carriage return. Typeout the number pvXXX in constant or variable location xxx.

## 6. TO STOP A PROGRAM

a. If there is no output, move the Run-Step switch to NEUTRAL and then restart, or examine contents under typewriter control. All routines in CALINT are self restoring and no damage will be done to the control program.

- b. If output is taking place on the typewriter, move the typewriter control lever to NEUTRAL. The computer will complete the present output and stop with a "sel" status. Do step a.
- c. If the program is requesting input from the typewriter, do step a.
- 7. TO TRACE A PROGRAM
  - a. Under typewriter control, initiate the trace by typing tixxx. This will start the program under Trace control.
  - b. On initiation of each instruction, the typewriter will type out the contents of the accumulator, or the results of the last instruction. It will then do two carriage returns and type out the address of the instruction about to be initiated as bpXXX.
  - c. If it is an input instruction, the typewriter will type the address of the input instruction and then request the input. The operator should provide the input. The contents of the accumulator will then be typed out.
  - d. On an output instruction, the first number typed after the address is the output word and the second number is the contents of the accumulator.
  - e. To stop the trace, stop the program as in section 6 above and then start under typewriter control and type siXXX. The start command will reset the Trace operation.
- 8. Sample Program A short example of a CALINT routine involving the use of indexed constants is presented below.
  - Problem: Evaluate a polynomial where coefficients  $A_0$ ,  $A_1$ ,  $A_2$ ,  $A_3$  and  $A_4$  are in c10, c11, c12, c13 and c14 and a table of variables  $X^{0}$ ,  $X^{1}$ ,  $X^{2}$ ,  $X^{3}$  and  $X^{4}$  is in v6, v7, v8, v9 and v10.

Method: The problem is essentially performed:

c (10 + 0) xv (6 + 0) + c (10 + 1) xv (6 + 1) + ... + c (10 + 4) xv (6 + 4) =  $a_0 + a_1 X^1 + ... + a_4 X^4$ 

#### CALINT -17

Coding:

LOCN	В	OPN	С	COMMENTS
i1		sn	0.	set index register to 0
		z	c1	form sum in c1 set 0
:	nc10	x	nv6	A <sub>k</sub> X <sup>k</sup>
		+	c1	$ \begin{array}{c c} A_{k} & x^{k} \\ + & \sum A_{k-1} & x^{k-1} \end{array} $
		р	c1	
		nt	4.	increase index; end test
		go	i3	loop
		h		halt

.

- 9. CALINT Subroutines As a supplement to the instructions contained in CALINT, a group of subroutines have been written to increase the variety of problems which may be solved by the user. Included in this package are the following: Square Root, Exponential, Sine, Cosine, Tangent, Arc-tangent, and Natural Logarithm. These subroutines are directly addressable, and a description of their use by the programmer may be found in the CALINT 3-61 write-up. The following is a description of the individual subroutines and the mathematical method used in their solution.
  - a. Square Root

Space Required: Instructions I1 through I20.
Accuracy: The use of this method gives eight decimal
 digits of accuracy.
Mathematical Method: Newton's approximation for the
 square root.
 Xi+1 = 1/2 (Xi + N/Xi), where N is the argument
 for which the square root is desired, and an initial
 approximation of Xi = N is made.

Error Stops: HALT I20 with a negative argument.

b. Exponential

Space Required: Instructions I21 through I51.
\*\*
Accuracy: The use of this method gives at least seven decimal digits of accuracy.
Mathematical Method: Maclaurin's series for the exponential.

Exp x = 
$$\sum_{n=0}^{\infty} \frac{x^n}{n!}$$

Error Stops: HALT I49 with an argument greater than 2300.28.

c. Sine - Cosine

Space Required: Instructions I52 through I113. \*\* Accuracy: The accuracy of this method is dependent on the magnitude of the argument. For arguments between 0 and 1, the accuracy is eight decimal places; for arguments between 1 and 10, the accuracy is seven decimal places; for arguments between 10 and 100, the accuracy is six decimal places; etc.

Mathematical Method: Method by Hans J. Maehly\*

SIN X = X(S<sub>1</sub>+X<sup>2</sup>(S<sub>2</sub>+X<sup>2</sup>(S<sub>3</sub>+X<sup>2</sup>(S<sub>4</sub>+X<sup>2</sup>(S<sub>5</sub>+X<sup>2</sup>S<sub>6</sub>)))))

\*\*

 $S_1 = 1.$   $S_2 = -.1666666666$   $S_3 = .833333073 e-2$   $S_4 = -.198408338 e-3$   $S_5 = .275240118 e-5$  $S_6 = -.2386893 e-7$ 

Error Stops: HALT I113 with argument greater than 1.e9.

d. Tangent

Space Required: Instructions I114 through I125. Accuracy: This method gives an accuracy which is one place less than that of the Sine.

Mathematical Method: Trigonometric identity.

Error Stops: None.

CALINT - 19

e. Arctangent

Space Required: Instructions I126 through I173. Accuracy: This method gives an accuracy of at least seven decimal digits.

Mathematical Method: Method by Hans J. Maehly\*

PSI = t 
$$\left[ d_0 + t^2 (d_1 + \frac{e_1}{t^2 + d_2 + \frac{e_1}{t^2 + d_3}}) \right]$$

Arctan z = PSI + PSI k GROUP I: t = z, PSI k = 0 z less than  $\sqrt{2}$  - 1 GROUP II: t = z-1/z+1, PSI k = PI/4  $\sqrt{2}$  - 1 less z less  $\sqrt{2}$  + 1 GROUP III: t = 1/-z, PSI k = PI/2 z greater than  $\sqrt{2}$  + 1

Error Stops: None.

f. Natural Logarithm

Space Required: Instruction I174 through I204. \*\* Accuracy: This method gives an accuracy of at least seven decimal digits.

Mathematical Method: Maclaurin's series for the natural logarithm.

$$Ln x = \sum_{n=1}^{\infty} \frac{(X-1)^n}{n}$$

Error Stops: HALT I204 with argument less than or equal to zero.

<sup>\*</sup> Hans J. Maehly, "Approximations for the Control Data 1604", Department of Mathematics, Syracuse University.

<sup>\*\*</sup> All of the subroutines in this package make use of an additional area of twenty-six permanent constants and seven common erasable constants. The permanent constants, C1 through C26, are part of this package and contain some constants which may be useful to the programmer such as; PI, Ln 10,.... The common erasable constants are C27 through C33.

#### 22 BIT ARITHMETIC

The 22 bit arithmetic subroutines include Add, Multiply, and Divide. Either positive or negative numbers may be used. The subroutines are so coded that they can be stored anywhere in the memory, with the exception of the first 64 words.

Addresses 0002, 0003, and 0004 contain the starting addresses of the Add, Multiply, and Divide subroutines, respectively. Addresses 0010, 0011, 0020, 0021, 0030, 0031, 0040, and 0044 are used by the different subroutines and must be reserved. All results appear in 0030, 0031. Address 0007 is used as the exit address of each of the subroutines.

Two 12 bit words are used for each 22 bit quantity; the left-most bit in each word is not used. The most significant bit of the 22 bits is a sign bit.

The annotated subroutines (below) are entered at addresses 0100-0446 but (as mentioned above) could be located almost anywhere else in memory. With the routines located as shown, these address assignments are fixed:

0002	0175	Entrance for Add Subroutine
0003	0104	Entrance for Multiply Subroutine.
0004	0337	Entrance for Divide Subroutine

If the subroutines are stored elsewhere, (only) these three addresses need be changed.

#### ADD SUBROUTINE


The Add subroutine adds the 22 bit quantity in 0010, 0011 to that in 0020, 0021. The result appears in 0030, 0031. The average execution time is 185 microseconds.

#### MULTIPLY SUBROUTINE

The Multiply subroutine multiplies the 12 bit quantity in 0040 to the 12 bit quantity in 0044. The left-most bit is a sign bit. The (22 bit) result appears in 0030, 0031. The average execution time is 1.8 milli-seconds.

#### DIVIDE SUBROUTINE

The Divide subroutine divides the 22 bit quantity in OOlO, OOll by that in OO2O, OO21. The result appears in OO3O, OO31. The average executior time is 1.8 milliseconds.



# 501 PARK AVENUE MINNEAPOLIS 15, MINNESOTA

.