THE JOURNAL FOR ADVANCED MICROCOMPUTING \$2.95 INTERPOSED STATEMENTS S2.95 S2.

Volume 5/Number 3

March, 1984

MS-DOS Overview, Part 1 MSPRO: MS-DOS on S-100


CP/M 2.2 Modifying Fortran-80 Mass Renaming


MP/M II MP/M, Part 2 Date & Time Functions

Hartiware Reviews Lomas LDP-2 Dual Systems SIO4/DMA

Software Reviews Magic Bind SAL/80







KING OF THE S-100 JUNGLE

You'll reign supreme when your S-100 system is equipped with Macrotech's high performance products. Our full megabyte high speed dynamic RAM and 16 channel intelligent DMA I/O boards provide the edge you need in today's competitive jungle.

Our one slot MAX dynamic RAM is field expandable from 256K to one megabyte. You get far more than just the low price per kilobyte of \$2.39. You get:

• IEEE 696 full parity detection • Virtual disk support in all popular Digital Research operating systems • High Speed Z80, 8085— 6 MHZ; 8086, 8088, 68,000—8 MHZ No Wait States

• On-board refresh • 16-24 bit Memory Mapped Addressing option • DMA fully supported in strict compliance with IEEE 696

Our ADIT 16-channel serial I/O board is no pussycat either. An on-board 6 MHZ Z80B provides intelligence for a large array of commands. Plus important things like:

- Resident virtual disk interface Memory to memory DMA
- 24- bit DMA addressing Field expandable from 4 to 16 channels • Full compliance with IEEE 696

Macrotech makes every slot in your computer really count! To get the rest of our story on the ADIT or the MAX, write or call us. In the S-100 jungle Macrotech products can be your key to success.

MACROTECH INTERNATIONAL CORP. 9551 Irondale Ave., Chatsworth, CA 91311, (213) 700-1501

Dealer/Distributors: Priority One Electronics (800) 423-5922, (213) 709-5111 Soft Machines (217) 351-7199; In England: Fulcrum (Europe) (0621) 828-763 CIRCLE 74 ON READER SERVICE CARD

HOW DOES 1 = 50?

With SUPER STAR... The First S-100 Computer To Use a 5 MB Removable Cartridge.

Advanced Digital's new SUPER STARTM is the first of a family of S-100-based computer systems to be equipped with a 5-1/4" 5-MB Fixed/ 5-MB Removable Cartridge Winchester disk drive (10 MB on-line storage capacity) as standard. Now you can have the capacity of up to 50 floppy diskettes and the speed and convenience of 100% backup using the industry-standard Dysan 5-MB cartridge.

SUPER STAR is the ideal system for business, professional, and educational applications. Its CP/M* operating system (standard) gives you access to a vast library of readily available software programs. The sixslot motherboard allows plenty of room for expansion.

And as your business grows, SUPER STAR can grow with you. If you need more memory, just plug it in. SUPER STAR is based on the S-100 IEEE standard. To add more users, simply add Advanced Digital's SUPER SLAVETM processor boards



and TurboDOS* operating system. Now you've got an extremely powerful, multi-user, multi-tasking, multiprocessing SUPER STAR computer system for up to four users.

SUPER STAR is truely a Super computer system. Look at these outstanding features:

- New Slim-Line Profile
- 5-1/4", 10-MB Winchester Disk Drive, 5-MB Fixed, 5-MB Removable Cartridge
- 5-1/4", Half-High, 48TPI Floppy Disk Drive (Osborne Format Compatable)
- Six Slot Motherboard

Switch-selectable 110/220V Power
Up to 4 Users With SUPER

- SLAVES And TurboDOS
- CP/M Operating System Standard
- One Year Warranty

SUPER STAR is the perfect system for applications requiring large data storage capacity, speed, performance, reliability, and dependable, convenient back-up capability. And at a suggested retail price of \$5,000, SUPER STAR is a SUPER VALUE.

See the entire Advanced Digital product line, including the new SUPER STAR, at your local, quality computer dealer or contact:



5432 Production Dr., Huntington Beach, CA 92649 Phone: (714) 891-4004 Telex: 183210 ADVANCED HTBH

For European Distributor, contact: (714) 891-4004

*CP/M is a trademark of Digital Research Corp. TurboDOS is a trademark of Software 2000 Inc. SUPER STAR, SUPER SIX, SUPER SLAVE are trademarks of Advanced Digital Corp. CIRCLE 148 ON READER SERVICE CARD

Score another first for ACE.

CP/MI

DISCOVERY

A lot of people who've never heard of ACE's impressive record of firsts in multiprocessing are about to sit up and take notice. Why?

It's our latest wonder: Multiprocessor CP/M Plus*.

ACE has developed a linkup between its powerful multiuser microcomputer, the Discovery, and the fastest and most powerful version of CP/M* ever marketed.

The result is a multiprocessor that does more than just emulate CP/M or rely on a lesser operating system that's "CP/M compatible." It actually delivers pure CP/M (either CP/M-86* or CP/M Plus) to any of Discovery's up to 16 on-line users.

With easy command line editing, quick file accessing through userdefined automatic search paths and comprehensive "help menus," CP/M Plus is as friendly as they come and with big performance extras.

Like large files, directory hashing, data buffering, time and date stamping, and an extensive utility set that can accept English words.

All of which means that ACE's linkup with CP/M Plus will continue to give Discovery owners access to the largest selection of applications software in the world for years to come.

That's something to think about. Because who wants a multiuser system that's friendly and powerful today but unfriendly tomorrow when new software using CP/M

Multiprocesson CP/M Plus.

Plus features hits the scene?

Our latest triumph is just one of a line of firsts.

ACE pioneered multiprocessing for microcomputers back in 1979 when we introduced a Discovery featuring what was then the revolutionary concept of dedicating a CPU to each on-line user.

Two years later, we moved further ahead of the pack with our next singular feat: the first userprocessor on a single board, the dpc-180* Everything was there: memory, CPU, serial I/O. Nice.

Which made our 1982 breakthrough — the amazing 16-bit dpc-186*, mated with CP/M-86 seem like business-as-usual to us even though it caught the competition flat-footed.

With room to grow from 128K to 1MB of expansion memory, and designed for systems also using our 8-bit board, this breakthrough let individual users tap into either 8- or 16-bit computing power with one central Discovery unit. And because each Discovery system is controlled by our own dpc/os^{*}, tried and proven in more than 10,000 Discovery and OEM installations around the world, any user on line can take advantage of interprocessor communication, file and record locking, fully managed multiple printers, private directories, plus many other features.

So what little wonder does ACE have up its sleeve now? Stay tuned. Because soon you'll hear the news about our Concurrent CP/M-86*, which will give the owners of our Discovery all the benefits of 16-bit computing power, CP/M's comprehensive software selection, and efficient multi-tasking capabilities. So each user can get several projects underway with a few quick taps on the keyboard.

Meanwhile, it'll be business as usual for ACE, keeping ahead of the crowd while turning out the best multiuser multiprocessor micro on the market, backed by one of the best nationwide service networks you could hope for.

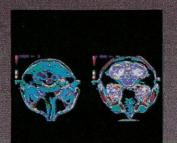
So if you're a computer dealer, distributor, or systems house who wants to join the group that scores high with a multitude of users, just give us a call at (800) 821-6596. (In California, it's (213) 351-5451.)

And do us a small favor. Tell us you've heard of us.

ACTIONCOMPUTER EMERPRISE The Multiprocessing Company.

Action Computer Enterprise, Inc. (Corporate Headquarters): 430 No. Halstead St., Pasadena, CA 91107. TWX 910-588-1201 ACTION PSD ACE/Europe: Boschdijk 189, Box 1275, 5602 BG, Eindhoven, Netherlands, Tel. 040-452658, Telex 51767 ACE E NL ACE/Asia, G/Floor Lee Wah Mansion, 171-177 Hollywood Rd, Hong Kong, Tel. 5-441692 or 5-442310, Telex 75332 PACIC HX Canada: Future Electronics, Inc., 237 Hymus Blvd., Pt. Claire, Quebec H9R5C7, Canada, Tel. (514) 694-7710, Telex 05-823554. *CP/M Plus, CP/M. 66, and Concurrent CP/M-86 are either trademarks or registered trademarks of Action Computer Enterprise, Inc. Serviced nationwide by Bell & Howell Company

GDL's A-1000[™] Why Pay More For Less?



N.M.R. Brain Scan J. Libove, Dual Systems



S100/696 A1000

Graphics Development

Laboratories has finally made high performance color graphics affordable. These S100/696 and Multibus compatible boards are currently at work in such diverse areas as Medicine, CAD, Education, Science, and Stock Market Analysis. And it's easy to see why, with their on-board 16-bit 8088 processor and extensive firmware, they act as intelligent graphics sub-systems, relieving the host of time intensive graphics processing, thus maximizing system throughput. Display memory is completely isolated from the host's bus and all communications occur through I/O ports. This simple interface and the high level commands allow for guick intergration into any S100 or Multibus system.

Software Support

The A-1000 command set not only includes pixel and vector draws but also Polygon Area Fills, 2D rotation, scaling, clipping, dither fills, terminal emulate mode, stroke and raster character sets, circles, windowing and viewporting. A Microsoft compatible subroutine library and C driver are included with every A-1000, at no extra cost. A PLOT 10 driver and GIOS driver for GSX are available.




Autocad by Autodesk R. H. Hymes, GDL

- On-board 16 Bit Processor
- High-level Commands
- S100/696 or Multibus
- High Resolution
- Multiple Display Formats
- Simple Interface
- Extensive Software Support
- Download Capability
- Up to 16 out of 4096 Colors
- On-Board Self-Test

The A-1000 is supported by extensive third party software including:


AUTOCAD by AUTODESK	A 2D drafting package FOR USE BY Architects, Engineers or anyone requiring high quality diagrams.
PBG100	Business software that graphs data from Super- calc and DBASE II files and keyboard input.
GRAFTALK	Business graphics package.
UGRAF	Business graphics soft- ware that interfaces to various spreadsheets, DBASE II and Condor .



Supercalc Data Graph Pacific Basin Graphics



Octehedron With Hidden Surfaces Removed Dr. C.L. Morgan, Calif. S.U. Hayward



Multibus A1000

OEM's, Dealers and Systems Integrators

GDL offers generous discounts to OEM's starting in small quantities. So whether you are a small systems integrator or large OEM, you will find our pricing attractive.

To find out more about the A-1000, call or write. Dealer inquiries welcome.

A-1000 is the trademark of Graphics Development Laboratories, Analyst is the trademark of Kates Komputers. PBG100 is the trademark of Pacific Basin Graphics, Graftalk is the trademark of The Redding Group, UGRAF is the trademark of Transparent Data Systems. Supercalc is the Irademark of Soroim Inc. DBASE II is the trademark of Ashton Tate Inc. GSX is a trademark of Digital Research Inc. Autocad is a trademark of Autodesk Inc.

DEALERS

CUSTOM COMP. TECH. 1 Craftsman Ct. Box 4160 Sedona, Ar. 86340 (602) 282-6299

MICROSET 9 Dearham Wood West Hill, Ont. M1E 1R7 Canada (416) 439-0474

FRONTENAC DESIGN RD1 Box 147 Trumansburg, N.Y. 14886

(607) 387-5303 MENTZER COMP. SYSTEMS

1441 Rollins Rd. Burlingame, Ca. 94010 (415) 340-9363

MOJAVE MICRO 17956-D Sierra Hwy. Canyon Country, Ca. 91351 (805) 252-0155 **GENESYS SYSTEMS** 6 N. Goethe Box 277 Ellinwood, Kan. 67526 (316) 564-3636

EDWARDS ENGINEERING 1288 E. Mission Blvd. Pomona, Ca. 91766 (714) 629-4349

MARTIAN TECHNOLOGIES

MOMS COMPUTING

W. W. COMPONENT SUPPLY 1771 Junction Ave. San Jose, Ca 95112 (408) 295-7171

TOTAL ACCESS 2054 University Ave. Berkeley, Ca. 94709 (415) 540-8066



TRACK COMPUTER CENTER 1514 University Ave. Berkeley, Ca. 94703 (415) 845-6366

REPRESENTATIVES

MARTIAN TECHNOLOGIES 8348 Center Dr. Suite F La Mesa, Ca. 92041 (619) 464-2924

MOMS COMPUTING Bldg. 1055 Fort Cronkite Sausalito, Ca. 94965 (415) 331-2043

GRAPHICS DEVELOPMENT LABORATORIES 2832 Ninth St., Berkeley Ca. 94710

(415) 644-3551 CIRCLE 24 ON READER SERVICE CARD

Our Family Tree Is Growing Again

SBC-II A two user multiprocessing S-100 slave complete with a Z-80 CPU (4 or 6 MHz), 2 serial ports, 64K RAM, and 2K FIFO buffer for each user! A cost effective way to add users to your multiprocessing system.

HD/CTC A hard disk and cartridge tape controller combined together on one board! A Z-80 CPU (4 or 6 MHz); 16K ROM, and up to 8K RAM provide intelligence required to relieve disk I/O burden from host system CPU. Round out your multi-processing system with an integrated mass storage/backup controller. SBC-1 A multiprocessing slave board computer with Z-80 CPU (4 or 6 MHz),
2 serial ports, 2 parallel ports, and up to 128K RAM. Provides unique 2K FIFO buffering for system block data transfers. When used with TurboDOS or MDZ/OS the results are phenomenal!

Systemaster®

The ultimate one board computer; use it as a complete single-user system or as the "master" in a multiprocessing network environment. Complete with Z-80A CPU, 2 serial and

2 parallel ports, floppy controller, DMA, real time clock, RAM drive disk emulation package, and Teletek's advanced CP/M BIOS or TurboDOS.

4600 Pell Drive Sacramento, CA 95838 (916) 920-4600 Telex #4991834 Answer back-Teletek



Volume 5/Number 3 March 1984



MJ-JUJ-A new support for files and peripherals.

DEPARTMENTS

Editor's Page	8
News and Views	12
From the Sidelines	16
In the Public Domain	22
The UNIX File	26
The S-100 Bus	32
Letters to the Editor	41
Software Directory	128
New Products	132

MS-DOS: An Overview, Part 1

by William G. Wong This first article of a two-part series gives a general overview of MS-DOS, the enhancements to V2.0, and the support programs

MSPRO: MS-DOS on the S-100 Bus by Andrew L. Bender An adaptation of MS-DOS 2.0 for the CompuPro 8085/8088 dual processor and the Lomas LDP-72 Disk Controller boards

Enhancing MP/M II, Part 2

by Tom Clodfelter Adding a multiuser login feature and a batch processor that allows programs to interact with each other through time sharing

Julian Date Conversion Functions by Ron Fowler Convert dates to and from Julian format for use by application programs running under CP/M Plus, MP/M II, and TurboDOS

Microsystems Reviews: "The Lightning One"

by Bruce Ratoff A fast 8086 CPU with 8087 math coprocessor from Lomas Data Products running CP/M-86 and MS-DOS 2.0

Fortran-80: Simple changes for I/O by Maynard Brandsma Modifications to the disk-formatted read and write routines eliminate problems with carriage returns and line feeds

Microsystems Reviews: The Dual Systems SIO4/DMA Serial I/O Board

by Ian Darwin

An intelligent 4-channel serial I/O processor with on-board FIFO buffer and support for XON/XOFF protocol, oriented to multiuser systems

MagicBind Supercedes Mailmerge by Roger Schlobin

A review of MagicBind, a print formatter and merge-print facility that offers true proportional spacing and more features than MailMerge at the same price

SAL/80 from Protools

by Mike Barker

A macro library providing structured assembly language facilities and useful utilities for the 8085/Z80 software developer

Mass Renaming by Filetype by George M. Gallen

A program that renames all files of a given filetype to a different filetype

116

111

46

54

62

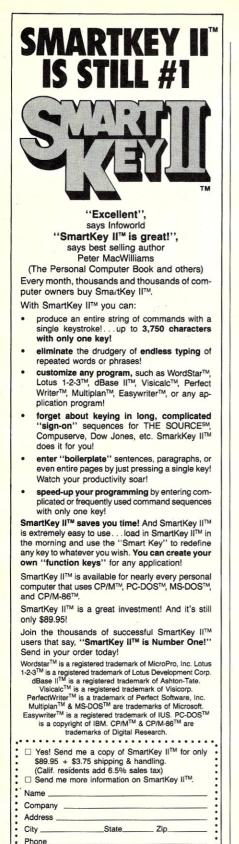
94

99

103

120

5



We accept MasterCard, Visa, checks, and C.O.D.'s. Card#_____Exp. date_____ HERITAGE



CIRCLE 95 ON READER SERVICE CARD

Microsystems

STAFF

Sol Libes Chris Terry Ian Darwin/Dave Fiedler/Dave Hardy/Bill Machrone/ Ernest E. Mau/Bruce Ratoff/Anthony Skjellum Andrew Bender/David Gewirtz/Fred Gohlke/ Steve Leibson/Don Libes/Randy Reitz Ann Ovodow Tom Leander Mariano Nicieza Ilisa Goodheartz/James Buklarewicz/Deborah Barnett Jim Beloff

ADVERTISING SALES OFFICES

New England, Midatlantic Jeff Tompkins, *Microsystems* Ziff-Davis Publishing Company One Park Avenue New York, NY 10016 (212) 725-7670

Advertising Coordinator Michele Fischetti, Microsystems Ziff-Davis Publishing Company One Park Avenue New York, NY 10016 (212) 725-5386

Southeast Mark Browning, Browning Publications P.O. Box 81306 Atlanta, GA 30366 (404) 455-3430

Midwest William Biff Fairclough/ Jeff Edman, *The Pattis Group* 4761 W. Touhy Avenue Lincolnwood, IL 60646

(312) 679-1100

Southern California, Southwest Jeff Cohen, Ziff-Davis Publishing 3030 Bridgeway Sausalito, CA 94965 (415) 331-7133

Northern California, Northwest Jeff Cohen, Deanna D'Zamba Ziff-Davis Publishing 3030 Bridgeway Sausalito, CA 94965 (415) 331-7133

Canada Frank Lederer, *The Pattis Group* 501 Eglinton Ave., E. #202 Toronto, Ontario M4P 1N4 (416) 482-6288

Direct Retail Sales Lynn Kujawa, Ziff-Davis Publishing One Park Avenue New York, NY 10016 (212) 725-7679

CONSUMER COMPUTER & ELECTRONICS DIVISION

President Vice President Marketing Vice President Circulation Vice President General Manager Creative Director Promotion Manager Larry Sporn Jeff Hammond Carole Mandel Eileen G. Markowitz Peter J. Blank Ronni Sonnenberg

ZIFF-DAVIS PUBLISHING

Richard P. Friese, President Albert S. Traina, President, Consumer Magazine Division Paul H. Chook, Executive Vice President, Marketing and Circulation Phillip T. Heffernan, Senior Vice President Sidney Holtz, Senior Vice President Edward D. Muhlfeld, Senior Vice President Philips Sine, Senior Vice President Baird Davis, Vice President George Morrissey, Vice President Rory Parisi, William L. Phillips, Vice President, Vice President Selwyn Taubman, Treasurer Bertram A. Abrams, Secretary

MICROSYSTEMS (ISSN #0199-7955) is published monthly by Ziff-Davis Publishing Company, 3460 Wilshire Blvd., Los Angeles, CA 90010.

Second Class postage paid at Los Angeles, CA 90052 and at additional mailing offices. POSTMASTER: Send address changes to MICROSYSTEMS, PO Box 1987, Morristown, NJ 07960. Subscriptions are \$26.97 for 12 issues. Canadian prices are \$5.00 per year additional; other foreign \$8.00 per year additional (U.S. currency only). For information or questions about subscriptions phone: (800) 631-8112.

Copyright® 1984 by Ziff-Davis Publishing Company. CP/M is a registered trademark of Digital Research. Editorial correspondence is welcomed and should be sent to: MICROSYSTEMS, One Park Avenue, New York, NY 10016. Phone (212) 725-6856.

For information on commercial advertising, write to: MICROSYSTEMS Advertising Dept., One Park Avenue, New York, NY 10016 or call Jim Beloff at (212) 725-3452.

Permissions: Material in this publication may not be reproduced in any form without permission. Requests for permission should be directed to Bette Amado, Ziff-Davis Publishing Company, One Park Avenue, New York, New York 10016.

editor technical editor

contributing editors

assisting editors editorial coordinator editorial assistant art editor art assistants advertising director

EQUATIONS PROCESSED NO PENCIL. NO PAPER. NO MANUAL LABOR.

The TK!Solver[®] program will take on your toughest problems – linear, quadratic, simultaneous equations, whatever. Then stand back. Because TK!Solver turns your personal computer into a simple, yet powerful, desktop equation processor.

Whether your problem is a simple formula or a model consisting of many equations, TK!Solver can help improve your productivity. Once the equations are written, enter the known values, press the ! key, and TK!Solver gives you the answer.

Engineers, scientists, architects, financial analysts and planners, educators, researchers, and other professionals who use equations and mathematical models can work more creatively with TK!Solver.

TK!SOLVER GIVES YOU: BACKSOLVING


If the programs you use now require you to rewrite the same equation to solve for different unknowns, TK!Solver can dramatically improve your productivity. Enter your problem once and then solve for the unknowns no matter where they are in your equation.

ITERATIVE SOLVING

If TK!Solver can't solve an equation directly, take an educated guess at the answer. Type the ! key and the TK!Solver program starts with your guess and performs repeated approximations to converge on the answer.

LIST SOLVING

Given a list of input values, TK!Solver automatically calculates the equation for every value in



your list. For example, if you want to know how different interest rates will affect monthly loan payments, enter a list of interest rates and let TK!Solver calculate the payment amount for each value.

UNIT CONVERSIONS

Any type of unit conversion – Fahrenheit to Celsius, meters to feet, dollars to deutschemarks, newtons to dynes – can be made without altering your equations. Just define the numerical relationship between two units of measurement and the TK!Solver program automatically converts the variable value to the unit you specify.

TABLES AND PLOTS

Quickly generate tables and plots of your results on your screen or printer.

AVAILABLE NOW

You can run the TK!Solver program on the IBM® PC and XT and compatible machines, the Digital[™] Professional[™] 350, the Digital[™] Rainbow[™] 100, the Wang Professional Computer, Apple[®] //e, and on the following personal computers using MS[™]-DOS: TI Professional Computer, GRiD Compass Computer,[™] Canon AS-100, Eagle[®] 1600, Toshiba T300, and the Zenith Z-100.[™]


SEE IT TODAY

There's more. Lot's more. But you'll have to see it to believe it. And that's easy. Bring your own equations into your nearest computer retailer and . ask to see the TK!Solver program in action. The world's first equation processor for personal computers.

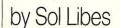


TK, TK!, TK!Solver, the stylized I and the slogan "THE WORLD'S FIRST EQUATION PROCESSOR FOR PERSONAL COMPUTERS" are trademarks or registered trademarks of Software Arts, Inc. Software Arts is a trademark of Software Arts, Inc. and Software Arts Products Corp. The TK!Solver program is a product of Software Arts, Inc., which is solely responsible for its contents. VisiCalc is a registered trademark of VisiCorp. Apple is a registered trademark of Apple Computer Inc. IBM is a registered trademark of International Business Machines Corporation. GRID Compass Computer is a trademark of GRID Systems Corporation. Z-100 is a trademark of Zenith Data Systems. Eagle is a registered trademark of Eagle Computer, Inc. Digital, Professional, and Rainbow are trademarks of Digital Equipment Corporation. WANG is a registered trademark of Microsoft Corporation. Copyright © 1984 Software Arts, Inc. All rights reserved.

CIRCLE 9 ON READER SERVICE CARD



Digital Research takes on UNIX



t the recent Comdex show Intel and Digital-Research announced that they have signed a contract under which DRI is to port UNIX

System V to the Intel 80286 and also provide a line of related software to run under the operating system. This represents a radical departure for DRI, since all of their previous operating systems were derived from CP/M. Further, only a year ago DRI had stated they intended not to bring out a UNIX operating system.

It also represents a radical change for Intel, which had previously contracted Microsoft to port System V to the 286. Rumor has it that Microsoft decided to drop the project in favor of other, more profitable undertakings. Microsoft has invested heavily in the development and refining of XENIX, their version of UNIX, which is basically UNIX V7 with the Berkeley and System III enhancements, and they have done more to popularize UNIX on microcomputers than anyone else has. Under the terms of the contract, Western Electric will own the operating system, and both Intel and DRI will market and support the software.

It is reported that the XENIX project has been only marginally profitable for Microsoft, and that the System V implementation turned out to be much more work than they had anticipated. Further, it is likely that Microsoft was not happy with Western Electric's insistence that the port adhere strictly to the System V standard they had developed.

Thus Intel was left hanging and turned to DRI to get them out of the hole. With DRI's extensive line of languages and software development tools, they represented the best alternative to Microsoft. Both Intel and Western Electric scrutinized DRI's capabilities before the contract was signed.

Although DRI does its software development on a UNIX system, they lack any experience in the UNIX area, compared to several other software houses (e.g., UniSoft and Human Computing Resources) and it should therefore be very interesting to see how long it takes them to get this implementation out. There are rumors that DRI may acquire a small software house experienced in porting UNIX in order to get the expertise in-house quickly.

It is interesting to note that at the last NCC show in May, Western Electric, Intel, Motorola and National Semiconductor held a joint press conference to announce their commitment to port UNIX System V to the 286, 68000 and 16032 microprocessors. In the nine months that have gone by, no one has announced such a product, and we now learn that Intel has changed suppliers and is probably still more than six months away from releasing a product. Interestingly enough, UniSoft and Human Computing Resources have announced System V ports for the 68000, and HCR also has one for the 16032.

DRI has extensive experience with the C language, with implementations for 8086 and 68000 products. It is likely that after finishing the 286 System V implementation they will do a 68000 implementation. After all, Motorola has yet to bring out such an implementation, despite their contract with Western Electric.

DRI is apparently attempting to become the vendor for the standard System V UNIX for the 286 and possibly for other microprocessors such as the 68000. However, there are questions as to how successful this effort will be. After all, Microsoft and UniSoft have virtually all of the current OEM market sewed up, and there is little likelihood that these OEMs will change. Further, Microsoft introduced an improved performance version of XENIX for the 286 back in May, and Bill Gates has indicated that Microsoft will do their own implementation of System V. Microsoft has proved to be a very aggressive competitor. It is probable that their version will not be a strict Western Electric System implementation, but will most likely include the enhancements that Microsoft added to XENIX to make it more commercially marketable (e.g., improved user interface).

IBM is rumored to be developing their own operating system for their upcoming generation of 286-based workstations. Further, Western Electric's UNIX-based systems are due shortly, and they are not likely to use DRI's implementation. However, the market for languages and software development tools for these IBM and Western Electric systems could prove lucrative.

It is likely that DRI will offer a utility for their UNIX System V implementation that will allow the running or porting of standard CP/M software on these systems. Considering the wealth of CP/M software currently on the market and in the public domain, this would be a definite plus for DRI and for the UNIX community.

It is estimated that about 85,000 UNIX systems were sold last year (of which about two thirds were XENIX). This was the first year in which large

It Meets Your Needs... Whatever They Are

LSOU

04

20

R4

10

NET/mork

U15 1502

Large Multi-user Capability

1995 199 111

U23 1514

A truly professional, reliable solution – the NET/work 8816 has been specifically designed for installation in demanding multi-user applications. The low starting price allows you to start with two users and grow later to many thousands without the expense of replacing existing equipment or software as you grow. We offer three types of Local Area Networking, including Ethernet, with full shared multi-system resources. AND IT WORKS. Gone are the bottlenecks that make shared-processor multi-user systems too sluggish for real time applications. What's more, we offer an unbeatable combination in a video terminal with our NET/worker. You get styling, operating comfort, value and reliability. All MuSYS systems utilize TurboDOS, the Industry Standard Multi-user Operating System. Mainframe capability at microcomputer prices, and compatible with virtually all CP/M Software. NET/work systems give you advanced features such as 8MHZ processors, high speed hard disk drives with storage capacities up to 280MB, and 16 bit future upgrade path.

> 04 04

1504

30-2

8MHZ 286

1.2 K

10

This system meets your needs...WHATEVER THEY ARE. Call or write, MuSYS Corporation, 1752-B Langley, Irvine, California 92714. (714) 662-7387 (toll free outside California 1-800-852-5362. TWX 910-595-1967. Cable MUSYSIRIN.

Dealer and OEM inquiries welcome.



We design the future.

CIRCLE 83 ON READER SERVICE CARD WE UCSIGN NET/work is a trademark of MuSYS Corporation. TurboDOS is a trademark of Software 2000, Inc. CP/M is a trademark of Digital Research, Inc. Ethernet is a trademark of Xerox Corporation.

MULTIUSER SYSTEMS MADE POWERFUL...



MultiMicro Computer raises expectations for multiuser systems. In fact, cur new system is so good we call it the MicroMainframe. And we can prove it.

Each user gets their own processor. Each processor has 64 K of RAM. The MicroMainframe has over 1 megabyte of system memory and up to 450 megabytes of hard disk memory. That's right, 450 megabytes.

There's more.

An 8" double sided, double density floppy drive, RS-232, RS-422 or Centronics™ parallel interfaces, 20 slot chassis, real time clock, true record locking and quiet operation are standard. Streaming tape backup and 6 MHz operation are available.

It's also simple.

Up to 16 users can be accommodated easily. The power supply and cooling system have been designed for straightforward, plug-in expansion.

... AND FAST...

Best of all, TurboDOS™ takes full advantage of the

MicroMainframe's direct memory access, memory management, and slave level memory architecture. That makes our system fast. Very fast.

It can also run any CP/M[™] program.

The best MicroMainframe around?

The only MicroMainframe around.

...AND INEXPENSIVE.

Our Base, 4 user system with 320 K of system memory, 16 megabytes of hard disk storage and a 1.2 megabyte floppy disk drive retails for only \$9950.00.


That's a fully expandable, 20 slot system. Additional users can be added for under \$750.00.

CALL.

Call today. We'd like to help you solve your multiuser problems.



Dealer inquiries invited. MultiMicro Computer, 9631 Netherway, Huntington Beach, CA 92646, 714/963-8954



CP/M[™] Digital Research. • TurboDOS[™] Software 2000 Inc. • Centronics[™] Centronics, Inc.

CIRCLE 77 ON READER SERVICE CARD


EDITOR'S PAGE Continued from page 8

numbers of UNIX systems were sold. This certainly does not compare to the sizes of the CP/M and MS-DOS system markets, which are both about a million licenses each. It is estimated that the UNIX market will probably double this year and by the end of next year rise to well over 300,000 systems, particularly as IBM and Western Electric move into the marketplace.

The DRI version of UNIX now presents another area in which Microsoft and DRI are competing head-to-head. Considering Microsoft's previous successes in these battles, one can question the wisdom of DRI's decision to open up the war on yet another front. To a certain extent DRI may be forming an alliance with AT&T comparable to Microsoft's alliance with IBM.

For an in-depth discussion of Digital Research's entry into the UNIX marketplace and strategies being used by Microsoft, Intel, IBM and Western Electric, I refer the reader to an excellent monthly newsletter published by Yates Ventures, 4962 El Camino Real, Suite 111, Los Altos CA 94022, (415) 964-0130. The newsletter is titled The Yates Perspective and a yearly subscription is \$450. m

A · RESOLUTION · REVOLUTION ! IEEE 696/S100 - 1024² × 8 COLORS



window on image plane. NEC 7220D-1 VLSI Graphics Controller draws arcs, lines, circles at 8 Hardware zoom and pan Up to 44 Mhz Video rate and interface — supports most i chrome and RGB monitors. "C" Language driver-source incl On board 8749-8750 offers local COMING SOON
 COMING SOON
 4096 and 16 million color
 personality boards
 CAD Application software Console support using 87.49
 Ultra High Speed Video — 60 Mhz.

The Illuminated Technologies single board color graphics controller promises to

revolutionize high performance \$100 color graphics. From a cost effective monochrome configuration, users can expand to a powerful RGB color system with 256 colors selectable from a 16 million color palette. The onboard 8749 microprocessor (available 1Q84) provides system integrators with local console support functions.

Call us at (405) 943-8086 to discuss how we can provide state of the art graphics for your application.



Six Times Faster! Super Fast Z80 Assembly Language Development Package

Z80ASM

- Complete Zilog Mnemonic set
- Full Macro facility · Plain English error
- messages
- One or two pass operation
- Over 6000 lines/minute Supports nested
- **INCLUDE** files Allows external bytes, words, and expressions (EXT1 * EXT2)
- Labels significant to 16 characters even on externals (SLR Format Only)
- Integral cross-reference
- Upper/lower case optionally significant

- Conditional assembly Assemble code for execution at another
- address (PHASE & DEPHASE)
- Generates COM, HEX, or REL files
- · COM files may start at other than 100H
- REL files may be in Microsoft format or SLR format
- Separate PROG, DATA & COMMON address spaces
- Accepts symbol definitions from the console
- Flexible listing facility includes TIME and DATE in listing (CP/M

Plus Only)

operation allows output files up to 64K Generates HEX or COM files

Links any combination

Microsoft format REL

of SLR format and

· One or two pass

files

- User may specify PROG. DATA, and COMMON loading addresses

CIRCLE 53 ON READER SERVICE CARL

- SLRNK · COM may start at other than 100H
 - HEX files do not fill empty address space.
 - Generate inter-module cross-reference and load map
 - · Save symbol table to disk in REL format for use in overlay generation
 - Declare entry points from console
 - The FASTEST Microsoft Compatible Linker available


Systems.

- Complete Package Includes: Z80ASM, SLRNK, SLRIB - Librarian and Manual for just \$199.99. Manual only, \$30.
- Most formats available for Z80 CP/M, CDOS, & TURBODOS
- Terms: add \$3 shipping US, others \$7. PA add 6% sales tax

In PA, (412) 282-0864 Or write: SLR SYSTEMS 1622 North Main Street, Butler, Pennsylvania 16001

For more information or to order, call:

1-800-833-3061



A Views

Random rumors and gossip, plus a view of the industry's latest trends



ommodore is rumored to be negotiating with Mark Williams Company, Chicago IL to use the latter's UNIXlike Coherent operating system on Commodore's Z8000-based

16-bit microcomputer, now in development. The minimum system is expected to include 128K of RAM and a 320K disk drive and sell for under \$1,000. An 8088 plug-in card option is also expected, with versions of MS-DOS and CP/M-86 to run on it....Commodore is also rumored to be readying a portable computer employing a 16-line by 80character liquid crystal display and wafer-tape drive.... Texas Instruments is rumored to be working on a 68000 processor card for the desktop IBM PCcompatible system. TI is expected to include a UNIX-type operating system with the card.

New public domain software

SIG/M (Special Interest Group for Microcomputers, Amateur Computer Group of New Jersey, Inc.) has issued one new volume of public domain software, bringing their total up to 152 volumes. The new volume contains a disk drive alignment program for the 1793 FDC; it does not require an oscilloscope, but you do have to purchase a \$30 test disk from Dysan. Also on the disk are updates for the DU, LDIR, SWEEP, TYPE and USQ utilities.

For complete information on SIG/M software, send \$2.50 (\$4 foreign) for printed catalog to: SIG/M, Box 97, Iselin, NJ 08830.

P/D Software, 4691 Dundas St. West, Islington, Ontario, Canada M9A 1A7 (416/239-2835) is distributing CPMUG and SIG/M software libraries in 25 different disk formats including 8", Apple, KayPro, Osborne, IBM and others. The software is available in prices ranging from \$10-\$20, depending on the disks required.

The New York Amateur Computer Club, Box 106, Church Street Station, NY, NY 10008, has released two new volumes of software for systems running MS-DOS and PC-DOS. The disks are \$6 postpaid (add \$3/order for foreign). A printed catalog is \$10 (\$15 foreign). The new volumes are: Volume Description

43 dBASE II order entry & inventory control system (converted from SIG/M library)

44 Demographics display system for IBM-PC

DRI announces CP/M-86 version 3.1

Digital Research has announced that it expects to start shipping an enhanced version of CP/M-86 this month. The new version, designated 3.1, will add window-like structures to terminal screens. Further, it will be capable of running MS-DOS and IBM PC-DOS based software. The question now is: will Microsoft add the capability to run CP/M-86 software to MS-DOS and PC-DOS? The Microsoft MSX operating system for low-cost Z80-based home computers can run CP/M-80 software.

3M announces new magnetic medium

3M Corporation has announced a new, low-cost magnetic medium that they claim will allow "semi-rigid" 5.25" disks capable of storing 5 MB per side (10 MB total). The disks are expected to retail for about \$10 in quantity and, like floppies, do not require a sealed environment. Commercial availability is still expected to be a year away.

It should be pointed out that Kodak's Spin Physics Group had previously announced a product with similar capabilities. However, the cost is expected to be higher.

In any event, we can expect that 1985 will see systems with removablemedia disk drives storing 5 and 10 MB.

S-100 product directory in works

The annual Microsystems directory of IEEE-696/S-100 products is now being put together for publication in the May issue. In May of last year this directory listed 157 suppliers of approximately 500 IEEE-696/S-100 products. We have already discovered 33 new suppliers who have entered the marketplace and are not aware of any that have forsaken it. This is an increase of over 20% and it is likely that the number of products has increased by the same percentage, so that there are probably about 600 IEEE-696/S-100 products now being manufactured. This indicates that the S-100 marketplace is still active and growing.

If you are a supplier of such products and have not received a directory questionnaire form from us, please call us immediately and we will send one out to you.

Intel announces improved iAPX432

Intel has announced an improved version of its 32-bit iAPX432 microcomputer chip set. The chip set, which represents a radical departure in CPU architecture from Intel's 16-bit devices, has never gained market acceptance. There have been reports of disappointing performance, and no major computer manufacturer has adopted the devices.



Instant networking, independent of computer and peripheral brands.

Creating a micro and mini computer network has been costly and confusing. Communications hierarchy has prevented many types and various kinds of equipment from sharing information. Until now.


Introducing StationMate. One unit that joins mini computers, micro computers, terminals, and printers. It's transparent. So different brands and types of computers and peripherals can easily interface. StationMate allows you to construct a comprehensive communications network. Inexpensively.

Users can select the information they need from the unit they want. StationMate can

Teleprocessing

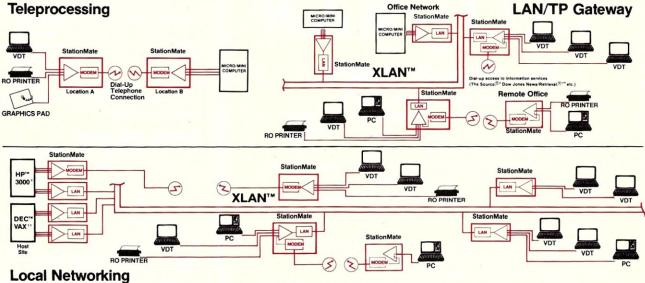
StationMate provides local area networking with XLAN™. the simple communications con- Incredibly.

only \$1,450.00. StationMate makes communications simple.



cept from Complexx. All you need is StationMate and an inexpensive shielded-pair cable. Besides local area net-

StationMate. The link you've been missing. See your local dealer or contact Complexx for the name



address any port in the network either by its assigned digital code or by its common identifying name. So everyone has access to all the local or remote computers, mass storage files, and peripheral devices connected in the network. Immediately. *The Source is a registered trademark of the Source Telecomputing Comp ++DEC VAX is a registered trademark of Digital Equipment Corporation.

working, StationMate permits access to remote workstations via an internal dial-up modem. And it serves as a gateway for teleprocessing access to all LAN resources. You couldn't get all of this in one unit. Until now. And the suggested retail price is of the dealer or distributor nearest you. Complexx Systems, Inc., 4930 Research Drive, Huntsville, AL 35805. 205/830-4310.



News & Views

Continued from page 12

But Intel has made a commitment to the 432 architecture, which they consider a major step forward for knowledge-based systems. The new release of the device operates at a higher speed and handles instructions more efficiently. Intel claims it is twice as fast as the previous version. Additional enhancements have been made to reduce I/O overhead, and a virtual operating system has been developed that anticipates memory usage and supports 1 trillion bytes of virtual memory. As an additional incentive Intel has reduced the prices of the chips. For example, the price for the general data processor has been cut from \$450 to \$160; almost within range of the hobbyist.

Adam Osborne forms software start-up venture

Adam Osborne has launched a new venture called "Software Seed Capital Corp." to fund start-up software companies and market their products. Adam promises that SSCC, of which he is chairman and chief executive, will invest \$10 to \$15 million in these start-ups and hopes to have 50 to 60 programs on When you're a little guy you have to pay your own bills, but then you get more successful...

the market in about 12 months. SSCC will do the manufacturing, marketing and distribution, leaving the developers free to concentrate on software development.

Adam is still chairman of the board of Osborne Computer, which is still operating under Chapter 11 of the bankruptcy law. Adam claims that his dayto-day involvement in OC ended last February and "after that I really wasn't



certain of what was going on." Further, he has stated that "with the damage done from March to September there's really nothing left of the company I created." And that "there's not much point in me going in to pick up the pieces." He described the OC situation as "a tragedy" that was "totally unnecessary" and that OC "went down the tubes when I brought someone else in to run it." Here he was referring to Robert Jaunich, former president of Consolidated Foods, whom Adam hired to be president of OC.

OC is looking for someone to purchase the company. In the meantime, lawsuits have been filed against Adam Osborne, founder, and Robert Jaunich, president, charging misrepresentation of financial status when selling securities.

Personal CP/M comes to Z80

As rumored previously in this column, a chip has been announced by American Microsystems, Santa Clara CA that places the kernel for the Personal CP/M operating system in the same chip with a Z80 processor. AMI has a second-source agreement with Zilog and expects to start sampling by the end of next month. The chip is expected to be used in low-cost home computer systems.

Random news

Tandy has finally begun shipping CP/M for its Model IV computer, fully nine months after it first announced it....Wayne Technology, Anaheim CA (714/772-5757) has introduced the "CoCo Coupler One" which makes it possible to run CP/M on the Radio Shack Color Computer. It is inserted between the computer's cartridge port and disk controller.


Quotation of the month

"When you're a little guy, you have to pay all your own bills. But then you get a little more successful, you get a line of credit, and the bank starts paying your bills. Then you get a little more successful, and the bank won't pay anymore, so you pay your bills slower....30, 60, 120 days late....and now your vendors are paying your bills. Now you're even more successful, you get venture capitalists, and they're paying your bills. And it used to be when you reached the highest level of success, you could go public and have the public paying your bills. But nowadays, when you finally reach the true pinnacle of financial success, like Chrysler, the government starts paying your bills."

> George Morrow President Morrow Designs, Inc.

14 Microsystems March 1984





In Business . . .

Toshiba Sony General Electric Union Carbide ARCO Hazeltine Westinghouse Harris Grumman McDonnell Douglas Chase Manhattan Honeywell Poloroid Magnavox ITT Boeing Lockheed Xerox TRW Raytheon Sorcim Quantum Intel Sperry Univac SofTech E.I. DuPont IBM Hughes Aircraft

In Government . .

NASA Argonne Labs Jet Propulsion Labs U.S. Army U.S. Air Force U.S. Navy Naval Postgraduate School U.S. Department of Commerce U.S. Department of Treasury Social Security Administration FAA Depart. of Energy, Canada Depart. of Transportation, Canada Depart. of Publications, Australia

In Education . . .

Harvard University Georgetown University University of Chicago California Institute of Technology John Hopkins University University of Southern California University of Massachusetts University of Wisconsin U.S. Naval Academy Rochester Institute of Technology University of Iceland University of Leicester University of Leicester University of Zimbabwe

THE MOST COST EFFECTIVE ADA* DEVELOPMENT TOOLS AVAILABLE ON MICROCOMPUTERS!

Our Ada product line is available on the following Operating Systems: CP/M, CP/M-86, PC-DOS and MS-DOS.

Available from the following distributors:

Nationally

Suntex Data 10175 Harwin Suite 100 Houston, TX 77036 (713) 271-9191

Westico, Inc. 25 Van Zant St. Norwalk, CT 06855 (203) 853-6880 CompuView Products 1955 Pauline Blvd., Suite 200 Ann Arbor, MI 48103 (313) 996-1299

Marfam Corporation 5340 Thornwood Dr. Suite 102 San Jose, CA 95123 (408) 226-0170 CP/M, CP/M-86, CCP/M-86 are trademarks of Digital Research, Inc "ADA is a trademark of the U.S. Department of Defense MS-DOS is a trademark of the cosoft

Nord-Micro Informatique 155, rue du Fauburg

Denis 75010 Paris (1)205-39-47 Micronix 11 Blackmore St. Windsor 4030 QLD. Australia (07)57 9152

S-100 Systems 3687-4 Shobumachi Obayashi Saitama, Japan 346-01 04808 (5)0416: 04808 (5)6565

Internationally


DOFTWARE, INC.

specialists in state of the art programming

P.O. Box 1512 Madison, Wisconsin 53701 (608) 244-6436

CIRCLE 190 ON READER SERVICE CARD

©Copyright 1983 RR Software



Subtle differences among the new releases give you more possibilities to choose from he latest releases of PC-DOS are versions 1.10 and 2.1. PC-DOS 1.10 is essentially the same as version 1.1, but has the GRAPHICS option available in ver-

sion 2.1, along with some differences between 1.10 Basic and 1.00 Basic. The change in designation is very subtle. Most IBM compatibles have only implemented variations of MS-DOS 2.0. Practically all IBM clones have version 1.1 or an equivalent. Most of the popular commodity software systems are currently available on either PC-DOS 1.10 or 2.1, albeit dependent on the IBM screen attributes. Version 2.1 requires greater RAM.

PC-DOS 2.1 is version 2.0 with the added functions of addressing the dynamic color video on the IBM PC*jr*. PC-DOS 1.10 is intended for systems with smaller memory sizes, whereas 2.1, with its requirement for over 24K of RAM, is intended for systems that have larger memory. The paradox in all this is that the PC*jr* can only be used with version 2.1: its memory limit is 128K, the reason being the PC*jr*'s dependence on the relocatable color video.

IBM PC-DOS 1.10 uses a 320K double-sided double-density format. Version 2.1 can reference either 320K or 360K of double-sided and doubledensity disk storage as well as fixed disks.

Like CP/M, MS-DOS/PC-DOS has implicit or internal commands as well as explicit or external commands. They are similar in function and format to CP/M in many respects. This month we will compare PC-DOS 1.10 to CP/M 2.2. This is strictly an arbitrary selection: they are similar in many respects, but different in others. In CP/M, destination-file is specified before source-file. To rename a file in CP/M, the proper command is:

REN (new-name)=(original-name)

In MS-DOS/PC-DOS it is just the reverse. An equivalent example is:

Table 1. Internal commands			
PC-DOS	CP/M 2.2 e	quivalent	
СОРҮ	PIP	copies one or more files (*)	
DATE		displays and/or resets date	
DEL	ERA	same as ERASE	
DIR	DIR	lists directory	
ERASE	ERA	deletes file	
PAUSE	-	suspends system processing	
REM	_	displays remarks within a batch file	
REN(AME)	REN	changes the name of a file	
TIME	_	displays and/or resets time	
TYPE	TYPE	displays the contents of a file	
	SAVE	memory save	

(*) PIP is an external CP/M command.

PC-DOS	CP/M 2.2 equ	vivalant
FC-DOS	CF/M 2.2 equ	IIvalent
CHKDSK	STAT	check disk
COMP	-	compare files
DISKCOMP		compare disk
DISKCOPY		copy disk
EXE2BIN	_	converts .EXE files to .COM (*)
FORMAT	_	initializes disk
GRAPHICS	_	screen print
MODE	STAT	sets mode of operation
SYS	SYSGEN	transfers operating system
.BAT	SUBMIT	batch file processing
.BAT	XSUB	extended batch processing
-	DUMP	file dump

by Hank Kee

16 Microsystems March 1984

Unlock the Power

If you're like most of us, you bought your IBM PC/XT to perform a few simple functions. But with the right software, the PC can do much more.

Mainframe-quality solutions for your PC

With MDBS III and your PC, you can build mainframe-quality application systems. Integrated accounting systems. Order entry. MRP. Job costing. Library management. Banking. Logistics. To name a few.

MDBS III is the most advanced data base management system running under PCDOS, MSDOS, CP/M-86 and MP/M-86. In fact, many have said it's the only authentic DBMS available on 8 and 16 bit microcomputers. MDBS III provides many facilities otherwise available only on mainframe DBMSs.

MDBS III allows application developers to define data base structures in the most natural and logical way, without resorting to redundancy to describe data relationships. Its truly innovative data structuring capabilities surpass but also accommodate the older relational, hierarchical and CODASYL-network architectures. That means power for your PC and flexibility for you.

How to get the most from your PC

Get MDBS III and get more of what

you need to get the results you demand:

- Post-relational, extended network modeling of real-world data relationships for truly integrated application systems
- English-like non-procedural query language for spur of the moment questions
- Report generator for quickly
- specifying customized reports
- Automatic guarantees of data and relationship integrity
- Recovery and restart capabilities for physical data protection

• Active and passive locking down to the record level, supporting up to 127 simultaneous users

- Redundancy and chaining eliminated, plus full data compression
- for optimum efficiency
- Data independence for easy maintenance
- Compatibility with all major programming languages for flexibility and convenience
- Encryption and access protection down to the field level for
- unparalleled data security
- Fine-tuning features for optimizing performance
- Compatibility with SCREEN MASTER, the PC's most

comprehensive screen management system

• Interface to Knowledge Man, the first system to integrate third generation spreadsheet and relational data management

So if you want to improve your productivity and your PC's capabilities, get MDBS III.

Call 800-323-3629 today. Please send me the following:

□ Set(s) of documentation, including MDBS III manual and Data Base Primer and Guide for \$90.00 each plus \$10.00 shipping and handling per set.* (Regular price is \$100.00)

and handling.*

Professional Training Course Information. D Please have a MDBS/Application **Development Products Account**

Representative contact me.

	and the second second		
	BS III in	nformati	ion.

*Prices subject to change without notice. Illinois residents please add 6% sales tax. Name

Company	
Address	
City	
State	Zip
Phone ()	
We accept VISA a	nd MASTERCARD

Card No. **Expiration Date** Bank No. if MC Signature

Micro Data Base Systems, Inc. **Application Development** 8 Products G

85 W. Algonquin Road-Suite 400 Arlington Heights, IL 60005 MDBS III, KnowledgeMan and SCREEN MASTER are trademarks of Micro Data Base Systems, Inc.; PCDOS, and PC/XT are trademarks of IBM.; MSDOS is a trademark of MICROSOFT.; CP/M-86 and MP/M-86 are trademarks of Digital Research.

CIRCLE 44 ON READER SERVICE CARD

If you're still looking for a heavyweight performer at a low price, Now, IBC has no competition



DISH

MEMOR

\$10,995

IBC HIGH PERFORMANCE MIDDI CADET[™]

Maximum Users	10
Disk Storage	40 N
Disk Access Speed	40 N
Memory	512
CPU Speed	8 MH
List Price	\$10,9

0 10 MB 10 MS 512 KB 3 MHz 510,995.00



SORRY! NO COMPARISON

Maximum Users
Disk Storage
Disk Access Spee
Memory
CPU Speed
List Price

Our competition is now a computor generation behind us.

The **IBC MIDDI Cadet** is better, faster and less expensive than computers from $ALTOS^{TM}$, $ONYX^{TM}$, DYNABYTETM, and others. And now the new high-performance **MIDDI CADET** is so powerful that it is in a class by itself.

Because the **MIDDI** is completely software compatible with competitive systems using $CP/M^{\mathbb{M}}$ 2.2, $MP/M^{\mathbb{M}}$ II or OASIS^M, you can transport your applications software to the **MIDDI** without modification. So why not take the benchmark test yourself.

If you are an OEM, system integrator, multiple end user, or dealer for any of our competitors, send a copy of your application program to **IBC**. We will run your software on the **MIDDI** without modification and give you the elapsed time in minutes. You be the judge. If it really is faster than your current hardware and it is, then you owe it to yourself and your customers to switch to IBC.

So remember! When you want a heavyweight performer at a low price, contact:

OUTSIDE THE USA

IRC/Integrated Business Computers

21592 Marilla Street Chatsworth, CA 91311 (213) 882-9007 Telex No. 215349 **140 36th Street, Suite 212** Ogden, Utah 84403 (801) 621-2294

WITHIN THE USA

Circle Reader Service number 29 for Dealers Circle Reader Service number 30 for End-Users

ALTOS is a trademark of ALTOS Computor Systems; ONYX is a trademark of Onyx Systems, Inc.; DYNABYTE is a trademark of Dynabyte Business Compúters; CP/M & MP/M are trademarks of Digital Research; and OASIS is a trademark of Phase One Systems.

SIDELINES

Continued from page 16

RENAME (original-name) (new-name) Switching between similar systems can cause confusion in syntax. It is probably easier to work with two completely different systems.

A comparison of the available commands is given in Tables 1-3.

MS-DOS/PC-DOS 1.0 has a richer total command set than CP/M 2.2.

Hardware-specific CP/M support programs are normally provided on the system distribution disk. These normally include programs to format disks and to do fast disk copying. Some manufacturers include selected commodity software systems in their packages.

CRASHED DIRECTORIES?

fix them automatically with Error-Correcting dataCURE[™]

An Industry First

The most common diskette problem is a directory ruined by a power glitch while the system has been idle. (The read/write heads are more likely to be on the directory track than any other.) Other frequently-seen problems involve archive diskettes. Often the signals on the recording medium simply weaken with time. This tends to hurt the higher-density inner tracks.

Using dataCURE, you will be able to completely rebuild ruined diskette directories — even ruined files — automatically. Because error-correcting dataCURE recreates your sector bit patterns, just as they were originally.

Only dataCURE can do this. Disk Doctor can't. Neither can POWER, or BADLIM, or Disk Manager, or FINDBAD, or anything else. DataCURE alone does what you really need. It gives you back your original data.

dataCURE Really Fixes Files

DataCURE recreates data bits, for as much as a track's worth of sectors. It even retires bad sectors to a hidden file so you can't use them again. And best of all it puts your original data in replacement sectors, automatically.

Some other products retire bad sectors, but none of them have error correction. Therefore none of them recreate data bits, so they can't help like dataCURE.

Order dataCURE Now ... Before You Lose Another Diskette

It's like insurance. You have to buy it before you need it.

\$99 for 8" SSSD; add \$5 shipping/handling. Inside NJ add 6% sales tax. One version supports all formats and sector sizes. Requires CP/M 2.2 with 48K TPA. Add \$10 for download to most 48 TPI 5.25".

MASTERCARD

COLORADO ONLINE

40 Balfour Lane Ramsey, NJ 07446 201-327-5155

CP/M, Disk Doctor, POWER, BADLIM and Disk Manager respectively are trademarks of Digital Research Incorporated, SuperSoft Inc., Computing!, Blat R&D Corp. and Trantor Systems, Ltd.

Circle No. 167 on Free Information Card

WAITNOT, WANTNOT!

If you've been waiting for a disk emulator that can increase your system's throughput by as much as 50 times, the wait is over. QUASI-DISK is here!


QUASI-DISK is a high capacity, I/O mapped RAM board which acts like an additional disk drive on any S-100 system.

Here's what makes QUASI-DISK a better buy than the others:

- Fully S-100/696 compatible.
- QUASI-DISK offers 2 modes of expansion:

a) Chip capacity may be doubled with the addition of an add-on module.

- b) Storage capacity may be increased to 4 Megabytes by replacing 64K RAMs with 256K devices.
- DMA compatible with transfer rates to 2 Megabytes/second.
- On board powerfail logic write protects disk during power failures.
- Optional battery back-up provides 2 hours of powerfail protection.
- External wall mount power supply allows system power to be switched off while data is retained indefinitely.
- Six layer printed circuit board improves performance and reliability.



GUARANTEE

Unique design guarantees that QUASI-DISK will perform as advertised, in standard as well as non-standard S-100 systems. OR YOUR MONEY BACK

Prices valid until

March 31st 1984.

Manufactured by:



- Requires only 6 I/O addresses to access entire board.
- Supports extended I/O addressing when enabled.
- On board 22 bit address generator may be programmed for auto increment or decrement if desired.
- Any sector size may be implemented.
 - Onboard LED's indicate "drive active" and "powerfail status".
 - Price includes installation software on 8"SS/SD diskette with all source code supplied.
 - Sample CP/M* Bios routines are included for integration into any CP/M* system.
 - QUASI-DISK is covered by a 1 year warranty and an extended warranty option is also available.

QUASI-DISK (512K) - \$799.00 Expansion Module (additional 512K) - \$595.00 Back-up Battery (including wall mounting supply) -\$159.00

*CP/M is a registered trademark of Digital Research. TIME SAVED IS MONEY WELL SPENT

- Incorporated ----

39 Durward Place, Waterloo, Ontario, Canada N2L 4E5. Phone: (519) 884-8200 CIRCLE 57 ON READER SERVICE CARD VISA

SIDELINES

Continued from page 19 The total command set of MS-DOS/PC-DOS 1.10 is richer than that of CP/M 2.2. However, MS-DOS/PC-DOS 1.10 and CP/M 2.2 require the lay person to understand the primitive structures of an operating system. MS-DOS/PC-DOS 2.1 and CP/M Plus provide for icon-driven formats, which in turn make them far easier to use. This will be discussed in future issues.

MS-DOS/PC-DOS, as offered, has file attributes different from those of CP/M. Each file under MS-DOS/ PC/DOS has associated information in byte size, and date and time stamp of

	Tabl	e 3. Supplied systems	
PC-DOS	CP/M 2.2 equ	ivalent	
DEBUG	DDT	dynamic debugger	
EDLIN	ED	line editor	
	ASM	assembler	
_	LOAD	converts .HEX to .COM	
_	MOVCPM	generates CP/M sizing	
BASIC	_	Basic interpreter	
BASICA		advanced Basic interpreter	
LINK	_	link editor	

creation or last modification. An example of this is as follows:



 FORMAT
 COM
 3816
 5-07-82
 12:00p

 CHKDSK
 COM
 1720
 5-07-82
 12:00p

 DISKCOPY
 COM
 2008
 5-07-82
 12:00p

 BASICA
 COM
 16768
 5-07-82
 12:00p

Under CP/M, a STAT command can be used to display information relevant to the number of blocks, size of file, number of extents and file attributes. With CP/M it is possible to display as well as alter information on file status, such as system or directory file, and read/write or read-only file status.

Recs	К	Ext	Acc	
14	2K	1	R/O	A:BOOT.Z80
38	6K	1	R/O	A: (DDT.COM)
33	6K	1	R/W	A: DUMP . ASM
4	2K	1	R/W	A: (DUMP.COM)

If only it were possible to have the file attribute options of CP/M with the full complement of MS-DOS/PC-DOS commands, including date and time stamp as part of the standard operating system!

Two Basic interpreters are supplied with PC-DOS, as well as demonstration programs written in Basic. These programs do make a good foundation for a better understanding of the Basic functions, and most people prefer them over the availability of an assembler as part of the distribution of system software. CP/M, on the other hand, supplies an assembler along with the sample source programs (.ASM) on their distribution disk.

However, under CP/M, one will find that there is not 100% portability of code between the interpretive MBasic and the BASic COMpiler. Microsoft did not discriminate between systems. This inconsistency exists under MS-DOS/PC-DOS as well. What makes it more difficult to understand is that the Basic compilers for MS-DOS are not compatible with those available under PC-DOS.

Hank Kee, 42-24 Colden St., Flushing, NY 11355

UNBEATABLE VALUE

8MHz Z-80H Single Board Computer. Outperforms All Micros & Most Minis

DON'T PAY MORE TO GET LESS

You get more for your money with the Wave Mate Super Bullet. Much more than any micro on the market. It outperforms most minis, too. You just can't find a better value. OEMs and systems integraters are finding that they pay *less* for Super Bullet and offer *more* to their customers. This makes better business sense, and bigger margins, too!

THE ONLY 8MHz Z-80H MACHINE OF ITS KIND

Super Bullet is unique. Wave Mate's exclusive enhancements of the basic Z-80H architecture offers 8MHz operation with flexible DMA facility, enhanced C-BIOS, fully interrupt-driven I/O and highspeed floppy disk controller. The CPU is utilized with a full complement of Zilogcompatible peripheral chips. Never so much sophistication and flexibility on a single board.

POWER/FLEXIBILITY

For years, the Wave Mate Bullet SBC has been recognized as the most sophisticated and cost-effective Z-80A, CPM-based single-board microcomputer on the market. A truly unbeatable price-performance package for the single user. Now, the "Super Bullet" adds a new dimension to Wave Mate's state-of-theart technology. Our new 8-bit, 8MHz



machine beats every 16-bit micro we've tested it against and there's documentation to prove it. "Super Bullet" has been designed especially for multi-user systems.

MULTI-USER ORIENTED

You get both CP/M 3.0 and MP/M II operation. You get an exclusively enhanced Z-80H-based CPU at a full 8MHz. You get 256K RAM and four serial ports. Highspeed floppy disk with track-buffered controller. Plus SCSI port and LAN option. All of the above and more with the tested and proven Super Bullet. It's an unbeatable value.

WAVE MATE INC. • 14009 S. Crenshaw Blvd. • Hawthorne, CA 90250 • Tel: (213) 978-8600 • Telex: 194369 WAVE MATE EUROPE • 159 Chee de Vleurgat • 1050 Brussels, Belgium • Tel: (02) 649 10 70 • Telex: 24050 CIRCLE 177 ON READER SERVICE CARD

In the **Public Domain**



Several BIOS enhancements from the early, quite basic, to the more sophisticated

by Chris Terry



he BIOS source code provided on the Digital Research CP/M distribution disk is set up for the Intel MDS (Micro Development System), and

is seldom of any use to the purchaser. This same BIOS is built into the MOVCPM utility that allows system relocation to suit the available memory size. Further, the standard BIOS "tolerates, but does not use" the IOBYTE at location 0003.

Thus, in the early volumes of the CPMUG and SIG/M libraries, at a time when CP/M 1.3 was still in use, we find quite a number of BIOS enhancements. Some of these are quite basic; others are more sophisticated and include hard disk support.

Basic BIOS

CPMUG Vol. 1 contains VBIOS31, VBOOT31, and ASSIGN, all written by Jeff Kravitz for a system running an IMSAI disk controller, a ProTech VDM-1 memory-mapped video board, and an IMSAI SI02-2 serial I/O board. Its main value is for study, particularly of a simple video driver and the routines that use the codes in the IOBYTE to attach different physical devices to the four logical devices of CP/M (CON:, RDR:, PUN:, and LST:). All character I/O routines inspect the corresponding bits of the IOBYTE and despatch the character to the physical device currently specified. The ASSIGN transient program sets the codes in the IOBYTE according to keyboarded commands. These routines remain among the clearest and most effective for use of the IOBYTE under CP/M 1.3, 1.4 and 2.2, and well repay close study. CP/M Plus, of course, has built-in provision for far more elaborate I/O control.

CPMUG Vol. 25 contains early CBIOS, BOOT, COPY and FORMAT programs written by Tarbell staff for their single-density disk controller with Shugart 800 or Persci Dual 8" drives. All of these programs have been superseded by later versions, but they are well commented and again are worth close study if you want to learn the basics of writing a disk driver. Note, however, that the BIOS does not include access to the disk parameter tables, which were not brought out into the BIOS until the advent of CP/M 2.0.

Advanced BIOS

CPMUG Vol. 38 is interesting for

two items. The first of these is a set of routines, with instructions, on how to integrate your own BIOS into the MOVCPM utility. You need MAC and SID to do this—it's a complex procedure for versions 1.3 and 1.4, and may need modification if you are using 2.2. It probably could be done nowadays much more easily with RMAC, which can generate both Relocatable (.REL) and System Page Relocatable (.SPR) code.

The second item of interest is DFOCO, a disk formatting and copy program for Tarbell or Delta doubledensity disk controllers. It can format or copy individual tracks in many different formats. Well commented and worth close study.

Until recently, disk controller manufacturers who also made CPU boards had a nasty habit of supplying their own operating system and putting all I/O routines in PROM on the CPU board to lock you into their system. SDS was one of these; thus we find several BIOS entries to allow the VersaFloppy II (a good, reliable controller) to run standard CP/M 2.2. One of these, for 8" and 5.25" floppy disks only, is to be found in SIG/M Vol. 26. Another, with support for XComp and SEAGATE-compatible hard disk, is in SIG/M Vol. 42. A BIOS that supports the DTC hard disk is to be found in SIG/M Vol. 50.


Anyone with a North Star Horizon system should look at CPMUG Vol. 82, which contains two North Star BIOS files, one of which has built-in drivers for the PMMI modem. The volume also contains various utilities. Cromemco

Integrating your BIOS into MOVCPM is a complex procedure.

users may be interested in SIG/M Vol. 41, which contains a BIOS for the Cromemco 16FDC and 4FDC disk controllers in a system running ACDOS, together with support utilities for CDOS.

Finally, an interesting BIOS submitted to SIG/M (but not released at the time of writing) implements Bob Lurie's scheme for increasing the capacity of a single-density disk from the nor-





If you bought your computer to save time, then you need SUPER, the most powerful database system you can use. Power is a combination of speed, ease of use and versatility. SUPER has them all.

FAST - To demonstrate SUPER's speed, ISA retained a professional dBASE programmer to benchmark SUPER vs. the acknowledged leader. A simple mailing list application was chosen to minimize dBASE programming cost. The results:

Task	SUPER Time	dBASE II Time
Set up/Program	5:20 min.	12:18:00 hrs.
Input 100 records	50:29 min.	1:27:50 hrs.
Sort & Print Labels	6:41 min.	4:18 min.
Totals	1:02:30 hrs.	13:50:08 hrs.

Notice that SUPER was faster at every task where your time is involved-and saving your time is probably the whole reason you bought a computer.

EASY TO USE - SUPER won because of its ease of use. Since it is menu-driven, office personnel can easily learn to use SUPER to set up their own applications, speeding and simplifying dozens of tasks without the need of programmer support.

VERSATILE - SUPER, unlike other business programs, doesn't dictate how to run your business. With SUPER the computer does what you want, when you want, the way you want it. SUPER may be the only business program you'll ever need. It can handle customer files, payables, receivables, depreciation, appointments, cost accounting, time charges, commissions, inventory, manufacturing control, and even matrix accounting systems!

SUPER PERFORMANCE AT A SUPER PRICE -

That SUPER beats the \$700 dBASE program may surprise you, but in terms of price vs. performance SUPER has no competitors. Among its features are: production input, data compression, multiple databases on line, transaction posting, file reformating, stored arithmetic files, flexible report formats, hierarchical sort and multi-disk files for up to 131, 068 records. It can select by ranges, sub-strings, and field comparisons. It interfaces to word processors such as WordStar™, SuperSCRIPTSIT™, Model II/16 SCRIPTSIT™, and NEWSCRIPT[™]. In fact SUPER has so many features that it takes a six-page product description to cover them all. Write or call and we'll send you one.

SUPER is available for IBM/PC, CP/M systems and TRS-80 Models I, II, III, 4, 12 & 16.

Prices:	TRS-80 and Osborne versions	\$250.00
	Other CP/M versions	\$295.00
	Manual (Price applicable to purchase)	\$ 25.00
	Now available for the IBM PC	\$250.00
	MasterCard and VISA accepted.	

SUPER/XT-FOR IBM

Now all of the above plus 60 fields, 32k maximum record length, relational structure, 10 indexes, table look-up on data entry for verification or insertion, upward compatibility with SUPER data files, multiple screens, user defined menus and more. Current users upgrade for price difference during introductory period. 299.00

Write for Catalogue



Institute For Scientific Analysis, Inc.

SOFTWARE FOR HARD USE ™

Dept MM-2 Institute for Scientific Analysis, Inc. P.O. Box 7186 Wilmington, DE 19803 (215) 566-0801

ORDERS ONLY 800-441-7680 EXT. 501

Trade mark owners: dBASEII-Ashton-Tate. SCRIPTSIT, SuperSCRIPTSIT, TRSDOS, and TRS-80-Tandy Corp. NEWDOS/80-Apparat, Inc. WordStar-MicroPro Intl. Corp. NEWSCRIPT-PROSOFT. LDOS-Logical Systems, Inc. CP/M-Digital Research.


CIRCLE 48 ON READER SERVICE CARD

*** MARCH SPECIALS *** *** HUGE DISCOUNTS ***	PUBLIC DOMAIN
LOMAS 286 S-100 SYSTEMS ARE HERE AT 18% OF 4x faster than 8086. 10 slot mainframe, dual 8" drives. 128K RA ports, CP/M 86. Options include additional RAM, Static RAM substitution w/battery. 10, 20 or 40 MB Winchester. 186 single bd computer w/concurrent CP/M, 128K or 256K on be	Continued from page 22mal 243K to 354K ("Single-DensityM, 2S + 2PDisk Formatting" Microsystems, October 1983). Willis Howard has writtenformatter to create standard tracks of
GODBOUT S-100 SYSTEMS:	two 2,432-byte sectors. A modified
BEST PRICES IN THE COUNTRY! 33% off list price; 38% educational discount. 34% discount for t software for orders over \$5,000.	
NEC APC 8086 SYSTEMS:	Expand single-
MICRO/MAINFRAME CONNECTION: Stand-alone model HO2 w/8" ds/dd drives, 128K RAM, CP/M 8 bundled software: \$2,758. HO3 Color: \$3,358.	6, extensive density storage to 354K.
NEW S-100 PRODUCT LINES: ACKERMAN DIGITAL *** DIGITAL GRAPHICS MACROTECH *** LEHIGH VALLEY ENCRYPTOR	
SEMIDISK RAM AT GREATLY REDUCED PRICES: 512K \$898 1 MB \$1,472 BATTERY: \$150	SYSGEN and patch to MOVCPM at also included. The BIOS reads and
	 writes either standard disks or dense disks in either drive, adjusting itself automatically. An article on this systewill appear shortly in <i>Microsystems</i>.
HAZELTINE ESPRIT TERMINALS: (QTY 1 TO 5): ESPRIT I: \$480 ESPRIT II: \$495 ESPRIT III: \$565 ESPRIT C II and III feature detached keyboard. III is TVI 950 look-alike. Serviced nationally by TRW	OLOR: \$785
HOUSTON INSTRUMENTS PLOTTERS AND DIGITIZI DMP 29 \$1,838 DMP 40 \$762 DMP 41/42 \$2,397 Digitiz	ER: er: \$694
SCION MICROANGELO S-100 GRAPHIC BOARDS:	FREE
MONOCHROME AND COLOR MA512-1: \$636 MA512-2: \$716 MA520-2: \$876 MA520S	W +: \$1,152 CATALOG!
OTHER EXCELLENT BUYS: IMS INTERNATIONAL systems and boards: 28% off list CORVUS WINCHESTER SYSTEMS: 18% off list INTERCONTINENTAL MICRO: 25% off list TARBELL Systems and boards: 25% off list PRINTERS: EPSON, NEC, TI, TALLY, DYNAX, JUKI 3M SCOTCH DISKETTES	Just let us know and we'll mail you a FREE <i>Creative Computing</i> Catalog—16 pages filled with books,
We are refocusing our product line to feature a wider variety of S-100 bc let us know your needs and interests. We will try to obtain the best discounts for you.	possible magazines, and more!
Please send \$4 for our elegant catalogue which is replete with high product specifications and obtain a \$10 discount coupon for first pur	chase.
Prices subject to change without notice. WE EXPORT: TWX 710 588 2844 ANSBACK: OWENSA	SSOC.
JOHN D. OWENS ASSOCIATES 12 SCHUBERT STREET STATEN ISLAND, NEW YORK	39 East Hanover Ave.

24 Microsystems March 1984

AZTEC							
FOR Quic	kC	Uni-Tools	C Tutor	z	Phact DB		
C Grafx COMMODORE C64 Cross Compilers							
AZTEC C86 8086/8088 new release 2.0		87 support 🗌 La	st object code rge memory m	odel [Basic graphics Fast I/O		
PC DOS/MS DOS \$249 CP/M-86 \$249 BOTH \$399	 Overlays Relocating assembler Linker & library Library has I/O, screen I/O, graphics, PC DOS-CP/M/86 Interfaces with DRI and MICROSOFT assemblers Compatible with AZTEC C for CP/M, APPLE, C64, & TRS-80 						
/PRO extension\$249C GrafxcallUni-Tools I\$ 99PHACT databasecallZ\$125Quick C\$125	/PRO includes optimizer, C86 debugger, and other tools Comprehensive color graphics for use with C or stand alone Tools I has make, diff, grep, & other UNIX inspired tools Phact is a comprehensive set of C database functions Z is a full screen C editor much like the UNIX Vi editor Quick C compiles C source into interpreted code in a flash						
AZTEC C II 8080/Z80 CP/M-80 \$199 /PRO extensions \$150	Full C compiler, assembler, linker, library utility, / PRO exten- sions include library source, utilities, ROM libraries, M-80 and RMAC interface						
AZTEC C80 TRS-80 MODEL III or 4 \$199 /PRO III and 4 \$349	The Model 4 system is full AZTEC C II and runs under TRSDOS or DOSPLUS, the Model III system does not support float. / PRO has float for III, Z, library source,						
AZTEC C65 6502 APPLE DOS \$199 ProDOS call	A complete C development system for the APPLE II and IIe with assembler, linker, editor, SHELL, library, and library source. Binary files execute under DOS or SHELL						
C CROSS DEVELOPMENT SYSTEMS C cross compiler, assembler, & linker PDP-11 \$2000 other \$750	Cross systems generate modules on a HOST system that are downloaded for execution on a target system. HOSTS include PDP-11 UNIX, 8086 UNIX ports, PC DOS, CP/M-86, CP/M, and APPLE. TARGETS include CP/M, APPLE, COMMODORE C64, & TRS-80.						
AZTEC C TUTOR APPLE or IBM \$99 other systems call	PRENTICE-HALL and MANX SOFTWARE SYSTEMS joined forces to produce an unmatched "hands on" C tutorial. Includes lessons, text, fast compiling student C compiler, and						
Quick C APPLE, CP/M, T-80 \$125	Quick C compiles C code into extremely compact interpreted code at blinding speed. Run time system has UNIX functions.						
SOFTWARE SYSTEMS P.O. Box 55 Shrewsbury, N.J. 07701 Order phone 800-221-0440 (outside NJ) 201-780-4004 (NJ and outside USA) Telex (ITT): 4995812 Information: 201-530-7997 Tech support: 201-780-8374 Shipping: per compiler next day USA \$20, 2 days USA \$5, 2 days worldwide \$75, Canada \$10, airmail outside USA & Canada \$20							

UNIX is a trademark of Bell Labs. CP/M, CP/M-80 and CP/M-86 are trademarks of DRI. PC DOS is a trademark of IBM. MS DOS is a trademark of MICROSOFT. N.J. residents add 6% sales tax. CIRCLE 245 ON READER SERVICE CARD



"UNIX isa well-designed,usableoperatingoperatingsystem,but it can'tprotectusers fromill-conceivedattemptsto produceenhancements."-- BanahanRutter





his month The UNIX File reviews another in the nonterminating series of UNIbooks, looks at writing programs in the shell, and at using your small

UNIX system for typesetting.

The UNIX Book

For want of a nail, the horse was lost. For want of a horse, the battle was lost. For want of a battle, the kingdom was lost.

And so it has been, all through history. Alas, what we have here is another valiant entry in the UNIbook arena which will probably be lost for want of a seemingly minor detail. The UNIX Book by Mike Banahan and Andy Rutter (Wiley, 1983) is one of the few non-American books on UNIX, and its British flavor adds to, rather than detracts from, the book's appeal. The authors seem to know the system quite well. They demonstrate use of the common system commands, the standard editor, shell programming, and the like. And this book conveys some sensible philosophy about UNIX.

"UNIX is a well-designed, usable operating system, but it can't protect users from ill-conceived attempts to produce 'enhancements.' Some suppliers feel duty-bound to include their own souped-up editors with the UNIX systems they sell. Are they really doing you a favor?

"If you feel that you must use the flashy editor supplied with your particular system, give some careful thought to portability-both its and yours ... [The UNIX portable software] means that you don't have to worry nearly so much about details of hardware that differ from one installation to the next. If you start using nonstandard software and don't have a copy of its source code, you could be in trouble when you move from one piece of hardware to another. Users who know only a nonportable editor (by 'portable' we mean one that has been ported, not one that vendors say could be) are at a big disadvantage."

In this remark the authors convey much significant advice for anyone using UNIX or looking around the UNIX marketplace (or any computer market, for that matter). Portability has both a theoretical and a practical side; if the code could be ported, but won't be because the software vendor has some stake in a particular hardware vendor or system, then how portable is the program really? This points out the advantage of buying software that is known to be widely ported, not just portable.

The book is organized in a fairly natural manner. There is a brief introduction, a chapter on files, one on the standard editor, the filesystem, filters, text preparation, a chapter on C, one on UNIX processes, system libraries, and system administration. Their terminology will seem quaint; they call a filesystem a "filestore," for example. And they use "SIO" for "stdio," the standard I/O library. There is some advice which is interesting but not useful, such as "be wary of the UNIX 'expert,' who may have learned the system so long ago that his knowledge is out of date." Fine advice, but how does a novice tell whose knowledge is out of date and whose is in? And, at odds with the spirit of the above advice, "devour the listings of as many real programs as you can" to learn more about C. Folks, many of the "real programs" are real crocks. What you want to do to learn C is to find good program source code examples to learn from. The same page contains the admonition to "read the other books," which is probably good advice, since some of the chapters in this book do little more than whet the appetite.

One of the things that UNIX is about is not retyping manuscripts once they've been proofread. (Although my column gets retyped once at present, this is a temporary-I hope-imposition caused by a change in typesetting services). All the UNIX tools assume that their files are text, so that you can process most any kind of text with the same tools. The phototypesetter software is no exception, and most other UNIX books have been prepared under UNIX using either the troff program or some other package (see below). The Banahan and Rutter book, alas, was apparently not typeset under UNIX. Somebody seems to have laboriously retypeset the entire book from the printouts produced under UNIX. The result, predictable where technical text is concerned, is a typographical disaster.

In this book you are expected to infer a lot from the examples given. But many of the examples are typeset poorly or incorrectly. Spaces appear and disappear; command names change, wrong quotes are used, and so on. There is sloppy typesetting of examples throughout, which leads me to believe that the book was typeset by somebody with no real understanding of UNIX. This is, I hate to say, the worst typesetting job I have seen in any technical book. Ever.

The hand typesetting is reflected in other areas as well. *The UNIX Program*-

WHY DEC AND INTEL CHOSE THE MARK WILLIAMS C-COMPILER.

DEC and INTEL wanted the best C technology available, with excellent code density, supporting the full C language and their specific operating environments all at a competitive price.

They found it all at Mark Williams.

WHY YOU SHOULD CHOOSE THE MARK WILLIAMS C-COMPILER.

Our C-compiler supports the dominant 16-bit microcomputers—68000, PDP-11, Z8000, 8086—with a proven reliable, high-technology product. We are shipping versions of C for a large number of environments including CP/M and PC DOS. Both cross and native compilers are available.

Call us for the distributor nearest you. OEM's should contact us directly about their specific requirements.

Mark Williams Company,

1430 West Wrightwood, Chicago, Illinois 60614, 312/472-6659.



CIRCLE 87 ON READER SERVICE CARD

UNIX FILE

Continued from page 26

ming Environment, which I reviewed last month, was prepared and typeset completely under UNIX, and has an excellent index (nine pages, three columns per page) although somebody renumbered the Roman numbers in the front matter after the index was done. The UNIX Book index is but two pages, two columns, large type. Many useful references are omitted from this index. But the appendices more than make up for the poor index. Tables of all the common commands, editor subcommands, shell syntax, a well-organized listing of the system calls and standard libraries, and so on-this is the reference material that you need when learning UNIX.

The authors claim that "very few UNIX sites have access to a typesetter," which is probably more accurate in Great Britain than in North America, where most large UNIX sites either own a typesetter or have access to one. So it's too bad that the authors of The UNIX Book were not able to make better arrangements for typesetting. Of course, a reputable publishing house such as Wiley should have come up with better arrangements. If they do so, and come out with a second edition that corrects the poor typesetting, then this book could serve as a good although slightly superficial introduction to UNIX. As it is, The UNIX Book has some very good points, but these are sunk by some very poor visual presentation.

Shell programming considered beneficial

In previous columns I gave a few examples of "shell programming." This time I'd like to comment on the shell as a programming language comparable to Basic, C, or PL/1 in its utility. The shell provides an interactive programming environment like that of Basic, with program structuring comparable to C or PL/1, variables (not limited to twocharacter names!), immediate or storedfile execution, file access, etc.

As one example, I needed a prompter for some data entry I am doing on another editing project. It collects bibliographic data (citation, author, date, etc.) on magazine articles. I first wrote it as a C program. This worked, but took lots of time to write and debug. Fortunately, I had to do some of the entry on a UNIX system which (temporarily) did not have enough memory to run the C compiler. Being forced to replace my C program with a shell file made me think a lot about shell files as programs. I was able to replace more than a hundred lines of C with about 30 lines of shell command file. It worked the first time (unlike the C program, which took several tries to get right). Not only that, but after running it for a while I decided to change some parameters. This involved simply editing the shell file; no recompilation step was needed to try out my changes.

I recommend this exercise for any aspiring UNIX programmer. Forego use of the C compiler for two weeks, and do everything as a series of shell files. During this time, learn some of the finer points of **make**, **awk**, **sh**, **pr**, **nroff** and **adb** (or **sdb**). During the time my home system was without C, I developed a (nonspooled) version of **lpr** which converted backspaces to overstrikes and did tab expansion (using only **awk** and **stty**), several versions of the bibliography

The use of existing tools in new ways enriches UNIX without building up new mythologies.

prompter mentioned above, an **awk** file to generate another **awk** file to read in and check a database, and other programs.

As well, at work we have replaced several C programs by shell files. To some programmers, this sounds like a step backwards (although it inarguably results in fewer lines of code to maintain!). Part of the UNIX philosophy consists of using the right tool for the right purpose. To me, this includes not inventing a new tool for which a perfectly good one exists. Of course there are tradeoffs between building new tools and using existing ones. My awk-based lpr would not be used on an overloaded timesharing system (but overloaded timesharing systems are supposed to be the ebb tide of the past). Part of the problem with some currently available UNIXes is that their maintainers did not familiarize themselves fully with the existing UNIX tools. Instead, they built a bunch of new tools or disfigured existing ones, rather than building tools out of combinations of standard utilities. The "new tools" approach complicates UNIX both for the end user and for subsequent developers; the use of existing tools in new ways enriches UNIX without building up new mythologies.

Typesetting from UNIX


UNIX has traditionally been used for preparing material to be typeset directly from computer-readable copy. This text can be checked by various spelling checkers, processed by equation, table, bibliographic, diagram and other preprocessors, formatted for a character printer with nroff, and finally typeset with a similar program called troff. But the troff program assumes that you have a particular typesetting machine, a Graphic Systems (WANG) C/A/T. They're not made anymore, and most people don't have one. However, if you have a small UNIX system you probably wish to get the benefits of the typesetting software. Here's how you can.

First decide if you need real phototypesetting, or if *good* proportionally spaced daisywheel printer output will do. Before you reject the latter, look at some printouts. Remember that this is what most micro-based word processors use. If the former, decide if you want to do the typesetting yourself or send it out to a professional typesetting firm.

If you want to buy a typesetter, you might consider buying a used C/A/T. They are somtimes available on the used equipment market. There also exists a serial interface which you'll probably need unless you have a Unibus VAX-11 or PDP-11 system. You'll be investing in really obsolete technology, but the troff which comes with your UNIX will know how to talk to it. You'll also need a photochemical processor to develop and fix the paper output—this will probably cost a few thousand more. And you'll need to develop a whole new realm of expertise to get good results.

Instead of a C/A/T, you might buy a more modern typesetter. Brent Byer of Textware in Cambridge, MA, sells a couple of packages for small UNIX systems. Both take the output from the standard troff and recast it for particular devices. Tpost transforms the CAT files into a format suitable for newer machines such as the Compugraphic MCS8400 with a serial interface. One of our customers at work has Tpost and an 8400. While it was not simple to set up, the results have seemed satisfactory to date. Textware also sells Tplus, which makes troff drive a daisywheel printer such as a Diablo, NEC Spinwriter, or the like. Tplus represents the output as best it can on a device with fixed type size but variable motion. For normal

THE ULTIMATE DISK CONTROLLER



ALL SIGNALS IEEE 696 (S-100)

\$299 Assembled and Tested

- Runs 5¹/₄" and 8" drives simultaneously
- Double Side, Double Density (1.4 MB 8")
- On board extended address bus driver (16 Meg)
- On board shadowable ROM (up to 8K)

This controller was designed using the very latest in state-of-the-art technology. The board is made of highest quality epoxy-fiberglass and all components used are available "off the shelf".

- 8 bit or 16 bit data bus
- Low power consumption
- Compatible with all 1771, 179X & 279X software
- I/O mapped (does not take up any memory space)
- Very fast runs at maximum transfer rate (.5 Meg B)
- Comes with free bios & instructions for your CP/M
- Reads & writes formats of the following systems: IBM 3740, System 34, IBM PC, Cromemco, Televideo, Morrow, Osborne, Kaypro, Lobo, Xerox,TRS 80 models 1, 2, 3, 4, 12, 16 and most other soft sectored systems
- Comes with format program & other utilities including Bios for CP/M 2.2 CP/M 2.2 w/Bios - \$100.00 CP/M 3.0 w/Bios - \$250.00



STATE

OF

THE

ART

TO ORDER, PHONE: MICRO DESIGN ASSOCIATES, INC. 25 S. 8th St. (314) 874-2777 Columbia, MO 65201 CIRCLE 85 ON READER SERVICE CARD

1 YEAR WARRANTY!

After warranty service will never cost more than ½ the price of a new board. Replacements shipped within 24 hours.

MANUAL — \$15.00 — Deductible From Purchase of Board

UNIX FILE

Continued from page 28 text such as letters, the sample outputs look quite good. For representing very large or very small-sized type, the quality drops off a little as the daisywheel letters get very far apart or very close together. But check it out yourself: **Textware International**, Box 14, Harvard Square, Cambridge, MA 02238. Their phone number is nice: 716-UNI-TEXT.

Another approach involves Bell Lab's new troff, also called Typesetter Independent Troff or Device Independent Troff (the latter is pronounced "dit-roff"; the former is better not pronounced). This is a major revision of troff that can be adapted to many new devices, including both typesetters and daisywheel printers. Unfortunately for the small-system owner, AT&T (Bell, Western Electric) only licenses ditroff in source form, and it's several thousand dollars. They have a binary sublicense, which would allow OEMs to sell ditroff to end users in binary form for \$200 in royalties, but the major porters of UNIX have so far passed over this opportunity (hint, hint).

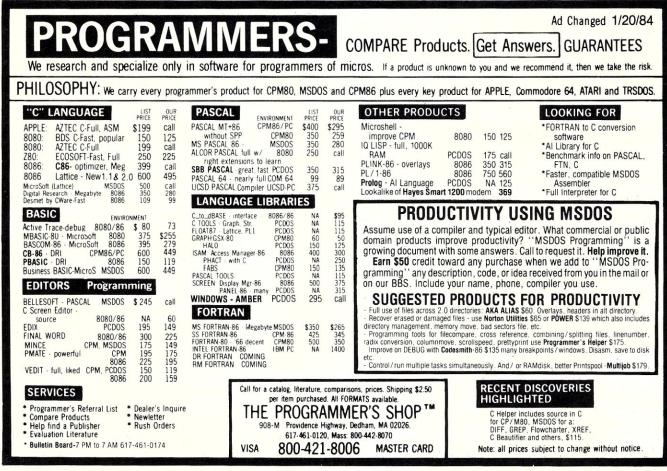
If you are not taken with troff, you


might look at a couple of other packages. Knuth's TeX package can be had for UNIX, as can the SCRIBE package from UniLogics. Both are rather newer designs than troff, and have about the power of troff with one of its standard macro packages. Both drive a range of devices, including daisywheel typewriters and phototypesetters, from the same input. However, they are much more verbose, and generally offer you much less freedom of action. They are difficult to write preprocessors for. And because they do not expect preprocessors, because they try to be all things to all people, they are quite large programs. I am familiar with all three, but have only used troff seriously. Perhaps I'll revisit the topic if and when I've made some real use of them. I doubt I shall use them, though, since SCRIBE babbles on so, while doing even the simplest thing, that it gives new overtones to the term "full-screen software."

There are thus several approaches if you want to do your own typesetting. And if you want somebody else to do it, you have a variety of other ways to proceed. Some typesetting shops will accept **troff** input files; others will accept output files. There are important issues regarding typefaces and different widths; I suggest you talk these over with your local typesetting firm. Many large cities now have typesetting houses which know about **troff**, so look in the yellow pages for typesetting firms and phone around until you find somebody who knows what you're talking about. If you can't find anybody in your home town, drop me a line and I'll try to put you in touch with somebody nearby.

Watch for my comments on the UNIX conference in January in the next column, as well as more on "shell programming" and some information on networking. Also, next month's issue of *Microsystems* will have a directory of UNIX software. Watch for it!

The UNIX File looks at many aspects of the UNIX operating system. If you have comments or questions about UNIX or this column, feel free to write to me at the University of Toronto Computing Services (UTCS), 255 Huron St., Toronto, Ontario, Canada M5S 1A1. If you have UNIX mail access to the USENET network, you can contact me at "decvax!utcsstat!ian". The opinions presented here are my own, and not necessarily those of the University of Toronto or of UTCS.—Ian F. Darwin





DISK MAKER® MAKES *FIFTY* DIFFERENT DISKS

Solving the 51/4" Disk Hassle

Frustrated with the multitude of 5¼" Disk Formats? Missing sales because you don't have the right format? Wasting time downloading software?

Solution: Disk Maker I

YOUR BENEFITS

- No more time consuming downloading. Finding two computers, connecting them, getting a modem program running in each computer, and then waiting becomes a thing of the past.
- From yours to theirs Your customer needs software on his XYZ but you have it on ABC. Disk Maker does the conversion — at disk speed.
- One to Many Disk Maker can provide disks in any of over FIFTY formats. And the number of formats is increasing monthly.

DISK MAKER II

Complete standalone Disk Maker II base unit includes one 8" DSDD disk drive, one 48 tpi 5¼" DSDD disk drive, 6 MHZ Z80B, 64K CP/M system with Disk Maker software. An additional 8" drive, a 96 tpi DSDD drive and a 10 M hard disk are available as options. Just plug in your terminal and make disks! Base unit: \$2995.00

What is Disk Maker I?

Disk Maker is a product which allows you to format, read and write over FIFTY popular 51/4'' disk formats on your existing S-100 computer.

What is included?

- An S-100 Floppy Disk Controller Board supports 4 drives, any combination of 5¹/4" or 8" — double-sided, double-density, 48 tpi or 96 tpi. And extendable to the new 3" drives in the near future!
- 48 tpi to 5¼" Disk Drive double-sided, double-density in a dual drive cabinet and power supply. A second 96 tpi DSDD drive is optional. Drive cables included.
- Powerful Disk Maker Software. DMFORM formats diskettes in any of over FIFTY formats. DMSET automatically links Disk Maker with your CP/M system to create up to four additional disk drives on your system. You can then just copy any programs from your system's disk drives to Disk Maker's — using standard CP/M® utilities or our enhanced Multiple Copy (MC) program.

What disk formats can I make?


Any of over FIFTY formats. Osborne, Cromemco, DEC Rainbow and VT180, Epson, Sanyo, TI, Xerox, Eagle, Archives, KayPro, NEC, IBM PC (CP/M 86), SuperBrain, Otrona Attache, Zenith Z-100, Heath (Soft Sector) and TeleVideo to name just a few. And new formats as they are added.

How much does it cost?

Disk Maker I, with S-100 controller board, one 48 tpi DSDD 5¹/₄" disk drive, dual drive cabinet and power supply, cables and Disk Maker software is priced at \$1,500.00! (plus shipping.) Please notice: There is no per format charge. All formats currently available are provided at no extra charge. Future software updates are only \$25.00.

Options:


96 tpi DSDD 5¼" drive: \$385.00 8" DSDD drive, power supply & cabinet: \$840.00.



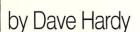
TM - CP/M, CP/M 86 - Digital Research, Disk Maker — New Generation Systems

1800 Michael Faraday Drive — Suite 206 — Reston, VA 22090 (703) 471-5598 • (800) 368-3359

CIRCLE 123 ON READER SERVICE CARD



Simple power failure backup systems for the S-100





o matter how dependable your S-100 machine is, it is still susceptible to power failures and line dropouts. A well-designed power supply can save

you if the dropout is short enough, but no filter can protect your system for more than a few seconds.

The best solution, of course, is an Uninterruptible Power Supply, but a UPS is also the most expensive. You could also use a good-sized DC-to-AC power converter, then buy a bunch of car batteries and then an AC-powered battery charger and hook them all up, but if you're like me, you'd probably have to sell your S100 frame to get enough money and make enough room for all that stuff. Plus, most "wet" batteries produce hazardous gasses when they are charged, and no one wants a room full of hydrogen gas and sulfuric acid fumes.

My own S-100 system runs 24 hours/day as an RCPM or RMPM, and suffers from line dropouts once or twice each week which, in the past, have caused a lot of grief. The worst problem was that the dropouts were often just long enough to cause the system to "glitch," but not quite long enough for the system to sense a power failure and automatically re-boot.

The solution, which has worked well for the past several months, was to replace the S-100 power supply with batteries. Surprisingly, it is easy to get inexpensive high-capacity sealed batteries in exactly the right voltages for an S-100 system. Five medium-sized "GEL-CELL" type 8-volt batteries, with a capacity of about 2 AMP/hours each, were used in my system: two batteries each for \pm 16V and -16V, and one for the \pm 8V line.

Because power regulation is performed on each individual circuit card in an S-100 system, the power supply voltages to the S-100 bus are not nearly as critical as they are in most other systems where the power supplies usually drive sensitive TTL devices directly. Therefore the battery voltages can vary significantly, as long as they are high enough to drive the S-100 cards' regulators.

Installing the batteries is easy, too, since they can just be attached to the S-100 bus power inputs. Because of their inherent low impedence, they also provide some additional filtering for the power supply. A three-pole power switch must also be added to allow the machine to be powered on and off.

After the batteries are installed, the machine's original power supply is still needed, but now it functions both as a primary S-100 power source *and* as a battery charger. Should the AC power line fail or drop out for a short time, the batteries will continue to run the system for as long as they are capable.

Of course, there are some parts of the system that can't be run by batteries, such as cooling fans and AC floppy disk drive motors, but many systems (including mine) have DC drive motors and use convection cooling. If your system has to have AC power to run these things, and you still want it to be able to run during a power failure, then you can always use a UPS or try a DC-to-AC power converter, but they will cost a great deal more than simple batteries.

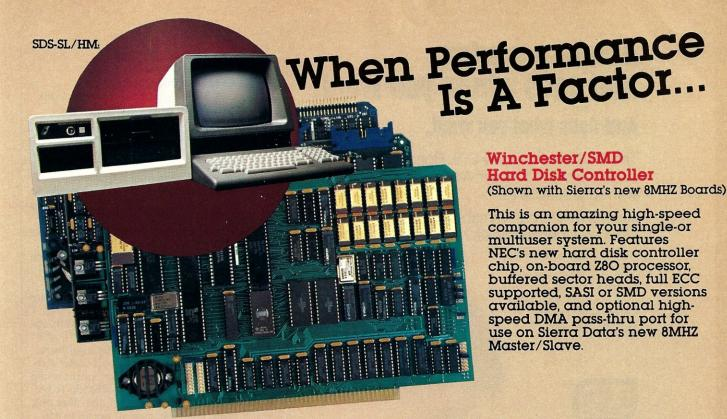
If you want to be able to run the system entirely on batteries instead of just having it stay "alive" during a power failure, you will probably have to add additional batteries to supply the +12Vor +24V lines for the disk drives. All my system does during a blackout is interrupt to a power line test routine and stay there until line voltage is restored, so the disk drives don't need to operate until the AC comes back on.

Replacing S-100 power supplies with batteries is surprisingly easy.

Phantoming and banking

Several readers have written asking the difference between "phantoming" and "banking" memory. Next month's S-100 Bus will discuss these two S-100 phenomenon as they exist in the IEEE-696 standard, and will include some easy ways to add them to any S-100 system. But to quickly answer the readers' questions, phantoming, in terms of the S-100 bus, is performed by just asserting a bus line (called PHANTOM*) that disables one memory block so that another may temporarily exist in that block's address space.

Many disk-based systems use phantoming to switch in a boot-up ROM to load an operating system, then switch the ROM back out so that the operating system can have 64K of RAM.



8MHZ-SBC Master and Slave Boards 8232 Math Processor (M & S)

Now, from a Z8O processor, the most incredible throughput available today in the S-IOO industry! As the powerful nucleus of a Sierra Data-supported CP/M 2.2* or 3.0* system, our master makes any system look good. With networking TurboDOS* and our new slave, the results are absolutely unbelievable. Check these features (M-master, S-slave):

- Z3OH (M & S) Z8OA (M optional)
 Dart, 2 serial ports (M & S)
 PIO, 2 parallel ports (M & S)
 CTC, 4 counter timers (M & S)

- . From 64 to 512K on-board RAM (M & S)

SBC-100 and SBC-100S Boards

The workhorses of the singleboard computer industry. At 4MHZ these totally IEEE-696 compatible champs out-perform even the 6MHZ imitators. In standalone or slave-satellite configurations you get dedicated Z8OA processing with 64K RAM, 4K EPROM, 2 serial RS-232 channels, 2 parallel channels, 4 counter timers and a host of floppy and hard disk

- 4K/8K/16K EPROM (M & S) Meets IEEE-696/S-100 Standards (M & S)
- NEC 765 Floppy Disk Controller-controls 8 in. and 5¹/₄ in. floppy drives simultaneously (M) Multiple Master Buss Arbitration
- Main of the second se

- independent bus transfer circuit (S) Either one or two users per slave under TurboDOS* (S)

interfacing options. Teamed up with Sierra-supported CP/M 22 or networking TurboDOS* you get the most computer power and upgradability for the money.



Tarto DOS User's C.



ZSIO-4

A powerful four-port RS-232 serial I/O and real time clock board. Zilog SIO-chips provide ideal links to CP/M-MPM-and AlphaMicro-based systems for multiuser processing with high speed data communications.

*TurboDOS is a Registered Trademark of Software 2000 Inc. *CPM is a Registered Trademark of Digital Research

Out-perform your competition with a company that stays a step ahead. Ask for our free "Performance Building Kit" today.



216-892-1800



SIERRA DATA SCIENCES

Fresno, CA Product Support Division • 25700 First Street • Westlake, OH 44145 (216) 892-1800 • TELEX: 980131 WDMR

CIRCLE 23 ON READER SERVICE CARD

At last, a modem that goes where you want.

And does what you want.

The S-100 Modem[™] by U.S. Robotics. 300/1200 baud. Auto dial/answer. A limited two-year warranty. Just \$449.*

And it's fully-programmable with Telpac[™]− USR's telecommunications software package.

*Suggested list for S-100 Modem with complete manual and phone cord. Telpac software (optional) – \$79,00.

S-100 Modem, TELPAC, USR logo and U.S. Robotics are trademarks of U.S. Robotics Inc.



U.S. ROBOTICS INC. 1123 WEST WASHINGTON CHICAGO, ILLINOIS 60607 (312) 733-0497

CIRCLE 109 ON READER SERVICE CARD

S-100 BUS

Continued from page 32

Banking, or, more properly, bank selecting or bank switching, is performed by (usually) writing a value to a control port to cause one block of memory to be disabled, and another to be switched into its address space.

Bank switching is frequently used in multiuser or multitasking systems so that each user, or task, can have its own large bank of RAM. MP/M II, for example, allows up to 16 banks of memory of up to 48K in size. CP/M Plus uses bank switching for buffering things like directories and disk files to greatly increase its processing speed.

Bank selecting and phantoming are similar in their functions, except that phantoming is caused by a hardware operation (asserting PHANTOM*), and bank selecting is caused by a software operation (writing to a port under software control). In addition, phantoming allows only a single set of blocks to be switched (one turned off, the other on), while bank selecting allows up to 256 blocks to be selected.

CP/M Plus uses bank switching for buffering, which greatly increases processing speed.

The IEEE-696 S-100 bus also allows extended addressing (that is, up to 24 bits of addressing) that could be used by an 8-bit processor like the Z80 only if it were treated as bank-selected memory. Unfortunately, because the Z80 can only directly control 16 address bits, extended addressing is of little use unless some nonstandard provision is made for a block of "common" memory-in other words, bank selecting. It is interesting to note that 8-bit operating systems like CP/M Plus and MP/M that require multiple banks of memory cannot operate with extended addressing for the very same reason.

Bank selecting, phantoming, and extended addressing can all live comfortably together in the same S-100 system, although it is unlikely that there

QDP-300 The peace of mind computer.

Introducing our third generation computer... the all-new QDP-300. Now, you can rest assured you've found the most advanced microcomputer on the market today. The QDP-300 is a userfriendly system – its on-line "Help" system gives even untrained operators access to its full power. It uses CP/M* and MP/M* operating systems that assure the user of an abundance of compatible software. The QDP-300 even has a dual voltage system that allows worldwide operation (115 or 220 volts) at the flick of a switch. For word processing, financial forecasting, engineering design and manufacturing, inventory, payroll, bookkeeping and more, the QDP-300 will work hard for you for years and years to come. It's also comforting to know that the QDP-300 is fully expandable and readily upgradeable as your computer needs grow. There's even more. It might make you sleep better to know that the QDP-300 is backed by one year, onsite warranty with service provided by General

Electric Apparatus and Engineering Services, with more than 50 service locations nationwide. If these features and all of the others we've built into the QDP-300 don't bring you peace of mind, then the low price tag will.


More Flexibility – Easily upgradeable to 16 bit capability which gives the user 8 or 16 bit operation. IEEE 696/S-100 Bus.

• More Speed – Unique "cache memory" disk operation makes the QDP-300 one of the fastest operational 8 bit systems on the market.

More Power – Advanced single board design utilizing Z80B** CPU operating at 6 MHz.

 More Storage - Dual 8" floppy disk drives provide a total of 2.4 MB of formatted storage (10 MB and 15 MB internal hard disk system optional; 30 MB external hard disk system also available.)

Call or write for complete specifications and literature.



COMPUTER SYSTEMS 10330 Brecksville Road, Cleveland, Ohio 44141 (216) 526-0838, Telex: 241596 Specifications subject to change

*CP/M and MP/M are trademarks of Digital Research Corp. **Z80B is a trademark of Zilog Corp.

CIRCLE 160 ON READER SERVICE CARD

A NEW BREAKTHROUGH FOR YOUR APPLE...



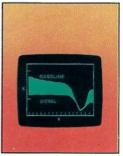
Introducing A+, the Most Significant Advance in Apple History!

It's here! Big, bold and bursting with page after page of the latest in hardware, software, programming—and more! **A+** is the monthly magazine written exclusively for your Apple microcomputer. Each issue gets you involved with a host of fascinating features, probing updates, unique departments—and reaches to the depths of your imagination to challenge you with daring new strategies and adventures!

Here's just a sampling of what **A+** is all about:



HARDWARE: From the latest advances in telecommunications and networking...to new ways to augment memory and access a wider variety of peripherals with greater ease...each issue of **A+** gets you involved. **SOFTWARE:** What's new on the market and how you can make your system more powerful...plus full reviews and programming information.



UTILITIES AND DIAGNOSTICS: In addition

to language utilities, **A+** helps you troubleshoot problems... makes you faster and more efficient...with utilities ranging from record processing to data transfer.

BUSINESS AND FINANCE AIDS: Software for financial forecasting and analysis...general accounting programs...financial news retrieval services...and business graphics so you can see just where your money is going.

GAMES: Take the **A+** challenge — with hoards of innovative brain teasers...from games to help you learn spelling and arithmetic...to games that provide fun and adventure!



PROGRAMMING TOOLS: Speed up



program development with Apple text editors, testing and debugging aids and data base management systems. Since your Apple can speak many languages—from Cobal to Basic and Pascal—**A+** gives you a

wide range of utilities for each language so you can create your own exciting programs.

HOME/PERSONAL PROGRAMS:

covers it all...from basic processing...to helping you draw with Apple graphics...to speed reading...music theory and composition... even a course on cooking with your Apple... and then how to monitor your diet easily and accurately...along with many educational programs to learn math, science, and geography.


DATA FILES: Let A+

probe new data base management systems so you'll be able to organize, store and retrieve information in ways you never thought possible.



YOUR TURN: Speak up with your ideas and innovations and network with other Apple users near and far.

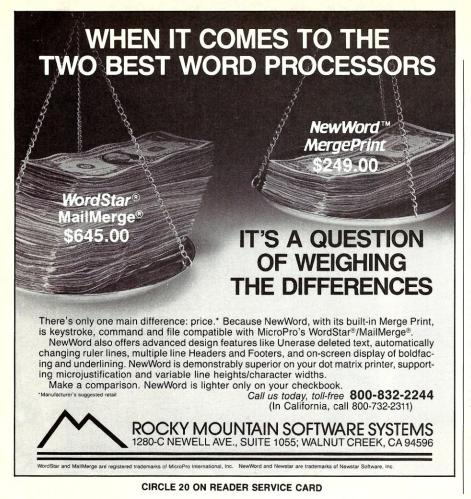




WINCHESTER DRIVES... A TANTALIZINC COMBINATION OF CONVENIENCE CONVENIENCE CONVENIENCE ON A SHORT COURSE ON A SHORT COURSE ON A SHORT COURSE ON A SHORT COURSE ON A THEASURE CHEST OF GAMES APPLE PIE... COOKING WITH YOUR

Plug into Savings of Up to 33% with Our Introductory Offer!

Two years only Three years onl	sues) only \$19.97—20% off! \$36.97—26% off! y \$49.97—33% off! ne-year subscription price of \$24.97.
Name	
Address	8H179
City	
State	Zip
Check One: Pay	ment enclosed. Please bill me.
Please charge my: MasterCard	VISA American Express
Card No	Exp. Date
fied users of our mo	ceive special offers from quali- iling list? YES NO
MAIL TO: A+, P.O.	Box 2964, Boulder, CO 80322



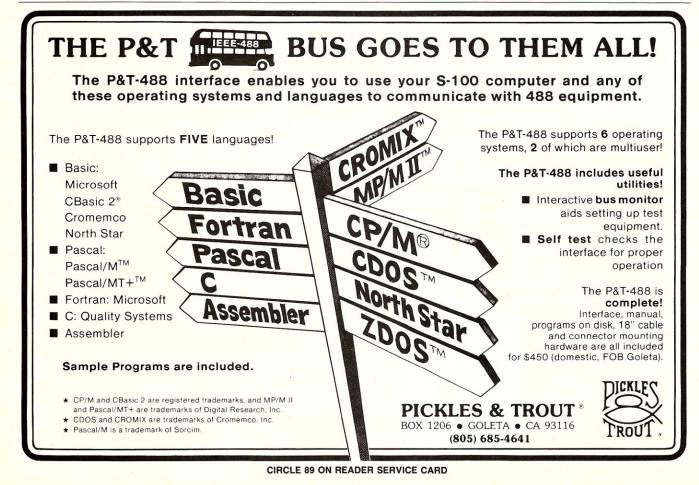
S-100 BUS

Continued from page 34 would ever be a need for both bank switching *and* extended addressing at the same time, since either method will allow more memory than any single S-100 frame could ever hold (at least until next year).

Future topics

Along with next month's phantoming and bank selecting examples, future S-100 Bus columns will include the much promised North Star bus pin-out comparison, more IEEE-696 standard "tutorials," and simple S-100 interfaces, like an S-100 to SASI or SCSI controller interface. However, I depend on reader feedback to set the direction of this column. I encourage reader participation in "The S-100 Bus," and look forward to your mail and calls. If you would like to see any particular facet of the S-100 bus discussed here, please let me know.

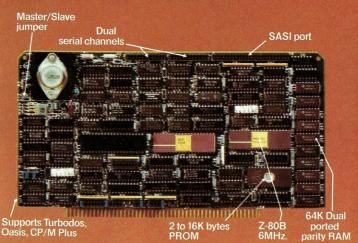
This column is intended as a forum on S-100 bus topics. Readers are encouraged to send in questions on the S-100 bus, which I will attempt to answer. Please write to: Dave Hardy, 736 Notre Dame, Grosse Pointe, MI 48203.



THE ULTIMATE MULTI-PROCESSOR BUILDING BLOCKS

SBC 300 single board computer

VFW-III floppy/Winchester disk controller



5¼" Floppy 8" Floppy B" Floppy B" Floppy B" Floppy Buffer manager DMA

AND HERE'S WHY!

and correction

Our Competitors:	The SDSystems Advantage:
Disk Storage Read Request Bus Master Disk Request Slave	Disk Write (DMA Transfer) Disk Storage Read Request Master Disk Request Slave

The SBC 300 offers you 64K bytes of dual ported parity RAM. Dual porting allows DMA transfers from disk storage *directly* to an individual slave processor. This maximizes multi-processor system performance.

Performing the DMA transfers is the VFW-III peripheral controller. It is quite possibly the only S-100 disk controller you'll ever want to buy. With the VFW-III you'll have simultaneous control of up to three 5¼" Winchester drives and up to four 5¼" and 8" floppy drives.

Together they are the ultimate multi-processor building blocks. Systems integrators appreciate our strict adherence to the IEEE-696 specification and our complete line of high quality S-100 bus products. Evaluation hardware is available for qualified OEM's. Call, write, or circle the number below to receive technical information on these and other fine SDSystems products.

Z80 product Zilog Corp. Turbodos is a trademark of Software 2000, Inc. Oasis is a trademark of Phase One Inc. CP/M Plus is a trademark of Digital Research, Inc.

P.O. Box	28810
----------	-------

Dallas, Texas 75228

214-340-0303

Telex 682 9016



CIRCLE 3 ON READER SERVICE CARD



- MULTI-USER HARD DISC SYSTEM
- **TURBO-DOS OPERATING** SYSTEM
- ★ UP TO 4 INDEPENDENT USERS
- * S-100 BUS **ARCHITECTURE - 6 SLOTS**
- * 8-BIT AND/OR 16 BIT **PROCESSOR BOARDS**

The "Turbo-Micro" is a revolutionary new business system designed for single or multi-user, multi-processor networking capabilities for fast response time. The "Turbo-Micro" is an attractive desktop computer with modular designs for fast and

easy maintenance, yet it is rugged and well packaged for safe shipping and handling. It represents a state-of-the-art advancement with reliable components and disk drives. It is a powerful, yet compact system, 16'' W x $7\frac{1}{2}''$ H x $22\frac{1}{4}''$ D.

PACKAGED DEALER PRICE \$4995.

PRICE INCLUDES:

- Complete desktop system with 110/220V power Master processor board - Z80B 6MHz, 64K. Byte
- memory, 2 serial/2 parallel ports, DMA
- Two slave processor boards, Z808 6MHz, 64K. Byte memory, 4 serial/2 parallel ports, per board 25M. Byte winchester hard disk, 5¼" drive Floppy disk drive DS/DD, 1.6M. Byte, 8" drive Turbo-Dos* multi-user operating system with print spooling capabilities

- 100% CP/M*compatibility Complete manuals with schematics and diagnostics

Please call today or visit us, to reserve one for you, and MAY THE TURBO FORCE BE WITH YOU!

OVERSEAS INQUIRIES ARE INVITED.

- Turbo-Micro is a trademark of Advanced Computer Technology, Inc.
- CP/M is a trademark of Digital Research Corporation Turbo Dos is a trademark of Software 2000, Inc.

Printed in USA

@1983 ACT Inc.

SYSTEM OPTIONS:


- 16-bit processor, Intel 186 CPU with 128K. Byte or 256K. Byte memory
- Master/Slave CPU upgrade to 128K. Byte memory

- Master/Slave CPO upgrade to 125K. Byte memory Battery back-up for up to 10 minutes of operation System upgradable to the powerful stand-alone cabinet for future expansion CP/M 2.2*or CP/M 3.0*operating system Complete library of application programs, general business accounting, CPA, medical, dental, pharmacy, construction, manufacturing, POS, PTY management and many others Terminals and printers are optional

CIRCLE 8 ON READER SERVICE CARD

DVANCED COMPUTER TECHNOLOGY, INC.

5575 MAGNATRON BLVD., SUITE D SAN DIEGO, CA 92111 (619) 571-2746



Letters to the Editor

This month ... problems plaguing the PIP utility, differing views on Nevada Fortran, and a closer look at memory management in older S-100 systems Dear Mr. Libes,

Steven Fisher's article "PIP Data Between Computers" (Microsystems, July 1983) performs a great service to CP/M users and provides insight into an important, but poorly documented, program. He indicates that his approach will work on machines whose **CBIOS** (Customized Basic Input/Output System) does not implement the reader or punch BDOS functions. Unfortunately, he does not fully describe the procedure for using the console port to transmit files. His suggestion to change BDOS function numbers 3 (reader) and 4 (punch) to 1 (console input) and 2 (console output), respectively, does not work properly. There are three major problems whose discussion may save other users many frustrating hours.

1. BDOS function 1 (console input) in CP/M version 2.2 echos the byte received from the "console" port. When this port is attached to a CRT, this echo permits the user to see what was typed. However, when this port is attached to a computer running a program with Mr. Fisher's sequential read/write handshaking protocol, the echo produces undesirable side effects. In a situation with a CompuPro/Godbout Interfacer-4 board transmitting to a Teletek Systemaster, the side effect is for the first character of the original file to be propagated throughout the received file as every other character. This can be explained by the echo of BDOS function 1 and the I/O buffers in the Godbout and Teletek.

The easiest solution to this problem is to use BDOS function 6 (Direct Console I/O) for reading. This function does not echo and uses the value of register E to set reading, as is shown in Listing 1.

2. The second problem is more difficult to repair. When PIP completes its file manipulation, it performs a warm boot and returns control to the CCP. Under normal circumstances, this condition is conveyed to the user with the familiar CP/M prompt: A >. What could be more natural? However, when another computer running Mr. Fisher's handshaking protocol is attached to the "console" port, the prompt is transmitted and duly echoed by the receiving computer's CCP, or executing PIPIO program. The sending computer's CCP receives this, fails to find a program (COM file) by that name and sends a response intended for a CRT but which becomes more input to the receiving

		LISTING 1	
RCV:	MVI E,OFFH	;LOAD F	F TO READ
	MVI C,06 CALL BDOS	;BDOS I	DIRECT I/O FUNCTION
	STA 0109	;A HAS	CHAR, STORE IT FOR PIP
		LISTING 2	
LOCATION	INST	TRUCTION	
0100H	JMP	0200	JUMP TO TIME DELAY
0103Н	JMP	010A	JUMP TO RECEIVE
0106H	JMP	0150	JUMP TO SEND
0109H	NOP		CHAR FOR PIP.COM
:			
:			;READ AND WRITE
:			;ROUTINES
:			
0200H	LXI	H, FFFF	;HL HAS # OF WAITS
0203H	DCX	H	;16 BIT DECREMENT
:			
:			;READ
:			; COMPARE H AND L
:			
024DH	JNZ	0203	;LOOP UNTIL WAIT DONE
0250H		A, OCE	;REPLACE PIP'S
0252H		0101	;ORIGINAL JUMP LOCATIO
0255H		A,04	;
0257H	STA	0102	;
025AH	JMP	0100	GO TO IT

SOLUTION'S

Like the molecules in a snowflake, the elements of a computer database can be structured and related in an infinite variety of combinations. Being able to present these combinations quickly and efficiently, with maximum flexibility and minimum programming knowledge, is the mark of excellence which sets the sophisticated database management system apart from the ordinary.

Thousands of satisfied users, from amateur and professional programmers to government agencies, major corporations and industries, have found that DataFlex has no equal in applications development software.

Write or phone for our latest literature and a list of existing applications.

Compatible with CP/M, CP/M-86, MP/M-86, MSDOS, PCDOS, TurboDOS, Novell Sharenet, PC-Net, Molecular N-Star, Televideo MmmOST, Action DPC/OS, Omninet, IBM PC w/Corvus and OSM Muse.



DATA ACCESS CORPORATION 8525 S.W. 129th Terrace, Miami, Florida 33156 (305) 238-0012 TELEX 469021 Data Access CI MSDOS is a trademark of Microsoft. CP/M and MP/M are trademarks of Digital Research. DataFlex is a trademark of Data Access Corp. CIRCLE 215 ON READER SERVICE CARD

LETTERS

Continued from page 41 computer. These transmissions of "A", ">", "?", etc., continue ad infinitum.

One solution is to disconnect the cables connecting the two computers, but, aside from the inelegance of this approach, we found that often the receiving computer had failed to close its file at that point and the transmitted file was lost. Our solution was to check every character sent for Control-Z (end of file) and, following its transmission, to alter the appropriate memory locations in the CBIOS of the sending computer so as to route subsequent console output to a harmless device such as a printer. Two problems with this are (a) the sending computer hangs, and (b) the memory locations to alter are specific to a particular CBIOS, and therefore the program cannot be used on other systems.

3. Using the console means changing cables, but the sending computer begins transmission as soon as PIP.COM and the ASCII file are loaded into memory. On disks with short directories, this requires a high degree of hand-eye coordination to complete the cable change in time. We used a time delay which, because of line noise due to cable changes, incorporated Direct I/O reads. Forcing PIP to perform an initial wait requires the code shown in Listing 2.

The problem of implementing PIP's INP: and OUT: functions using a console turned out to be much more difficult than we anticipated. Moreover, our solutions required system-specific manipulations that defeated our attempts to produce transportable code. Perhaps other users have produced better solutions to these problems; if so, we certainly hope they publicize them.

James W. Haefner and Scott E. Kelso Department of Biology George Mason University Fairfax, VA 22030

Dear Mr. Libes,

Having read the article on MP/M 8-16 in Microsystems (January 1984), I thought you might be privy to the solution for implementing WordStar 3.24 on the Altos 8600-12 under MP/M-86 2.11FO. Every 10 minutes or so the machine locks up-no error message or anything; more frequently with more users; sometimes with just one! I have sent away for updates to WordStar and MP/M-86. Meanwhile, Altos doesn't know how to fix it and MicroPro swears it works. I've had my hardware checked out and I've used new copies of my originals. I've tried making the memory partitions larger (and smaller). Among others, I've made the following **GENSYS** responses:

enable compatability attributes:
yes
(I then SET * .OVR & WS.CMD
[F1=ON, F2=ON, F3=0, F4=ON])
Temporary File drive B (my hard disk)
Maximum locked records per
process = 14
Total locked records in system
= 40
Number of extra process
descriptions = 60
Maximum paragraphas per process
= FFFF
Number of Queue Control Blocks
= 60
Size of Queue Buffer Area in bytes
= 600
Number of extra memory description
= 60
2000 1800 3800 1800 4800 0800
5000 0800 5000 0800 6000 0800
6800 0800 7000 0800 7800 0800

total character control works: 16

With the exception of item #1 and the 0800 memory segments, the numbers above are all larger than the default numbers. Any help you can give me would be worthy of publication, for sure—I've heard similar complaints from other people.

Jeb Bonsteel

Data Manager

Southern Maryland Health Systems Agency 9131 Piscataway Rd., P.O. Box 85 Clinton, MD 20735

Editor's note:


If any reader has encountered similar problems, or has suggestions for a solution, a letter would be very much appreciated.

Dear Mr. Libes,

I would like to take issue with the glowing review of Nevada Fortran, written by David L. Dupuy, which appeared in the November 1983 issue. My own experience with that compiler (I have version 2.2) is less than satisfactory. Besides its limitations, which the reviewer notes in passing, it has far more serious problems that were left unmentioned. The most glaring of these is the total lack of context in any error messages. A recent compilation of one of my programs produced this:

*** ERROR *** Unidentifiable Statement

No context, no line number, nothing. In order to debug my programs, I have been forced to introduce *deliberate er*-



CIRCLE 50 ON READER SERVICE CARD

rors in order to isolate the location of the real ones. Perhaps Mr. Dupuy is beyond the stage of writing code which contains errors; for me, this one problem makes the compiler essentially unusable.

There are other irritations in Nevada Fortran-for example, the fact that when reading in formatted data, input of characters which are inappropriate (i.e., letters when digits are expected) often causes the program to crash, spewing several lines of incoherent error messages to the screen before it dies. Also, Mr. Dupuy reports cheerfully that Nevada Fortran actually beats interpretive Microsoft Basic for speed. What a relief that should be to prospective buyers!

There are other annoyances, but of the kind I expect in a \$29.95 product. It is the major error-handling problems which are so devastating, especially given that many buyers may know no other language but Basic and may attempt to use this inexpensive opportunity to learn Fortran. Good luck to them.

Lastly, I found it distressing that the review, which ended with instructions on how to purchase Nevada Fortran, followed by Ellis Computing's response to the few criticisms Dupuy did mention (they sure respond quickly to a review), was then followed on the next page by a full-page ad for Nevada For-

up to the size of the SemiDisk itself.

you could implement an 8 Mbyte

Time was, disk emulators were afraid

of the dark. When your computer was

turned off, or a power outage occurred, your valuable data was lost.

But SemiDisk changed all that. Now,

the Battery Backup Unit takes the

But one thing hasn't changed. That's

our commitment to supply the fastest,

highest density, easiest to use, most

compatible, and most cost-effective

It's the disk the others are trying to

stul

NO WAITING

disk emulators in the world.

worry out of blackouts.

spooler!

SemiDisk.

copy.



afford to be without one.

	256K	<u>512K</u>	1Mbyte
SemiDisk I, S-100	\$895	\$1095	\$1795
IBM PC		\$1095	\$1795
TRS-80 Mdl. II, CP/M		\$1095	\$1795
SemiDisk II, S-100		\$1395	\$2095
Battery Backup Unit	\$150		
Version 5 Software U	pdate	\$30	

Time was, you had to wait for your disk drives. The SemiDisk changed all that, giving you large, extremely fast disk emulators specifically designed for your computer. Much faster than floppies or hard disks, SemiDisk squeezes the last drop of performance out of your computer.

Time was, you had to wait while your data was printing. That's changed, too. Now, the SemiSpool print buffer in

SEMIDISK SYSTEMS, INC.

P.O. Box GG Beaverton, OR 97075 (503) 642-3100 Call 503-646-5510 for CSBS*/NW, a SemiDisk-equipped computer bulletin board, 300/1200 baud SemiDisk, SemiSpool Trademarks of SemiDisk Systems. CP/M Trademark Digital Research.

CIRCLE 67 ON READER SERVICE CARD

tran and other compilers. While computer journals have traditionally tread the fine line between product promotion and fair criticism, this was too much for my stomach. Microsystems owes more to its readership than the gleeful pushing of mediocre products. Meanwhile, I am spending real money on a real compiler. It's worth it.

> Rex E. Bradford 3 Bush Hill Road Ipswich, MA 01938

Dr. Dupuy replies:

(1) Obscure error messages: the error handling in the compiler could certainly be better. In retrospect, that would have been worth mentioning. I did not have significant problems tracking down errors, so I did not consider it a problem. But for \$29 I did not expect it to measure up to a DEC compiler. My usual technique for debugging is to write a "fiveliner" if I am unsure of the effects of a given few lines of source code, and debug these small modules separately.

(2) Reading formatted data: as far as I am aware, any Fortran will have problems if a formatted read statement encounters inappropriate data. Some Fortrans (Microsoft?) assign zeros and keep going, and that's worse! You then have a problem and don't know it. I got two error messages with Nevada Fortran while entering alphabetic data on an F format: (a) Runtime error: ILL CHAR, and that seems like an informative error; (b) Program was executing line ???? in routine MAIN. In this error message, I presumed there was a provision in the setup options that I overlooked to have the question marks replaced by the actual line number, but I didn't attempt to search this out. For most data input, the free form ACC.EPT works well. In general, I found the error messages were adequate, especially with the details in the manual nearby.

I personally have no objections to an ad near a review article. That's a guestion that could be included on a questionnaire to subscribers, if Microsystems puts out another questionnaire.

> David L. DuPuy Assoc. Professor Virginia Military Institute Lexington, VA 24450

Dear Mr. Libes.

Andrew Bender's article on adapting older S-100 machines (November 1983) for extended memory was timely and well presented. However, he fell a little short by assuming that the Z80 is limited to a byte at a time when moving data between banks.

It is true that the Z80 cannot move data directly between banks without some extra hardware, but data can be

moved more swiftly by than a single byte at a time. The method I used when implementing CP/M Plus was to set aside a 128-byte buffer in the common area of memory. This allows me to use the Z80 block move instruction to transfer blocks of data at a time, and since I needed exactly 128 bytes of memory for auto disk selection, its use wasn't wasted. Although, since CP/M Plus is relocated to 1K boundaries, the average system probably has at least this much memory wasted anyway.

The procedure necessary to transfer data between banks goes like this: select the source bank, block move 128 bytes into the common buffer, select the destination bank, and finally move the 128-byte buffer to the destination.

If a large amount of memory is to be transferred between banks, such as the CCP, using this method will greatly speed the operation.

> Robert Blum 5536 Colbert Trail Norcross, GA 30092

Dear Mr. Libes,

I am somewhat disturbed at the number of people who present, in a public fashion, an overly simplistic view of the memory management problem in an S-100 system, particularly in connection with CP/M Plus or MP/M. I was prompted to take action, in the form of this letter, by the last-straw effect when I read Andrew Bender's article, "Extended Memory Management for Older S-100 Computers," in the November 1983 issue of Microsystems. While the article is well written and well presented as far as it goes, it covers only the surface of the problem; and the solution presented, in the form of an actual circuit, is thereby inadequate except in the most advantageous of circumstances.

There are two problems which were not addressed in this particular article, and in others I have seen. The first is relatively simple and easily solved, but is nonetheless extremely important in all but the simplest of systems. This problem relates to the use of DMA (Direct Memory Access) devices.

When it has control of the bus, a DMA device must place the addresses it wishes to access onto the bus; this includes, for IEEE-696 compatible devices, the extended address lines. However, many extended addressing circuits presented do not take this into account and constantly assert the upper address lines. There will be no problem in systems with no DMA devices, but since there is a simple solution, it should be incorporated from the beginning to allow for the future addition of DMA devices. The S-100 bus provides a signal known as ADSB* (Address Disable). This signal is used in the transfer of control to a temporary master (DMA device) in order to disable the address lines of the permanent master (CPU). The output of an extended address latch should be gated by this signal. In Bender's Figure 1, the following changes should be made:

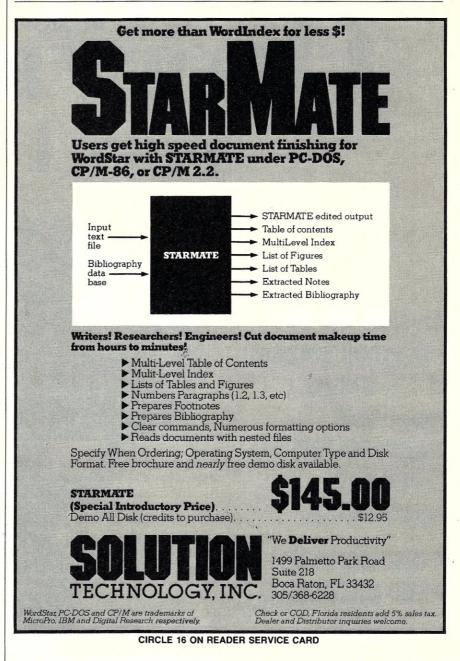
- 1) DS1 and MD should be tied to ground.
- 2) DS2 should be attached to ADSB*.

3) OS6* should go through an inverter then to STB.

The second, and more serious, problem is that of the "common memory" required by CP/M Plus and similar operating systems. The existence of this problem was only implied by the Bender article.

It was also implied that the problem would be dealt with by the memory boards themselves. While this may sometimes be the case, it will not always be so, especially with 64K and larger boards. In any event, it needs to be considered, so that it may be dealt with somewhere.

The problem is basically this: switching between banks of memory affects not only access of data, but access of program instructions as well. A solution to this problem is to have a section of the 64K address space refer to the same physical memory no matter which *(Continued on page 138)*



45

Microsystems MS-DOS: An Overview Part 1

MS-DOS 2.0, the enhanced version of 1.1, brings significant improvements in speed and functionality.

It also corrects some problems...

by William G. Wong 46 Microsystems March 1984



Microsoft's enhanced version of MS-DOS 1.1, which was made famous on the IBM PC as DOS 1.1. The

S-DOS 2.0 is

new version is available on the IBM PC as DOS 2.0, along with a number of other 8088/8086 based machines. DOS 2.0 provides a significant number of improvements over its predecessor in terms of speed and functionality. It also corrects a number of problems encountered in 1.1.

This series on MS-DOS 2.0 will be divided into three articles in order to describe the inner workings in more detail. Part 1 is a general overview, discussing the major improvements and support programs. The new tree-structured file directory system is also explored. Part 2 will touch on the more intimate details of MS-DOS 2.0, including the programmer's interface and program file structure. Part 3 will cover field-installable device drivers.

Practically speaking, MS-DOS 2.0 is a superset of MS-DOS 1.x. For this reason, this review treats MS-DOS 2.0 as the set of enhancements added to the existing DOS 1.x. Some programs will run only under MS-DOS 1.x, and not under 2.0. This is usually because they access specific locations within the operating system that have changed or are eliminated in the new version. Copyprotected programs are typically in this class, since they bypass the normal system function call procedures.

PC-DOS 2.0 is IBM's rendition of MS-DOS 2.0. This article addresses the generic aspects of MS-DOS, but does not extend to a number of additional programs available with PC-DOS 2.0, such as GRAPHICS, which allows screen graphics to be sent to the printer, or CLS, which is used to clear the screen. These programs tend to be hardware specific.

This article is divided into three sections. The first section describes the new support programs supplied with DOS 2.0. The second section addresses the UNIX-style command line I/O redirection facility. The third section contains details on the multilevel file system also derived from UNIX, including the programs used to support it.

New support programs

VERSION. When starting out it is always nice to know where the starting point is. To accomplish this, MS-DOS provides the version command, which simply prints out what version of MS-DOS is running. This will become more important as the number of revisions in-

Batch files replace a lot of typing with a single command line.

creases. Right now it just prints out version 2.00.

CONFIG.SYS. Although the new configuration file is not really a program in the conventional sense, it is probably the most important new support feature in MS-DOS 2.0. The configuration file is names CONFIG.SYS and is read by MS-DOS when the system is first initialized. The following is a sample configuration file.

BREAK=OFF BUFFERS=2 FILES=8 DEVICE=ANSI.SYS SHELL=A:COMMAND.COM

The BREAK option tells MS-DOS whether to check from the controlbreak key only during console I/O calls (OFF, default) or during all MS-DOS calls (ON). The latter is useful in stopping programs such as compilers, which do little console I/O. The BUFFERS option sets the number of 512-byte disk buffers to be used by the system. Data which is read or written to a disk passes through these buffers. MS-DOS is intelligent enough to keep track of what is in the buffers so that it will not have to access a disk if the information already resides in one of these buffers. Dramatic speedups can occur when using more buffers, especially when database programs are used. Of course, each buffer added reduces the amount of program space by a corresponding amount.

The FILES option specifies the maximum number of file "handles" that can be used at one time. Handles are 16bit binary values that refer to a file accessed using the new MS-DOS UNIX-style system calls. These will be described in more detail in Part 2. The FILES option has no effect on the number of files that can be accessed using the conventional file control block (FCB).

The DEVICE option is used to load device drivers as part of the operat-

ing system, thereby making them available to the user. The new drivers can be used to access new peripherals or enhance access to existing peripherals. ANSI.SYS is a sample device driver supplied with PC-DOS 2.0, the IBM version of MS-DOS 2.0, which replaces the standard console driver. It enhances the console support by adding ANSIcompatible control functions, but the biggest advantage of the DEVICE option is that hardware vendors can now supply (with their hardware such as hard disks or local area networks) device drivers that do not modify the operating system directly, as was done with 1.x. Also, changing device drivers is now simply a matter of changing the CONFIG.SYS file.

Finally, there is the SHELL option. This allows the default shell, COMMAND.COM, to be replaced with a new user interface. The new shell can be more or less powerful than the default shell, depending upon the designer. It is now possible to present a menu-driven system to the user, who may never know that the base system is MS-DOS.

BACKUP. Although hard disk support with tape or cartridge disk backup has been available for MS-DOS systems, floppy disks are still the backup method for most systems. MS-DOS 2.0 now includes two new programs to help standardize this backup process. These programs are appropriately called BACKUP and RESTORE. As with most 2.0 software, there are a host of options using cryptic switches. For example, the following command line:

BACKUP C:WORKFILE\SOURCE.* A: /S /M /A /D:02-01-83

will use floppy drive A: to back up all files from drive C: in the directory WORKFILE with the filename SOURCE and any extension. All subdirectories (/S) will be included. Only files that have been modified (/M) will be copied, and the date associated with the file must be equal to or greater than February 1st, 1983 (/D:02-01-83). The new backup files will be added (/A) to any that already exist on the floppy. The syntax for RESTORE is similar.

RECOVER. Although directory corruption is rare when a system runs properly, there are always times when the system may crash—for example, when lightning strikes a nearby powerline. The RECOVER program gives some help in the event that the directory has been zapped. It will read the disk directory and try to reconstruct files. The resulting files are a mulitple of the block size used with the disk, so there may be additional garbage at the

MS-DOS

Continued from page 47

end of a file. Text files restored in this fashion can usually be fixed up with the aid of a word processor. The recovery process is not always complete, but at least there is now a prayer.

ASSIGN. Speaking of prayers, it has always been frustrating to use application programs that have been written to run only on specific disk configurations, and to find that these do not match the one on hand. The ASSIGN command has been added to alleviate some of these problems. ASSIGN allows logical drive names to be assigned to any physical drive. It is even possible to have multiple logical drives assigned to one physical drive. What use is this? Well, consider a home finance program that is written in assembler so it cannot be modified. It assumes that support programs will be on drive A: and data files on drive B:. This works great with two floppy drives, but we want to use drive E: which is a brand new hard disk. What to do? Enter:

ASSIGN A=E, B=E, C=A, D=B

and presto, the hard disk looks like drives A: and B: and the floppies can still be accessed as C: and D:. The application now runs fine, and the whole process was done without too much heartache.

VERIFY. The VERIFY is another command which helps to reduce the problems encountered with disk-based systems. Setting VERIFY ON makes MS-DOS read back all data which is written to a disk to make sure that the information really has been written. Although most disk systems are very reliable, many organizations require the more dependable operation provided by VERIFY. Most applications do not have this type of option, but, fortunately, MS-DOS 2.0 does. It can also be turned on and off at anytime as needed.

CTTY. Microsoft's enhancements are not confined to the disk area. The CTTY program has been added for those people who like to use more than one console—e.g., a CRT display for normal text processing and a printing terminal for recording the output of a particular program. It is even possible to communicate with a remote terminal through a modem, since CTTY accepts any character-oriented device as a parameter.

PRINT. The PRINT program is another nondisk enhancement that everyone has been waiting for. It provides a background print spooling facility to MS-DOS. Without it, you can watch your \$5,000 computer sit and print for hours. Now it is possible to let it print and still use the machine for other purposes. The current incarnation allows up to 10 files to be placed into the print queue. Just make sure that you do not delete, rename or alter any files to be printed, remove the disk containing the files, or use the printer via a program—but what did you expect out of a single-tasking system? Even so, PRINT is an extremely useful option and probably the one which will get the most use.

BATCH. Finally, there is an enhanced batch processing facility, again akin to that of UNIX. Batch files are text fiels that can be created by most word processors. They are essentially programs with a limited vocabulary. The following batch program is an example of what the new batch file support can do.

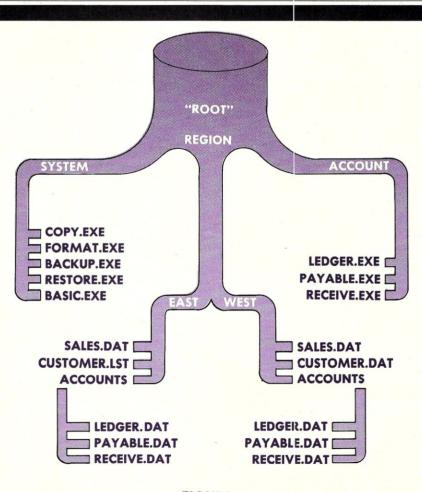
- REM This is a sample batch file which will print on the
- REM console each file on drive A: with a designated
- REM file type. The command line may contain any number
- REM of file types or the command SWITCH. The latter
- REM will allow you to change the

diskettes. The last REM name in the list should be DONE ECHO OFF BREAK ON · LOOP LE %1==DONE GOTO END IF NOT %1==SWITCH GOTO SKIP REM Skip past SWITCH parameter SHIFT PAUSE Please put the next disk into DriveA: SKIP REM Print all files with the appropriate file type FOR %%F IN (*.%1) DO TYPE A:%%F REM Shift in next parameter SHIFT GOTO LOOP

:END

The example is contrived, but it does show the various batch commands in action. The REM command is used to add remarks or comments to the file. These will not be executed, and removing them will not change the way the batch file runs except to speed up the execution; however, it helps to know how and why a program works. The comments in this file should give some idea of what is going on.

The ECHO command controls the



display of the command file when it is run. In this case, turning ECHO off will let the system print all the lines up to and including the ECHO OFF line. The remaining portion of the batch file will not be printed; however, data printed by the PAUSE and TYPE programs will be displayed. ECHO can also be used to print any string (except ON or OFF) on the screen, too.

Moving down the program, the BREAK command performs the same operation as in the CONFIG.SYS file mentioned earlier. Next there are the IF and GOTO/label commands. These are the major additions to the batch file support. IF allows various conditions to be tested, the command following being executed only if the condition is true. The current conditions are limited to single string comparisons, checking to see if a file exists, and checking the result code from the previous program. In this case, the program is checking the first parameter (%1) to see if it is not the string SWITCH, in which case the GOTO command is executed. The GOTO command is followed by a "label" that must appear somewhere in the batch file preceded by a colon (:) which must be in the first column. Program execution will then shift to the line after the one containing the label. If the first parameter (%1) is SWITCH, the GOTO will not be executed and processing will continue on the line after the IF command; otherwise, the PRO-GRAM will GOTO label SKIP.

Next there is the PAUSE command, which prints the text following it and waits for a character. This allows the user to control the execution of the batch file. The PAUSE command in the example is used to let the user change disks before proceeding. The SHIFT command is used to logically move all the parameters on the initial command line one place to the left, throwing away the one initially on the left end. For example, assume the sample batch file is named LISTEXT and the following command line was used to start the batch file.

LISTEXT ASM LST SYM SWITCH BAK END

Table 1 shows the values of the parameters initially and after executing a number of SHIFT commands. Note that the name of the batch file is initially

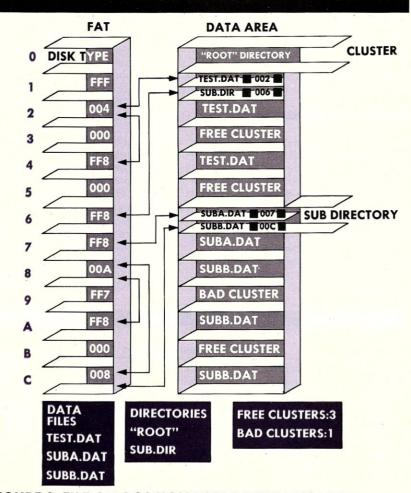


FIGURE 2. FILE ALLOCATION TABLE (FAT) EXAMPLE.

parameter 0 (%0).

Note how the SHIFT function is used in this example. The first parameter (%0) is used through each iteration of the loop to hold either the filetype or one of the commands (SWITCH or DONE). The SHIFT function is used later to get the next command or filetype. The SHIFT function can also be used to access parameters in excess of the 10 (%0-%9) allowed by MS-DOS. For example, the sample batch program can take any number of arguments as long as they fit in one command line.

The FOR function is another very useful tool that is used in the sample program. The third parameter in parentheses can be a set of ambiguous filenames using the wildcard characters "*" and "?" separated by commas. FOR assigns the batch file variable (%%F), a matching unambiguous filename from the directory which matches a name in the set and then executes the command following DO, which usually contains the variable in one or more positions. This process is repeated until all matching names in the directory have been found and used. In this particular example, the batch file program will type all the files whose extension matches one of the parameters.

Batch files are extremely useful, and the MS-DOS implementation is very powerful. It can replace quite a bit of typing with one command line.

Command line I/O redirection

Command line I/O redirection is a facility used in UNIX which has been moved to MS-DOS. It allows a user to specify the source or destination of character data from a program when it is started from a command line. By default the source is the keyboard and the destination is the display screen; however, MS-DOS now allows these to be any text file.

There are a number of things to keep in mind, because the scheme is not foolproof. For example, programs must use the standard system input and output routines and must examine the command line with care. Also, MS-DOS will hang if a program is waiting for input after the end of the file has been reached. However, these are not always major concerns. The programs supplied with MS-DOS support the I/O redirection, as will many others. Now we'll talk about how and why it works.

The redirection is specified in one of two ways. The first is to place in front of a filename one of three prefixes: "<", ">", or ">>". The first (<) indicates that the file is to be used as the standard input source. The other two indicate that the file is to be used as the standard output. These differ in the way that the

MS-DOS

Continued from page 49 output file is manipulated. The ">" prefix will create a new file or overwrite an existing one. The ">>" prefix will append the new information to the end of an existing file; otherwise it creates a new file. The following are some examples using these prefixes. Note that, since MS-DOS allows devices as filenames, it is possible to say "direct output to the printer (PRN)."

DIR >PRN DIR >DIRLIST

SORT >UNSORTED.TXT >SORTED.TXT SORT >EXTRA.DAT >>SORTED.TXT TYPE FOOTER.TXT >>SORTED.TXT

The second way to specify redirection is to use what has been called a "pipe." In this case, more than one program is started with one command line. UNIX does this in parallel, but MS-DOS does it sequentially. The character "]" is used to separate the commands. For example:

DIR | FIND ''.ASM'' | SORT > LIST.ASM

In this example the three programs are DIR, FIND, and SORT. This one command line is equivalent to the following five command lines, which are much more confusing:

DIR >%PIPE0.\$\$\$ FIND ''.ASM'' >%PIPE0.\$\$\$ >%PIPE1.\$\$\$ ERASE %PIPE0.\$\$\$ SORT <%PIPE1.\$\$\$ >LIST.ASM ERASE %PIPE1.\$\$\$

Essentially, "|" connects the standard output file of the program to its left to the standard input file of the program to its right. In MS-DOS, this file is an actual file placed on the default drive. In UNIX, the programs are connected directly together and no disk space is required. Even so, using pipes with MS-DOS can save a lot of typing and make commands much easier to understand.

Another thing to note is that MS-DOS does not support multipole designations for the standard input and output files. Therefore, the ">" and ">>" file prefixes should not be used to the left of a pipe ("]") and the "<" file prefix should not be used to the right. Also, there should not be multiple occurrences of any redirection characters within a command.

Programs written especially for use with pipes are called "filters." A filter program is one which uses the standard input to generate data for the standard output, using parameters on the command line. MS-DOS comes with three Command I/O redirection a UNIX facility has been moved to MS-DOS.

filters: FIND, SORT, and MORE. FIND takes a parameter string in double quotes. Any text line containing the string will be sent to the standard output file. SORT reads each input line and sends these lines to the standard output in ascending order. MORE reads the standard input file and prints out one screenfull at a time, waiting for keyboard input after typing "—MORE—" at the bottom of the screen.

I/O redirection and filters are tools that programmers will like to use. They can be applied to applications especially when coupled with the batch file facility. Most people using general applications will not need or understand the power of these features; however, they are nice to have around.

MS-DOS 2.0 hierarchical file system

Although the idea behind the hierarchical file system has been around for quite some time, there have been a limited number of implementations on micro-based systems. MS-DOS now includes the support for all disk-based systems. Each disk drive has a "root" directory that has no name. This "root" directory can contain either data files or subdirectory files. Data files are those we have all come to know and love. The subdirectory files are the enhancement. Instead of containing data, these files are directories just like the "root." They can contain data files as well as subdirectories.

Figure 1 shows a graphic view of a multilevel file system. Note that each logical disk drive has a "root," which means that a multidrive system does not have just one tree but a whole forest. In fact, hard disks which are partitioned into many logical disks have their own grove of trees.

Although there is no theoretical limit on the number of drives or the depth of a tree, MS-DOS 2.0 does place some practical limits on both. MS-DOS 2.0 limits the number of logical disk drives to 63, and it limits the "path" name to 63 characters. A path name is the list of directory names and the name of the file in the lowest subdirectory. The names are separated by a backslash (\). The following are examples of path names.

\SYSTEM\GRAPHIC\DEMOS \COMPILER\PASCAL\PASCAL.EXE \ACCOUNT.NEW\SUMMARY.LST \SALES\REPOFITS\REGION\EAST.BAK

All filenames have the same format as in MS-DOS 1.x—i.e., a filename of up to eight characters, followed by an optional period (.) and file extension up to three characters long, for a total of 12 characters. This means you almost get four levels of subdirectories if all the filenames are of maximum length. Since they are typically much shorter, you can count on about seven levels, which is usually more than anyone ever uses.

MS-DOS also allows the parent directory and the current directory to be used in path names. These directories are referred to using two periods (...) for the parent and one period (.) for the current directory. These names are used just as normal subdirectory names.

MS-DOS has a number of commands to support the hierarchical directory system. MKDIR is used to create subdirectories, while RMDIR is used to remove them. RMDIR can be used only if the subdirectory is empty. CHDIR is used to change the current default directory on the default drive. TREE is used

	Tab	le 1. Parameter v	alues	
Parameter name	Initial value	One shift	Two shift	Three shift
%0	LISTEXT	AMS	LST	SYM
%1	ASM	LST	SYM	SWITCH
%2	LST	SYM	SWITCH	BAK
%3	SYM	SWITCH	BA.K	DONE
%4	SWITCH	BAK	DONE	
%5	BAK	DONE		
%6	DONE			

to display the directory at multiple levels, whereas DIR only displays one level.

The multilevel directory system does complicate matters slightly, since programs are often partitioned in a fashion other than by the way they are used. For example, all the compiler files may be in one subdirectory, while general programs are in another and linker programs in a third. Trying to use all three at the same time means that the default directory must be changed when accessing a different program, which can be quite tedious. MS-DOS supplies the PATH command to solve this problem. The parameters to PATH are a list of directories to search if a program is not found in the current directory. The following is an example to fix the aforementioned situation.

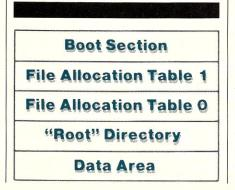
PATH A:\SYSTEM,B:\COMPILER\PASCAL, B:\LINKER

Note that drive names may be included with the PATH parameters, allowing programs to be spit over a number of different drives. This is especially useful for floppy based systems, and it also comes in handy for hard disk based systems.

Although MS-DOS 1.x disks can be used with MS-DOS 2.0, the reverse is not true, because 1.x does not support the multilevel file structure. The remaining portion of this section deals with the new data structures on the disk used by MS-DOS 2.0 to support subdirectories and also partitioned hard disks. Note that the latter implementation is taken from the IBM PC-DOS 2.0 implementation, which may differ from other implementations. However, it is a good reference point to work from.

A physical disk may be partitioned into one or more logical disks. Each logical disk contains one logical multilevel directory system. This is implemented by partitioning the disk into the variable size sections, shown below.

MS-DOS disks are allocated in 512-byte blocks, and each section is



Implementing MS-DOS 2.0 on the IBM PC has made it a de facto standard.

made up of one or more of these blocks. All sections are a fixed size for a particular disk implementation and do not vary. Data files and subdirectories are located in the Data Area and allocated dynamically. This process is discussed later in more detail.

The Boot Section on the boot disk is used only when the system is first initialized, and is accessed by the boot program normally located in read-only memory (ROM). This section usually contains an extended boot program which knows the MS-DOS disk structure and how to load the main resident parts of MS-DOS contained in the files DOS.COM (Disk Operation System) and BIO.COM (Basic I/O system). These, in turn, check the configuration file, CONFIG.SYS, and load the shell program, is which usually COMMAND.COM. In theory, only one disk need have the Boot Section. However, in practice, all disks have the Boot Section allocated for the sake of consistency.

There are two File Allocation Tables (FATs) for redundancy. They are normally identical except when they are being updated or if they have been corrupted in some fashion. Keeping a redundant copy of this table allows the RECOVER program to be more efficient when trying to restore a corrupted disk. Only one copy of the FAT is kept in memory by MS-DOS for each disk, and the two copies on the physical disk are updated one after the other, as required.

The FAT is referenced by the "root" directory and its subdirectories. Each file has a directory entry in either the "root" directory or one of the subdirectories. This entry refers to the FAT, which has a one-to-one mapping between it and the data area. Each directory entry is 32 bytes in length and has the format shown in Table 2.

The status flag in the filename field

is used to indicate whether the directory entry can be used for a new file (00 and E5) or whether it is allocated as a directory entry (2E) or as a normal file entry. There are two indicators for unused entries for efficiency reasons. The directory is initially filled with zeros (00 is one of the flags) and the directory is always filled from the front to the back, making first use of entries flagged with E5 for new files. Therefore, directory searches can terminate whenever an entry with a zero flag is found, since no files can be allocated past this point. The references to the parent directory are used to support the ".." path facility.

All files are dynamically allocated, and the FAT is used to keep track of the allocation. The FAT is organized as an array of 12-bit entries (1.5 bytes/entry). The first two entries (3 bytes) are reserved for the disk description. In these entries, the last two bytes are always 0FFFF hex; the first byte is described as shown in Table 3.

All remaining FAT entries are used to designate free space or allocation for a particular file. Actually, reserving the first two entries wastes no space, since this is used for the "root" directory area. Each FAT entry corresponds to one "cluster" in the Data Area. Ownership of an FAT entry by a file indicates that the matching "cluster" in the Data Area is part of that file. The FAT index in the directory entry for a file indexes the first FAT entry for the file. This entry contains the index of the next FAT entry for the file and so on. The last FAT entry in this chain contains a value from FF8 hex to FFF hex. Any data record in a file can be found by computing the "cluster" index containing the data and then searching the file's alloction chain in the FAT to find the appropriate "cluster." The data is contained in the sectors of the corresponding disk area.

MS-DOS keeps track of unallocated clusters by placing a 000 hex in the entry. Bad sectors that will generate hardware errors are flagged with an FF7 hex so they will not be used. Figure 2 shows a portion of a sample FAT with allocated, unallocated and bad sector entries.

The term "clusters" has been used in the previous discussion but not really defined. Essentialy, a cluster is a fixedsize block of disk sectors. A cluster may be one or more disk sectors, depending upon the implementation. Hard disks tend to have larger clusters than floppy disks because of their greater storage capacity. The disk capacity comes into play because the maximum number of entries in an FAT is 4,096 (less reserved locations 000, 002 and FF0-FFF hex). The cluster size is therefore usually larg-

MS-DOS

Continued from page 51

er than the disk capacity divided by 4,096. The maximum size of a FAT is 6,144 bytes, or 12 512-byte sectors assuming all 4,096 entries are needed.

Increasing the size of a file entails finding a free cluster and adding it to the end of the file's FAT chain. A file is deleted by changing each entry in its FAT chain to zero and placing an E5 hex in the directory entry.

Note that the cluster size is essentially the minimum file allocation size. Even if a file uses only one byte for its data, it is allocated one cluster, and the unused space cannote be accessed by another file. Even so, the ability to dynamically extend the size of a file greatly outweighs any possible waste of space.

One interesting point about the hierarchical file system under MS-DOS 2.0 is that there no longer seems to be any restriction on the number of files a disk may contain, assuming there is sufficient space. Although the "root" directory is a fixed size, all subdirectories are normal files whose length can be dynamically extended. Therefore there is no limit on the number of files a subdirectory can contain; however, a limit is imposed by the FAT structure; this limit is not always mentioned. Remember that the FAT is limited to 4,096 entries, and any file must use at least one FAT entry. Since 18 are reserved for various purposes, that leaves 4,078 entries. This means that you can have 4,078 files that each use one cluster, one file that uses all 4,078 clusters, or soemthing in between. In any case, this limit will be encountered only on a hard disk with a large Data Area-but beware!

MS-DOS 2.0 can be told to use a number of buffers for disk caching by using parameters in the CONFIG.SYS file as mentioned before. It uses these buffers for data and directory information as well as the FAT tables. This means that a system with few buffers can still access a hard disk with a large directory and FAT. Increasing the number of buffers means that more of the directory and FAT can be resident. This makes MS-DOS 2.0 fast when accessing sequential files because the location of subsequent clusters can be found by looking at the memory-resident FAT. Unfortunately, the FAT access method falters under random access use, especially when a number of disk drives are in use at the same time and few buffers are available.

The random access mode means that subsequent file references can be made at any point in the file. Finding this point must always be done by sequentially searching the FAT. Since a large file usually requires a large FAT, randomly accessing the FAT means that a large number of buffers are needed or a number of additional disk accesses are needed to find the desired cluster. This time/space tradeoff can be critical in some large database applications. In these instances, it may be helpful to buy more memory and increase the number of buffers available to MS-DOS.

Overall, the new file system represents a major improvement over MS-DOS 1.x. It is more flexible and easier to use than its predecessor and offers a number of tradeoffs that can be made by the user. We will have to wait and see if MS-DOS 3.0 removes some of the limitations in MS-DOS 2.0.

Summary

MS-DOS 2.0 as a whole is a major improvement over 1.x. Its implementation on the IBM PC has made it a de facto standard to which most major manufacturers conform. Most of the enhancements will be exploited only by the designers and programmers, but users will benefit by the improvements in the applications provided by 2.0. Part 2 will discuss how to gain access to these enhancements at the program level.

William G. Wong, 902B Merritt Drive, Somerville, NJ 08876

		Table 2. Directory	entry formats
Offset	Size	Description	
0	8	Filename, of wh	ich the first byte is a status flag
		Byte 0	Description
		00 hex	Entry never used
		E5 hex	Entry erased
		2E hex	Directory entry; if
			the next byte is also a
			2E hex, the FAT index points
			to the parent directory
		other	First character of the filename
8	3	File extension	
11	1	File attribute	
		Bit	Description
		0	Read only
		1	Hidden file
		2	System file
		3	Filename is volume label
			(only in "root" directory)
		4	Subdirectory
		5	Not archived
		6-7	Reserved
12	10	Reserved	
22	2	Time of creation	or last update
		Bits	Description
		0-4	Two-second increments
		5-10	Minutes (0-59)
		11-15	Hours (0-23)
24	2	Date of creation	or last update
		Bits	Description
		0-3	Day (1-31)
		5-8	Month (1-12)
		12-15	Year offset from 1980
26	2	FAT index	
28	4	File size in bytes	(least significant byte first)
		Table 3. Disk des	cription byte
Hex value	Descr		
FF		le-sided 8 sectors/tra	ack disk
FE		-sided 8 sectors/trac	
FD	0	e-sided 8 sectors/tra	
FC		-sided 9 sectors/trac	
F8		hard disk	A UISA

TIED TO 8-BIT PROCESSING



CO-POWER-88 is an 8088 coprocessor for Z80, CP/M computers. Its fast, 5.33 MHz, and has 256k RAM.

MSDOS comes with CO-POWER-88, and CP/M-86 is available as an option. Simple commands move system control from CP/M to MSDOS or CP/M-86 and back.

Most MSDOS, IBM-PC software runs on a CO-POWER-88 system. Run programs from an IBM-PC disk or transfer them to your system's MSDOS disk.

CO-POWER-88 doesn't replace your Z80, so you can still run CP/M...with an added



CIRCLE 35 ON READER SERVICE CARD Prices and specifications subject to change without notice. Specifications may vary for particular CO-POWER-88 systems. feature, RAM disk. CO-POWER-88's RAM can be used as a high-speed simulated disk drive during CP/M processing.

Best of all, CO-POWER-88's affordable:

256k CO-POWER-88 w/MSDOS and RAM drive software \$500.00

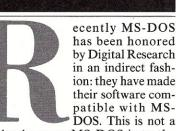
Available for: Actrix, ATR8000, Bigboard, Kaypro, Xerox and Zorba computers. And more to come.

Trademarks: ATR8000 and CO-POWER-88, SWP, Inc. IBM-PC, IBM Corp. Z80, Zilog. MSDOS, Microsoft Inc. CP/M and CP/M-86, Digital Research, Inc.

Yes. I'd I	ike to know more about CO-POWER-88.	
Send to:	SWP Microcomputer Products, Inc. 2500 E. Randol Mill Rd., #125 Arlington, TX 76011	#300B
name		
street		
city		
	state	zip

MSPRO brings some UNIXlike features to the CompuPro 8085/88 CPU

by Andrew L. Bender



has been honored by Digital Research in an indirect fashion: they have made their software compatible with MS-DOS. This is not a bad idea because MS-DOS is to the

8086/88 what CP/M is to the 8080/85/Z80. Recently I had the opportunity to test the Godbout 8086/87 CPU board. I brought up CP/M-86 under that system and tested it. A few weeks later I got a review copy of MSPRO, an MS-DOS adapted for an S-100 system using the CompuPro 8085/88 CPU. The adaptation is by Computer House. It includes a new PROM for the Godbout Disk-1 Controller, a modified Lomas Data Products LDP-72 Disk Controller Board, a $5^{1}/_{4}$ " disk drive with a cable to connect it to the LDP-72, as well as Microsoft's MS-DOS and documentation. In case you don't already own one, the GO 86 PROM used to initiate operation of the 8085/88 board is also included.

System considerations

The Lomas disk controller board

(DP-72) can drive both 8" and $5^{1}/_{4}$ " disks at the same time. Thus it is possible to use only a Lomas LDP-72 in a system with mixed disk sizes. Computer House has modified the LDP-72 so that it works properly with MS-DOS. The modifications consist of some new wire jumpers on the board and a new IC in a spare socket. The new PROM for the Godbout Disk-1 board allows you to boot with either MS-DOS or CP/M. I could cross boot any system I wanted to without problems: CP/M-86, CP/M-80 and MS-DOS all came up properly with the new PROM.

You are expected to supply the CompuPro 8085/88 system with enough memory (at least 192K if you want to do anything serious with the system) a System Support Board for console I/O, and a clock as well as the address for the GO-86 PROM. If you want to use a printer-and who or 4 card, which I do not own.

That is a lot of hardware. I had done business with Computer House before and they sent all of this stuff to me for evaluation, which they expected me to do in three weeks. Alas, I make my living doing other things, so I couldn't possibly do an evaluation properly in that time.

I thought it would take me at least one week to get the hardware up and running but I was wrong—it took 20 minutes. One thin manual contained step-by-step instructions for getting the system up and running without a nervous breakdown. Not only did the system run after the steps were followed, but the manual didn't read like "Advanced Topics in Brain Surgery."

One thing you must do is set the switches on your Disk-1 controller card to indicate that you are using the System Support Board serial port as the console device. The manual doesn't say so, but the first thing you should do when your MSPRO system is up and running is to make a backup disk. I almost forgot this basic safety procedure and might have been left with a nonbootable system.

MS-DOS 2.0 has many features not present in the first 1.0 system. It offers multilevel named directories, a rudimentary system of pipes and filters, I/O redirection and what will probably be a very powerful queueing mechanism for I/O requests. None of the I/O dispatching routines are yet implemented—but they will be, and when they are MS-DOS will have the capability for multiprogramming and concurrent operations. MS-DOS 2.0 is a bit like XENIX, Microsoft's version of UNIX.

The system did exactly what the manual said it would, and I had a running MSPRO/MS-DOS version 2.0, except I couldn't print anything. I looked for the assembly language driver routines and installation material which, according to the manual, were supposed to be included and—you're right—they were not there.

There was a file on the disk which described the device drivers and how they work under MS-DOS. There were instructions for writing the drivers, and I listed them out over and over on my CRT, reading them until I had an idea on how to write a printer driver for my Interfacer 1. I must admit there were some unclear areas which I resolved with Chris Cochrane, the person who wrote the MSPRO drivers. Once these areas were cleared up, the print driver was installed in several more marathon debugging sessions lasting at least nine hours.

I was glad to have this experience because suffering builds character! I had to read the manuals carefully. There are no instructions in any of the manuals as to how you are to interface with MS-DOS from a user program. I know that in MS-DOS 1.2 you use interrupt 21 and some other interrupts, but that is not even mentioned in the 2.0 manuals. Absent also are the necessary data structures to communicate with MS-DOS.

MS-DOS is a bit like XENIX, Microsoft's version of UNIX.

Later, the folks at Computer House confided that this was the very first version 2.0 MSPRO system that they had shipped and that the manuals were not in "sync" with the system. This is not great, but if you want the latest working system, it is tolerable.

The editor and assembler

EDLIN, a thinly disguised version of ED, was equally irritating. There are lofty descriptions of how EDLIN is powerful (translates to "almost unusable") and useful. I suppose that when it is the only editor you have, it is all of these things. There are better editors, but I didn't have any of them, so I did all my work with EDLIN and was not above the muttering of an occasional obscenity. EDLIN works with some mysterious function keys which are not described. The MS-DOS manual suggested trying the keys on the keyboard to find those keys that subserved the special functions. Lots of luck! Why didn't they just give the sequences so that I wouldn't have to waste my time? So much for EDLIN.

MASM is the 8086 version of M-80 and is well documented and implement-

ed. It works well and provides a wide range of useful directives (pseudo-operations). There is a macro facility that works like the Intel assembler macro generator in MAC and M-80, the 8080 assemblers. A wide range of listing directives allow for convenient debugging of not only macro-generated code but also the variable-length instructions that can cause problems if the operands are not defined properly. Strict adherence to the Intel mnemonics makes this assembler a proper development tool. Digital Research's assemblers (RASM86 and ASM86) do not support macros nor the complete set of Intel mnemonics-they cheat on FAR and NEAR calls and returns.

Writing MS-DOS device drivers

I assembled my driver with MASM. I was surprised at the speed of MASM. It was running under MS-DOS and was at least 20% faster than ASM86 running under CP/M-86. It is big! A lot bigger than ASM86, but who buys a "small" 8086 system? The system requires that the I/O drivers be in .EXE format so you have to process them with MSLINK-the linkage editor. LINK converts relocatable .OBJ files into .EXE files. An .EXE file is an absolute memory image of a program with enough information to allow for some positioning in memory when it is loaded. This was fast, too, but then again there were no other relocatables being collected.

After creating my print drive in .EXE format, I just needed to link it into the device driver chain by mentioning it in the CONFIG.SYS file. I did this and to my surprise (and I am sure to yours, too) it didn't work. Because CONFIG.SYS is processed during booting, the system would not come up. Thanks to the miracle of backup copies I could boot my backup disk, rewrite my CONFIG.SYS and continue my development.

THE MICROSOFT MACRO ASSEMBLER	10-03-83 PAGE 1-1	
INTERFACER 1 DRIVER		
	TITLE INTERFACER 1 DRI	VER
	; COMPU-PRO INTERFACER 1 DRIVER F	FOR
	; DIABLO 1643 PRINTER ON CHANNEL PAGE 60,132	2
	; PROGRAMMED BY A. L. BENDER, M. D	-
7	;SEPTEMBER 27, 1983	
	RUNS UNDER MSDOS 2.0	
	;	
1	;DEVICE = PRT	
2	ASSUME CS:CSEG	
3 0000	CSEG SEGMENT	;ALL SEG REG'S SET
4	Sector Section	FALL SEG REGIS SET
5		
6	;THIS CODE IS ILLUSTRATIVE MORE 1	THAN FUNCTIONAL
8	;TO ALL YOU PURISTS, TAKE HEART-I	IT IS PROVIDED AS
9	A SKELETON SO THAT YOU CAN CODE	YOUR OWN ROUTINES
0	BETTER AND IN LESS TIME THAN I D	DID THIS ONE.
1	SERIAL PORT ASSIGNMENTS	
2	FOR INTERFACER-1 (WE USE THE SEC	OND PORT FOR THE PRINTER)
3	i i i i i i i i i i i i i i i i i i i	TORE FOR THE PRINTER)



Continued from page 55

Adding any additional I/O drivers to MS-DOS 2.0 means that you will have a separate file for every additional driver or complex of drivers installed. This could mean a lot of driver files in a complex system. For example, if you add a hard disk, a semiconductor drive and another printer, you will need three more files. There is no BIOS as in CP/M, so that customizing your existing hardware is not trivial. As an example, I wanted to bring up my console on the Interfacer 1 rather than the System Support Board. Forget that, it's built into MS-DOS. Each nonresident I/O driver is installed during booting by the system initialization function. This pro-THE gram reads a configuration file and in-

Set the switches on the Disk-1 controller card to indicate you are using the **System Support Board serial port.**


stalls each I/O device as specified in CONFIG.SYS, which is an ASCII directive file. If a device is installed from CONFIG.SYS that has the same name as a resident device, the device configured in CONFIG.SYS overrides the resident device.

Reading the instructions in DEVDRIV.DOC-a file of documentation on the disk-is supposed to impart sufficient knowledge to allow anyone to write a driver and install it. There is one drawback-if a driver is installed, it is hard to test. If it cannot be installed, the system either bypasses the driver or just hangs up. For those of you seeking sleepless nights, read no more; just try it on your own. If you want to save time, I have included a skeleton driver (Listing 1) and the following advice:

- 1. Code the entire driver in the code segment bank.
- 2. ASSUME CS:CSEG.
- 3. Pay little attention to the drivel

5	= 000		DATAPOR		2	;PORT 2=DATA PORT ON INTERFACER1
6 7 8	= 000	13	SERSTAT		DATAPOR	
9 0	0000	FF FF FF FF 8000	;	DD DW	-1 08000H	;POINTER TO NEXT DEVICE IN CHAIN ;CHARACTER DEVICE IOCTL BIT
2	0006	002F R 003A R		DW DW	CHREQ TRAP	;STRATEGY ROUTINE ENTRY ;INTERRUPT ENTRY
3 + 5	000A	50 52 54 20 20 20 20 20		DB	PRT	' ;DRIVER NAME
5						
8	= 000	0	SRHBASE SRH	EQU EQU	0 0[BX]	;SRH PACKET BASE ;SR HEADER
D 1	=		UNITCOD	EQU	1[BX] 2[BX]	;UNIT CODE ;FUNC CODE
2 3 4	=		STATUS ;LOW SE		3[BX] OF STAT	;16 BIT STATUS CODE US CODE ERROR CODES: E PROTECTION VIOLATION
5			;		01=UNKN	CE NOT READY
78			;;		03=UNKN 04=CRC	OWN FUNC Check
9			;		06=MED I	DRIVE STRUCTURE REQUEST LENGTH A SEEK ERROR
1 2 3			;		08=SECT	OWN MEDIA OR NOT FOUND TER PAPER FAULT
4 5			;		0A=WRIT 0B=READ	E FAULT
-	ICROSOFT	MACRO ASSEMBLER	10-0	3-83	PAGE	1-2
	ACER 1 D		10-0	.)-0)	PAGE	1-2
5			;		OC=GENE	RAL FAILURE
7 8 9	1		MDESC	EQU	13[BX] 14[BX]	;MEDIA DESCRIPTOR ;TRANSFER ADDRESS
0 1	=		COUNT	EQU	18[BX] 13[BX]	COUNT OF BYTES TO TRANSMIT
23	=		BRKADR SEGADR		14[BX] 16[BX]	BREAK ADDRESS SEGMENT ADDRESS
4 5 6			DATA S	TRUCTURE	S FOR DR	IVER IN CONTROL SEGMENT
7 8	0012	00A7 R	MEMLOC:	DW	ENDRVR	;LOCATION OF END OF DRIVER
9	0014	???? ????	PACKET:		?	;SEGMENT INFORMATION ;STATIC REQUEST HEADER ADR
1 2 3	0018	????	-1/0 WA	DW	? US) SUBRI	;SET TO ES: ON ENTRY -> DS: ON TRAPPING
+	001A	8A E0	IOWAIT:		AH.AL	SAVE AL FROM RUIN
5	001C 001E	E4 03 86 C4		IN XCHG	AL, SERS	TAT ;GET SERIAL PORT STATUS ;FLIP REGISTERS
8 9 0	0020	C 3	SUBROU	RET		;RETRN (AH=STATUS BITS) CHARACTER TO THE PRINTER
1	0021	E8 001A R	OUTPUT:		IOWAIT	CHARACTER TO THE PRINTER
3	0024	80 E4 41 80 EC 01		AND SUB	AH, 041H AH, 1	;CC BIT AND TBMT BIT ;TBMT BIT
5	002A 002C 002E	75 F5 E6 02		JNZ	OUTPUT DATAPOR	T, AL
8	0026	C 3	CHAIN	RET	FOR PRIN	TING (SOMEDAY)
) L						H STRUCTURE
2	0005		01050	PROC		
+ 5 6	002F 002F 0034	2E: 89 1E 0016 R 2E: 8C 06 0018 R	CHREQ	MOV	FAR WORD PT	R CS:PACKET, BX ;SAVE STATIC REQUEST HEADE R CS:PACKET+2,ES ; SAVE SEGMENT TOO
7 B	0039 003A	СВ	CHREQ	RET	NORD TH	RETURN TO MSDOS
9			; INTERR	UPT PROC	EDURE FOR	R FUNCTIONS
01 02 03	003A 003A	50	TRAP	PROC	FAR	;FAR INTERRUPT PROCEDURE ;SAVE EVERYTHING
04 05	003B 003C	53 1E		PUSH	BX	;SAVE EVERYTHING ;SAVE IT FROM RUIN (=ES:) D PTR CS:PACKET ;RETRIEVE PACKET ADR
06	003D 0042	2E: C5 1E 0016 R 8A 47 02		LDS . MOV	AL, BYTE	PTR FUNC :GET FUNCTION BYTE FROM SRH
08 09 10	0045 0047 0049	84 C0 74 5E 51		JZ PUSH	AL, AL ENDR VR CX	CHECK FOR INITIALIZATION INITIALIZATION CODE BEYOND DRIVER PUSH FLAGS AND CX ONTO STACK
						, contraction and an other strack
NTERFA	CROSOFT	MACRO ASSEMBLER	10-0	3-83	PAGE	1-3
11	004A	90		PUSHF		
12	004B 004C	FC 3C 08		CLD	AL, 8	AUTO INCREMENT ;CHECK FUNCTION
15	004E 0050 0052	74 07 73 20 B8 8003	UNKCOM:	JZ JNC MOV	WRITE NEXT1 AX,8003H	;OUTPUT DATA TO PRINTER + ;SET UNKNOWN COMMAND STATUS
17	0055 0057	EB 45 8B 4F 12	WRITE:	JMP MOV	SHORT RE	PTR COUNT ;NUMBER OF BYTES TO TRANSFER
19 20	005A 005C	8B C1 85 C0		MOV	AX, CX AX, AX	CHECK FOR NULL CASE
	005E 0060 0061	74 0D 56 06		JZ PUSH	WRRET SI	WRITE RETURN
22	0061 0062 0065	06 C4 77 0E AC	WRITE1:	PUSH LES LODSB	ES SI, DWORD	;SAVE EXTRA SEGMENT D PTR XFRADR ;ADDRESS OF DATA BUFFER ;GET BYTE TO TRANSMIT
2 2 2 3 2 4		E8 0021 R E2 FA		CALL LOOP	OUTPUT WRITE1	SEND BYTE TO DEVICE LOOP TILL ALL BYTES SENT
22 23 24 25 26 27	0066			POP	ES SI	
22 23 24 25 26 27 28 29	0069 0068 006C	07 5E			AX, 80H	;DONE, NO ERRORS
22 22 22 22 22 22 22 22 22 22 22 22 22	0069 0068 006C 006D 0070	5E B8 0080 EB 2C	WRRET:	MOV JMP	SHORT RE	ETURN+2 :RETURN TO MSDOS
22 23 22 25 26 27 28 20 31 23 31 33 33 33 33	0069 006B 006C 006D 0070 0072 0074	5E B8 0080 EB 2C 3C 0A 72 DC	WRRET: NEXT1:		SHORT RE AL, 10 UNKCOM	ETURN+2 ;RETURN TO MSDOS ;10=OUTPUT STATUS ;UNKNOWN COMMAND
222222222222222222222222222222222222222	0069 006B 006C 006D 0070 0072	5E B8 0080 EB 2C 3C 0A	NEXT1:	JMP CMP JC	SHORT RE AL, 10 UNKCOM OUTSTAT AL, 11 WRRET	ETURN+2 ;RETURN TO MSDOS ;10=OUTPUT STATUS

FORTH GIVES YOU TOTAL CONTROL



GRAPHICS • GAMES • COMMUNICATIONS ROBOTICS • DATA ACQUISITION • PROCESS CONTROL

FORTH: for Z-80[®], 8080, 8086, 68000, and IBM[®] PC (Complies with the New 83-Standard)

• FORTH programs are instantly portable across the four most popular microprocessors.

• FORTH is interactive and 20 times faster than BASIC.

• FORTH programs are highly structured and easy to maintain.

• FORTH provides direct control over all interrupts, memory locations, and i/o ports.

• FORTH allows full access to DOS files and functions.

• FORTH application programs can be distributed as turnkey COM files with no license fee.

• FORTH Cross Compilers are available for ROM'ed or disk based applications on most microprocessors.

• Custom programming, consulting, and educational services available. FORTH Application Development Systems include interpreter/compiler with virtual memory management and multitasking, assembler, full screen editor, decompiler, utilities, and detailed technical manual. Standard random access files used for screen storage, extensions provided for access to all operating system functions.

Z-80 FORTH for CP/M[®] 2.2 or MP/M II, \$50.00; 8080 FORTH for CP/M 2.2 or MP/M II, \$50.00; 8086 FORTH for CP/M-86 or MS-DOS, \$100.00; PC/FORTH™ for PC-DOS, CP/M-86, or CCPM, \$100.00; 68000 FORTH for CP/M-68K, \$250.00

FORTH + Systems are 32 bit implementations that allow creation of programs as large as 1 megabyte. The entire memory address space of the 68000 or 8086/88 is supported directly for programs and data. PC FORTH + \$250.00

8086 FORTH + for CP/M-86 \$250.00 68000 FORTH + for CP/M-86 \$250.00 68000 FORTH + for CP/M-68K \$400.00

FORTH Cross Compiler allows you to customize the FORTH nucleus, recompile on a host computer for a different target computer, generate headerless and ROM-able code. Supports forward referencing. Produces executable image in RAM or disk file. No license fee for applications, \$300.00.

FORTH Native Code Compilers

 For Z80 FORTH and CP/M
 \$100.00

 For 8086 FORTH and CP/M-86
 \$200.00

 For IBM PC and PC-DOS
 \$200.00

Extension Packages

Software floating point (Z-80, 8086, PC only), \$100.00; AMD 9511 support (Z-80, 8086, 68000 only), \$100.00; Intel 8087 support (8086, PC only), \$100.00; Advanced color graphics (PC only), \$100.00; Symbolic interactive debugger (PC only), \$100.00; PC/TERM Communications/file transfer for Smartmodem, \$60.00; Cross reference utility, \$25.00; PC/GEN (custom character sets, PC only), \$50.00; Curry FORTH Programming Aids, \$150.00; B-Tree index manager, \$125.00; B-Tree index and file manager, \$200.00; QTF + Screen editor for IBM PC, \$100.00; Quad Integer Math Pack, \$25.00.

AUGUSTA, Ada subset compiler from Computer Linguistics for Z-80 CP/M 2.2 systems, \$90.00

"Starting FORTH" tutorial by Brodie, softcover, \$16.00.

INTEL 8087-3 Numeric Coprocessor, \$250.00

Z-80 and 8080 FORTH require 48 Kbytes RAM. 8086 and 68000 FORTH require 64 Kbytes RAM. Disk formats available include: 8" standard CP/M SSSD, Northstar 54" OD, Kaypro 54", Apple 54", Micro-Mate 54", MS-DOS 54", Osborne 54", DD, and Sage. Most other formats can be special ordered. Dealer inquiries invited.

Z-80 is a registered trademark of Zilog, Inc.; CP/M is a registered trademark of Digital Research, Inc.; IBM is a registered trademark of International Business Machines Corp.; Augusta is a trademark of Computer Linguistics; PC/FORTH and PC/GEN are trademarks of Laboratory Microsystems Inc.



Laboratory Microsystems Incorporated 4147 Beethoven Street, Los Angeles, CA 90066 Phone credit card orders to (213) 306-7412 CIRCLE 27 ON READER SERVICE CARD



MSPRO

Continued from page 56

in the initialization section about returning the last address in the driver in DS:DX.

System performance

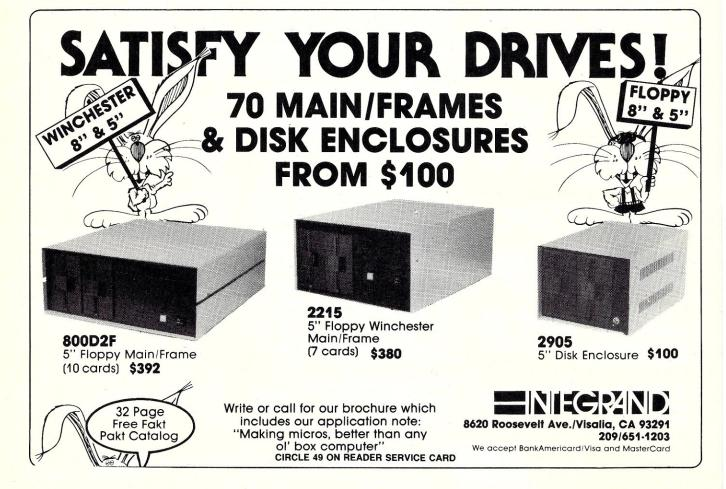
I made some speed tests with MSPRO. It is fast. It is about 30% faster than MS-DOS 1.2 running on a PC. It is at least this much faster than concurrent CP/M for the PC with only one task.

Reading IBM PC disks is a big advantage of MSPRO. So what? Most of this software is so dependent on the PC that it won't run properly on any other machine. Yes, there is quite a bit that is not PC-dependent, but then again most of that is in multiple formats. I used the little disk only a few times. My MSPRO disk was only single sided, so I couldn't read any of my files from my office PC. I understand that Computer House offers a double-sided drive for a few bucks more.

Conclusion

In summation I rate the implementation of MSPRO (MS-DOS by Computer House) as good. It would be much

139	007F	56	-	PUSH	SI
40	0080	06		USH	ES
41	0081	C4 77 0E		ES	SI, DWORD PTR XFRADR
42	0084	AC	IOCOUT: L		SI, DWORD FIR AFRADR
43	0085	E6 03		DUT	SERSTAT, AL
42	0087	E2 FB		.00P	IOCOUT
45	0089	07		POP	ES
45					
40	008A 008B	5E EB E0		MP	SI UPDET
	0088	EB EU		JMP	SHORT WRRET
48					
49					ROUTINE - RETURNS 1 IF DEVICE BUSY, 0 IF READY
50			USES BSY	BITI	N SRH STATUS BYTE FOR THESE BITS. (BIT 9)
51		and all services		ALC: NO.	and provide the second s
52	008D	E4 03	OUTSTAT:		AL, SERSTAT
53	008F	24 41		AND	AL,041H
54	0091	2C 01		SUB	AL,1
55	0093	74 05		JZ	RDY
56	0095	B8 0100		10V	AX,100H
57		EB 02		JMP	SHORT RETURN
58	009A	33 CO	RDY:)	OR	AX,AX
59					
60			;GENERAL	RETURN	FROM TRANSMISSIVE OR STATUS OPERATIONS
61			;SETS COM	PLETIO	N BIT (BIT 8) IN STATUS WORD OF SRH
62					
63			;RESTORES	ALL U	ISED GENERAL REGISTERS
64					
65			DOFC A		
			; DUES A	FAR RE	TURN TO ROUTINE CALLING TRAP
	ICROSOFT ACER 1 D	MACRO ASSEMBLER RIVER	; DOES A 10-03-		TTURN TO ROUTINE CALLING TRAP
NTERF					
NTERF	ACER 1 D	RIVER	10-03-	- 8 3	PAGE 1-4
NTERF 66 67	ACER 1 D	RIVER OC 80	10-03- RETURN: 0	-83 DR	PAGE 1-4 AL,80H ;SET COMPLETION BIT
NTERF 66 67 68	ACER 1 D 009C 009E	RIVER 0C 80 89 47 03	10-03- RETURN: 0	-83 DR	PAGE 1-4 AL,80H ;SET COMPLETION BIT WORD PTR STATUS,AX ;SET STATUS IN SRH
NTERF 66 67 68 69	ACER 1 D 009C 009E 00A1	RIVER 0C 80 89 47 03 90	10-03- Return: 0 M	R NOV POPF	PAGE 1-4 AL,80H ;SET COMPLETION BIT WORD PTR STATUS AX ;SET STATUS IN SRH RESTORE FLAGS
NTERF 66 67 68 69 70	ACER 1 D 009C 009E 00A1 00A2	0C 80 89 47 03 90 59	10-03- Return: 0 P	R NOV POPF	PAGE 1-4 AL,80H ;SET COMPLETION BIT WORD PTR STATUS,AX ;SET STATUS IN SRH ;RESTORE FLAGS CX
NTERF 66 67 68 69 70 71	ACER 1 D 009C 009E 00A1 00A2 00A3	0C 80 89 47 03 90 59 1F	10-03- Return: 0 P	PR NOV POPF POP	PAGE 1-4 AL,80H ;SET COMPLETION BIT WORD PTR STATUS,AX ;SET STATUS IN SRH ;RESTORE FLAGS CX DS
NTERF 66 67 68 69 70 71 72	ACER 1 D 009C 009E 00A1 00A2 00A3 00A4	0C 80 89 47 03 90 59 1F 58	10-03- Return: 0 P P P	R NOV POPF POP POP	PAGE 1-4 AL, 80H ;SET COMPLETION BIT WORD PTR STATUS, AX ;SET STATUS IN SRH ;RESTORE FLAGS CX DS BX
NTERF 66 67 68 69 70 71 72 73	ACER 1 D 009C 009E 00A1 00A2 00A3 00A4 00A5	RIVER 0C 80 89 47 03 9D 59 1F 58 58	10-03- Return: 0 P P P P P	R NOV POPF POP POP	PAGE 1-4 AL,80H ;SET COMPLETION BIT WORD PTR STATUS,AX ;SET STATUS IN SRH ;RESTORE FLAGS CX DS BX AX ;RESTORE ALL
NTERF 66 67 68 69 70 71 72 73 74	ACER 1 D 009C 009E 00A1 00A2 00A3 00A4	0C 80 89 47 03 90 59 1F 58	10-03- Return: 0 P P P P P	R NOV POPF POP POP	PAGE 1-4 AL, 80H ;SET COMPLETION BIT WORD PTR STATUS, AX ;SET STATUS IN SRH ;RESTORE FLAGS CX DS BX
NTERF 66 67 68 69 70 71 72 73 74 75	ACER 1 D 009C 009E 00A1 00A2 00A3 00A4 00A5	RIVER 0C 80 89 47 03 9D 59 1F 58 58	10-03- Return: 0 P P R R	83 00 00 00 00 00 00 00 00 00 00 00 00 00	PAGE 1-4 AL,80H ;SET COMPLETION BIT WORD PTR STATUS,AX ;SET STATUS IN SRH ;RESTORE FLAGS CX DS BX AX ;RESTORE ALL ;RETURN TO USER CODE (FAR)
NTERF 66 67 68 69 70 71 72 73 74 75 76	ACER 1 D 009C 009E 00A1 00A2 00A3 00A4 00A5	RIVER 0C 80 89 47 03 9D 59 1F 58 58	10-03- RETURN: C P P R ;THIS COD	R NOV OOP OOP OOP EET EE IS N	PAGE 1-4 AL, 80H ;SET COMPLETION BIT WORD PTR STATUS,AX ;SET STATUS IN SRH ;RESTORE FLAGS CX DS BX AX ;RESTORE ALL ;RETURN TO USER CODE (FAR) ON RESIDENT (CODE BEYOND THE ABOVE RETURN FAR)
NTERF 66 67 68 69 70 71 72 73 74 75 76 77	ACER 1 D 009C 009E 00A1 00A2 00A3 00A4 00A5	RIVER 0C 80 89 47 03 9D 59 1F 58 58	10-03- RETURN: O F F F F F F F F F F F T IS US	R NOV OOPF OOP OOP COP COP COP COP COP COP COP COP	PAGE 1-4 AL,80H ;SET COMPLETION BIT WORD PTR STATUS,AX ;SET STATUS IN SRH ;RESTORE FLAGS CX DS BX AX ;RESTORE ALL ;RETURN TO USER CODE (FAR) ON RESIDENT (CODE BEYOND THE ABOVE RETURN FAR) V DURING INITIALIZATION AND IS THEN DESTROYED
NTERF 66 67 68 69 70 71 72 73 74 75 76 77 78	ACER 1 D 009C 009E 00A1 00A2 00A3 00A4 00A5	RIVER 0C 80 89 47 03 9D 59 1F 58 58	10-03- RETURN: C P P F THIS COD ; IT IS COD ; JT TS COD ; JT THE C	R NOV POPF POP POP EET EET SONFIG.	PAGE 1-4 AL, 80H ;SET COMPLETION BIT WORD PTR STATUS, AX ;SET STATUS IN SRH ;RESTORE FLAGS CX DS BX AX ;RESTORE ALL ;RETURN TO USER CODE (FAR) ON RESIDENT (CODE BEYOND THE ABOVE RETURN FAR) Y DURING INITIALIZATION AND IS THEN DESTROYED COM INITIALIZATION AT BOOT THE
NTERF 66 67 68 69 70 71 72 73 74 75 76 77 78 79	ACER 1 D 009C 009E 00A1 00A2 00A3 00A4 00A5	RIVER 0C 80 89 47 03 9D 59 1F 58 58	10-03- RETURN: C P P F THIS COD ; IT IS COD ; JT TS COD ; JT THE C	R NOV POPF POP POP EET EET SONFIG.	PAGE 1-4 AL,80H ;SET COMPLETION BIT WORD PTR STATUS,AX ;SET STATUS IN SRH ;RESTORE FLAGS CX DS BX AX ;RESTORE ALL ;RETURN TO USER CODE (FAR) ON RESIDENT (CODE BEYOND THE ABOVE RETURN FAR) V DURING INITIALIZATION AND IS THEN DESTROYED
NTERF 66 67 68 69 70 71 72 73 74 75 76 77 78 79	ACER 1 D 009C 009E 00A1 00A2 00A3 00A4 00A5	RIVER 0C 80 89 47 03 9D 59 1F 58 58	10-03- RETURN: C P P F THIS COD ; IT IS COD ; JT TS COD ; JT THE C	R NOV POPF POP POP EET EET SONFIG.	PAGE 1-4 AL, 80H ;SET COMPLETION BIT WORD PTR STATUS, AX ;SET STATUS IN SRH ;RESTORE FLAGS CX DS BX AX ;RESTORE ALL ;RETURN TO USER CODE (FAR) ON RESIDENT (CODE BEYOND THE ABOVE RETURN FAR) Y DURING INITIALIZATION AND IS THEN DESTROYED COM INITIALIZATION AT BOOT THE
NTERF 66 67 68 69 70 71 72 73 74 75 76 77 78 79 80	ACER 1 D 009C 009E 00A1 00A2 00A3 00A4 00A5	RIVER 0C 80 89 47 03 9D 59 1F 58 58	10-03- RETURN: C P P F THIS COD ; IT IS COD ; JT TS COD ; JT THE C	R NOV POPF POP POP EET EET SONFIG.	PAGE 1-4 AL, 80H ;SET COMPLETION BIT WORD PTR STATUS, AX ;SET STATUS IN SRH ;RESTORE FLAGS CX SS BX AX ;RESTORE ALL ;RETURN TO USER CODE (FAR) ON RESIDENT (CODE BEYOND THE ABOVE RETURN FAR) Y DURING INITIALIZATION AND IS THEN DESTROYED COM INITIALIZATION AT BOOT THE NT FUNCTIONS BELONG IN HERE
NTERF 66 67 68 69 70 71 72 73 74 75 76 77 78 79 80 81	ACER 1 D 009C 009E 00A1 00A3 00A4 00A5 00A6	RIVER 0C 80 89 47 03 9D 59 1F 58 58	10-03- RETURN: O P P F F F F F F F F F F F F F F F F F	R NOV POPF POP POP EET EET SONFIG.	PAGE 1-4 AL,80H ;SET COMPLETION BIT WORD PTR STATUS,AX ;SET STATUS IN SRH ;RESTORE FLAGS CX DS BX AX ;RESTORE ALL ;RETURN TO USER CODE (FAR) ON RESIDENT (CODE BEYOND THE ABOVE RETURN FAR) Y DURING INITIALIZATION AND DESTROYED COM INITIALIZATION AT BOOT TIME NT FUNCTIONS BELONG IN HERE ;END OF DRIVER (BREAK ADR)
NTERF 66 67 68 69 70 71 72 73 74 75 76 77 78 79 80 81 82	ACER 1 D 009C 009E 00A1 00A3 00A4 00A5 00A6	RIVER 0C 80 89 47 03 90 59 1F 58 CB 2E: A1 0012 R	10-03- RETURN: C P F F F F F F F F F F F F F F F F F F	83 R OV OPF OP OP OP OP OP COP ET EE IS N EE ONL CONFIG. RESIDE	PAGE 1-4 AL, 80H ;SET COMPLETION BIT WORD PTR STATUS,AX ;SET STATUS IN SRH ;RESTORE FLAGS CX SS BX AX ;RESTORE ALL ;RETURN TO USER CODE (FAR) ON RESIDENT (CODE BEYOND THE ABOVE RETURN FAR) CM INITIALIZATION AND IS THEN DESTROYED COM INITIALIZATION AT BOOT THE NT FUNCTIONS BELONG IN HERE ;END OF DRIVER (BREAK ADR) AX, WORD PTR CS:HEMLOC
NTERF 66 67 68 69 70 71 72 73 74 75 76 77 75 76 77 78 80 81 82 83	ACER 1 D 009C 0041 00A2 00A5 00A5 00A6	RIVER 0C 80 89 47 03 90 59 59 58 58 CB 22E: A1 0012 R C6 47 0D 00	10-03- RETURN: O P F F F F F F F F F F F F F F F F F F	-83 NOV OOP OOP OOP EET EED ONL CONFIG. RESIDE	PAGE 1-4 AL,80H ;SET COMPLETION BIT WORD PTR STATUS,AX ;SET STATUS IN SRH ;RESTORE FLAGS CX DS BX AX ;RESTORE ALL ;RETURN TO USER CODE (FAR) ON RESIDENT (CODE BEYOND THE ABOVE RETURN FAR) Y DURING INITIALIZATION AND DESTROYED COM INITIALIZATION AT BOOT TIME NT FUNCTIONS BELONG IN HERE ;END OF DRIVER (BREAK ADR) AX,WORD PTR CS:MEMLOC BYTE PTR NRUNITS,0
NTERF 66 67 68 69 70 71 77 77 78 77 77 78 79 80 81 82 83 84	ACER 1 D 009C 009E 004 00A2 00A3 00A4 00A5 00A6	RIVER 0C 80 89 47 03 90 59 1F 58 CB 2E: A1 0012 R C6 47 0D 00 89 47 0E	10-03- RETURN: O P F THIS COD ; IT IS US ; ANY NON- ENDRVR: M M	83 R NOV POPF OPP POP POP POP POP POP PO	PAGE 1-4 AL, 80H ;SET COMPLETION BIT WORD PTR STATUS,AX ;SET STATUS IN SRH ;RESTORE FLAGS CX DS BX AX ;RESTORE ALL ;RETURN TO USER CODE (FAR) ON RESIDENT (CODE BEYOND THE ABOVE RETURN FAR) Y DURING INITIALIZATION AND IS THEN DESTROYED COM INITIALIZATION AT BOOT TIME NT FUNCTIONS DELONG IN HERE ;END OF DRIVER (BREAK ADR) AX, WORD PTR CS:HEMLOC BYTE FTR NRUNITS,0 WORD PTR BKADR,AX
	ACER 1 D 009C 0041 00A2 00A5 00A5 00A6	RIVER 0C 80 89 47 03 90 59 59 58 58 CB 22E: A1 0012 R C6 47 0D 00	10-03- RETURN: O F F F F F F F F F F F F F F F F F F F	-83 NOV OOP OOP OOP EET EED ONL CONFIG. RESIDE	PAGE 1-4 AL,80H ;SET COMPLETION BIT WORD PTR STATUS,AX ;SET STATUS IN SRH ;RESTORE FLAGS CX DS BX AX ;RESTORE ALL ;RETURN TO USER CODE (FAR) ON RESIDENT (CODE BEYOND THE ABOVE RETURN FAR) Y DURING INITIALIZATION AND DIS THEN DESTROYED COM INITIALIZATION AT BOOT TIME NT FUNCTIONS BELONG IN HERE ;END OF DRIVER (BREAK ADR) AX,WORD PTR CS:MEMLOC BYTE PTR NRUNITS,0



HARD

For Systems Integrators

PD-20M

DISKS

pragmatic designs

Whether you're an OEM, system integrator, or end user, when the time comes to add a hard disk unit to your computer you want a building block that offers high performance, quality, and cost effectiveness. The Pragmatic Designs PD-10M, PD-20M, and PD-40M all provide these features and more.

All Pragmatic Designs hard disk sub-systems are designed for use in systems equipped with the CompuPro® Disk II hard disk controller. They can also be used with other OEM controllers which support the popular SA-4000 hard disk interface. Standard features include:

- 10, 20, and 40 Megabyte formatted storage
- 11.7, 23.4, or 47.5 Megabyte unformatted storage
- Fully compatible with CompuPro Disk II controller
- Heavy duty power supply with 110/220V capability

Hard disks...easy solution. If you're ready to add a full capability industrial grade hard disk sub-system to your computer system then call Jerry Hall at Pragmatic today.



Pragmatic Designs, Inc., 950 Benicia Ave., Sunnyvale, CA 94086 408/736-8670 TLX: 171627

[™] CompuPro is a registered trademark of Godbout Electronics CIRCLE 186 ON READER SERVICE CARD

- 19" rack mount configuration available
- 1 Year limited warranty
- Full hard disk system including controller,

cables, and software available

Continued from page 58 better if the user were not constrained by the hardware drivers, but that is not the fault of the Computer House implementation-just the way MS-DOS is put together. The documentation which I received was poor but was very preliminary. Performance was at least 30% better than under CP/M-85. and the disk allocation was less wasteful of space than in CP/M. The UNIX-like features are a nice touch. Frankly, the assembler and linker are worth the \$395 charged for the entire MSPRO package. Now that Digital Resarch has brought out its products for MS-DOS, there will be an acceleration in the availability of 8086 software.

Available from: Computer House 722 B Street, San Rafael CA 94901 (415) 453-0865. Price: \$745 plus shipping. Includes Disk Controller Card, single-sided 51/4" drive, ROM, MS-DOS version 2 utilities, MASM assembler and documentation. For doublesided $5\frac{1}{4}$ " drives, add \$395 each. П **CIRCLE 306 ON READER SERVICE CARD**

Andrew L. Bender, M.D., 641 Victoria Terrace, Paramus, NJ 07652

				in and			
	R State			even i facti i		y his man	
188	0088	5B			POP	вх	
189	00BC 00BD	58 CB			POP	AX	DETURN FROM INITIAL LTATIO
190	OOBE	CB		TRAP	ENDP	END OF	;RETURN FROM INITIALIZATIO PROCEDURE
192	OOBE			CSEG	ENDS	, LIND OF	END OF SEGMENT
193					END		,
THE MICE		MACRO ASSEN	BLER	10-0	3-83	PAGE	SYMBOLS-1
SEGMENT S	AND G	ROUPS					
		NAME		SIZE	ALIGN	COMBINE	CLASS
						- OF ID INC	
CSEG				OOBE	PARA	NONE	
SYMBOLS:							
		NAME		TYPE	VALUE	ATTR	
BRKADR .				TEXT	14[BX]		
CHREQ				F PROC	002F	CSEG	LENGTH =000B
COUNT				TEXT	18[BX]		
DATAPORT				NUMBER	0002		
ENDRVR .				L NEAR	00A7	CSEG	
FUNC				TEXT	2[BX]		
LOCOUT .				L NEAR	0084	CSEG	
OWAIT .				L NEAR	001A	CSEG	
IDESC				TEXT	13[BX]		
MEMLOC .				L NEAR	0012	CSEG	
NEXT1				L NEAR	0072	CSEG	
NRUNITS.				TEXT	13[BX]		
OUTPUT .				L NEAR	0021	CSEG	
OUTSTAT.				L NEAR	008D	CSEG	
PACKET .		• • • • • •		L NEAR	0016	CSEG	
RDY				L NEAR	009A	CSEG	
RETURN .				L NEAR	0090	CSEG	
SEGADR .				TEXT	16[BX]		
SERSTAT.				NUMBER	0003		
SRH				TEXT	0[BX]		
SRHBASE.				NUMBER	0000		
				TEXT	3[BX]		
				F PROC	003A	CSEG	LENGTH =0084
				TEXT	1[BX]		
				L NEAR	0052	CSEG	
				L NEAR	0057	CSEG	
WRITE1 .				L NEAR	0065	CSEG	
				L NEAR	006D	CSEG	
XFRADR .				TEXT	14[BX]		

WARNING SEVERE ERRORS ERRORS

The fastest CP/M-80 C compiler available today

Version 1.5 contains some nifty improvements: The unscrambled, comprehensive new User's Guide comes complete with tutorials, hints, error message explanations and an index.

The CDB symbolic debugger is a valuable new tool, written in C and included in source form. Debug with it, and learn from it.

Hard disk users: You can finally organize your file directories sensibly. During compilation, take advantage of the new path searching ability for all compiler/linker system files. And at run-time, the enhanced file I/O mechanism recognizes user numbers as part of simple filenames, so you can manipulate files located anywhere on your system.

BDS C's powerful original features include dynamic overlays, full library and run-time package source code (to allow customized run-time environments, such as for execution in ROM), plenty of both utilitarian and recreational sample programs, and speed. BDS C takes less time to compile and link programs than any other C compiler around. And the execution speed of that compiled code is typically lightning fast, as the Sieve of Eratosthenes benchmark illustrates. (See the January 1983 BYTE, pg. 303).

BD Software P.O. Box 9 Brighton, MA 02135 (617) 576-6223

8" SSSD format, \$150 Free shipping on pre-paid orders Call or write for availability on other disk formats

CIRCLE 202 ON READER SERVICE CARD

CompuPro[®] <u>Plus</u>: That's Us!

Computer House doesn't just sell CompuPro computers. We've earned the title of Authorized Full Service CompuPro System Center. That means we support what we sell, with factory trained technicians, a 12-month warranty and a nationwide onsite service contract.

PLUS, Computer House developed MSPRO.[™] the subsystem that weds CompuPro hardware with the popular MS^{-M} DOS operating system. That means you can run popular MS-DOS software-or invent it-on your high-performance CompuPro. MSPRO is available separately—we'll send you the complete manual for \$15.

PLUS if you're leaning toward a Morrow system, such as the hard-disk-soft-price MD11, you can lean on us.

For CompuPro PLUS, call Computer House at (415) 453-0865.

TRADEMARKS: CompuPro (CompuPro), MSPRO (Computer House), MS (Microsoft Corporation)



CIRCLE 59 ON READER SERVICE CARD

ENTER...THE FUTURE!

Introductory offer \$49.95

THIS IS THE PASCAL COMPILER EVERYBODY'S BEEN WAITING FOR... EVERYBODY EXCEPT THE COMPETITION!

Extended Pascal for your IBM PC, APPLE CP/M, MS DOS, CP/M 86, CCP/M 86 or CP/M 80 computer features:

- Full screen interactive editor providing a complete menu driven program development environment.
- 11 significant digits in floating point arithmetic.
- Built-in transcendental functions.
- Dynamic strings with full set of string handling features.
- Program chaining with common variables.
- Random access data files.
- Full support of operating system facilities.
- And much more.

ORDER YOUR COPY OF TURBO PASCAL TODAY TO TAKE ADVANTAGE OF OUR INTRODUCTORY SPECIAL. For Visa and MasterCard orders call toll free

1-800-227-2400 X 968 IN CA: 1-800-772-2666 X 968 (lines open 24 hrs. a day, 7 days a week) Dealer & Distributor Inquiries welcome.

A los	Turbo Pascal	IBM Pascal	Pascal MT+
PRICE	49.95	300.00	595.00
Compile & Link speed	1 second!!!	97 seconds	90 seconds
Execution speed	2.2 seconds	9 seconds	3 seconds
Disk Space 16 bit 8 bit	33K w editor! 28K w editor!		
8 and 16 bit	YES	NO	YES
built-in editor	YES	NO	NO
Generate object code	YES	YES	YES
One pass native code compiler	YES	NO	NO
Locates RunTime errors directly in source code	YES	NO	NO

LEARN TO WRITE A SPREADSHEET

Our Introductory offer includes MICROCALC, a spreadsheet written in Turbo Pascal, it will be on your disk, and ready to run. And we've included the source code to show you exactly how a spreadsheet is written!

Turbo Pascal includes a 250 page bound manual with extensive explanations and many illustrative examples.

Benchmark data based on EightQueens in "Algorithms + Data Structures = Programs" by N. Wirth, run on an IBM PC. Turbo Pascal is a trademark of Borland International. MT+ is a trademark of MT MicroSystems. IBM is a trademark of International Business Machines.

Turbo Pascal \$49.95 + \$5.00 shipping per copy.
Check Money Order
VISA Master Card
Card #:
Exp date: Shipped UPS
BORLAND INTERNATIONAL Borland International 4807 Scotts Valley Drive Scotts Valley, California 95066

My system is: 8 bit	16 bit
Operating system: CP/I	M 80
CP/M 86MS DOS	PC DOS
Computer: Disk	Format:
Please be sure model nu	imber and format are correct.
NAME:	
ADDRESS:	
CITY/STATE/ZIP:	
TELEPHONE:	
	ales tax. Outside North America add S. bank, and in U.S. dollars. Sorry, no

Enhancing MP/MI: A Batch Processor

Your one-task system can let several programs run at once.



by Tom Clodfelter

n Part 1 of this series (January 1984), I discussed some of the features and faults of MP/M II as a multiuser system. Two of my major complaints were the fact that there was no multiuser login
 facility, and that MP/M II

does not have a good batch processor. I will address these two points here.

The first project that I tackled under MP/M II was the problem of a user login and accounting system. My CP/M system had such a feature, since it had its own phone line. It was an RCPM-like system, but it was not public. MP/M is for a nonhostile environment, but a good multiuser system should still have a means to keep out unwanted users, yet allow those who have logged in to find out who else is on the system and communicate with them.

The password facility that does exist under MP/M II gives protection to disks and files. If password protection is enabled, you cannot access a file (or program) unless you know the password. You can assign different passwords to each file. You can also set a default password for yourself that the system will attempt to use with any files that are password protected. There are many situations in which this type of file protection is good, but it is no substitute for keeping unwanted people out of the system entirely. Since you cannot password protect resident system processes, MP/M allows them to be run without any form of protection. There is also the danger that the default password will still be set to that of the previous user, leaving the system wide open. I desired a system that could keep all unwanted users from logging in. It would assign to the user the correct user number, on the correct disk drive, with the correct default password for his application. Finally, it would even have the ability to start an application program associated with the login.

For my first attempt at providing this service, I wrote a resident system process that attached to all consoles after system boot. Under normal circumstances the Terminal Message Process (TMP) is attached to each console when the system boots. The TMP is the process that accepts your command line and sends it to the system. If you want a program to take control instead, it is only necessary to write a Resident System Process (RSP) that has a higher run priority than the TMP. This could then be made to detach from a console only after you logged into the system and to attach to your console when you logged out.

While this method works, it has several drawbacks. In the first place it takes up additional space in the common memory area. It also gives you no control over what the user does once he is logged in. I realized that the best place for this function was within the TMP itself. This way the TMP would have some control over the commands that the user issues, allowing different levels of privileged operation.

If you are not logged in, the TMP should accept only a login request. Once you are logged in, the TMP would have the first crack at checking your command line. If it saw something it did not like, it just wouldn't pass it on. This is a simple concept. That is, it is simple if you have the source to the TMP. Needless to say, I didn't have the source, so I wrote Digital Research to ask if I could buy it. Now, I won't say that they were rude (well, maybe close), but the answer was NO.

The MP/M II manual, although much better than that of 1.0, does not tell how to write a TMP. I had to know how the TMP was connected to the system. It took several months of investigation before I learned enough about how the TMP works to be able to write a replacement. My special TMP, soon to be a UNIX-like shell, is not the main topic of this installment. It is, however, important that you be aware of it when demonstrating BATCH. You are about to see MP/M do things that it is not supposed to do. If you are a MP/M user, you may not even recognize your operating system.

If you are familiar with CP/M's SUBMIT and XSUB, you may be surprised to find out that MP/M's submit facility is nowhere near as elaborate. There are several SUBMIT replacements available now, but most will not work correctly under MP/M. Even the ones that would work under MP/M fell short of what I wanted. I wanted a true batch facility with which I could run a job or series of jobs in background without tying up a terminal. I also wanted to be able to save the output from that job in a way that would show me when it ran, how long it took, and what it did.

The big secret of the solution to my problem came from a trick that I learned from several DEC operating systems. The cleverness lies in the concept of a virtual console. A virtual console is a software console that the system cannot tell from a hardware one. It does not really exist, but there is a driver and a TMP supporting it just as if it were. Tie in the virtual console concept with MP/M's very nice message queue data structures, and you already have half of a background batch system.

The idea is that the system has a console driver that does I/O to and from queues instead of a physical device. A program can then read the desired input for the virtual console from a disk file, and it can record the consoles output to another file or device. There are a few catches, but that is the basic idea, and we will cover the problems as we get to them. drivers, it is necessary for you to modify your XIOS. The XIOS is the BIOS equivalent for MP/M. The modifications are simple, so there is nothing to be afraid of. You should be able to accomplish them even if you have not done much assembly level programming. It is necessary, however, to have the source to your XIOS. I am working on a new method, that will allow virtual consoles even if you do not have the XIOS source. To modify your XIOS, just follow the examples.

Listing 1 shows an example of the MP/M console driver jump tables. Simply find the jump tables in your XIOS and add the additional data statements with the labels of your virtual consoles. Remember also to change the constant that is the maximum number of con-

In order to provide virtual console

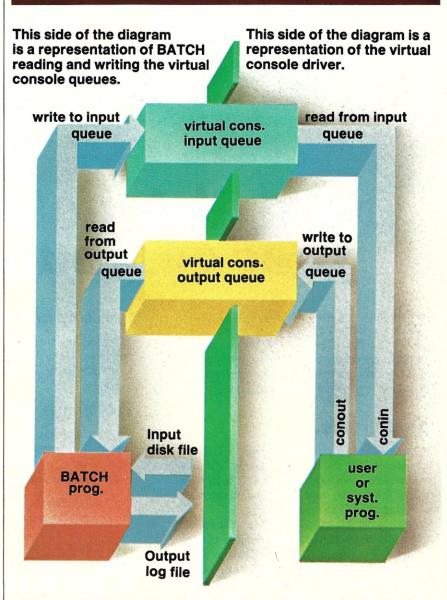


Diagram 1. Relationship of the virtual console queues during batch operation.

Don't let a hard disk hold up your computer!

rofom

Not all hard disks are the same. In fact, some hard disks are just plain bad news. Behind a mask of low price, all they really offer is low efficiency. That's because they do not have the capacity or performance drive to do the job of modern software. The wrong disk can hold up your computer system. And, rob your operation of valuable time and money!

ProComp to the rescue.

ProComp brings your system up-to-date with reliable high speed subsystems using the latest technology. The average access time of a ProComp hard disk is 800% faster than the slowest disk on the market. And, among our competitors, ProComp still averages 200% more access time.

ProComp ensures the reliability of our hard disks with a thin film plated media which eliminates the dangers of fatal head crash through power failure...shipping damage...or even someone dropping the computer. Our drives use direct motors and thermal compensation so that they give you the same data on hot days *and* cold days. We even take the same care with our cabinets by providing you with oversize power supplies, fans and sturdy steel construction.

ProComp can take on the big guys.

ProComp subsystems support up to 36MB (unformatted) per drive. These drives are available NOW, not next month or six months from now. And, we have bigger and faster drives to follow.

ProComp is easy to have around.

ProComp has more experience writing disk software than anyone else. Our software can be installed by even the most novice user in less than 10 minutes. And, we still provide you with all the features that you could ever want.

ProComp is the most reliable hard disk that you can buy. So, don't get held up by any 'ole hard disk...call us—FAST.



333 West 52nd Street, New York, NY 10019 (212) 246-0074 Dealer Inquiries Invited

CIRCLE 91 ON READER SERVICE CARD

Continued from page 63

soles your XIOS supports to reflect the new number. This constant is usually called NMBCNS. Remember that the system is not to know that this virtual console doesn't actually exist. In fact, it does "exist" now.

Listing 2 is an example of the actual driver code for the virtual console. You may insert it directly into your XIOS in the same area as your normal console drivers. The required data structures for the queues are also included. It is necessary that these data structures reside above the common base point in a banked system. Please note the one

MP/M II is for a nonhostile environment Its file protection cannot keep unwanted users out entirely.

tricky thing that is different about these drivers: The virtual console status routine should always return flagged so that no character is available.

The status routine is employed by user programs and the operating system to check for special control (^) characters like ^S, ^Q, or ^C. CP/M and MP/M usually do not give you typeahead in an interrupt-driven system because of this routine. A program checking for these special break codes will usually throw away any noncontrol characters. Since the input for the virtual console comes from a file, we need true file-sized type-ahead, and we don't want the program to throw away our input.

Having the external status routine return not ready will allow most programs to run unchanged on the virtual console. A screen editor might not run correctly though, and the system will not respond to a ^D (detach) or ^C (abort) in the same manner. These limitations will not impede the performance

Listing 1. MP/M console driver jump tables This is a normal MP/M console I/O jump table. There is nothing unusual here. Just add the jumps to your additional (Virtual) consoles. ;;;;; console status ** const: ptbljmp polci0 polci1 call ; computand jump to handler dw dw console #1 console #2 console #3 ** add new entries here ** Virtual console #4 Virtual console #5 console polci2 polci3 dw dw polci4 polci5 dw dw console input ** ;; console input character tabel compute and jump to handler console #0 input console #1 conin: call dw ptbljmp pt0in dw dw ptlin pt2in console #1 console #2 console #3 ** add new entries here ** Virtual console #4 Virtual console #5 dw pt3in dw pt4in pt5in dw console output ** ;; console output character tabel compute and jump to handler console #0 output console #1 conout: call dw dw ptbljmp pt0out pt1out pt2out console #2 console #2 console #3 ** add new entries here ** Virtual console #4 Virtual console #5 dw dw pt3out dw dw pt4out pt5out LISTING 2. Driver code for the virtual console Console #4 is a Virtual console. Virtual consoles are transmit and receive queues that feed the data into the system as if they were actually console devices. They are generally feed by programs reading from and writing to disk files. For the present the console status always returns not ready so that input is only there if the program request it. This should allow most programs to run in batch mode. return character in <a>. dont destroy <de>. get data from input que. for console #4. have system do it. get the character. etrip av cority bit pt4in: push mvi lxi call lda ani a c,readque d,c4inuqcb xdos ch4in 07fh strip any parity bit. restore <de>. return with char in <a>. d pop ret Console #4 input status Many CP/M and MP/M programs check the console status routine to see if the user is trying to abort the program. This presents a problem in batch operation because there is a character waiting in most cases. Having this routine always return as if no character was available allows programs to run in batch mode and only get input when they request it. This allows the type of type ahead that is needed for batch. ;; ;; polci4: ; poll console #4 input mvi a,0 ret ; always return not ready. Console #4 output ;; pt4out: ; reg $\langle c \rangle$ = character to output push mov sta d a, c ch4out : save the character c,writeque d,c4outuqcb mvi 1xi xdos d cal1 pop ret input que structure ; que link ; name ; msg lengt ; number of c4inq: dw db Vc4in name msg length number of dw dw 1

msgs

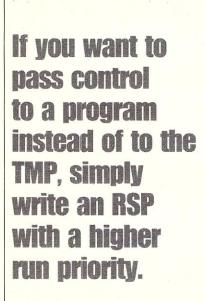
MP/M II

Continued from page 65 of a background process, however.

The modifications to this console driver make it much more powerful than the CP/M SUBMIT and XSUB method. Under CP/M you can feed input to a program run under SUBMIT, but there are severe limitations. With XSUB the program will only receive the input from the SUBMIT file if the program is doing line-buffered inputs through CP/M BDOS call #10. MP/M also has a SUBMIT program, but it has no XSUB facility at all.

The last modification to the XIOS is in the SYSTEMINIT routine. This simple modification, shown in Listing 3, ensures that the system will properly create the queues required. Now assemble your new XIOS and regenerate your system as per the MP/M II manual instructions. Remember that you have more consoles now. When all of this is done, a status display for your system should look something like Listing 4.

Now it is time to write a batch handler program to feed the virtual consoles. The listing with this article is a simple one written in C. Its only pur-



pose is to demonstrate how the BATCH processor works. A similar batch processor could be written in almost any language. I chose C because I am familiar with it, and it relates very well to system data structures and pointers to structures.

This simple program does some translation of character sequences into

	dw	0		
	dw	Ō		
	dw	Õ		
	dw	ŏ		
c4incnt:		0		
C+Inche.	ds	2		magant
	ds	2	;	msgcnt buffer
	us	1	,	builei
c4inuqc1	h •			innut waam ash
C4Inuqui	dw.	c4ing		input user qcb
	dw	ch4in	;	pointer
ch4in:	db		,	pointer to character
ch41n:	ab	0	;	input character
;	Mutual	Exclusion que	for	pc4.
mxvc4:	dw	0		que link
mxvC4.	db	MXVc4	;	que l'ink
	dw		2	name
	dw	2 1 0 0 0	;	msg length
			;	number of msgs
	dw dw	0		
	dw	0		
		0		
1 1	dw	0		
pc4adr:				
	ds	2	;	buffer
;				
;	output	que structure		
	1	0		1
c4outq:	dw db	0 Vc4out	,,,,,,,,,,,,,,,,,,,,,,,,,,,,,,,,,,,,,,,	que link
			;	name
	dw	1	;	msg length number of msgs
	dw	1 80 0 0 0 0	;	number of msgs
	dw	0		
c4outcnt				
	ds	2	;	msgcnt
	ds	80	;	buffer
c4outuq	b:		;	input user qcb
sieucuqu	dw	c4outg	;	pointer
	dw	ch4out	?	pointer to character
ch4out:		0	?	output character
cu-out.	u D	v	,	ourput character

Listing 3. SYSTEMINIT routine modification

You should insert this (or similar) code in at the tail end of your system init routine in the XIOS. This is necessary so that the system will create the Virtual Console I/O queues. I have two Virtual consoles in my system (4 & 5).

mvi 1xi call	c,makeque d,c4inq xdos	;;;	create Vc4:	special	queues
mvi lxi call	c,makeque d,c4outq xdos	;;;	create Vc4:	special	queues
mvi lxi call	c,makeque d,mxvc4 xdos	;;;	create MXVc4:	special	queues
mvi lxi call	c,makeque d,c5inq xdos	;;	create Vc5:	special	queues
mvi lxi call	c,makeque d,c5outq xdos	;;;	create Vc5:	special	queues
mvi lxi call	c,makeque d,mxvc5 xdos	;;;	create MXVc5:	special	queues

Listing 4. Status display

1C>MPMSTAT<cr>

***** MP/M II V2.0 Status Display *****

Top of memory = FFFH Number of consoles = 06 Debugger breakpoint restart # = 06 Stack is swapped on BDOS calls Memory is bank switched BDOS disk file management is bank switched Z80 complementary registers managed by dispatcher Ready Process(es): MPMSTAT [1] Idle Process(es) DQing: [Sched | Sched [0] SPOOLQ Spool [0] [Cl10 cli ATTACH | ATTACH [Vc5in] Tmp5 [5] <---- TMP for virtual console #5 [Vc4in [Tmp4 [4] <---- TMP for virtual console #4 Process(es): Polling Process(es):

66 Microsystems March 1984

```
Tmp0 [0] Tmp2 [2] Tmp3 [3]
Process(es) Flag Waiting:
01 - Tick
02 - Clock
Flag(s) Set:
Queue(s):
MPMSTAT Sched STOPSPLR SPOOLO CliQ ATTACH MXList
MXDisk MXVc5 Vc5out Vc5in MXVc4 Vc4out Vc4in <---- queues
MXProc
Process(es) Attached to Consoles:
[0] - Tmp0
[1] - MPMSTAT
[2] - Tmp4 (------ virtual console #4
[5] - Tmp5 (------ virtual console #5
Process(es) Attached to Printers:
[1] - Tmp1 [1]
Process(es) Attached
Process(es) Attached
Process(es) Attached
Process(es) Attached
Process(es) Attached
Process(es) Attached
MXDisk MXVc5 (0)
MXV
```

Listing 5a. Example of BATCH program

#include "a:stdio.h"
#include "mpm.h"

```
#define TRUE 1
#define FALSE 0
```

FILE *fi, *fo, *fopen();

struct

struct

```
main(argc, argv)
int argc;
char *argv[];
```

register char *buffin, *buffout; register int k, c, ch, lstch; char *s; int flagl, llog, logit, pk;

> uqcb inque; uqcb outque; tod time;

/* console input que control block */ /* console output que control block */ /* time buffer */

/* handle any value initiazation */

```
inque.msg = buffin;
outque.msg = buffout;
flagl=logit=llog=FALSE;
c = 0;
pk = 4;
```

printf("\nMP/M II (+) Background Batch Processer V1.0");
/* build the Queue control blocks and try to open the queues */

```
strncpy(outque.name, "Vc4out ", 8);
if (bdos(OPENQUE, &outque) != 0) {
        printf("\nbatch: Error can't open output.");
        exit(0);
}
strncpy(inque.name, "Vc4in ", 8);
if (bdos(OPENQUE, &inque) != 0) {
        printf("\nbatch: Error can't open input.");
        exit(0);
}
/* process option switches */
while (--argc > 0 && (*++argy)[0] == (-())
```

```
while (--argc > 0 && (*++argv)[0] == (-)
for (s = argv[0]+1; *s != (0); s++)
switch(toupper(*s)) {
    case D':
    flag1 = TRUE; /* detach Batch option */
    break;
    case L':
    llog = TRUE; /* log option set */
    break;
```

control codes. When it finds a tilde ($\hat{}$) in a control file, it will gobble it up and convert the next character into a control character. This was done to make it easier to edit the control file used to drive the batch stream. It does not yet have variables or flow control, but it still serves me well. By the time you read this I should have a batch language proces-

I wanted a true batch facility to run jobs in background without tying up the terminal.

sor in place of this demonstration program. Remember that the program in Listing 5a is only a simple example to show how BATCH works. Listing 5b shows the include file that contains the necessary system data structure for the BATCH program.

Now turn your attention to Listing 6 for an example of a batch control file. This one is named TEST.CTL-an original enough name to suit our present needs. The first part of the control file consists of the necessary character strings to log into my system. A ^G is necessary to get the system's attention; it then expects a user name and password. These steps would not be necessary in normal MP/M. Also note some of the other commands like WHO, TIME, DATE, etc. Many of these are new intrinsic commands. They reside in my own TMP. Some of my other MP/M systems works will also be briefly demonstrated during the course of the batch run.

The Basic shown is my own interpreter designed around MP/M realtime and multiuser capabilities. Though it is still a very simple interpreter at this point, it is developing well. My goal has been to make it compatible with DEC Basic Plus with added realtime features.

PS (Process Status) is another in-

MP/M II

Continued from page 67 teresting utility that I have written for MP/M II. It can serve as a replacement for MPMSTAT, although I continue to use them both. PS offers more information about running programs than MPMSTAT does.

Listing 7 is an example of how to run the BATCH program. I use a WHO command before and after the batch invocation in order to show you how the batch user gets logged into the system. You will note that the BATCH program itself still belongs to me, but the things it runs belong to the virtual console. Afterwards, I check my PS program to find that BATCH is no longer running. I may now check the output from the batch operation. It can be found in the file TEST.LOG. A listing of the output may be seen in Listing 8.

When a program wants service from the operating system it executes a system call. This system call causes the


Tie in a virtual console with a message queue data structure, and you have half of a batch processor.

system to dispatch the process. When a process is dispatched, this means that the operating system determines what type of system service the program requested and what resources it needs, then places it on a processing list for those resources. This has the effect of blocking the program from executing until the requested resource is available. The system then checks the status of all processes on its resource list to see if any are ready to be moved to the ready list. If any processes are due to be moved to the ready list, it does so and then picks the program with the greatest priority from the ready list and executes it.

For example, let's say that our program wants an input character. First it

printf("\nusage: batch -ld pname.ctl pname.log"); printf("\n -d detach and lower priority."); printf("\n -l log output requested."); printf("\n -? print this message."); exit(0); } 1* Act on options requested */ if ((fi = fopen(*argv++, "r")) == NULL) {
 printf("\nbatch: can't open Ctl file.");
 exit(1); } if (llog == TRUE) {
 if ((fo = fopen(*argv, "w")) == NULL) {
 printf("\nbatch: can't open log file.");
 exit(1);
 }
} bdos(GETTOD, &time); fprintf(fo, "\n%02x:%02x:%02x \$JOB %s\n",time.hour ,time.minute,time.second, *argv); } while (TRUE) {
 ch = getc(fi); /* get from input */
 if (ch == ~~) {
 ch = getc(fi) - ~@~; /* convert next char to control */
 ch = getc(fi) - ~@~; /* convert next char to control */
 }
} logit = FALSE; lstch = c; 7 }
if (ch == 0xla) {
 while (bdos(CONDRDQUE, &outque) == 0) {
 c = *buffout;
 if (llog == TRUE) putc(c, fo);
 if (c == 0x0a && lstch == 0x0d) logit = TRUE;
 if (logit == TRUE && llog == TRUE) {
 bdos(GETTOD, &time);
 fprintf(fo, "%02x:%02x:%02x ",
 time.hour,time.minute,time.second);
 }
} logit = FALSE; lstch = c; }
fclose(fi);
if (llog == TRUE) {
 bdos(GETTOD, &time);
 fprintf(fo, "\n%02x:%02x:%02x \$E0J\n",
 time.hour,time.minute,time.second);
 fclose(fo); /* and output */ /* close input */ } 3 } Listing 5b. Include file for BATCH program * Special structures and defines for MP/M II system programs. By Tom Clodfelter The Arecibo Observatory #define FLAG char /* tod data block */ struct tod { /* 16 bit days since Jan. 1, 1978 */ /* BCD hours */ /* BCD minutes */ /* BCD seconds */ unsigned date; hour; char minute; second; char }: /* lqcb linked que control block */ lqcb { struct lqcb *nextque;/* pointer to next linked que */
name[8]; /* que name */ struct char

default:



•NEW PRODUCTS•

Before Johann Sebastian Bach developed a new method of tuning, you had to change instruments practically every time you wanted to change keys. Very difficult.

Before Avocet introduced its family of cross-assemblers, developing micro-processor software was much the same. You needed a separate development system for practically every type of processor. Very difficult and very expensive.

But with Avocet's cross-assemblers, a single computer can develop software for virtually any microprocessor! Does that put us in a league with Bach? You decide.

The Well-Tempered Cross-Assembler

Development Tools That Work

Avocet cross-assemblers are fast, reliable and user-proven in over 3 years of actual use. Ask NASA, IBM, XEROX or the hundreds of other organizations that use them. Every time you see a new microprocessorbased product, there's a good chance it was developed with Avocet crossassemblers.

Avocet cross-assemblers are easy to use. They run on any computer with CP/M* and process assembly language for the most popular microprocessor families.

51/4" disk formats available at no extra cost include Osborne, Xerox, H-P, IBM PC, Kaypro, North Star, Zenith, Televideo, Otrona, DEC.

Turn Your Computer Into A **Complete Development System**

Of course, there's more. Avocet has the tools you need from start to finish to enter, assemble and test your software and finally cast it in EPROM:

Text Editor VEDIT -- full-screen text editor by CompuView. Makes source code entry a snap. Full-screen text editing, plus TECO-like macro facility for repetitive tasks. Pre-configured for over 40 terminals and personal computers as well as in userconfigurable form.

CP/M-80 version	\$150
CP/M-86 or MDOS version	
(when ordered with any Avocet pro	duct)

EPROM Programmer -- Model 7128 EPROM Programmer by GTek programs most EPROMS without the need for personality modules. Self-contained power supply ... accepts ASCII commands and data from any computer through RS 232 serial interface. Cross-assembler hex object files can be down-loaded directly. Commands include verify and read, as well as partial programming.

PROM types supported: 2508, 2758, 2516, 2716, 2532, 2732, 2732A, 27C32, MCM8766, 2564, 2764, 27C64, 27C64, 272664, 272664, 272664, 272664, 272664, 272664, 272664, 272664, 272664, 272664, 2726 27128, 8748, 8741, 8749, 8742, 8751, 8755, plus Seeq and Xicor EEPROMS.

Avocet Cross-assembler	Target Microprocessor	CP/M-80 Version	• CP/M-86 IBM PC, MSDOS** Versions •
XASMZ80	• XASMZ80 Z-80		
• XASM85	8085		
XASM05	6805		
XASM09	6809		
XASM18	1802		\$250.00
XASM48	8048/8041		each
XASM51	8051	\$200.00	
XASM65	6502	each	
XASM68	6800/01		
XASMZ8	Z8		
XASMF8	F8/3870		\$300.00
XASM400	COP400		each
XASM75	NEC 7500	\$!	500.00
Coming soon: X	ASM68K68000		

(Upgrade kits will be available for new PROM types as they are introduced.)

Programmer \$389 Options include:

- Software Driver Package --
- enhanced features, no installation
- required.
- CP/M-80 Version \$ 75
- RS 232 Cable\$ 30
- 8748 family socket adaptor . . . \$ 98 8751 family socket adaptor . . . \$174
- 8755 family socket adaptor . . . \$135

- G7228 Programmer by GTek -- baud • to 2400 ... superfast, adaptive program-
- ming algorithms ... programs 2764 in one
- minute.
- Programmer \$499
- Ask us about Gang and PAL programmers.

HEXTRAN Universal HEX File Con-

- verter Converts to and from Intel, Motorola, MOS Technology, Mostek, RCA, Fairchild, Tektronix, Texas
- Instruments and Binary formats.
- Converter, each version \$250

CIRCLE 201 ON READER SERVICE CARD

Call Us

If you're thinking about development systems, call us for some straight talk. If we don't have what you need, we'll help you find out who does. If you like, we'll even talk about Bach.

CALL TOLL FREE 1-800-448-8500

(In the U.S. except Alaska and Hawaii)

VISA and Mastercard accepted. All popular disc formats now available -- please specify. Prices do not include shipping and handling -- call for exact quotes. OEM INQUIRIES INVITED.

Trademark of Digital Research ** Trademark of Microsoft



MP/M I

Continued from page 68

will make an input character system call. At this point the operating system takes over. The program's state is saved in the process descriptor block. The system then scans various lists to determine which programs are due for a change of status, then choses a program and executes. When that program makes a system call, or when a tick (system time interval interrupt) occurs, the system suspends the program and scans its lists to see what needs checking. When it is our program's turn to be first on the ready list again, the system will restore the process state of our program and allow it to continue from where it stopped. This will now cause the program to actually execute the system service routine for character input. Part of the character input routine is a system call to poll the I/O device. When this call is executed, the process will again be

The system's console driver does I/O to and from queues instead of to and from a physical device.

blocked from execution if no character is available. If a character is available, it will be returned to our program. Our program will now run until it makes another system call or a system tick occurs.

With our special virtual consoles there are a few more steps to go through, but the procedure is similar. As before, our program wants an input character, so it must make an operating system call for the system to dispatch it. When it is time for the system to execute the program call again, it will cause the program to execute the read queue call in the console input routine. This will again cause the system to dispatch our process and force it to wait for execution

70 Microsystems March 1984

unsigned msglen; message length */ number of messages */ DOPH */ NOPH */ MH */ MT */ BH */ ****** unsigned unsigned dqph; unsigned nqph; unsigned mh; unsigned mt; unsigned bh; }; /* memseg memory segment table structure */ memseg struct /* * * * char base: memory segment base page */ memory segment size in pages */ char char size; attributes; memory segment attributes */ memory segment bank number */ char bank; }; /* pdb Process Descriptor Block */ pdb { struct struct pdb { struct _pdb *nextproc;/* link to next process */ char _status; /* status byte */ char priority; /* process run priority */ unsigned stack; /* pointer to stack top */ char _name[8]; /* process name */ char _cons lst; /* console and list numbers */ char _memseg; /* memory segment */ memory segment */ dparam */ char memseg; unsigned dparam; unsigned thread; unsigned dma; char dsk usr; unsigned dcnt; char searchl; process thread */ dma address */ disk and user number */ dcnt */ Glsk and user number '/ search1 */ searcha */ extent */ the register storage area follows */ HL */ DEC */ AFC */ AFC */ IX */ HL */ DE */ unsigned searcha; unsigned pdextent; unsigned HL: TDE; unsigned unsigned AF; unsigned AF unsigned TY; unsigned IX; unsigned HL; unsigned DE; unsigned BC; DE BC */ AF */ unsigned AF; unsigned scratch; /* scratch space reserved for MP/M II */ }; /* intdata XDOS internal data segment structure */ intdata { time of the day */
ready list root */
delay list root */
delay list root */
dispatched ready list */
poll list root */
que list root */
que list root */
thread root */
number of consoles */
console attach table */
console que */
number of flags */
system flags list */
number of memory segments */
memory segment table */
the delay list devices */
list attach table */
list que */ struct tod time; _pdb *ready; _pdb *delay; pdb *disp; _pdb *poll; _pdb *swap; _lqcb *qroot; Thread: struct ***** struct struct struct struct /* unsigned Thread; char nmbcons /* ed attachtb[16]; /* ed consque[16]; /* nmbflags; /* ; d sysflags[32]; /* s numbseg; /* ; memseg mem[8]; /* n _pdb pdtable[8];/* p _nmblpt; /* ; unsigned unsigned attachtb[[16]; unsigned consque[16]; char nmbflags; unsigned sysflags[32]; char numbseg; struct struct /*** unsigned lstattach[2]; unsigned lstque[2]; list que */ }; /* sysdata System data page structure */ struct sysdata char top page of memory */ number of consoles */ breakpoint restart number */ add system call user stack boolean */ banked switched boolean */ z80 version boolean */ banked bdog, boolean */ memtop; nmbcns; brkptrst; systks; bnked; Z80; bnkbdos; char char ********** FLAG FLAG 280 version bolean */ banked bdos, boolean */ xios jump table page */ resbdos page */ cp/net config table address */ xdos page address */ RSP's (bnkxios top+1) base page */ char xiosjmp; resbdos; unsigned cpnetadr; xdospage; char char rsppage; bnkxiospg; bnkbdospg; maxmemseg; banked xios page address */ banked bdos page address */ char banked bdos page address */ maximum memory segment number */ initial memory segment table */ breakpoint vector table */ reserved for MP/M II */ number of records in MPM.SYS file */ number of ticks per second */ system default drive */ common memory base page */ number of resident system processes */ listcp array address */ mamseg mem[8]; bkpointvec[16] reserved[16]; stktb1[16]; reserved2[24]; struct 1* char ***** char numbrecs; nmbticks; unsigned char systemdrive: char char commonpage; char numbrsps; unsigned listcp;

submitflg[16]; /* submit flag array */
reserved3[43]; /* reserved for MP/M II */
maxJocked; /* max locked records/process */
mmblocked; /* number of locked list items */
lockthl; / pointer to lock table free space */
totallocked; /* total system locked records */
totalopen; /* total system locked records */
totalopen; /* total system locked records */
totalopen; /* total system locked records */
reserved4[44]; /* reserved for MP/M II */
bnkxdospg; /* banked xdos page address */
tmpbase; /* tonsole.dat base */
cnsdatbase; /* console.dat base */
bdosentry; /* bdos/xdos entry point */
tmpsprbase; /* tmp.spr base */
mmbbnkrsp; /* number of banked RSP's */
pdb *nonres; /* link to non-resident rsp */
Indata *internal; /* pointer to internal data segment */
pdb *resproc; /* link to resident system processes */ char char char unsigned char char char char char char tmpbase; char cnsdatbase; unsigned bdosentry; char char struct struct struct 1: /* UQCB user que control block */ struct uqcb uqcb { struct lqcb *lnkque; struct qmsg *msg; char name[8]; /* pointer to actual que */ /* pointer to message area */ /* que name */ }; /* apb Abort Parameter Block */ struct apb {
 struct pdb *pdb;
 unsigned code;
 char name[8]; /* process descriptor address */ /* termination code */ /* process name */ /* console number used by process */ char cons: }; /* dpb dph blocks from CP/M Interface Guide Sect 6.5 */ dpb { unsigned spt; bbsh; /* CP/M Version 2 Disk Parameter Block */ struct /* sectors per track */ /* block shift factor */ char blm; /* Extent Mask */ /* Highest block number on this disk */ /* total number of directory entries -1 */ /* bit field corresponding to direc blocks */ /* size of the directory check vector */ /* number of reserved tracks on this disk */ char exm: unsigned dsm; unsigned drm; unsigned al; unsigned cks; unsigned off; dsm; drm; }; struct _dph { _char int /* MP/M Version 2 Disk Parameter Header */ /* logical to physical xlat vector */ **xlt; dirbuf;
dpb *dpb;
**csv; char /* 128 byte scratchpad for directory use */ /* disk param block for this type of disk */ /* scratch area for detecting changed disks */ /* pointer to bit vector alloc map for disk */ struct char *alv; 1: /* MP/M Version 2 fcb AS SEEN BY THE USER */
/* drive number */
/* finame[1] used by TAG2 */
/* ftype[1] 8th bit set for \$SYS */
/* file extent normally 0 */
/* reserved for bdos's benefit */
/* likewise, =0 on call to open, make, search */
/* record count for extent[ex] 0...128 */
/* group pointers
/* current record, initialized to 0 by usr */
/* highest record number */
/* overflow of above */ _fcb { struct dr: dr; fname[8]; ftype[3]; ex; s1; s2; char char char char rc; dmap[16]; char char char cr; unsigned recn; recovf: char }; /* following are BIOS calls */ #define CONST /* bios console char ready */ /* bios cons char input */ /* bios cons char output */ #define CONIN
#define CONOUT 34 #define UFNSIZE 15 /* d:filename.typ\0 is 15 chars */ /* following are BDOS calls */ /* bdos select disk 0=default disk */
/* bdos search for file pattern*/
/* search for next occurrence */
/* get current disk (0-15) */
/* set address for read, write, etc. */
/* get address of allocation vector */
/* update file attributes */
/* get DPB address for disk */
/* set or get user number */
/* compute file size into recn and recovf */ #define SELDSK 14 #define SRCH #define SRCHNXT 17 18 25 26 #define GETDEFDISK #define SETDMA #define SEIDMA #define GETALLOCP #define SETATTRIB #define GETDPBP #define SETGETUSER 27 30 31 32 . #define COMPFILSIZ 35 /* absolute memory seg request */ /* relocatable memory seg request */ /* memory free request */ #define ABSMEMREQ
#define RELMEMREQ
#define MEMORYFRE 128 129 130

until a message is available in the queue. At this point the system picks another program from the ready list and executes it. One of the programs on the ready list will eventually be BATCH. When it is time for BATCH to execute, it will make a system call that will write a character message to the queue. BATCH is then suspended, and the system finds out that our program now has the queue message it needs, so it again places it on the ready list. When it is our turn to run again, the system returns from the read queue routine, and then the I/O routine returns with the character it read from the queue. Our program

Having the external status routine return a not ready status will allow most programs to run unchanged on the virtual console.

then gets to run until it makes another system call or a system tick occurs.

Simple? Fortunately the system keeps track of all of this, and you don't have to. All this was meant to give you an idea of how a system that allows only one task at a time to actually execute through time sharing lets two or more programs interact concurrently. Diagram 1 shows the relationship of the virtual console queues during batch operation.

Future versions of BATCH will contain many advanced features. For instance, with a few simple modifications to the XDOS, it will be possible to use program return codes to make decisions during a batch process.

There are many more interesting things to be done with MP/M. I hope that I have stimulated your interest in some of them.

Tom Clodfelter, C/O Microsystems, One Park Ave., NY, NY 10016

71

Super assemblers plus the world's largest selection of cross assemblers!

Z-80 Macroassembler \$49.50

Power for larger programs! This 2500AD macroassembler includes:

- Zilog Z-80 Macroassembler (with the same powerful features as all our assemblers)
- powerful linker that will link up to 400 files
- Intel 8080 to Zilog Z-80 Source Code Converter (to convert all your Intel source to Zilog Syntax in one simple step)
- COM to Hex Converter (to convert your object files to Hex for PROM creation, etc.)
- 52 page User Manual

8086/88 Assembler with Translator \$99.50

Available for MSDOS, PCDOS, or CPM/86! This fully relocatable macroassembler will assemble and link code for MSDOS (PCDOS) AND CPM/86 on either a CPM/86 or MSDOS machine. This package also includes:

- An 8080 to 8086 source code translator (no limit on program size to translate)
- A Z-80 to 8086 translator
- 64 page user manual
- 4 linkers included:
 - -MSDOS produces .EXE file
 - -CPM/86 produces .CMD file
 - -Pure object code generation
 - -Object code and address information only

Linker features:

- · Links up to 128 files
- Submit mode invocation
- Code, Data Stack and extra segments
- Handles complex overlays

Written in assembly language for fast assemblies.

Z-8000 Cross Development Package \$179.50

Instant Z-8000 Software! This package allows development and conversion of software for the Z8001, 8002, 8003 and 8004 based machines on a Z-80, Z-8000 CIRCLE 37 ON READER SERVICE CARD or 8086 machine. This powerful package includes:

- a Z-80 to Z-8000 Assembly Language Source Code Translator
- an 8080 to Z-8000 Source Code Translator
- Z-8000 Macro Cross Assembler
- Linker and Loader
- COM to Hex File Converter
- a 100 page User Manual

• a Zilog Z-8000 Technical Reference Manual The Translators provide Z-8000 source code from Intel 8080 or Zilog Z-80 source code. This source code expansion is from 2% to 11%. The Translator outputs a worksheet and a Z-8000 source file. The worksheets show each line of 8080 Z-80 code, with notes to help the programmer to optimize performance, and further lower code expansion. It even comments lines it adds! The Z-8000 source code used by these packages are the unique 2500AD syntax using Zilog mnemonics, designed to make the transition from Z-80 code writing to Z-8000 easy.

All 2500 AD Assemblers and Cross Assemblers support the following features:

Relocatable Code—the packages include a versatile Linker that will link up to 128 files together, or just be used for external reference resolution. The Linker allows Submit Mode or Command Invocation. **Large File Handling Capacity**—the Assembler will process files as large as the disk storage device. All buffers including the symbol table buffer overflow to disk. **Powerful Macro Section**—handles string

comparisons during parameter substitutions. Recursion and nesting limited only by the amount of disk storage available.

Conditional Assembly—allows up to 248 levels of nesting.

Assembly Time Calculator—will perform calculations with up to 16 pending operands, using 16 or 32 Bit arithmetic (32 Bit only for 16 Bit products). The algebraic hierarchy may be changed through the use of parentheses.

Include files supported—

Listing Control—allows listing of sections on the program with convenient assembly error detection overrides, along with assembly run time commands that may be used to dynamically change the listing mode during assembly.

Hex File Converter, included—for those who have special requirements, and need to generate object code in this format.

Plain English Error Messages—

System requirements for all programs: Z-80 CP/M 2.2 System with 64K RAM and at least a 96 column printer is recommended. Or 8086/88 96K CP/M or MSDOS (PCDOS).

Cross Assembler Special Features

Z-8—256 User defined registers names, directive to engage UPC, Z-80 style syntax.

8748—fully Intel source code compatible.


8051—256 User defined register names, bit addressable naming allowed.

6800 Family—absolute or relocatable modes, all addressing modes supported, Motorola syntax compatible.

6502—Standard syntax or Z-80 type syntax supported, all addressing modes supported.

	Z-80 CP/M®	ZILOG SYSTEM 8000 UNIX		IBM P.C. 8086/88 MSDOS	IBM P.C. 8086/88 CP/M 86	OLIVET M-20 PCOS
8086/88 ASM				\$99.50	\$99.50	
8086/88 XASM	\$179.50	\$750.00	4			\$179.50
Z-8000 [™] ASM		750.00				299.00
Z-8000 XASM	179.50			179.50	179.50	
Z-80 ASM	49.50					
Z-80 XASM		500.00		\$99.50	\$99.50	\$99.50
Z-8 XASM	99.50	500.00	1	\$99.50	\$99.50	\$99.50
6502 XASM	99.50	500.00	$R_{\rm p}$	\$99.50	\$99.50	\$99.50
6800,2,8 XASM	99.50	500.00		\$99.50	\$99.50	\$99.50
6801,03 XASM	99.50	500.00	19. 	\$99.50	\$99.50	\$99.50
6805 XASM	99.50	500.00	14. 15. 14.	\$99.50	\$99.50	\$99.50
6809 XASM	99.50	500.00		\$99.50	\$99.50	\$99.50
8748 XASM	99.50	500.00		\$99.50	\$99.50	\$99.50
8051 XASM	99.50	500.00		\$99.50	\$99.50	\$99.50
	al \$		TOOR	DER. Simp	\$ ly circle the prod	luct or
			produc	cts you want	in the price colu	imns above,
Company			producenter t	he subtotal a	at the bottom of t	that column
Company Address			producenter the and ad	he subtotal a	at the bottom of t tal order. Don't f	that column orget
Company Address City	State :	Zip	produce enter the and ad shippin Check	he subtotal a d up your to ng/handling c one:	at the bottom of t tal order. Don't f Tot	that column orget al \$
Company Address City Phone Make and model of system	State	Zip Ext	producenter til and ad shippin Check 8" S 51/4" IBM	he subtotal a ld up your to ng/handling c one: single Density ' Osborne I P.C.	at the bottom of t tal order. Don't f Tot shipping/hanc (\$6.50 per un	that column orget al \$ fling it) \$
Company Address City Phone Make and model of system C.O.D. (2500AL	State computer D pays C.O.D. ch	Zip Ext arges)	produce enter ti and ad shippin Check 8"S 51/4' IBM Cart	he subtotal a ld up your to ng/handling c one: single Density ' Osborne I P.C. tridge Tape	at the bottom of t tal order. Don't f Tot shipping/hanc (\$6.50 per un Total Orde	that column orget al \$ fling it) \$ r \$
Company Address City Phone Make and model of system	State computer D pays C.O.D. ch	Zip Ext arges)	producenter til and ad shippin Check 8" S 51/4' IBM Cari App	he subtotal a d up your to ng/handling c one: single Density ' Osborne I P.C. tridge Tape ble (Softcard)	t the bottom of t tal order. Don't f Shipping/hand (\$6.50 per un Total Orde	that column orget al \$ fling it) \$ r \$
Company Address City Phone Make and model of system C.O.D. (2500AL	State computer D pays C.O.D. ch	Zip Ext arges)	producenter til and ad shippin Check 8" S 51/4' IBM Cari App	he subtotal a ld up your to ng/handling c one: single Density ' Osborne I P.C. tridge Tape	t the bottom of t tal order. Don't f Shipping/hand (\$6.50 per un Total Orde	that column orget al \$ fling it) \$ r \$
Company Address City Phone Make and model of system C.O.D. (2500AL	State computer D pays C.O.D. ch	Zip Ext arges)	producenter til and ad shippin Check 8" S 51/4' IBM Cari App	he subtotal a d up your to ng/handling c one: single Density ' Osborne I P.C. tridge Tape ble (Softcard)	t the bottom of t tal order. Don't f Shipping/hand (\$6.50 per un Total Orde	that column orget al \$ fling it) \$ r \$
Company Address City Phone Make and model of system C.O.D. (2500AL OVISA or Master(2550 2550	State computer D pays C.O.D. ch Card #, Exp. Date	Zip Ext arges)	producenter the and ad shippin Check 8" S 51/4" IBM Carri Signatu	he subtotal a d up your to ng/handling c one: single Density ' Osborne I P.C. tridge Tape ble (Softcard) ure	At the bottom of the tal order. Don't for the shipping/hance (\$6.50 per un the tal order of	that column orget al \$ dling iit) \$ rr \$ mark of Digital Research.

256K S-100 PRINTER BUFFER



SPOOL-Z-Q 100 - \$119 (BARE BOARD WITH EPROM AND MANUALS)

Spool-Z-Q 100 is now available as a BARE BOARD WITH EPROM AND MANUALS! In addition, all of the parts needed to build a Spool-Z-Q 100 are available in partial kits. Complete kits at significant savings are also available. If you choose to "roll your own" with just the bare board option, you will find that no impossible to find parts are used.

Spool-Z-Q 100 is an S-100 board based hardware printer buffer which has an on-board computer and hardware features which allow (Centronics standard) printer. Spool-Z-Q 100 is available with 32K to 256K characters memory installed. Automatic internal space compression will allow even more storage for reports or listings containing "white space."

TECHNICAL DETAILS

SERIAL OUTPUT - RS-232 compatible. Baud rates-Switch selectable 19.2K, 9600, 4800, 2400, 1200, 600, 300, & 150 baud.

PROTOCOLS — Switch selectable XON/XOFF, ETX-/ACK, ENQ/ACK, Reverse Channel (Busy/Ready) either polarity, or parallel.

PARALLEL OUTPUT — Standard Centronics interface signals, 8 Data, Busy & Strobe.

S-100 (IEEE 696) INTERFACE - No wait states required S-100 (IEEE 696) INTERFACE — No wait states required on any system. Switch selectable I/O address can be set to ANY one of the 256 possible addresses. Extremely simple to use. Simply monitor the Busy status bit and send data to Spool-Z-Q when not busy. All protocols, etc. are taken care of already.

MEMORY TYPE AND EXPANSION - Spool-Z-Q 100 uses industry standard 4164 type 64K RAM chips. Sizes available are 32, 64, 128, 192, and 256K characters.Every Spool-ZQ 100 is fully socketed for 256K and may be expanded by just plugging in chips.

AUTOMATIC SPACE CHARACTER COMPRESSION Automatic state: Comparison of the state of

OTHER CAPABILITIES — Spool-Z-Q 100 has the same Pause-on-Formfeed, Clear Buffer, Copy, and Self-Test abilities as our stand-alone Spool-Z-Q. Signals are available on an 8 pin DIP socket to allow control of these functions via a simple external switch panel which will be available as an option.



CIRCLE 28 ON READER SERVICE CARD

74 Microsystems March 1984

#define POLLDEV
#define FLAGWAIT
#define FLAGSET 132 133 #define FLAGWAJT #define FLAGSET #define OPENQUE #define OPENQUE #define DELETEQUE #define READQUE #define CONDRDQUE #define CONDROUE #define DELAY #define DISPATCH #define DISPATCH #define SETPRI #define SETPRI #define ATTACH #define ASTCNS #define ASTCNS #define GETCONS #define GETCONS #define GETSYSDATA #define GETTODA #define GETTODA #define ATTACHST 134 135 136 137 138 139 140 141 142 142 143 144 145 146 147 148 149 150 151 152 153 154 155 156 #define ATTACHLST #define DETACHLST 158 159 #define SETLST #define CONDATLST #define CONDATLST #define MPMVERS #define GETLST 160 161 162 164

MP/M

Continued from page 71

Listing 6. Example of a batch control file

Now we are logged into my system on a Virtual Console. Lets see who else is on the system. Also NOTE the Time Stamp to the left of every line. This is because we are running as a background job. What you are reading is the log file that the batch processor created. The batch processor stamps everything so that you will know when a job executed and how long it took. who Now find out what time it is. time So far all of the commands that I have used are handled in my special $\ensuremath{\mathsf{TMP}}$. Lets take a look at PS, my status program. DS. Note: the default mode for PS was to only show processes that were associated with my console. Now I will do a PS for all processes. ps -a And now for all processes in long format. ps -al Now I will use PS to dump the Process Descriptor block of a specified process. ps -p -n spool Now I will ask PS what options it has. ps -? Lets try the Que option. ps -q Thats enough of PS for Now. Now lets take a quick look at my Basic interpreter for MP/M. basic 10 rem we will enter a short program into basic from batch. 20 detach : rem this will cause the program to run detached. 30 for x = 1 to 1000 40 next x 50 print "the answer is ";x;"." 60 end 11st list run

Poll device request */ attach console */ detach console device */ assign console to program */ send command line to cli */ call resident system procedure */ parse file name */ return console number */ return system data page address */ get process descriptor address */ detach list device */ set list device */ conditional attach list */ conditional attach list */ return MP/M version number */ return list number */

/* end of mpm.h */

TURN-KEY, MULTI-USER BUSINESS SYSTEM Running the Turbo-Dos Operating System

This system is tailored to the needs of the individual customer and as such provides that touch of freedom deisred by the business system buyer. **SYSTEM-1** is truly **"TURN-KEY"**, just unpack the equipment, connect the cables, turn it on, and you are up and running. There are numerous **SYSTEM-1**'s meeting the requirements of the small to moderate size business currently in todays market.

SYSTEM-1 can support up to fifteen users, a batch processor, and up to eight printers. Other options, such as **"SEMIDISK"**, are available to the user when the need arises. The attractive all metal enclosure will complement any office decor, as will the **ADM-11** consoles, and the **MPI 150G PRINTMATE** printers.



The system software is **"TURBO-DOS"**, using the **"TURBO-PLUS"** extension. This package is compatible with "CP/M", and **"MP/M"**, providing the user with a wealth of commercial software. **TURBO-PLUS** provides the user with several major advantages over other **"CP/M"** compatible systems, such as a **TWX** command for interconsole messages, a **MAIL** command to leave a message, special **"LOGON"** and **"LOGOFF"** commands for proper access and daily **BULLETINS**. If desired, the system will also maintain daily log entries including system access notations.

Users can be assigned their own work areas, thus one user can not affect another. All user printing is **"SPOOLED**" and will not tie up the users console. In addition, time consuming printing and other processes may be **"QUEUED**" or **"BATCHED**" to be run later.

Included is a free membership to "TUG" (Turbo Users Group) which provides a forum for TURBO-DOS users.

The complete **SYSTEM-1** will be shipped prepaid to your location ready to operate, with the exception of your application software.

ORDER #CCD-09001-00.....

STD HEIGHT 5.25" FLOPPY DISK DRIVES

CCD08207-02 MPI B51:40 trk, 1 side.......\$199:95 CCD08201-02 MPI B52:40 trk, 2 side......\$264.95 CCD08206-02 MPI B91:80 trk, 1 side......\$269.95 CCD08202-02 MPI B92:80 trk, 2 side......\$369.95

STD HEIGHT 8" FLOPPY DISK DRIVES CCD08205-02 Qume 842, 77 trk, 2 side\$579.95

HARD DISK SYBSYSTEMS, 5.25"

CCD09201-08 11 Megabyte, CP/M......\$1699.95 CCD09202-08 22 Megabyte, CP/M.....\$2199.95 CCD09203-08 44 Megabyte, CP/M.....\$3099.95

PRINTERS, RS-232 SERIAL

CCD08701-02 MPI Printmate 150G	
w/softkey, & 4k buffer	\$1199.95
CCD08703-04 Prowriter 2, 1550	\$ 739.95
CCD08705-04 Prowriter 8510	\$ 569.95
Turbo-Dos is a trademark of Software 2000 Inc.	
Turbo-Plus is a trademark of MicroServe Inc.	
CP/M and MP/M are trademarks of Digital Rese	earch Inc.



CCD08204-05 SA-465



HARD DISK SUBSYSTEMS



CRT TERMINALS, RS-232

CCD08601-02	LSI, ADM-11	\$559.95
CCD08602-09	QUME, QVT	102\$559.95

.....\$16,499.95

TELETEK IEEE-696 S-100 CARDS

CCD-08101-01	Systemaster CPU\$589.95	
CCD-08102-01	SBC-1 4mhz, 64k, Slave\$579.95	
CCD-08103-01	RAM-64k, Expand to 256k \$359.95	
CCD-08104-01	RAM-256k\$659.95	
CCD-08105-01	PSIO, Quad RD232\$219.95	
CCD-08106-01	HDTC, Disk/Tape Control\$524.95	

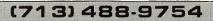
NOVATION MODEMS

CCD-08801-06 Novation	212 auto cat\$589.95
CCD-08802-06 Novation	D-cat modem\$164.95
CCD-08803-06 Novation	J-cat modem \$119.95

8" CP/M SOFTWARE

	CP/M 2.2, Teletek	
CCD-07002-06	M.S. BASCOM-80	\$249.95
	M.S. Cobol-80	
CCD-07004-06	M.S. Fortran-80	\$314.95
CCD-07005-06	M.S. MBASIC-80	\$219.95
CCD-07006-06	M.S. Multiplan	\$179.95
CCD-07007-06	Perfect Calc/Filer	\$ 349.95
CCD-07008-06	Perfect Writer/Speller	\$ 299.95
CCD-07009-06	Supercalc	\$124.95
CCD-07010-06	Supercalc II	\$195.95

CCD08601-02 LSI, ADIVI-11



Circle Reader Service number 90 for System 1 Information Circle Reader Service number 121 for Computer Component Information

COMPUTER COMPONENT DISTRIBUTION



VISA & M.C. welcome, Sorry No C.O.D. Checks take 4 weeks.

Prices subject to change.

ADD 5% shipping, plus 4% tax (Texas). Terms to rated Firms only

P.O. Box 590467 Houston, Texas 77259

echnical **lools** from

8080 DEBUG/EMULATOR/ SIMULATOR. RAID is the most advanced debugging aid available for CP/M environments, providing a level of user support surpassing even the expensive hardware/ based "ICE" (In-Circuit-Emulator) systems. Although RAID was primarily intended for use as an assembly language debugging aid, it's numerous special functions have made it a favorite with both hardware technicians and applications programmers.

RAID's vast arsenal of commands, over seventy in all, includes several tracing modes. The user may trace program execution by: (1) prime path. (2) subroutines, (3) subroutine nesting, (4) breakpoints (with pass count capability), and (5) programmable data dumps at selected locations. A subroutine histogram may be displayed at any time during processing, listing every currently nested subroutine and the location from which it was called, as well as the level of nesting! Other features include:

- Up to seven breakpoints
- · Search memory by byte, word, or string
- 8 display/entry modes
- Fully symbolic (even with standard ASM assembler)
- Block move & memory fill
- Single-step & multi-step
- Symbolic and/or numeric display/alteration of **CPU** registers
- · Loading & saving named disk files
- Interpretive mode (emulation/simulation)
- Real-time mode

 Input/output directly to I/O ports RAID comes complete with a sixty page type set & printed user's manual plus several copies of the RAID quick reference cards.

RAID* (CP/M version). \$150.00 RAID manual only...... \$ 25.00 *Add \$50.00 for ISIS version

SIS -CP/M UTILITIES. The ISIS to CP/M Utilities package gives the CP/M user fully bidirectional transfer capabilities with Intel Corporation's ISIS operating system. Two drives and a minimum CP/M system size of 16K are required. The utilities also include a program to display and to initialize the directory of an ISIS diskette. The ISIS—CP/M UTILITIES permit the transfer

of files from one system to the other, including ASCII and non-ASCII files. No attempt is made to "adapt" programs to run under the other operating system. The utilities are guaranteed to run all versions of CP/M.

..... \$250.00 ISIS-CP/M utilities. . ISIS-CP/M manual only. . . . \$ 5.00

All products unconditionally guaranteed. Special OEM and dealer pricing available.



CIRCLE 117 ON READER SERVICE CARD

		/ 10100 - 00000	 -	
	0			
~				

Continued from page 74

Now we are detached from the basic program. Lets take a quick look with PS and then with MPMSTAT. ps -1 mpmstat Now I will attach to the basic program and find out what the answer was. attach basic rem now i will exit basic bye Now we are back in TMP mode. logoff 0C> Listing 7. How the BATCH program runs User-Name : TOM CLODFELTER Password : Welcome to MP/M II V2.1 at 17:59:50 Tue 01-Mar-1983 OC>dir<cr> Directory for User 0: C: TEST CTL System Files Exist OC>time<cr> Time: 18:00:30 Tue 01-Mar-1983 OC>who<cr> ****** MP/M II V2.1 Login Summary ***** Console [0] is logged in as [OPERATOR] Console [1] is logged in as [TOM CLODFELTER] OC>batch -d1 test.ct1 test.log<cr> MP/M II (+) Background Batch Processer V1.0 batch: Detaching..... OC>who<cr> ****** MP/M II V2.1 Login Summary ****** Console [0] is logged in as [OPERATOR] Console [1] is logged in as [TOM CLODFELTER] Console [4] is logged in as [DEMO] 0C>mpmstat<cr> ***** MP/M II V2.0 Status Display ***** Top of memory = FFFFH Number of consoles = 06 Debugger breakpoint restart # = 06 Stack is swapped on BDOS calls Memory is bank switched BDOS disk file management is bank switched Z80 complementary registers managed by dispatcher Ready Process(es): MPMSTAT [1] BATCH [1] Idle Process(es) DOing: [Sched] Sched [0] SPOOLQ | Spool [0] [CliQ] cli [ATTACH | ATTACH [Vc5in] Tmp5 [5] Process(es) NOing: [Vc4out] Delayed Process(es): Polling Process(es): Tmp0 [0] Tmp2 [2] Tmp3 Process(es) Flag Waiting: 01 - Tick 02 - Clock Flag(s) Set: [3] Flag(s) Set: 03 Queue(s): MPMSTAT Sched MXVc5 STOPSPLR SPOOLQ Vc5out Vc5in ATTACH Vc4out CliQ MXVc4 MXList Vc4in MXDisk MAVES MXProc Process(es) Attached to Consoles: [0] - Tmp0 [1] - MPMSTAT [2] - Tmp2 [3] - Tmp3 [4] - PS <---- BATCH is ru [5] - Tmp5 ----- BATCH is ru <---- BATCH is running PS on console #4 Process(es) Waiting for Consoles: [1] - Tmp1 [1] [4] - Tmp4 [4] <--- The TMP is waiting for PS to finish on #4 Process(es) Attached to Printers: [0] - Unattached [1] - Unattached

Process(es) Waiting for Printers: Memory Allocation: Base = 5E00H Size = A200H Base = 0000H Size = C000H Base = 0000H Size = C000H Base = 0000H Size = 5D00H Base = 0000H Size = 4000H Allocated to MP/M-80 [0] * Free * * Free * Allocated to PS [4] Bank = 00H Bank = 01H Bank = 02H Bank = 00H[4] Bank = 03H Allocated to BATCH OC>time<cr> Time: 18:02:24 Tue 01-Mar-1983 0C>ps<cr> TIME CMD PS BATCH TTY ttyl ttyl ttyl ttyl 164615 164701 00 <--- BATCH still running 177000 165704 Tmpl 0C> 0C>time<cr> Time: 18:03:10 Tue 01-Mar-1983 0C>ps<cr> TIME CMD O PS O Tmp O cli 164615 ttyl ttyl ttyl Tmp1 cli <--- BATCH is gone now 165704 OC> OC>who<cr> <---- Check to see that BATCH logged off ****** MP/M II V2.1 Login Summary ****** Console [0] is logged in as [OPERATOR] Console [1] is logged in as [TOM CLODFELTER] <--- DEMO is off 0C> 0C>dir<cr> Directory for User 0: C: TEST CTL TEST System Files Exist 0C> .LOG <--- The log file is now ready Listing 8. Output of the batch operation 18:01:01 \$JOB TEST.LOG 18:01:02 MP/M II V2.1 18:01:02 Copyright (C) 1981, Digital Research 18:01:02 18:01:02 Password : DEMO 18:01:02 Welcome to MP/M II V2.1 at 18:01:02 18:01:02 Welcome to MP/M II V2.1 at 18:01:02 User-Name : DEMO Password : Welcome to MP/M II V2.1 at 18:01:02 Tue 01-Mar-1983 18:01:02 User-Name : DEMO
18:01:02 Password :
18:01:02 Welcome to MP/M II V2.1 at 18:01:02 Tue 01-Mar-1983
18:01:03 4C;
18:01:04 4C;
18:01:05 4C;
18:01:06 4C;
18:01:06 4C;
18:01:06 4C;
18:01:06 4C;
18:01:06 4C;
18:01:06 4C;
18:01:07 Console [0] is logged in as [OPERATOR]
18:01:07 Console [1] is logged in as [OPERATOR]
18:01:07 Console [1] is logged in as [OPERATOR]
18:01:07 Console [1] is logged in as [OPERATOR]
18:01:07 Console [1] is logged in as [DEMO]
18:01:08 4C;
18:01:14 4C;
18:01:12 4C;
18:01:14 4C;
18:01:14 4C;
18:01:14 4C;
18:01:13 165704 tty4 0 PS
18:01:13 165704 tty4 0 C1H
18:01:13 165704 tty4 0 C1H
18:01:13 165704 tty4 0 PS
18:01:14 4C;
18:01:14 PID 164615 164701 177100 177000 176700 Tmp1 Tmp2 18:01:20

Echnica ools fro PART2 FLOATING POINT PROCESSOR PPP is a floating point processor for machines capable of executing the 8080 instruction set, and was written in assembly language. FPP features a twelve digit martissa with exponents ranging from -127 to + 127. FPP uses BCD arithmetic so that there are no conver-sion errors and conversion time is close to zero. Seven subroutines are included which provide the basic functions of addition, subtraction, multiplication, division, conversion to/from ASCII string (with scientific notation), and number movement. The package is available in object code form (as an REL file) compatible with the Microsoft format, or in source code form. The program is supplied on an 8" single density CP/M or ISIS format diskette with manual. **FPP** relocatable object code module. \$250.00 **FPP** source code (limited usage license).....\$500.00 FPP manual only. \$ 5.00 TRIG-PAC A set of assembly anguage subroutines for use in conjunction with the FPP software (above) that provide most of the commonly used trigometric functions plus logrithms, exponentiation, binary to decimal conversion, truncation, square roots and polynomial evaluation. Special user definable precision allows the user to control the speed vs. accuracy trade-off and allows full precision (12 digits) computation of all functions. TRIG-PAC relocatable object module (.REL file). \$250.00 TRIG-PAC source code (limited usage license only). \$500.00 . \$250.00 TRIG-PAC documentation only...\$ 5.00 RECOVER RECOVER RECOVER permits re-covery of accidentally "ERAsed" CP/M files. RECOVER will also display a list of all "deleted" files in the direc-tory. RECOVER checks the directory or possibleduplications and conflicts of allocation before restoring the deleted file. RECOVER works with any version CP/M and supports file RECOVERY even on hard disk systems running under CP/M 2.n. RECOVER is supplied on an 8" diskette as a machine language .COM file complete with manual. RECOVER. \$75.00 ATA-LOCK Pro-vides password protection of data files on any CP/M system. word protection of data files on any GP/IVI system. Files may be encoded using a password and are effectively rendered unusable unless the password is known. The password may be any alpha-meric string of from 1 to 80 characters. Works with pro-gram or data files to provide a high degree of security. **DATA-LOCK**. **\$95.00** All products unconditionally guaranteed. Special OEM and dealer pricing available. SOUTHERN COMPUTER SYSTEMS, Inc. 2304 12th Ave. North/Birmingham, AL 35234 205/933-1659 CIRCLE 118 ON READER SERVICE CARD

PROGRAMMER'S GUIDE TO Edited by Sol Libes

MP/M II

.01

Continued from page 77

4C>basic

Here's an important collection of CP/M insights that you'll never find in any CP/M manual. CP/M is the most popular microcomputer DOS in use today, and this widespread use has generated many innovative techniques and enhancements of CP/M. Programmer's Guide to CP/M tells you what these enhancements are and how to put them to use, how to get around apparent limitations of a CP/M system and why CP/M is far more versatile than you might have imagined. Every article in Programmer's Guide to CP/M originally appeared in MICROSYSTEMS between January 1980 and February 1982. Except for this collection, these articles are now unavailable! Programmer's Guide to CP/M gives you an in-depth look at CP/M from the viewpoint of the programmer-the individual who creates the software that interfaces directly with CP/M, or who is installing CP/M on systems for which configurations do not already exist.

Contents include "An Introduction to CP/M," "The CP/M Connection," "CP/M Software Reviews," "CP/M Utilities & Enhancement," "CP/M 86" and "CP/M Software Directories." \$12.95.



176600 176500 176400 146002 145402 145402 166630 166740 166740 165704 167050 iC> : tty3 tty4 tty5 tty1 Tmp3 0000 18:01:21 18:01:21 18:01:21 Tmp5 MPMSTAT 18:01:22 18:01:22 18:01:22 18:01:22 18:01:23 18:01:23 18:01:23 18:01:23 18:01:25 18:01:26 18:01:26 18:01:26 console console Sched Spool 00 console 00 Tick Clock console tty4 0 cli 0 ATTACH console 18:01:26 F S UID PID PPID CPU PRF NICE ADDR SZ WCHAN TTY CMD 164615 164701 177100 18:01:27 R 40002345 144 14 135 100 242 242 242 242 093 164615 00 tty4 tty1 console tty1 00 310 334 24 00000 PS BATCH 18:01:27 18:01:28 SP 0 57000 57000 57000 57000 57000 57000 57000 57000 140000 140000 140000 164701 177100 24 0 306 Tmp0 Tmp1 177000 18:01:29 18:01:30 3 P 3 P 3 P 10 W 177100 177000 176700 176600 176500 176500 146002 145402 145002 145002 166300 166740 306 306 tty2 tty3 Tmp2 Tmp3 24424424 000000 :01:31 176600 176500 0 tty3 Tmp3 0 tty4 Tmp4 0 tty5 Tmp5 0 tty1 MPMSTAT 0 console Sched 0 console Speel 00 306 306 18:01:32 18:01:33 18:01:34 18:01:35 000033 176400 146002 242 242 242 242 77 77 77 77 1 276 145402 145002 1144

 18:01:34
 1
 0
 4
 145402
 146002
 0
 144
 24
 57000
 242
 0
 console

 18:01:35
 1
 0
 14
 145002
 145402
 0
 0
 11
 24
 57000
 242
 0
 console

 18:01:36
 4
 W
 0
 166630
 145002
 0
 12
 24
 140000
 77
 0
 console

 18:01:37
 4
 W
 0
 166740
 0
 310
 24
 140000
 77
 0
 console

 18:01:37
 1
 Q
 4
 165704
 166740
 0
 212
 24
 140000
 77
 0
 console

 18:01:39
 4C0;
 a
 a specified process.
 18:01:42
 4C0;
 18:01:42
 14:000 242424 311 12 console Spool console Tick console Clock tty4 cli 00 console ATTACH Console tEV Printer 1p0 Memory Seg ... 00H 0000 Dparam 0000H 0000000 Process Thread . ed98H 1666300 DMA Address ... 0421H 0020410 Default Disk ... B: User number ... 14 DCNT 77b6H 0736660 SEARCHL 3aH 00720 SEARCHA 1ea8H 0172500 PDEXTENT 3200H 0310000 Saved Register Values for : Spool IY (0730H) HL (1ea4H) DE (a83aH) BC (feleH)AF IX (cfcdH) HL (ca44H) DE (ca36H) BC (6a70H)AF SCRATCH 0001H 18:01:46 18:01:47 18:01:47 18:01:47 18:01:48 18:01:48 18:01:48 18:01:48 18:01:48 18:01:49 18:01:49 18:01:50 18:01:51 18:01:53 18:01:53 18:01:55 18:01: (c213H) (004cF) 4C>; 4C>; Now I will ask PS what options it has. 4C>: 4C>ps -? ps -hablpq? {-n} {pname} -h show system data page header. -a show all processes. -b short (brief) display [default]. -l long display format. -p show process descriptor block. -n show processes matching {pname}. -g shows que list and statistics. -? print this message. usage: ps -h 4C>; 4C>; Lets try the Que option. 4C>; 4C>ps -q Type Cnt/lnk Circular Oue O Linked Oue cb4eH Circular Oue O Linked Oue ca4eH Linked Oue ec42H Linked Oue ec42H Linked Oue ee90H Circular Oue 1 Circular Oue 1 Circular Oue 55 Oname MPMSTAT Sched STOPSPLR SPOOLQ C110 ATTACH Len DOPH ccO2H Max Lазвн сракн NOPH OOOOH cc02H cb02H 0000H ca02H ebc4H ee28H 0000H 0000H 69 0000H 0000H 0000H 0000H cb36H caceH caceH ca36H 0 62 129 10 02 :00 2 ca36H ec2aH ee78H f050H ec2aH ee78H f050H f034H :02:01 :02:02 :02:02 :02:03 0000H 0000H 0000H 0000H 0000H ATTÀCH MXList MXDisk MXVc5 f034H c4adH c4adH c440H 02 :02:03 c440H c422H c422H c379H c379H c391H c391H c35bH c35bH e76eH e76eH 0000H 18:02:04 18:02:05 18:02:05 18:02:05 18:02:06 18:02:07 18:02:07 18:02:08 Vc5out Vc5in MXVc4 Vc4out Vc4in MXProc 0000H 0000H Circular Que fd00H 0000H Circular Que 0000H 0000H Circular Que 0000H 0000H Circular Que 0000H 0000H Circular Que 0000H 0000H Circular Que 80 55 21 80 80 10 1 402; 18:02:08 18:02:09 Thats enough of PS for Now. Now lets take a quick look at my Basic interpreter for MP/M.

78 Microsystems March 1984

```
3:02:12 MP/M II RealTime BASIC V1.5 Cons[4] User[4] Drive C: 23101 free.
     18:02:12
   18:02:12
18:02:12
18:02:12
18:02:13
18:02:13
                                                       Ready
                                                     10 rem we will enter a short program into basic from batch.
20 detach : rem this will cause the program to run detached.
30 for x = 1 to 1000
40 next x
50 print "the answer is ";x;"."
60 end
    18:02:14
    18:02:14
18:02:14
18:02:14
18:02:14
                                                      list
  18:02:14 11st
18:02:14 10 REM
18:02:15 20 DET/
18:02:15 30 FOR
18:02:15 40 NEX
18:02:15 50 PRIN
18:02:15 60 END
18:02:16 Ready
18:02:16 run
18:02:16
                                                    11 st

10 REM we will enter a short program into basic from batch.

20 DETACH: REM this will cause the program to run detached.

30 FOR X = 1 TO 1000

40 NEXT X

50 PRINT "the answer is ";X;"."
10:02:10 Ready
18:02:16 Ready
18:02:16 Ready
18:02:16 AC>;
18:02:16 4C>;
18:02:16 4C>;
18:02:16 4C>;
18:02:16 4C>;
18:02:19 4C>;
18:02:19 4C>;
18:02:19 4C>;
18:02:19 F S UID PID PPID CPU PRI NICE ADDR SZ WCHAN TTY
18:02:20 0 R 4 164615 0 0 310 24 0 135 0 tty4
18:02:21 10 W 4 164445 164615 0 310 24 0 300 0 tty4
18:02:22 10 W 4 164645 164615 0 310 24 0 300 0 tty4
18:02:23 1 0 4 165704 166740 0 310 24 140000 77 0 tty4
18:02:23 4C>;
18:02:23 4C>;
18:02:23 4C>;
18:02:23 4C>;
18:02:23 ****** MP/M II V2.0 Status Display ******
18:02:24 Number of consoles = 06
18:02:24 Debugger breakpoint restart # = 06
18:02:25 Memory is bank switched
18:02:26 Memory is bank switched
18:02:26 Memory is 
                                                                                                                                                                                                                                                                                                                                                                                                                CMD
PS
                                                                                                                                                                                                                                                                                                                                                                tty4
tty4
tty4
                                                                                                                                                                                                                                                                                                                                                                                                                BASIC
Tmp4
cli
                                                     Ready Process(es):
MPMSTAT [4] BATCH
Process(es) DQing:
[Sched] Sched
[SPOOLQ] Spool
[CliQ] cli
    18:02:26
18:02:26
18:02:26
18:02:26
18:02:27
18:02:27
18:02:27
18:02:27
                                                                                                                                                                    [0]
                                                    [CliQ ] cli
[ATTACH ] ATTACH
[Vc5in ] Tmp5 [5]
Process(es) NQing:
Delayed Process(es):
Polling Process(es):
Tmp1 [1] Tmp0 [0] Tmp2
Process(es) Flag Waiting:
01 - Tick
02 - Clock
Flag(s) Set:
    18:02:27
18:02:27
18:02:27
18:02:27
18:02:28
18:02:28
                                                                                                                                                                                                                                                [2] Tmp3
                                                                                                                                                                                                                                                                                                                   [3]
     18:02:28
18:02:28
                                                      Flag(s) Set:
     18:02:28
18:02:28
                                                       Queue(s):
     18:02:29
18:02:29
                                                                MPMSTAT
MXDisk
                                                                                                              Sched
MXVc5
                                                                                                                                                                   STOPSPLR SPOOLQ
Vc5out Vc5in
                                                                                                                                                                                                                                                                      CliQ
MXVc4
                                                                                                                                                                                                                                                                                                                        ATTACH
Vc4out
                                                                                                                                                                                                                                                                                                                                                                        MXList
 18:02:29 MKD1sk MKVc5 Vc5out Vc5in MXVc

18:02:29 MKProc

18:02:29 MKProc

18:02:29 Process(es) Attached to Consoles:

18:02:30 [0] - Tmp0

18:02:30 [1] - Tmp1

18:02:30 [2] - Tmp2

18:02:30 [3] - Tmp3

18:02:30 [5] - Tmp5

18:02:30 [5] - Tmp5

18:02:30 Process(es) Waiting for Consoles:

18:02:31 [4] - Tmp4 [4] BASIC [4]

18:02:31 [4] - Tmp4 [4] BASIC [4]

18:02:31 [1] - Unattached

18:02:31 [1] - Unattached

18:02:31 [1] - Unattached

18:02:32 Memory Allocation:

18:02:32 Base = 5E00H Size = A200H Bank = 00H

18:02:33 Base = 0000H Size = C000H Bank = 02H

18:02:35 Base = 0000H Size = 4000H Bank = 03H

18:02:35 Base = 0000H Size = 4000H Bank = 03H

18:02:36 4C;
                                                                                                                                                                                                                                                                                                                                                                          Vc4in
                                                                                                                                                                                                                                                                                       Allocated to MP/M-80
Allocated to BASIC
* Free *
* Free *
                                                                                                                                                                                                                                                                                        Allocated to BATCH [1]
                                                    Base = 0000H Size = 4000H Bank = 03H Allocated to BATCH
4C>; Vow I will attach to the basic program and find out what
4C>; the answer was.
4C>;the answer was.
    18:02:36
18:02:36
 18:02:36 4C;

18:02:38 4C;

18:02:38 4C;

18:02:38 4Ca

18:02:38 Atta

18:02:38 Atta

18:02:39 Read

18:02:39 press

18:02:39 bye

18:02:39 bye

18:02:39 bye
                                                     Attach:BASIC
the answer is 1001
Ready
                                                     rem now i will exit basic
Ready
   18:02:39
18:02:39
18:02:39
18:02:40
18:02:40
                                                      40
                                                    4C);
4C); Now we are back in TMP mode.
4C);
4C)logoff
    18:02:40 DEMO
18:02:40 SEOJ
                                                                                        logged off console [4] at 18:02:40 Tue 01-Mar-1983
```



4th is a compact, interactive software package which provides its user with a total software development environment. When used on a 48K CP/M operating system, this new, unique tool has the following features:

COMMAND LINE INTERPRETER

□ Direct execution calculator mode □ Online module assembly/ compilation □ Interactive module execution & debug □ Nested CP/M named source file loading □ CCP/utility functions (DIR, PIP, etc.)

LANGUAGE Fast compilation & execution Compact, modular structured code & data Topdown design with bottom-up coding Extensible: create new code & data types 16 & 32 bit integers, variable strings IEEE single precision floating point Sin, Cos, Tan, Arc, Log, Exp functions

ASSEMBLER □ Fully structured with 8080 mnemonics plus Z80 extensions □ Assembler code allowed within a high-level 4th module □ Easy interfacing to special hardware

LINE EDITOR Direct, fast source editing from 4th CP/M named source modules (no screens)

TRACER/DEBUGGER □ Run-time stack display & execution trace □ Decompiles/disassembles all 4th code □ Interactive "patching" of compiled code

CROSS COMPILER Generates compact CP/M COM files Allows generation of ROMable code

PACKAGE: 190 page manual & 8" SS/SD disk

PRICE: \$89.95 + \$5.00 handling **TERMS:** COD, check or money

order; License required



CIRCLE 82 ON READER SERVICE CARD

Julian Date Conversion Functions

Convert to and from Julian format under CP/M Plus, MP/M II and TurboDOS



by Ron Fowler

n the November 1983 Microsystems, reader Arthur Zatarain bemoaned the difficulty in making use of the time and date formats provided by Digital Research's MP/M and Software 2000's
 TurboDOS in applications

software. Mr. Zatarain's letter suggests that the awkward, modified Julian date provided by both systems may be responsible for the absence of time and date support in languages and programs that run under both of these operating systems, and concludes with a request for source code illustrating conversion techniques between the "tight" operating system formats and the more readable (at least by human beings) character-string formats.

Mr. Zatarain is right; there is indeed very little software around, public domain *or* commercial, that makes use of these functions. If this lack is indeed due to the difficulty in format conversions, perhaps the routines presented in this article will be of some use to systems and applications programmers who would like to exploit the time and date functions that these operating systems provide.

Format of the time/date specification

There have been variations in the function number as well as the data structure and parameter passing conventions among the different releases of both operating systems. For example, MP/M release 1 used a single system call (number 155), and the time and date returned by the system included seconds. This system call was retained in MP/M release 2, but a new system call (number 105) was added, whose only difference was that the "seconds" field was omitted. This same system call was finally added to the single-user CP/M with the release of CPM Plus. In all three releases, a pointer is passed (in DE) to a data structure in memory ordered as follows:

```
2-byte Julian date field

1-byte hours field

1-byte minutes field

1-byte seconds field (ignored
```

in system call #105)

The 2-byte Julian date field is defined as the number of days elapsed since 1 January, 1978; hours, minutes and seconds are specified as binary-coded decimal (BCD) values.

Meanwhile, early releases of TurboDOS were totally incompatible: a different function call was used (number 84), the values for hours, minutes The Professional's Editor for Program Development, Word Processing, Source Code Translations

EXPECT A LOT from VEDIT

Newest Features:

- Horizontal Scrolling
- Single Key and Conditional Search and Replace with Pattern Matching
- Easier to Use than Ever

Widely acclaimed as an editor, VEDIT has evolved to be much more. VEDIT is not only a versatile full screen editor, its command mode has become a powerful text-oriented programming language based on TECO. For the first time you'll be able to perform complex text

manipulations that are impossible for any word processor. Just a few examples of VEDIT'S command macro power are:

 Hundreds of tedious search/replace operations, once performed by hand, can now be made automatically on dozens of files without your intervention.

• VEDIT macros are indispensible with source code translations. (Example ZILOG to/from INTEL translator macros are included). A complete line of translators will be available soon.

• An on-line tutorial and mail merge program, completely written with VEDIT macros, (source included) is available as an inexpensive option --imagine what you can write for your own applications.

Word processing is a snap with paragraph formatting, word wrap, print functions, and VEDIT's unmatched 'cut and paste' capability.

VEDIT cuts programming time in half - with multiple file handling and special features for Pascal, PL/1, 'C', Assembler and other languages.

VEDIT is completely customizable -- you configure your own keyboard layout. Use any function or cursor key you wish. Plus our total commitment to hardware support ensures that VEDIT will be perfectly matched to any microcomputer you are ever likely to own.

Reviewers' Comments

'The performance of this product is nothing short of outstanding!'

'VEDIT is a 'virtual' text editor. The amount of memory in your computer does not limit the size of the file you can edit.'

Tim Daneliuk, InfoWorld - May '83

'At present there are three major entrants into the screen editor category for the PC...VEDIT is the front-runner for the definitive quality screen editor.'

Todd Katz, PC Magazine - October, '83



True Full Screen Editing Edit Files One Disk in Length Automatic Disk Buffering Compact (Only 16K) and Fast Display of Line and Column Set/Goto Text Markers 'Undo' Key to Restore Line Automatic Indent/Undent Adjustable Tab Positions Repeat Function Key

Text Move and Copy 10 Scratchpad Buffers Load/Save Buffers on Disk Powerful Command Macros Directory Display Edit Additional (small) Files Simultaneously Insert Another Disk File Unlimited File Handling Recovery from 'Full Disk

'VEDIT's 'visual' mode, where you will spend most of your time, has a multiplicity of valuable one-or-two-keystroke commands which make it very easy to enter and modify text.' Frederick Zimmerman, Sextant - Fall, '83

'VEDIT's by all odds the most flexible programming editor I've ever seen.' 'One of its best features is multiple buffers; that is, you can store chunks of programs in various places and pull them out into your main file when needed.'

Jerry Pournelle, Byte - September, '83

Change Disks While Editing Word Wrap, Format Paragraph Simple Printing 150 Page Indexed Manual Startup Command File Menu Driven Installation Program CRT Function Keys Support Newest CRT terminals Flexible Memory Map Support Customizable Keyboard Layout

VEDIT is available for virtually every 8080, Z80 or 8086 microcomputer made. To order please specify your computer, operating system and disk format.

VEDIT - Disk and Manual



8080, Z80 or IBM PC .\$150 CP/M-86 or MSDOS .\$195 Manual only \$18 On-Line Tutorial . . . \$15 Mail Merge \$15



CP/M is a registered trademark of Digital Research Inc. MSDOS is a trademark of Microsoft. IBM is a trademark of International Business Machines. Quotes from InfWorld review Copyright 1983 by Popular Computing, Inc. a subsidiary of CW communications, Inc., Pramingham, MA: Reprinted Form InfWorld. Quotes from Dys review Copyright 1983 by Statant Publishing Co. Quotes from PC Magazine review Copyright 1983 by PC Magazine.

CIRCLE 26 ON READER SERVICE CARD

CompuView PRODUCTS, INC.

1955 Pauline Blvd., Suite 200 Ann Arbor, Michigan 48103 (313) 996-1299 Telex - 701821 Orders: P.O. Box 1349, Ann Arbor, Michigan 48106

JULIAN DATES

Continued from page 80

and seconds were binary rather than BCD, and the Julian date was based on 1 January 1948. Finally, the parameters were all returned in the registers, rather than in a date block held in memory.

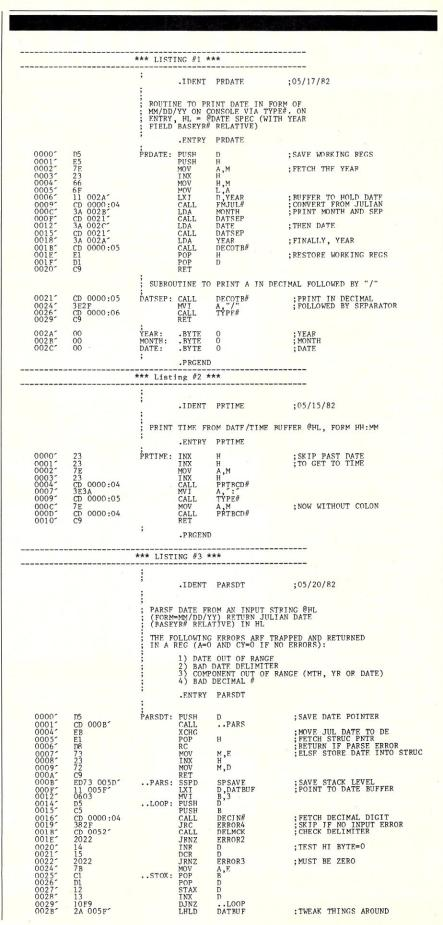
TurboDOS release 1.2 attempted to gain some MP/M compatibility. Among the changes was the addition of a fully MP/M-compatible get date/time call: number 105. No support was provided for MP/M's call 155 (the one that supports the "seconds" field); however, but the system did keep its MP/M-incompatible function 84 in order to retain support for the software developed for early TurboDOS releases.

Finally, TurboDOS release 1.3 effects a "split" of system calls: those which are MP/M-compatible are called in the usual way (via the jump instruction at location 5), while TurboDOS-only system calls are available by calling location 50 (hex) with a new set of function codes. Luckily, the MP/M-compatible function #105 is still available via a call to location 5; this is the only system call that is available through both operating systems (and CP/M Plus) with identical calling procedures (excluding the early TurboDOS releases, of course), and will be the one employed here.


Some notes about the listings

All of the example listings presented here are written for the old TDL/XITAN assembler. This assembler still lives (although TDL and XITAN are long gone), and is now called the CDL (Computer Design Labs) assembler. This assembler is fully Z80-compatible, but uses a mnemonic set that bears much more resemblance to Intel mnemonics than to the Zilog Z80 set. Most of the mnemonics will be fairly self-explanatory to anyone familiar with the Intel set, and the Z80 instructions that add addressing modes to existing 8080 instructions have a construction similar to the Intel convention. For example, store-BC-direct is SBCD; this is similar to the Intel SHLD. Instructions such as NEG and LDAR, which have no 8080 analogy, are taken directly from the Zilog set.

Each of the subroutines resides as an object module in my relocatable system library. When I need to use one in a program, I simply declare it "external," and call it freely. When I link the program, my linkage editor searches the system library and includes those subroutines referenced in my main program, freeing me from the tedium of rewriting a subroutine each time I use it in a program. Hence, you'll see some ex-



What Makes The OSM Personal Computer Different Than Any Other IBM-Compatible PC?



Completely IBM-Compatible

The OSM-PC[™] is completely IBM[™]-Compatible. Software and hardware. That means you can choose from thousands of different programs and hardware options to meet your specific requirements.

A Variety of Configurations

The OSM-PC comes in three configurations tailored to fit your individual needs. The dual 320KB floppy system. The 10 or 20 Megabyte hard disk-based system, if you need more power for your business applications. And a unique hard disk-based system with tape backup *all* in the same unit.

Networking

With OSM's[™] ZeusNet[™] controller, you can link up to 16 IBM-Compatible personal computers together. Start with one, and as need arises, link additional units together for file sharing, electronic mail, and many other communications features found only in traditional Local Area Networks (LANs). ZeusNet allows your computing power to grow as you do... at a cost that will surprise you.

Service and Support

OSM has been manufacturing business computer systems for years, so you can depend on us for quality, service and support. For more information, call your nearest OSM Dealer. Or call OSM at 1-800/538-5120, (In California call 415/961-8680), and we'll send you more reasons why the OSM-PC is different from other IBM-Compatible Personal Computers.

OSM, OSM-PC and ZeusNet are trademarks of OSM Computer Corporation. IBM is a registered trademark of International Business Machines.

CIRCLE 254 ON READER SERVICE CARD

See us at Booth 127.



OSM Computer Corporation 665 Clyde Avenue Mtn. View, CA 94043 USA Telephone (415) 961-8680 TWX 910 379 5003

Self-dFENSE for EDP managers.

The micro invasion has begun. And, chances are, you've now got a lot of different people in a lot of different departments using a lot of different micros.

Now there's a way for you to control and maximize the benefits of all the different micros in your domain.

Fight back with dBASE II.®

dBASE II is the relational database management system from Ashton-Tate that enables you to manage your microbased corporate data resources with the high level of consistency and sophistication you've enjoyed with mainframe and minicomputer systems.

Armed with dBASE II and the dBASE II RunTime[™] program development module, you can write programs which will enable micro users in each department to "do their own thing" while creating complete database consistency throughout the company.

dBASE II is a powerful, flexible way for you to effectively manage the micro proliferation.



Help is here.

If you'd like to know more about how dBASE II and RunTime can help you win the micro management battle, contact Ashton-Tate today. 10150 West Jefferson Boulevard, Culver City, CA 90230. (800) 437-4329, ext. 217 . In Colorado (303) 799-4900. In the U.K. (0908) 568866.



dBASE II is a registered trademark and RunTime is a trademark of Ashton-Tate. Suggested retail price for dBASE II is \$700. © Ashton-Tate 1984

CIRCLE 32 ON READER SERVICE CARD

JULIAN DATES

Continued from page 82 ternal references in the listings—these are denoted by a pound sign at the end of the name of the reference.

These externals are defined within their own modules as globals (also called "public") using the .ENTRY pseudo-op.

For example, the program line

CALL DECOUT#

implies that the routine DECOUT resides outside of the current module. In its own module, DECOUT might begin like this:

.ENTRY DECOUT DECOUT: PUSH H

The .IDENT statement at the beginning of each module gives the module a name. Some linkers use this module name to build module-load maps to

TurboDOS 1.3 allows both MP/M and TurboDOS system calls.

assist the programmer in locating his code sections during debugging.

The TDL/XITAN series of assemblers allows more than one source module to be contained within a file. All modules except the last must end with a .PRGEND instead of the normal .END. This alerts the assembler that a logical assembly is complete, but more modules should be expected. Since my library takes advantage of this and is structured as a single file, only the last module (Listing 10) will be terminated by the .END pseudo-op; all others use .PRGEND.

A global used in several modules is defined in the module MTBL (Listing 7). This global is called BASEYR, and it contains the value 78 (for the year 1978, which is the Base Year of MP/M's Julian date numbering system). This was defined as an external to most modules in an attempt to allow them to be used with early releases of TurboDOS, which (as mentioned previously) use a base year of 1948.

002E 0031 0034 0037 003A	3A 0061 ⁻ 32 005F ⁻ 22 0060 ⁻ 21 005F ⁻ CD 0000:05		LDA STA SHLD LXJ CALL	DATBUF+2 DATBUF DATBUF+1 H,DATBUF TOJUL#		;(TO FIT DATE ROUTINES)
003D ⁻ 003E ⁻ 0040 ⁻	DO 3E01 180A	ERROR1:	RNC MVI JMPR	A,1 ERROR		RETURN IF GOOD DATE RETURN ERROR #1
0042	3E02 1806	ERROR2:	MVI JMPR	A,2 ERROR		;RETURN ERROR #2
0046	3E03 1802	ERROR3: ERROR4:	MVI JMPR MVI	A,3 ERROR		;RETURN ERROR #3 ;RETURN ERROR #4
004A 004C 004D 0051	3E04 37 ED7B 005D C9	ERROR:	STC LSPD RET	A,4 SPSAVE		FLAG THE ERROR RESTORE STACK LEVEL
0052	FE2F	; DELMCK:	CPI	-1-		
0054 0055 0057	C8 FE20 C8		RZ CPI RZ	• •		
0058	78 3D		MOV DCR	A,B A		TEST FOR 3RD PASS (ONLY TIME ZERO TERM ALLOWED)
0059 005A 005B 005C	CO B7 C9		RNZ ORA RET	A		;3RD PASS, TEST FOR ZERO
005D1 005F1	0000	; SPSAVE: DATBUF:	.WORD	0,0,0		
		;	.PRGEND			
		*** LIST	ING #4 *	**		
		;	.IDENT	PARSTM		;05/17/82
		PARSE	TIME FR	OM INPUT	STRING	HL TO TIME/DATE
		; BUFFE	.ENTRY	Y= ERROR PARSTM		
0000	13	; PARSTM:	INX	D D		SKIP OVER YEAR
0001 0002 0003	13 D5 CD 0012		INX PUSH CALL	D PARS		SAVE IT PARSE TIME
0006	D1 D8		POP RC	D		DESTINATION NO XFER IF ERROR
0008 ⁻ 0008 ⁻	21 006B 01 0003		LXI LXI LDIR	H,BUFR B,3		; FETCH SOURCE ; MOVE VALID TIME IN
000E 0010 0011	EDBO B7 C9		ORA RET	А		INSURE CY CLEAR
00125	11 006B ⁻ 0624	PARS:	LXI	D,BUFR B,24H		TEMPORARY HOLD PASS LIMIT FOR HOURS
0015 0017 0017	CD 0044		CALL RC	BCD		GET BCD NUMBER
001B	12 13		STAX JNX CALL	D D DEL1		STORE IT POINT TO NEXT CHECK DELIMITER
001D 0020 0021	CD 0059 D8 0660		RC MV I	в,60н		PORS OUT IF BAD DELIMITER PASS LIMIT FOR MINUTES GET BCD NUMBER
0023 0026 0027 0028	CD 0044 D8 12		CALL RC STAX	BCD		• PASS ERROR BALK
0028-	13 CD 0059 ⁻		INX CALL	D DEL1		STORE IT POINT TO NEXT TEST DELIMITER
0029 0020 002E 002F 002F	3006 B7 37		JRNC ORA STC	3RD		SKIP IF OK EARLY DONE (HH:MM ONLY)
0031	CO 12		RNZ STAX	D		ERROR IF NOT STORE SECONDS=0 TURN OFF CARRY
0032 0033 0034	3F C9 0660	3RD:	CMC RET MV I	в,60н		; PASS LIMIT FOR SECONDS
0036	CD 0044 D8 12		CALL RC STAX	D. BCD		;GET BCD NUMBER ;RETURN BAD # ERROR
003A 003B 003E 003F	CD 0059' D0 B7		CALL RNC ORA	DFL1		TEST DELIMITER RETURN IF GOOD ALLOW NULL TERMINATOR AT END
00401 00411 00421	37 C0 3F		STC RNZ CMC			RETURN ERROR IF NOT NULL IT'S NULL, CY=0
0043	C9	;	RET			,
0044 0045 0046	D5 C5 CD 0000:04	BCD:	PUSH PUSH CALL	D B BCDIN#		;GET BCD VALUE
0049	32 006A		STA POP JPC	DELIM		;SAVF DELIMITER ;IF ERROR
004F 0050	C1 3808 7 A B7		MOV	BACK A,D A		JNSURE <100
0051	2003		STC	BACK		
0054 0055 0056	7 B B8 3 F		MOV CMP CMC	A,E B		TEST AGAINST PASSED LIMIT
0056 0057 0058	D1 C9	· BACK:	POP RET	D		
		:			(CY=1	IF INVALID)
00591 00501 005E1	3A 006A FE3A 37	DEL1:	LDA CPI STC	DELIM		
005F	C8 FE20 37		STC RZ CPI			
0062 ⁻ 0063 ⁻ 0064 ⁻	37 C8 FE2F		STC RZ CPI	-1-		
0066	37 C8 3F		STC RZ			
0068- 0069-	3F C9		CMC RET			

JULIAN DATES

Continued from page 85

Note that the ordering of the modules does not correspond to the order in which they are presented in the text. Since they are part of a relocatable library, I've ordered them such that all external references are forward, allowing the library to be linked in a single pass of the linkage editor.

Printing the date

Listings 1 and 2 are routines for printing the date and time, respectively, from a date/time structure pointed to by HL. This structure is identical to that returned by MP/M function #105. Thus, a typical calling sequence look like this:

LXI	D, DBLOCK	;pass pointer to	
PUSH	D	structure ;put 2 copies on stack	

Several modules can be contained in a single file.

PUSH	D	
MV I	C,105	;function call number
CALL	BDOS	;get date/time .
POP	н	;get a pointer to date/time
CALL	PRDATE	;print date (mm/dd/yy)
MV I	Α,''	;separate date and time
CALL	TYPE	;with a blank
POP	н	;2nd copy of struct. pntr
CALL	PRTIME	;print the time

Note that the routine TYPE is called from both modules (and from several others in the various listings). This global routine must reside in the calling program and should print the character passed in register A on the console, while preserving all registers other than A. Supplementary routines DECOTB (decimal output byte) and PRTBCD (BCD output byte) are provided in Listing 10.

The most noteworthy aspect of these routines is the conversion of the

			- 36		
006A 006B	000000	DELIM: BUFR: ;	.BYTE .BYTF .PRGENI	0,0,0	
		*** LIST			
		;			
		;	.IDENT	TOJUL	;5/20/82
			N IN HL.		
		,	• BYTE • BYTE • BYTE	YEAR (BCD) MONTH DATE "	
		, RETUR	NED JULI A BASE NS CY=1	AN DATE IS THE DATE OF JAN 1 IF A PASSED PA	DAY NUMBER OF "BASEYR" RM WAS ILLEGAL
		:	•ENTRY	TOJUL	
-			TURE OF	PASSED BUFFER	
0000 0001 0002		YROFS MNOFS DTOFS	-	0 1 2	;YEAR OFFSET ;MONTH OFFSET ;DATE OFFSET
00001 0001 0002	D5 C5	tojul:	PUSH PUSH	D B	;SAVE WORK REGS
0002 0004 0005 0006	DDE5 7E E5 DDE1		PUSH MOV PUSH POP	X A,M H X	GET YEAR GFT USER RUFR PTR TO X
0008- 000A-	FE64 D2 005F	;	CP I JNC	100 ERROR	;PAST DECIMAL? ;THEN GO ERROR OUT
000D	E603 3E1C		ANI MVI	3 A,28	(FEBRUARY 28-DAY MONTH)
0011 0013 0014	2001 3C 32 0000:04	SKJP:	JRNZ INR	SKIP A MFF.B#	JUMP IF NOT IT IS, GET 29 DAYS FOR FEB FIX FEBRUARY
001/-	21 0000:04 11 0000:05	·· 5KJP:	STA LXI LXI	H,O D.MTBL#	GFT MONTH TABLE POINTER
001D 0020 0021	DD7E01 3D		MOV DCR	A, MNOFS(X) A	GET CURRENT MONTH
0024	FA 005F FEOC D2 005F 47		JM CPI JNC	ERROR 12 FRROR	MAKE IT O-RELATIVE CAN'T HAVE A MONTH=O TEST UPPFR
00291	47		MOV	B,A 1 MONTHS IN CUR	;USE IT AS A COUNTER IN B
002A-	78	SUM I	MOV	A,B	; COUNT EXPIRED?
002A 002B 002C 002E	B7 2808 05		ORA JRZ DCR	A DAY B	(MONTH CNTR=0)
002F 0030 0031	1A 13		LDAX	D	NO, COUNT DOWN FOR NEXT PASS FFTCH # DAYS POINT TO NEXT MONTH
00311	CD 0065 ⁻ 18F4		CALL JMPR	ADDHL SUM	ADD IT IN
		NOW A	אד או חת	E # PAYS IN CU	RRENT MONTH
00361	DD7E02 3D		MOV DCR	A, DTOFS(X)	GFT DATE FIX SO CARRY WORKS ON COMPARE
003A 003D 003E 003F	FA 005F EB BE		JM XCHG CMP	ERROR	CAN'T HAVE DATE=0 HL=PNTR INTO MONTH TABLE TEST DATE AGAINST MAX FOR CURNT
003F 0040 0043	EB D2 005F ⁻ 3C		X CHG JNC	ERROR	;RESTORE JUL DATE TO HL
0043-	3C CD 00651	1	INR CALL	A	;FIX PREV DCR A ;ADD IT IN
		HL HA	S JULIAN BASEYR	DATE FOR CURR TO GET SYSTEM	ENT YR. ADD IN DAYS DATE.
0047- 004A-	DD7 E00 47	;	MOV	A,YROFS(X) B.A	GET CURRENT YEAR
004A 004B 004E	3A 0000:06 4F		LDA MOV	B,A BASEYR# C,A	FETCH BASE YEAR BASE YEAR TO C REG DAYS/YEAR
0052	11 016D 79 B8	LOP:	MOV	C,A D,365 A,C	GET WORKING YEAR #
0054	280A 0C		CMP JRZ INR	B BACK C	ARE WE UP TO CURRENT? THEN FINISHED (AND CY=CLEAR) SET YEAR FOR NEXT PASS
0000	19 E603		DAD ANI	D 3	SET YEAR FOR NEXT PASS NO, ADD IN ANOTHER YEAR DID WE ADD IN A LEAP YEAR?
005A 005C 005D	20F6 23 18F3		JRNZ JNX JMPR	LOP H LOP	;NO. ;YES, ADD IN ANOTHER DAY
005F	37	ERROR:	STC		RETURN ERROR
0060 0062 0063	DDE1 D1 C1	BACK:	POP POP POP	X D B	RESTORE WORKING REGS
0064	C9	;	RET		
0065	85	; ROUTI	ADD	D A TO HL	
0065° 0066° 0067°	6F DO	noord :	MOV PNC	L,A	
00681	24		INR	Н	

Drowning i a sea of solutions?

Help's within reach...

Applications backlog. Technology blur. Mounting user pressures. Staying abreast of changing prices. A tidal wave of problems!

Even if some answers *are* available, you have to go to too nany sources and sift through so much information, there's not enough time to locate the solutions to your immediate and most mportant problems.

Well, help IS within easy reach—in the form of an informaion system that displays all your current software, hardware and communications options for instant reference.

That system is DATA SOURCES, and you're invited to make t work for you. Simply fill in the coupon and we'll send you DATA SOURCES' 4 quarterly editions at 33% off their regular price.


What DATA SOURCES does is organize your options. It guarantees that you've considered all relevant products by guidng you to those with the best possibility of success.

DATA SOURCES is a conveniently sized, extremely wellorganized and skillfully indexed 2-volume reference...maintained on a data-base, constantly updated and published quarterly.

YOU GET ...

LARDWARE—Over 16,000 products from Micros to Mainframes ncluding peripherals—terminals, printers, memory devices, etc. ..organized by systems compatibility.

SOFTWARE—The largest available inventory of 18,000 business backages for micros, minis, and mainframes including operating systems, utilities, and application packages.



COMMUNICATIONS EQUIPMENT—From modems and multiplexors to local networks, carriers and services, plus all diagnostic and test equipment.

SERVICES, SUPPLIER, SUPPORT—Most complete organized listing of suppliers from installation design to maintenance and data center operations—over 8,000 companies.

NEW FEATURES...

- Software Index—by package name.
- Quick-reference product comparison charts.
- Before-you-buy selection criteria and checklist.
- Product Hotline—the very latest information on products announced between issues of Data Sources.

ORDER NOW AND SAVE \$60

Yes! Rush me the latest two-volume edition of DATA SOURCES and enter my subscription at \$120.00 for 4 quarterly editions. I save a full 33% off the regular price of \$180.

Name	
Title	
Company	
Address	
CityState	eZip
Telephone	
Nature of Company's Business	
Please check appropriate box: 🗌 EN	ID USER 🗌 VAR/OEM
	DTHER
An information product of Ziff-Davis Pu guaranteed. SAVE TIMECALL DIRECT 1-8	iblishing Company, Satisfaction
Return coupon to: DATA SOURCES	
P.O. Box 5845, Cherry Hill, N.J. 08034.	Т206

Residents of Ca., Co., Ct., D.C., Fl., Il., Ma., Mi., Mo., N.J., N.Y., Vt., please add applicable state taxes.

JULIAN DATES

Continued from page 86

MP/M-format Julian date to a string of the form mm/dd/yy. This tedious job is performed by the routine FMJUL (*from* Julian) in Listing 6. FMJUL is called with the Julian date in HL, and with DE pointing to a 3-byte output area that will hold the converted date in binary form. PRDATE then simply prints the decimal digits returned by FMJUL.

Another routine I'll describe shortly does the opposite of FMJUL (converts BCD dates to modified-Julian), and is called TOJUL. Both FMJUL and TOJUL use an external table of days per month (MTBL), which you'll find in Listing 7.

Date arithmetic

I'm including two other routines from my library, both of which do some calculations based on time specifica-

The library saved me from the tedium of rewriting a subroutine.

tions. The first of these is ET (Elapsed Time; see Listing 8)—this routine calculates the difference between two date/time specifications. The "oldest" (earliest chronologically) is passed in the HL register pair, while the more recent is passed in DE. A pointer is passed in BC to a 3-byte area that will hold the result (see the listing for the format of this result area). This routine is valid for up to 9,999 hours and 59 minutes of elapsed time, and may be extended to even larger amounts of time with a little effort.

Incidently, this routine should provide some justification for the format chosen by Digital Research in the original MP/M. Arithmetic manipulation of dates is much easier with a numeric form of date. If the system provided the date in the form of an ASCII string, additional conversion work would be necessary to convert the date to a number.

The second routine is called ADDTIM (Listing 9), and is designed as a companion to ET. ADDTIM calcu-

		*** LIST	ING #6 *	**	
		;			
		;	.IDENT	FMJUL	;5/17/82
		ROUTI	NE TO CO	NVERT MODIFIE	D JULIAN DATE
		; PASSE ; PASSE	D IN HL	TO YY/MM/DD, PASSED BUFFE	R LOOKS LIKE:
			. BYTE BYTE	YEAR (BCD) MONTH	
		RETUR	.BYTE NED JULI	DATE " AN DATE IS THI DATE OF JAN 1	F DAY NUMBER
		; USING ; (DEFI	A BASE NED IN M	DATE OF JAN 1 TTBL MODULE)	OF "BASEYR"
		;	.ENTRY	FMJUL	
		STRUC	TURE OF	PASSED BUFFER	
0000		YROFS	=	0	YFAP OFFSFT
0002	D2	DTOFS; ; FMJUL:	= PUSH	2 D	; DATE OFFSET ; SAVE WORK PECS
0001	C5 DDE5		PUSH	B X	,
00041	D5 DDE1	;	PUSH	D X	GET USER BUFR PTR TO X
00071 000A1	3A 0000:04 47		LDA MOV	BASEYR# B,A	;FETCH BASE YEAR ;SAVE IT IN B
		SCAN SUBTR	THROUGH ACTING D	YEARS STARTING	G AT BASEYR CURRENT DATE
000B ⁻	78 E603	LOOP:		A,B	
000E .	11 016D 2001		LX I JRNZ	D,365 NL1	FETCH CURRENT YEAR TEST FOR LEAP YEAR FIRST GET # LP YR # DAYS AND SKIP IF NOT LP YEAR
0013 0014 0015	13 04 B7	NL1:	INX INR ORA	D B A	SUBTRACT DAYS IN CUR YR
0016	ED52 2802		DSBC JRZ	D ENDY	JUMP IF LAST DAY OF YR
001A 001C 001D	30EF 19 05	ENDY:	JRNC DAD DCR	D B	CONTINUE TILL WE OVERSHOU OVERSHOT, CORRECT DAYS AND YEAR
001E 001F 0021	78 FE64		MOV CPI	A, B 100	FETCH CALCULATED YEAR
0021 0023 0025	3802 0600 DD7000	PYR:	JRC MVI MOV	PYR B,O YROFS(X),B	(NOW THAT'S ACCURACY!) REWIND YR 100 TO 0 PUT AWAY THE YEAR NOW CHECK FOR LEAP AGAIN
00281	78 E603		MOV ANI	A,B	NOW CHECK FOR LEAP AGAIN
002B 002D 002F	3E1C 2001 3C		MVI JRNZ INR	A,28 NL2	ADJUST FOR LEAP YEAR
0030- 0033- 0036-	32 0000:05 11 0000:06 0600	NL2:	STA LXI MVI	MFEB# D,MTBL# B,O	FIX MONTH TABLE POINT TO MONTH TABLE INIT MONTH NUMBER
0050	0000	; SCAN			NT YR, SUBTRACTING DAYS
00381 00391	D5 1 A	;MNTH:	PUSH	D D	SAVE MONTH TABLE POINTER GET DAYS IN CURNT MONTH
003A 003B	5F 1600		MOV MV I	E,A D,O	;GET IN DE AS 16 BITS
003D 003E 0040	B7 ED52 3807		ORA DSBC JRC	A D FND	;CLR CY FOR DSBC ;EXIT LOOP WHEN OVERSHOOT
0042	2805 04		JRZ INR	FND B D	LAST DAY OF MONTH?
0045 0046 0047	D1 13 18EF		POP INX JMPR	D MNTH	RETRIEVE MONTH TBL POINT BUMP TO NEXT MONTH AND CONTINUE
0049	F1 19	;.FND:	POP DAD	PSW D	CLEAR STACK
004B	04 DD7001		INR MOV	B MNOFS(X),B DTOFS(X),L	MAKE MONTH 1-RELATIVE PUT MONTH IN BUFFER REMAINDER IS DATE
0052	DD7 502 DDE1	;	POP	х	RESTORE WORKING REGS
0054	C1 D1		POP	B D	
00561	C9	;	RET .PRGENI	,	
		*** LIS7	'ING #7 ≯	**	
		;			
		1	.IDENT	MTBL	
		TABLE ALSO	CONTAINS	THS FOR TOJUL DEFINITION F	AND FMJUL OR BASE YEAR
		;	.ENTRY	MTBL,MFEB,BA	
00001 0001 0002	1F 1C	MT BL : MFEB:	. BY TE . BY TE	31 28 31 30 31 30	; JAN ; FEB
0006	1F1E1F1E 1F1F1E1F1E1F	;	. BY TE . BY TE	31,30,31,30 31,31,30,31,	30,31 ;JUL-DEC
000C ⁻	4E	BASEYR:	.BYTE	78	; BASE YEAR=1978

LIFEBOAT" Associates: Reach for the The full support software source.

Lattice C, the fastest C compiler. Lattice C is available for a wide variety of 16-bit Personal computers including IBM, or Io-DIT Personal computers incluaing ibm, NCR, Texas Instruments, Victor, Wang and other microcomputers running PC^M-DOS Set the course of your next software project Call LIFEBOAT at 212-860-0300 for free MS"-DOS and CPIM86" Call UFEBUAL at LIL-000-0000 Tor Tree towards greater power and portability by Towards greater power and portability by selecting lattice C, recognized as the finest selecting Lattice C, recognized as the timest and fastest 16-bit C compiler. Lattice C, the full and respessive with Countrylies, Ramce Viller, Ramce Ville ware development tools. implementation or nernignal and kurale, full continues to lead the way by a standard the memory management up to 1 Negabyte. memory management up to I megapyte. Major software houses including Nicrosoft, Major software control of the software to the s Major somware nouses incluaing Microsom, MicroPro^w and Sorcim^w are using Lattice C to LIFEBOAT

Associates

programming horizon

of the 80's with

Lifeboat offers Lattice C with a tested set of software tools to provide a complete Color graphic primatives Customizable program editor Screen design aid Overlay linkage editor Screen and 1/0 utilities Multi-window functions 8087 floating point math

Name

Company

Address

City

State

Telephone

LIFEBOAT Associates

1651 Third Avenue New York, NY 10028 212-860-0300

Please	send	me	free	information on:

□ Lattice and development tools

C-FOOD SMORGASBORD"

LATTICE WINDOW"

FLOAT87

- Corporate purchase program
- Dealer program

development system including:

develop their programs.

HALO PANEL

PMATE PLINK -86

- OEM agreements
- Send me the complete LIFEBOAT software catalog. \$3.00 enclosed for postage and handling.

LATTICE, C-FOOD SMORGASBORD and

LATTICE WINDOW, TM @ Lattice, In MICROPRO, TM International Corp. SORCIM, TM Sorcim Corp.

LIFEBOAT, TM Intersoft Corp.
HALO, TM Media Cybernetics
PANEL, TM Roundhill Computer, Ltd
PMATE and PLINK, TM Phoenix Software

FLOAT87 TM Microfloat IBM and PC, ®TM International Business Machines MS,TM Microsoft CP/M86,TM Digital Research

Zip

CIRCLE 5 ON READER SERVICE CARD

JULIAN DATES Continued from page 88

lates cumulative time and takes as input the result area from ET (the one that was passed to ET in the BC register pair). A pointer to this result area is passed to ADDTIM in the DE pair. Another parameter required by ADDTIM is a cumulative-time area; a pointer to this area is expected in HL. The elapsed time is added to the cumulative time, and the result is stored back into the cumulative-time area.

These routines might find typical application in a remotely accessible MP/M system, where usage statistics might be desired for cost-accounting purposes.

Input parsing

The final routines in my library perform parsing of date and time from strings; this might be useful in an appli-

The ET routine is valid for up to 9,999 hours and 59 minutes.

cation where date and time specs are taken from the console operator interactively and must be converted to the more compact MP/M format (perhaps to be written into tightly packed disk records, or simply to allow calculations using routines such as ET).

These routines are rather limited in the format they will accept. Dates must be of the form mm/dd/yy (e.g., 5 December 1982 would be input as 12/05/82); times must be of the form hh:mm:ss (2:05 p.m. would be input as 14:05:00). Note that seconds are optional.

The routine PARSDT (Listing 3) parses a date from the input string passed as a pointer in HL and returns the modified Julian date (in the MP/M format) in HL. This routine calls on a secondary routine TOJUL (To Julian, Listing 5) that is the opposite of FMJUL described earlier. PARSDT calls on a decimal input routine, DECIN, included in the common subroutines module in Listing 10.

*** LISTING #8 *** .IDENT ET ; RE-WRITTEN 04/21/82 ELAPSED TIME ROUTINE ON ENTRY: HL= "OLD" TIME SPEC DE= "NEW" TIME SPEC BC= ELAPSED TIME SPEC+3 "THEN" PERFORMS (ET @ BC) = (TIME @ DE) - (TIME @ HL) TIME SPEC FORMAT: DATE (MODIFIED JULIAN) HOURS (BCD) MINS (BCD) . WORD . BYTE . BYTE FLAPSED TIME FORMAT: HOURS- THOUSAND, HUNDREDS \ HOURS- TENS, UNITS > MINS - TENS, UNITS / .BYTE .BYTE .BYTE > ALL BCD / (2 DJGS/BYTE) ; .ENTRY ET ; ET: AF 32 0076-32 0077-XRA ;ZERO OUT CARRIES MINUTES 0001-MINCAR STA STA AND HOURS : 0007 23 23 13 13 13 03 03 н ; BUMP "THEN" TO MINUTES INX INX INX INX INX INX INX JNX 0008 HHDDDBB 0009 000A 000B 000C ; BUMP "NOW" TO MINUTES ; POINT TO MINUTES OF ET 000E1 : 1A 96 27 02 3009 C660 27 02 3E01 32 0076⁻ 2B 1B LDAX SUB DAA STAX JRNC ADI DAA STAX 000F 0010 0011 0012 0013 0015 0015 0015 0015 0018 0019 0018 D M FETCH "NOW" MINUTES SUBTRACT "THEN" MINUTES B DOHRS 60H ;GOOD IF NO CARRY ;CARRIED, BORROW 60 MINUTES MV I STA DCX ; AND SHOW THE BORROW A,1 MINCAR DOHRS: ; BUMP DOWN TO HRS 1B 0B 1A 96 27 300B DCX DCX LDAX SUB DAA JRNC 001F 0020 0021 0022 DBDM ; FETCH "NOW" HOURS ; SUBTRACT "THEN" HOURS 0023-300B C624 27 02 F5 3E01 32 00777 F1 E5 21 00767 96 27 E1 02 3009 C624 ; SKIP IF NO BORROW ; BORROW A DAY 24H ADI DAA STAX PUSH MVI STA POP 0026 0029-002A-B PSW ;DON'T ALTER CALCULATION ;BUT SET BORROWED DAY FLAG 002B 002D 0030 0031 A,1 HRSCAR PSW POP PUSH LXI SUB DAA POP STAX JRNC SAVE "THEN" POINTER AND PREPARE TO... SUBTRACT THE MINUTES BORROW ..A: H H,MINCAR 0031 0032 0035 0036 0037 0038 0039 ;RESTORE "THEN" POINTER HB ; AND CONTINUE IF NO MORE BORROWING .DATE 003B 003D 003E 003F 0041 24H BORROW OUT OF HOURS C624 27 02 3E01 32 0 1B 2B 2B 2B 2B 2B 7E 23 66 F F E 23 66 F 23 66 F ADI STAX ; AND SHOW THE BORROW HRSCAR 00771 ..DATE: ;"NOW" POINTER=>DATE ; DITTO, "THEN" POINTER А,М Н ;LOAD "THEN" H,ML,A ; DF="THEN"; HL="NOW" A,M H,M L,A 6F B7 ED52 3A 0077 B7 2801 2B CLR CY FOR DSBC HL="NOW"-"THEN" SEE IF WE BORROWED A DAY 0054 0057 0058 0058 HRSCAR LDA ..NOC SKIP IF NOT ELSE TAKE ONE AWAY DE=# ELAPSED DAYS MOVE FT HRS POINTER TO HL JR7 DCI EB 60 69 28 3600 23 005B 005C . . NOC: XCHG MOV MOV DCX MVI INX H,B L,C H 005D1 005E1 ; JUMP FACK TO 100'S OF HOURS ; INIT IT TO ZERO ; NOW BACK TO TENS/UNITS 005F1 0061 M,0 THIS LOOPS ADDS 24 HOURS TO THE FLAPSED TIME @HL FOR EACH DAY COUNTED IN DE , DAYLOP: MOV ORA RZ DCX MOV ADI DAA MOV IBM 0062 0063 0064 0065 0066 0066 0067 A,D E 7A B3 C8 1B 7E ; ANY DAYS LEFT? DONF IF NOT YFS, COUNT IT DOWN FETCH TENS/UNITS OF ELAPSED HRS ADD A DAY D A.M 24H C624 27 77 30F5 006A M,A DAYLOP ; UPDATE TENS/UNITS ; CONTINUE IF NO CARRY JENC

THE ENCYGLOPEDIA OF GP/M-80 SOFTWARE THE ENGYGLOPEDIA OF GP/N-80 SOFTWARE CONTAINING OVER 3,000 AVAUABLE PROGRAMISTOR BED AND CONTAINING OVER 2ACH PROGRAM SPLUS COST AND MICROCOMPUTERS. ING PLAIN PROGLISH, PLUS COST AND MICROCOMPUTERS. ING PLAIN UPDATED AND REPRINTED AND REPRINTED MICROCOMPUTERS. ING PLAIN UPDATED AND REPRINTED AND REPRINTE EXPLICIT DETAIL USING PLAIN ENGLISH, PLUS COST AND NO REPRINTED AND REPRINT OF AND ATED AND YOU ARE UPDATED AND YOU ARE UPDATED AND TO AND YOU ARE UPDATED AND TO AND YOU ARE UPDATED AND TO AND YOU ARE UPDATED AND YOU ARE UPDATED AND YOU AND CONSULTED ARDING FOR UNTLY OU AND CONSULTIONARE DECISION UNTLY OU AND CONSULTIONARE THE ENCYCLOPEDIA OF CRIMERO SOFTWARE ENCYCLOPEDIA OF CP/M 80 SOFTWARE YOU WON'T HAVE TO LOOK ANY FURTHER. YOU WON'T HAVE TO LOOK ANY FURTHER very year orders state out ration wide 24 nour rational free number one year orders state out ration wide 24 nour rational free number For eign of Visa. America out rationwide 24 nour ration of the provided of the provided out ration out ration out ration of the provided out ration out ration out ration of the provided out ration out ratio en subscription orders prepaid to. ENCYCLOPEDIA PUBLISHING CORP. For credit card orders use out manomine series 1,800-522-1600 EXL-865 Or mail subscription orders prepaid to: UPEUIA PUBLISHING C 950 Hampshire Road, Suile 108 Westlake Village, ann CP/M is a trademark of Digital Research. @ Copyrighted by Encyclopedia Publishing Corp. EUREKA! "Up the creek" Searching for files? Ever wasted time looking for a file on disk after disk? Next time let EUREKA ! find it for you. For CP/M 2.2 systems, EUREKA ! is the most thorough easy to use disk cataloging system available. 'Menu driven' with quick and smooth response Put key comments in files as you work on them Find files by name or key text See disk information, including space available EUREKA !... search no more ... Only \$50 add \$2.00 shipping Calif. residents add 6% Mendocino Software Company, Inc. (707) 459-9130 Dept. M-1 P.O. Box 1564 Willits, CA 95490 CP/M is a registered trademark of Digital Research Corp. EUREKA Lis a trademark of Mendocino Software Co. Inc. **CIRCLE 78 ON READER SERVICE CARD**

We make C easy... Eco-C

and work!

Eco-C compiler ... we've got it all.

Whether you're a seasoned professional or just get-ting started in C, the Ecosoft C compiler has everything you'll ever need.

COMPLETENESS:

Our Eco-C compiler is a complete implementation of C and supports all operators and data types (including long, float and double).

EFFICIENCY:

The compiler generates extremely efficient Z80 code using Zilog's mnemonics. On the benchmarks tested, typically we finished either first or second using substantially less generated code. PORTABILITY:

The ECO-C library contains over 100 functions that are UNIX V7 compatible, and includes a complete transcendental package. Programs developed with the Eco-C compiler can be moved to virtually any system with little or no change.

EASE OF USE:

The Eco-C compiler includes Microsoft's MACRO 80 assembler, linker, library manager and supporting documentation. The assembler (M80) generates industry-standard REL file output. The linker (L80) is fast and uses only the functions you request in the program. Program development is a snap. The user's manual is clear, concise and full of useful

information. For those of you just getting started with C, we also include a copy of the **C Programming Guide** (Que). This B. Dalton Best Seller has been adopted by a number of leading universities around the country and is included with each compiler. The book is designed to help you learn C from the ground

up. We ought to know... we wrote the book. We've made the compiler easy to work with for the professional and beginner alike. Most error messages, for example, tell you in English (not just a number) the line number and character position of the error, what was expected and a page reference to the Guide to consult for help if you need it. PRICE:

We saved the best for last; we've cut the price by \$100.00. Now you can buy the Eco-C compiler for only \$250.00 (MACRO 80 and the book alone are worth \$218.00!). Shop around and we think you agree that the Eco-C compiler is the best value available.

The Eco-C compiler requires a Z80 CPU, CP/M, 54K of free memory and about 240K of disk space (one or two drives). An IBM-PC version will be avail-able in the first quarter of 84. To order your Eco-C compiler, call or write.

> Ecosoft Inc. P.O. Box 68602 Indianapolis, IN 46268 (317) 255-6476

TRADEMARKS: Eco-C (Ecosoft), MACRO 80 (Microsoft), CP/M (Digital Research)

CIRCLE 154 ON READER SERVICE CARD

JULIAN DATES

Continued from page 90

The routine PARSTM (Listing 4) parses the time from the input string passed as a pointer in HL; also passed to this routine is a pointer in DE to an MP/M-format date/time buffer, which will hold the parsed time. This buffer is modified slightly from the MP/M function #105 format (in fact, it is more compatible with MP/M function #155): it must be one byte longer than normal in order to include the "seconds" field. Since this routine was originally written for MP/M function #155, I allowed the presence of seconds in the time string. In fact, if seconds are not specified (they are, as I said, optional), this byte will be zeroed.

PARSTM also uses a support routine, this one for BCD input (BCDIN). This routine may be found in the common subroutines module in Listing 10.

These routines might be useful in a remotely accessible MP/M system.

Strings attached?

A good deal of recently released semi-public-domain software has carried the stipulation that the user not sell the software, or otherwise profit from it. I don't believe that such things as reusable subroutines, such as those presented in this article, should be limited this way. For that reason, the routines presented in this article may be used with no strings attached. If you'd like to include this stuff in your next big commercial project, feel free; I'd be flattered (mind you, if you feel obligated to send me a complimentary copy of your package, I'll not object!). I'd like to see a lot more software, commercial and public domain, exploit the time and date capabilities of these new operating systems.

Mr. Zatarain, did I answer your question?

Ron Fowler, Rte. 1, Box 7, Fort Atkinson, WI 53538.

92 Microsystems March 1984

006D ⁺ 006E ⁺ 006F ⁺	2B 7E C601	DCX MOV AD I	H A,M 1	CARRY TO THOUSANDS/HUNDREDS ; RUMP IT ONE
0071- 0072- 0073- 0074-	27 77 23 18EC	DAA MOV INX JMPR	M,A H DAYLOP	PUT BACK POINT PROPER, AND CONTINUE
0076- 0077-	00 00	MINCAR: .BYTF HRSCAR: .BYTE	0	MINUTES CARRY HOURS CARRY
		.PRGEN		
		; .IDENT	ADDTIM	;REWRITTEN 04/21/82
		ADD TIME: AD 0H R	D CUMULATIV L TO FLAPSF ESULT CHL	E ELAPSED TIME SPEC D TIME SPEC @DF,
		ELAPSED TIME	FORMAT:	WORD HOURS- THOUSAND, HUNDPEDS \ WORD HOURS- TENS, UNITS > ALL BCD BYTE MINS - TENS, UNITS /
		, ENTRY	ADDTIM	
00001	01 0000	ADDTIM: LXI	в,0	; B=HRSCAR C=MJ NCAR
00031 00041 00051 00061	23 23 13 13	, INX INX INX INX	H H D D	; RUMP POINTERS TO MINUTES
0007 0008 0009 000A 000C 000E 0010 0012 0014	1A 86 27 3004 C640 0E01 FE60 3805 D660 27	; LDAX ADD JRNC ADI MVI SKIP: CPI JRC SUI	D M 40H C,1 60H HRS 60H	FETCH ELAPSED MINUTED ADD TO ACCUM MINUTES MAKF IT DECIMAL SKIP IF NO CARRY ADD DIF BETWEEN 60 AND 100 BORROW FROM MINUTES TO HRS MINUTES OVERFLOWED? DONE IF NOT, GO DO HOURS YFS, CORRECT OVERSHOOT (280 ONLY!!)
0016 0017 0019 001A 001B	27 0E01 77 1B 2B	DAA MVI HRS: MOV DCX DCX	C,1 M,A D H	AND GET A BORROW STORE MINUTES SUM BACK UP POINTERS TO HOURS
001B 001C 001D 001E 001F 0021 0023 0024 0025	1A 86 27 3002 0601 81 77 3002	LDAX ADD DAA JRNC MVI TENS: ADD MOV JRNC	D M B,1 C M,A TEN2	FETCH ELAPSED HOURS ADD CUMULATIVE MAKE IT DECIMAL CONTINUE IF NO HUNDREDS OVFL SET OVERFLOW TO HUNDREDS ADD IN ANY MINUTES OVERFLOW AND STORE THE SUM
0027 0029 002A 002B 002C 002D	0E01 2B 1B 1A 86 27	MV I TEN2: DCX DCX LDAX ADD	C,1 H D D M	SET HUNDREDS OVERFLOW POINT TO HUNDREDS OF HOURS
002E 002E 002F 0030	27 80 77 C9	DAA ADD MOV RET	В М,А	; ADD CARRY
		BUMP CUM HOU	RS BY ONE.	
0031 0032 0033 0034 0036 0037 0038 0038 0038	F5 2B 7E C601 27 77 3007 2R 7E C601	ADHR: PUSH DCX MOV ADI DAA MOV JRNC DCX MOV ADI	PSW H A,M 1 M,A BAK H A,M 1	POINT TO CUM HOURS FETCH CUM HOURS BUMP BY ONE MAKE DECIMAL STORE SUM ; SKIP IF NO HUNDREDS OVFL
003E ⁻ 003F ⁻ 0040 ⁻ 0041 ⁻ 0042 ⁻	27 77 23 23 F1	DAA MOV INX BAK: INX POP	M,A H H PSW	
00431	C9	RET		
		, PRGEN		
		;		
		.IDFNT THIS MODULE OUTPUT ROUTI THE PREVIOUS	CONTAINS BC NES. THESE	; COMMON SUBROUTINES D AND DECIMAL INPUT AND ARE CALLED FROM SOME OF
		POUTINE TO I DE FROM ASCI RETURN CY IF ON SUCCESSFU AND HL=ONF P	NPUT A BCD	COTB, PRTECD, DECIN, RCDIN VALUE INTO HL RS FOUND = TERMJNATOR, TOR
00001 00031 00041 00071 00091	11 0000 7E CD 0020 3002 7E	RCDIN: LXI MOV CALL JRNC MOV	D,0 ; A,M ;	INIT RETURNED VALUE FETCH A CHAR TEST IT FOR HEX SKIP IF OK BAD, RETURN BAD CHAR IN A
000A 000B 000C 000F	7E C9 7E CD 00201 3004	RET LOOP: MOV CALL JRNC		FETCH NEXT CHAR TEST IT

00111	7E 23		MOV	A,M H	;DONE, FETCH TERMINATOR ;POINT PAST IT
0013	B7	'2	ORA	A	RETURN CARRY CLEAR
0014	C9 23	CONT:	RET	Н	
0016	EB 29		X CHG DAD	н	;GET VALUE TO HL ;MAKE ROOM FOR NEW DIGIT
0018- 0019-	29 29 29		D AD D AD	H H	
001A	B5		DAD ORA	HL	; ADD IN NEW DIGIT
0010	6F EB		MOV X CHG	Ī,A	,
001E	18EB		JMPR	LOOP	
		TEST	FOR VAL	LID BCD D	ICIT IN A
00201	D630 D8	HTST:	SUI RC	-0-	;TEST DECIMAL LOWER LI ;TOO SMALL, RETURN
0022 0023 0025	FEO A 3F		CP I CMC	10	,,,,,,,,,,,,,,,,,,,,,,,,,,,,,,,,,,,,,,,
0026-	C9		RET		
		, ROUTI	NE TO	INPUT DECI	IMAL VALUE INTO
		RETUR	ICCESSE	F NO DEC	AT HL CHARS FOUND , A= SEPARATOR
		; 04 50	COLUDIT	OB RETORN	, a- blianaion
0027-	11 0000	; DECIN:	LXI	D,0	; INIT RETURNED VALUE
002A 002B	7E CD 004B		MOV	D,O A,M DTST	TEST IT FOR HEX
002E	D8 7E	LOOP:	RC		FETCH NEXT CHAR
0033-	CD 004B ⁻ 3004		CALL	A,M DTST CONT	
00351	7E 23 B7		MOV	A,M	RETURN DELIMITER IN A
00371	В7 С9		ORA	Ă	RETURN CY CLEAR
0030-	23	CONT:		н	CET VALUE TO M
003A 003B 003C	EB C5 44		PUSH	B	;GET VALUE TO HL
003D 003E	4D		MOV	B,H C,L	
003F1	29 29		DAD	H	MAKE ROOM FOR NEW DIGIT
0040	09 29		DAD	BH	;(MULT BY 10)
	85 6F 3001		ADD MOV	L,A	; ADD IN NEW DIGIT
0043 0044 0046	24		JRNC INR	H NOOV	
0047-	EB Cl	NOOV:	POP	В	
00491	18F.4	;	JMPR	LOOP	
00/55	PC 20	;			AL PIGIT IN A
004B 004D	D630 D8	DTST:	RC	-0-	TEST DECIMAL LOWER LIMIT
004E 0050	FEO A 3F	1	CP I CMC	10	
0051-	C9	;	RET		
00505	75	:		SPLIT BCD	
0052-	F5 OF	PRTBCD:	RRC	PSW	
00541	OF OF		RRC		
00561	OF CD 0058		RRC	TYP	
0057 005A 005B	F1 E60F	TYP:	POP	PSW OFH	
005F	C630 CD 0000:04		ADI CALL	TYPE#	
0062-	C9 0000.04	;	RET		
		;	NES TO	PRINT A,	HL IN DECIMAL VIA TYPF#
00/01		į			
00631 00641 00651	E5 6F	DECOTB:	MOV	н L,А Н,О	;SAVE FL ;MAKE A 16 BITS IN HL
00671	2600 CD 006C		MV I CALL	DECOUT	;PRINT VIA DECOUT
006A- 006B-	E1 C9		POP RET	H	
		OUTPU	T DECIM	AL HL: FR	OM CPMUG
0060	C.5 175	DECOUT:	PUSH	В	
006D 006E	E5		PUSH	D H	
006F 0072 0075	01 FFF6 11 FFFF		LXI	B,-10 D,-1	
	09 13	LOOP:	DAD INX	D	
0077 0079 0070	38FC 01 000A		JRC LXI	LOOP B,10	
00/0-	09 EB		DAD XCHG	P	
007E ⁻ 007F ⁻	7C B5		MOV	A,H L	
0080-	C4 006C ⁻ 7B		CN7	DECOUT	;THIS IS RECUPSIVE
0084	C630		MOV AD T	A,E	
0089	CD 0000:04		CALL	TYPF#	
008A- 008B-	D1 C1		POP POP	D B	
008C	C9	;	RET		;FND OF LJERAFY
			.FND		

7 Day Return Most Orders Shipped Within 24 Hours.

MOST HARDWARE SOLD BY US IS COVERED BY OUR SEVEN DAY RETURN POLICY, ANY HARDWARE PRODUCT MAY BE RETURNED FOR A COMPLETE REFUND, EXCEPT SHIP-PING CHARGES, WITHIN 7 DAYS OF RECEIPT. ALL PARTS AND DOCUMENTATION MUST BE RETURNED IN RESALEABLE CONDITION. A RETURN AUTHORIZATION NUMBER MUST BE OBTAINED FROM OUR TECHNICAL ASSISTANCE DEPT. BEFORE RETURNING ANY PRODUCT.

CALL FOR MONTHLY SPECIALS AND CURRENT PRICES.

HARDWARE FOR APPLE, ATARI, COMMODORE, IBM PC, and OTHERS

SOFTWARE FOR APPLE, ATARI, COMMODORE, and IBM PC GAMES—WORDPROCESSORS BUSINESS—UTILITIES

WE SUPPORT WHAT WE SELL! FREE SHIPPING-Payment w/order U.S. ONLY over \$100.00

CALL OR WRITE FOR FREE CATALOG ATLANTIC COMPUTER ACCESSORIES, INC.

1-800-327-8020 OUTSIDE FLORIDA 1-305-972-5399 FLORIDA AND TECH ASSISTANCE 6951 N.W. 15th Avenue Se Hablas Fort Lauderdale, FL 33309 Espanol CIRCLE 63 ON READER SERVICE CARD








Ohio Residents Add 5.5% Add \$3.00 For C.O.D. Orders CIRCLE 7 ON READER SERVICE CARD

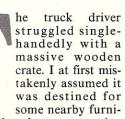
Lomas LDP-2 "Lightning One"

MICROSYSTEMS REVIEWS

A faster, more powerful alternative to the IBM PC and its look-alikes



by Bruce Ratoff



ture store, the thought never crossing my mind for a moment that it might actually be intended for me. After all, 8086-based computers are supposed to be puny little things like the IBM PC, right? Well, I guess not, at least in this case, for the Lomas Data Products LDP-2 turns out to be neither PC-like nor puny.

Boards supplied

Lomas Data Products was one of the first vendors to advertise 8086 and 8088 CPU boards for the S-100 bus when those processor chips became available a few years ago. The system Lomas provided for evaluation was based on their "Lightning One" CPU board, equipped with an 8086 main processor and an 8087 math coprocessor. While the 8086 supplied is capable of running at an 8 MHz clock rate, the board came set up to operate with a 5 MHz clock, since that is the fastest available speed for the accompanying 8087 chip. I also received the Lomas LDP72 floppy disk controller, the "Hazitall" multifunction I/O card, and the RAM67 128K static RAM card. The board set was housed in an Integrand 800-series cabinet, along with a pair of Qume DT-8 8" dual-sided floppy drives and a 10-slot S-100 cardcage. Since no terminal was provided, I plugged in a TeleVideo 925 which happened to be on hand at the moment.

CPU

The Lomas "Lightning One" is a rather interesting CPU card with a great many options. First of all, it will handle either an 8-bit 8088 or a 16-bit 8086 as the main processor chip. By selecting the proper chip, the user can opt for full compatibility with existing 8-bit memories and peripherals, or build a true 16-bit system with 16-bit memory for maximum speed. Jumper options are provided to run the CPU board with a 4, 5, 8 or 10 MHz main clock, so the board can be set up for all the currently available chip speeds. The "Lightning One" provides sockets for the addition of an 8087 math processor and an 8089 I/O processor. The board we tested had the 8087, but not the 8089, which Lomas uses only in their multiuser systems. In addition to all this CPU power, there is an 8259A interrupt controller and two 28-pin sockets capable of accommodating two 2716, 2732 or 2764 EPROMs. Using two 2764s, you could have up to 16K of on-board firmware.

Disk controller and I/O

The Lomas LDP72 floppy disk controller is based on the Intel 8272 dual-density floppy controller chip. With appropriate software, it will accommodate any mix of up to four 8" and $5^{1}/_{4}^{"}$ single- or double-sided drives. Connectors for both drives sizes are provided at the top edge of the card. Our test system had two 8" drives, and the software was set up to allow for an optional $5^{1}/_{4}$ " drive as a third drive. Three formats are supported on the 8" drives: single-sided single-density (SSSD), single-sided double-density (SSDD), and double-sided double-density (DSDD). The storage capacities for each format on CP/M-86 and MS-DOS are:

OS	SSSD	SSDD	DSDD	
CP/M-86	243K	600K	1200K	
MS-DOS	246K	610K	1221K	

Performing the rest of the I/O chores in this system is the aptly named "Hazitall" system support card. It contains two serial ports with softwareselectable baud rates up to 9600 baud. Each port supports the major RS-232 handshake lines for asynchronous devices, and one of the ports may also be operated in synchronous mode. There is also a strobed parallel output port (usually configured as a Centronics-style printer interface), a strobed parallel input port, a programmable realtime interrupt (no software provided), a clock/calendar chip with battery backup (supported in the supplied MS-DOS implementation, but not in CP/M-86), a Winchester disk controller support port (intended to interface with a Western Digital WD1000 series hard disk controller), and an empty socket for an Intel 8231 or 8232 math processor. This last item would not normally be used with an 8086 or 8088, since the 8087 does a better job. However, it might be useful if you were to run the Hazitall board with an 8080, 8085 or Z80 processor.

Memory

The Lomas RAM67 is a 128K memory card, built using low-power, high-speed CMOS static memory chips. Due to the low power consumption, it is possible to order a special version of this board with battery backup to yield a fairly large nonvolatile memory system. A half-populated (64K) version is also available. The 128K version can be addressed on any 128K boundary, while the 64K version can be addressed on any 64K boundary. Both versions respond to the S-100 phantom line. It is also possible to disable a section of the board to avoid conflict with another memory device. Eight-bit and 16-bitwide data transfers are handled automatically using the S-100 sXTRQ signal. The claimed access time of 130 ns should be fast enough to run with any existing 8- or 16-bit processor.

Software and documentation

The software provided by Lomas consisted of evaluation copies of their implementations of CP/M-86 version 1.1 and MS-DOS version 2.0. In order to have some programming languages to try on the system, Microsystems contacted Digital Research, Inc., who graciously provided copies of PL/I-86, CB-86 (a native code compiler for CBasic), and their new Personal Basic interpreter. This is where the first snag appeared: the standard release format these days for all CP/M-86 and MS-DOS compatible software is the $5^{1}/_{4}$ " disk. While the Lomas documentation states that a 5" drive may be added to the system, the test system contained only 8" drives. Luckily, my lab also houses an 8" CP/M-80 based system and an 8-bit 5" system that can read PC disks. I was therefore able to download all the 5" release disks to 8" single-density, and then read those copies on the LDP2. Lomas offers another version of their system, which comes with 5" drives. Potential buyers would probably do better to consider that model, unless conversion facilities are available.

Lomas supplied two large binders full of documentation for the system. One of these contained the hardware manuals of all their boards. The other binder contained a preliminary manual for MS-DOS version 2.0. A few weeks later, a third large binder arrived, containing a more complete and up-to-date MS-DOS manual. In addition to these large binders, we received the CP/M-86 manual set, in its standard IBM-style minibinders.

Performance

At first the system did not boot up, but a quick scan of the recommended jumper settings listed in the MS-DOS installation notes revealed one discrepancy on the Hazitall board. I'm not sure why, but fixing this jumper allowed the system to come up properly with both CP/M-86 and MS-DOS. One other note page which proved handy was the sheet at the front of the hardware manual, which described the correct way to wire terminal and printer cables. The two serial ports on the Hazitall are laid out as DTE devices, which means that they would connect directly to a modem (modems are DCE devices). Just to increase the confusion, the serial connectors mounted on the unit were female, which usually signifies DCE, not DTE. It would have saved a good deal of time and confusion if Lomas had laid out their connectors in such a way that special cables were not required for the terminal and printer.

My next step in getting the system up was to attempt to create some working disks. The operating systems were supplied on single-sided, double-density disks, which of course worked fine once I solved the jumper problems mentioned above. Since the system was supplied with double-sided drives, I decided to make some double-sided work disks. Well, it turns out that the utilities provided with both operating systems would not generate a double-sided system disk directly. One must instead use the direct hardware disk read and write commands in the system's PROM-resident monitor to transfer the system tracks of a single-sided disk to a doublesided disk. Other than this one anomaly, both CP/M and MS-DOS seemed to take the intermixing of single-density single-sided, double-density single-sided, and double-density double-sided pretty much in stride. Of course, switching formats usually required typing control-C when swapping disks around.

I later discovered one other strange quirk in Lomas' disk handling. Occasionally, when logging in a new disk, the system would just hang up with the heads loaded on the new disk. Whenever this occurred, the system reset button had no effect. The only way to regain control of the system was to switch the power off and on. Each time I did this I kept my fingers crossed, because on most machines removing power from a floppy drive with the heads still loaded usually results in a crunched disk. This

Table 1. Parameter values									
Language	Lomas LDP2	PC clone							
PL/I-86	7.1	13.2							
CB-86	9.5	17.2							
Personal BASIC	1:25.4	2:38.5							

GHTNING ONE

Continued from page 95

did not seem to be a problem on the Lomas, however, since in the dozen or so hangups that I experienced, the disk in question was never harmed.

Once I actually started programming on the system, I was immediately impressed by its speed on disk operations. The disk drives employ a large sector size along with a track-buffering scheme which appears to work quite well. Its disk I/O ranks among the fastest of the many 8" floppy systems I have used.

Computer-bound operations also seemed to be going faster. In order to see just how much faster, I entered and ran the "Sieve or Erastothenes" benchmark in all three languages provided by Digital Research. For those unfamiliar with this benchmark, it uses a simple process of elimination to determine all the prime numbers in a given range. Since only addition and comparison operations are used, it's a good test of raw CPU speed. Unfortunately, I had not obtained any programming languages that would take advantage of the 8087 math processor. Although it was not available at the time I wrote this, Digital

Research has advised me that 8087compatible versions of several of their language compilers are about to be released. By the time you read this, you should be able to obtain 8087-supporting versions of DR C, Pascal/MT+, Fortran, and PL/I-86. At the present time, all of my testing reflects the use of the 8086 by itself. For the sake of comparison, I ran the same benchmark programs on a PC clone. Since the PC lookalikes also use a 5 MHz clock, the huge timing differences must be attributed to the difference in bus width: 16 bits for the 8086 in the Lomas system, 8 bits for the 8088 in the PC clone. The results I obtained are shown in Table 1.

All times have been given as "seconds.tenths" or "minutes:seconds. tenths". As you can see, the difference in execution times was almost two to one. One can only guess what difference the 8087 might have made on each machine. Perhaps I can investigate and report this at a later date.

Summarv

What conclusions can we reach about this machine? Well, the lack of IBM PC compatible graphics and hardware architecture means that many programs for the IBM PC won't run, even

though the processor and operating system are the same. On the other hand, more generic MS-DOS and CP/M-86 programs that use only the normal I/O facilities in the operating system will run almost twice as fast, with about four times as much disk space available to them. Of course, with the Lomas machine you also have the easy expandability of the S-100 bus. Of the 10 slots provided in the chassis, only four are used by the basic system. This leaves plenty of room for additional memory and peripherals such as an S-100 modern card.

Maybe someday someone will design an S-100 graphics card that emulates the graphics of the IBM PC. Until then, we can conclude that while this machine is not for everybody, it does succeed in providing a faster, more powerful alternative to the IBM PC and its look-alikes for the serious user.

More information on this system and the rest of the Lomas line may be obtained from: Lomas Data Products, Inc., 66 Hopkinton Road, Westborough, MA 01581, (617) 366-6434. **CIRCLE 302 ON READER SERVICE CARD**


Bruce Ratoff, 26 Broad Street, Cranford, NJ 07016

EMPROM-1:

Eprom Emulator/Programmer

The MATCO Eprom Emulator/Programmer EMPROM-1 is a sophisticated tool designed to support the software engineer who routinely develops Eprom-based applications. It will emulate and/or program any of the currently available five-volt only MOS and CMOS Eproms from the 2758 at the low end to the 27128 at the high end. The primary features are:

- Compatible with IEEE 696 S-100 standard
- I/O mapped—consumes no system RAM space
- 16K bytes of on-board emulation RAM
- Zero insertion force programming socket
- Complete with software: runs under CP/M*, MP/M*, or CDOS** ■ menu driven program supports both programming and emulation
 Imited debugger type functions are provided
 supplied in source code on 8" single sided soft-sectored disk.
- Incorporates the Intel fast programming Algorithm
- NO personality modules necessary
- Hardware provisions have been incorporated to allow programming of future 32K Eproms



Board with zif socket	\$349.00
Board without zif socket	\$339.00
External programming module + 3' cable	65.00

MASTERCARD VISA



Manufacturing and Test Company, Inc. 427 Perrymont, San Jose, CA 95125 (408) 998-1655

*CP/M and MP/M are trademarks of Digital Research Inc. **CDOS is a trademark of Cromemco, Inc.

CIRCLE 70 ON READER SERVICE CARD

LOMAS DATA PRODUCTS PRESENTS:

SINGLE BOARD COMPUTER!

THUNDER 186 provides the earth shaking performance you have come to expect from LOMAS DATA PRODUCTS, now in a full 16 bit single board computer. THUNDER 186 utilizes a highly integrated 80186 microprocessor from Intel to bring all the features required of an S100 bus computer system together on a single height IEEE-696 board.

The Thunder 186 features:

- 8 Mhz 80186 micro-processor (10 Mhz 8086) performance).
- Floppy disk controller, controls both $5\frac{1}{4}$ " and 8" disk drives simultaneously.
- Two RS232 serial ports with full handshaking.
- One parallel printer port.
- Either 128K bytes or 256K bytes of no waitstate dynamic RAM with parity.
- Full IEEE-696 (S100) bus compliance.

THUNDER 186 is the only single board 16 bit computer that requires no additional boards to complete a functional system. THUNDER 186 is fully supported by our full line of operating systems: MS-DOS**, CP/M-86*, MP/M-86*, and CONCURRENT CP/M-86*, which are all available immediately. Thunder 186 includes CONCURRENT CP/M-86 in the low introductory price.

128K	Byte version									\$1250.00
256K	Byte version									\$1595.00

(C1: WW. 11. (CV): (.

When we introduced our Lightning One*** in January of 1982 it was the fastest CPU board on the S100 BUS available. Now our Lightning 286 replaces the Lightning One as the fastest board on the S100 BUS. We have incorporated the Intel 80286 microprocessor on a CPU board that again brings new levels of performance to microcomputers. The 80286 is capable of supporting up to 16 megabytes of physical memory and up to 1 Gigabyte of virtual address space when utilized in virtual address mode. In real address mode, the 80286 is compatible with the vast library of 8086/88 programs already written. We have the three major operating systems available immediately on our Lightning 286, no need to wait for third party support to take advantage of this exciting new processor.

The LIGHTNING 286 features:

THE ONLY SIOO BUS 16 BIT

- Up to 64 Kbytes of onboard EPROM
- 9 Vectored interrupts expandable to 65 levels
- Full compliance with IEEE 696
- Multi-layer board for low-noise reliable operation

In addition to these features, a high speed memory bus expansion port has been included



*CP/M-86 and CONCURRENT CP/M-86 are trademarks of Digital Research. **MS-DOS is trademark of Microsoft. *Lightning One is trademark of Lomas Data Products. Inc.

that will allow extension of the memory with a high speed dynamic memory board. The use of the companion memory board will allow use of an 8 Mhz 80286 without memory wait states. The board will contain 1 Mbyte of memory, and will allow cost efficient expansion of 80286 memory space.

Price

If your application requires 16-bit computing power and versatility, call Lomas Data Products today.



\$1395.00

Dealer inquiries invited.

LOMAS DATA PRODUCTS, INC. 🗆 66 Hopkinton Road, Westboro, MA 01581 🗆 Tel: (617) 366-6434 **CIRCLE 248 ON READER SERVICE CARD**

THE UNKNOWN GIANT

The SMALL ONE is a highly sophisticated dependable portable computer designed for the professional. It provides versatility through **S-100** hardware and compatibility with **CP-M** software. Typical system uses include:

Program Development Video Image Processing Computer Aided Design (CAD) Spreadsheet and Word Processing Automated Testing and Instrument Control Adaptive Educational Testing



1048 E. Burgrove St. Carson, Calif. 90746 (213) 639-4663 Boston Massachusetts TLX 4992468 London United Kingdom TLX 86554 Lucerne Switzerland TLX 56940

Fortran-80: Simple Changes for I/O

How to eliminate problems with carriage returns and line feeds

by Maynard Brandsma



icrosoft's Fortran-80 has problems with formatted I/O to disk files, as pointed out by Robert S. Minnis in his

article in the November 1983 issue of Microsystems. The first problem is that formatted writes to a disk file do not convert the carriage control characters of Fortran to the ASCII characters needed by some text editors and all printers to properly display the text. The second problem involves formatted input from a disk file. When an input file is prepared with a text editor that uses a carriage return-line feed combination to mark the end of a line, the presence of line feeds confuses the formatted input as described by Minnis. This technical note presents the code changes to the disk driver routine DSKDRV.MAC necessary to solve these problems. DSKDRV.MAC is the source code for the disk driver routines that Microsoft supplies as part of the Fortran-80 package. I have been using the modified DSKDRV for Fortran-80 version 3.44 with no problems.


One benefit of sending formatted output to a disk file instead of directly to the printer is that programs execute much faster if they don't have to wait for a slow printer. A second benefit is that input and output can be arranged in the same way as on an IBM mainframe. You can follow the IBM convention of reading input data from unit 5 and writing output to unit 6. When a program is through, you can review the output using your text editor. You can decide if you want to print all, or part, or none of the output file.

Modification for the formatted disk read routine

The addition of two extra lines of code to the routine that gets a character from the disk file (DSKIN) will cause this routine to throw away any line feeds it finds in an input record. Listing 1 shows the necessary changes.

Modification of formatted disk write routine

This is the more complicated situation mentioned by Minnis. I have modified the formatted disk write routine to convert the carriage control characters produced by Fortran in column 1 of formatted output to the ASCII characters



BASIC COMPUTER GAMES, Microcomputer Edition, edited by David H. Ahl. Here's a great collection of 101 fascinating games, all written in easy-to-use Microsoft BASIC. Play Craps, Combat, Super Star Trek, Lunar LEM Rocket, Gomoko, Checkers, Boxing, Bowling–and 93 others! With an introduction, notes on Microsoft BASIC, and conversion instructions for other BASICs, 8¼" x 11", softcover, illustrated, with an index. 183 pp. \$7.95 (\$1.50) #**6**C

MORE BASIC COMPUTER GAMES, edited by David H. Ahl and Steve North. In this sequel to *Basic Computer Games* you'll find 84 challenging new games, complete with sample runs, program listings and illustrations. All run in Microsoft BASIC. Race your Ferrari, become a millionaire, joust with a knight, crack a safe, and more! Conversion table to other BASICs included. 8½" x 11", softcover, illustrated, 200 pp. \$7.95 (\$1.50) **#6C2** TRS-80 Microcomputer Edition, \$7.95

(\$1.50). #6C4 TRS-80 is a registered trademark of the Radio Shack Division of Tandy Corp.

CREATIVE COMPUTING PRESS Dept. NM3C 39 East Hanover Avenue, Morris Plains, New Jersey 07950 Send me the books listed below. ITEM NO. OTY. PRICE TITLE TOTAL CA, NJ and NY residents add applicable sales tax TOTAL Outside USA add \$3 for regular postage and handling per order. CHECK ONE: PAYMENT ENCLOSED \$_ PAYMENT ENCLOSE
 PAYMENT ENCLOSE
 CHARGE MY:
 American Express MasterCard Visa
 (Charge and phone orders \$10 minimum.) Card No. Exp. Date Mr./Mrs./Ms.____ (please print full name) Address _Apt_ City For faster service, CALL TOLL FREE: 800-631-8112. (In NJ call 201-540-0445) Also available at your local bookstore or computer store.

FORTRAN-80

Continued from page 99 for line feed or form feed needed by text editors and printers.

With this modification, you can open an output file with a statement like:

CALL OPEN(6, 'OUTPUT DAT',0).

Direct your program's output to that file with program statements like:

```
WRITE(6,15) A
15 FORMAT(///,5H A = ,F5.1).
```

You can view the output file using your text editor. To print your output you can copy it to the CP/M list device using:

PIP LST:=OUTPUT.DAT.

Multiple output files can be printed using a command like:

PIP LST:=OUT1.DAT,OUT2.DAT,

Sending formatted output to a disk file causes programs to execute faster.

The required changes to the formatted disk write routine DSKFWR are shown in Listing 2.

Maynard Brandsma, P.O. Box 374, Drango, CO 81301

LISTING 1. Modification to DSKDRV.MAC to ignore line feeds in formatted disk reads. The routine shown, DSKIN, is part of the lengthy DSKDRV.MAC file. The CPI and JZ instructions inserted near the end cause DSKIN to ignore line feeds in the input file.

;			
; DISK	INPUT	ROUTINE	
; .			
DSKIN:			
	CALL	GTBOFF	;Buffer.offset(LUN)
	ORA	A	;BUFFER EMPTY?
	CZ	REDBUF	;YES, REFIL
	RC		;EOF
	DCR	M	;DECR. # LEFT
	LXI	H, \$FLBUF-2	
	DAD	D	
	DAD	D	;GET \$FLBUF PTR
	CMA		
	ADI	129	;128-#LEFT=OFFSET
	ADD	М	
	MOV	E,A	
	INX	Н	
	MVI	Α,Ο	
	ADC	М	
	MOV	D,A	
	LDAX	D	;GET CHAR
			patch to ignore line feeds in input
	CPI	12Q	;line feed?
	JZ	DSKIN	;yes, ignore it
			end patch
	ORA	A	
	RET		
LISTI	NG 2	Modification to	DSKDRV.MAC to add line feeds and form feeds in
11011			writes. The routine shown, DSKFWR is part of
			file. Replace the section indicated (routine
		CHE DOKDRY . MAC	The, Replace the section indicated (fourthe

DSKFW2) with the patch shown in Listing 3.

FORMATTED WRITE

:

;				
DSKFWR:				
	MVI CALL	C, MD.OUT OPNCHK	;OPEN FILE IF NEEDED	
	XRA	A	, OPEN FILE IF NEEDED	
	STA	\$DSKER	;CLEAR COUNT	
	LDA	\$BL	;GET # TO WRITE	
	ORA	A		
	RZ	; IGNORE NULI	BUFFERS	
	LDA ORA	\$BL A		,
	JP	DSKFW0		
	CALL	\$ERR	;Warn User of	
	DB	OBOVF	; Output Buffer Limit Ex	
CONDUC.	MVI	A,127	; and truncate to 127 by	tes.
DSKFW0:	CALL	RNDCHK	;If Rnd Mode, Set offset	to 0
	LHLD	\$BF	; Get buffer ptr	
;				
*****	*****	*****	****	
;			;	***
DSKFW2:		PSW	SAVE COINT	*** REPLACE *** THIS
	PUSH MOV	A,M	; SAVE COUNT	*** SECTION
	CALL	DSKOUT	SEND OUT BYTE	*** WITH
	INX	H	; Increment buffer ptr	*** PATCH
	POP	PSW	; Retrieve count	*** GIVEN IN
	DCR	A	; Decrement count	*** LISTING 3
	JNZ	DSKFW2	; One more time	***
, : ******	******	****	*****	
;				
DSKWDN:	MVI	A,15Q		
	CALL	DSKOUT	;PUT OUT <cr></cr>	
	CALL	GTMODE	;Mark Mode Byte with	
	MOV	MD.WRT M.A	; Write-Data-in-Buffer.	
	LDA	\$DSKER	;GET \$DSKEROR STATUS	
	ORA	A	;ERROR?	
	RZ	;NO		
	STC RET	;YES		
LISTIN	G 3.	Patch to be i	nserted where shown in Listin	ng 2.
,		for formattad	writes to disk	
; begin	patch	for formatted		
			ol for formatted output to di	sk files
	adds c DCR		decrement buffer length	
	DCR PUSH	arriage contro A PSW		
	adds c DCR PUSH MVI	carriage contro A PSW A,15Q	;decrement buffer length ;and save it	
	adds c DCR PUSH MVI CALL	carriage contro A PSW A,15Q DSKOUT	;decrement buffer length ;and save it ;output carriage return	1
	adds c DCR PUSH MVI	carriage contro A PSW A,15Q	;decrement buffer length ;and save it	1
	adds c DCR PUSH MVI CALL MOV	carriage contro A PSW A,15Q DSKOUT A,M	;decrement buffer length ;and save it ;output carriage return	IFFER
	a adds c DCR PUSH MVI CALL MOV CPI JZ CPI	carriage contro A PSW A,15Q DSKOUT A,M "+"	;decrement buffer length ;and save it ;output carriage return ;GET IST CHARACTER IN BU ;NO PAPER ADVANCE IF IST) JFFER C CHAR = "+"
	a adds c DCR PUSH MVI CALL MOV CPI JZ CPI JNZ	carriage contro A PSW A,15Q DSKOUT A,M "+" DSKFW2 "1" DSKFW1	;decrement buffer length ;and save it ;output carriage return ;GET 1ST CHARACTER IN BU) JFFER C CHAR = "+"
	a adds c DCR PUSH MVI CALL MOV CPI JZ CPI JNZ MVI	carriage contro A PSW A,15Q DSKOUT A,M "+" DSKFW2 "1" DSKFW1 A,14Q	;decrement buffer length ;and save it ;output carriage return ;GET 1ST CHARACTER IN BU ;NO PAPER ADVANCE IF 1ST ;NO PAGE ADVANCE IF 1ST	YFFER CHAR = "+" CHAR. NOT "1"
	a adds c DCR PUSH MVI CALL MOV CPI JZ CPI JNZ MVI CALL	carriage contro A PSW A,15Q DSKOUT A,M "+" DSKFW2 "1" DSKFW1 A,14Q DSKOUT	;decrement buffer length ;and save it ;output carriage return ;GET IST CHARACTER IN BU ;NO PAPER ADVANCE IF IST	YFFER CHAR = "+" CHAR. NOT "1"
; patch	a adds c DCR PUSH MVI CALL MOV CPI JZ CPI JNZ MVI	carriage contro A PSW A,15Q DSKOUT A,M "+" DSKFW2 "1" DSKFW1 A,14Q	;decrement buffer length ;and save it ;output carriage return ;GET 1ST CHARACTER IN BU ;NO PAPER ADVANCE IF 1ST ;NO PAGE ADVANCE IF 1ST	YFFER CHAR = "+" CHAR. NOT "1"
; patch	adds c DCR PUSH MVI CALL MOV CPI JZ CPI JNZ MVI CALL JMP	carriage contro A PSW A,15Q DSKOUT A,M "+" DSKFW2 "1" DSKFW1 A,14Q DSKOUT	;decrement buffer length ;and save it ;output carriage return ;GET 1ST CHARACTER IN BU ;NO PAPER ADVANCE IF 1ST ;NO PAGE ADVANCE IF 1ST	YFFER CHAR = "+" CHAR. NOT "1"
; patch	adds c DCR PUSH MVI CALL MOV CPI JZ CPI JNZ MVI CALL MVI CALL	A PSW A,15Q DSKOUT A,M "+" DSKFW2 "1" DSKFW1 A,14Q DSKOUT DSKFW2 A,12Q DSKOUT	;decrement buffer length ;and save it ;output carriage return ;GET 1ST CHARACTER IN BU ;NO PAPER ADVANCE IF 1ST ;NO PAGE ADVANCE IF 1ST ;INSERT FORM FEED IF 1ST ;CARRIAGE CONTROL ;ADVANCE PAPER 1 LINE	YFFER CHAR = "+" CHAR. NOT "1"
; patch	a adds c DCR PUSH MVI CALL MOV CPI JZ CPI JNZ MVI CALL JMP MVI CALL MOV	carriage contro A PSW A,15Q DSKOUT A,M "+" DSKFW2 "1" DSKFW2 "1" DSKFW1 A,14Q DSKOUT DSKFW2 A,12Q DSKOUT A,M	;decrement buffer length ;and save it ;output carriage return ;GET 1ST CHARACTER IN BU ;NO PAPER ADVANCE IF 1ST ;NO PAGE ADVANCE IF 1ST ;INSERT FORM FEED IF 1ST ;CARRIAGE CONTROL ;ADVANCE PAPER 1 LINE ;GET CHARACTER BACK	YFFER CHAR = "+" CHAR. NOT "1"
; patch	a adds c DCR PUSH MVI CALL MOV CPI JZ CPI JNZ MVI CALL JMP MVI CALL MOV CPI	carriage contro A PSW A,15Q DSKOUT A,M "+" DSKFW2 "1" DSKFW2 "1" DSKFW1 A,14Q DSKOUT DSKFW2 A,12Q DSKOUT A,M "0"	;decrement buffer length ;and save it ;output carriage return ;GET 1ST CHARACTER IN BU ;NO PAPER ADVANCE IF 1ST ;NO PAGE ADVANCE IF 1ST ;INSERT FORM FEED IF 1ST ;CARRIAGE CONTROL ;ADVANCE PAPER 1 LINE	YFFER CHAR = "+" CHAR. NOT "1"
; patch	a adds c DCR PUSH MVI CALL MOV CPI JZ CPI JNZ MVI CALL JMP MVI CALL MOV CPI JNZ	carriage contro A PSW A,15Q DSKOUT A,M "+" DSKFW2 "1" DSKFW2 "1" DSKFW1 A,14Q DSKOUT DSKFW2 A,12Q DSKOUT A,M "0" DSKFW2	;decrement buffer length ;and save it ;output carriage return ;GET 1ST CHARACTER IN BU ;NO PAPER ADVANCE IF 1ST ;NO PAGE ADVANCE IF 1ST ;INSERT FORM FEED IF 1ST ;CARRIAGE CONTROL ;ADVANCE PAPER 1 LINE ;GET CHARACTER BACK ;	YFFER CHAR = "+" CHAR. NOT "1"
; patch	a adds c DCR PUSH MVI CALL MOV CPI JZ CPI JNZ MVI CALL JMP MVI CALL MOV CPI	carriage contro A PSW A,15Q DSKOUT A,M "+" DSKFW2 "1" DSKFW2 "1" DSKFW1 A,14Q DSKOUT DSKFW2 A,12Q DSKOUT A,M "0"	;decrement buffer length ;and save it ;output carriage return ;GET 1ST CHARACTER IN BU ;NO PAPER ADVANCE IF 1ST ;NO PAGE ADVANCE IF 1ST ;INSERT FORM FEED IF 1ST ;CARRIAGE CONTROL ;ADVANCE PAPER 1 LINE ;GET CHARACTER BACK	N T CHAR = "+" CHAR. NOT "1" T CHAR = "1"
; patch ; DSKFW1:	a adds c DCR PUSH MVI CALL MOV CPI JZ CPI JNZ MVI CALL MOV CPI JNZ MVI CALL MOV CPI JNZ MVI CALL MOV CPI JNZ	carriage contro A PSW A,15Q DSKOUT A,M "+" DSKFW2 "1" DSKFW2 A,14Q DSKOUT DSKFW2 A,12Q DSKOUT A,M "0" DSKFW2 A,12Q DSKOUT PSW	<pre>;decrement buffer length ;and save it ;output carriage return ;GET 1ST CHARACTER IN BU ;NO PAPER ADVANCE IF 1ST ;NO PAGE ADVANCE IF 1ST ;INSERT FORM FEED IF 1ST ;CARRIAGE CONTROL ;ADVANCE PAPER 1 LINE ;GET CHARACTER BACK ; ;LINE FEED</pre>	N T CHAR = "+" CHAR. NOT "1" T CHAR = "1"
; ; DSKFW1: DSKFW2:	adds c DCR PUSH MVI CALL MOV CPI JZ CPI JNZ MVI CALL MOV CPI JNZ MVI CALL MOV CPI JNZ MVI CALL POP INX	A PSW A,15Q DSKOUT A,M "+" DSKFW2 "1" DSKFW2 A,14Q DSKFW1 A,14Q DSKFW2 A,12Q DSKFW2 A,12Q DSKFW2 A,12Q DSKFW2 A,12Q DSKFW2 A,12Q DSKFW2 A,12Q DSKFW2	<pre>;decrement buffer length ;and save it ;output carriage return ;GET IST CHARACTER IN BU ;NO PAPER ADVANCE IF IST ;NO PAGE ADVANCE IF IST ;INSERT FORM FEED IF IST ;CARRIAGE CONTROL ;ADVANCE PAPER 1 LINE ;GET CHARACTER BACK ; ;LINE FEED ;IF IST CHAR = "O", ADVA ;GET LENGTH BACK ;INCREMENT POINTER</pre>	N FFER C CHAR = "+" CHAR. NOT "1" C CHAR = "1" NCE PAPER ANOTHER LI
; ; DSKFW1: DSKFW2:	adds c DCR PUSH MVI CALL MOV CPI JZ CPI JNZ MVI CALL JMP MVI CALL MOV CPI JNZ MVI CALL MOV CPI JNZ MVI CALL MOV CPI JNZ	A PSW A,15Q DSKOUT A,M "+" DSKFW2 "1" DSKFW1 A,14Q DSKFW1 A,14Q DSKFW2 A,12Q DSKOUT A,M "O" DSKFW2 A,12Q DSKOUT PSW H	<pre>;decrement buffer length ;and save it ;output carriage return ;GET 1ST CHARACTER IN BU ;NO PAPER ADVANCE IF 1ST ;NO PAGE ADVANCE IF 1ST ;INSERT FORM FEED IF 1ST ;CARRIAGE CONTROL ;ADVANCE PAPER 1 LINE ;GET CHARACTER BACK ; ;LINE FEED ;IF 1ST CHAR = "O", ADVA ;CET LENCTH BACK ;INCREMENT POINTER ;RETURN IF NO MORE CHAR.</pre>	N FFER C CHAR = "+" CHAR. NOT "1" C CHAR = "1" NCE PAPER ANOTHER LI
; ; DSKFW1: DSKFW2:	adds c DCR PUSH MVI CALL MOV CPI JNZ MVI CALL JMP MVI CALL MOV CPI JNZ MVI CALL MOV CPI JNZ MVI CALL POP INX RZ PUSH	A PSW A,15Q DSKOUT A,M "+" DSKFW2 "1" DSKFW1 A,14Q DSKOUT DSKFW1 A,14Q DSKOUT DSKFW2 A,12Q DSKOUT A,M "0" DSKFW2 A,12Q DSKOUT PSW H PSW	<pre>;decrement buffer length ;and save it ;output carriage return ;GET 1ST CHARACTER IN BU ;NO PAPER ADVANCE IF 1ST ;NO PAGE ADVANCE IF 1ST ;INSERT FORM FEED IF 1ST ;CARRIAGE CONTROL ;ADVANCE PAPER 1 LINE ;GET CHARACTER BACK ; ;LINE FEED ;IF 1ST CHAR = "O", ADVA ;CET LENCTH BACK ;INCREMENT POINTER ;RETURN IF NO MORE CHAR. ;SAVE CHARACTER COUNT</pre>	N S CHAR = "+" CHAR. NOT "1" S CHAR = "1" NCE PAPER ANOTHER LI
; ; DSKFW1: DSKFW2:	adds c DCR PUSH MVI CALL MOV CPI JZ CPI JNZ MVI CALL MOV CALL MOV CPI JNZ MVI CALL POP INX RZ PUSH MOV	A PSW A,15Q DSKOUT A,M "+" DSKFW2 "1" DSKFW2 A,14Q DSKFW1 A,14Q DSKFW2 A,12Q DSKOUT A,M "O" DSKFW2 A,12Q DSKFW2 A,12Q DSKOUT PSW A,M	<pre>;decrement buffer length ;and save it ;output carriage return ;GET 1ST CHARACTER IN BU ;NO PAPER ADVANCE IF 1ST ;NO PAGE ADVANCE IF 1ST ;INSERT FORM FEED IF 1ST ;CARRIAGE CONTROL ;ADVANCE PAPER 1 LINE ;GET CHARACTER BACK ; ; ;LINE FEED ;IF 1ST CHAR = "O", ADVA ;CET LENCTH BACK ;INCREMENT POINTER ;RETURN IF NO MORE CHAR. ;SAVE CHARACTER COUNT ;FETCH NEXT CHARACTER</pre>	N YFFER C CHAR = "+" CHAR. NOT "1" C CHAR = "1" NCE PAPER ANOTHER LI
; ; DSKFW1:	adds c DCR PUSH MVI CALL MOV CPI JNZ MVI CALL JMP MVI CALL MOV CPI JNZ MVI CALL MOV CPI JNZ MVI CALL POP INX RZ PUSH	A PSW A,15Q DSKOUT A,M "+" DSKFW2 "1" DSKFW1 A,14Q DSKOUT DSKFW1 A,14Q DSKOUT DSKFW2 A,12Q DSKOUT A,M "0" DSKFW2 A,12Q DSKOUT PSW H PSW	<pre>;decrement buffer length ;and save it ;output carriage return ;GET 1ST CHARACTER IN BU ;NO PAPER ADVANCE IF 1ST ;NO PAGE ADVANCE IF 1ST ;INSERT FORM FEED IF 1ST ;INSERT FORM FEED IF 1ST ;GET CHARACTER BACK ; ; ;LINE FEED ;IF 1ST CHAR = "O", ADVA ;GET LENGTH BACK ;INCREMENT POINTER ;RETURN IF NO MORE CHAR ;SAVE CHARACTER COUNT ;FETCH NEXT CHARACTER ;INCREMENT BUFFER POINTE</pre>	N YFFER C CHAR = "+" CHAR. NOT "1" C CHAR = "1" NCE PAPER ANOTHER LI
	adds c DCR PUSH MVI CALL MOV CPI JZ CPI JNZ MVI CALL MOV CPI JNZ MVI CALL POP INX RZ PUSH MOV INX	A PSW A,15Q DSKOUT A,M "+" DSKFW2 "1" DSKFW2 A,14Q DSKOUT DSKFW2 A,12Q DSKOUT A,M "O" DSKFW2 A,12Q DSKOUT PSW H PSW A,M H	<pre>;decrement buffer length ;and save it ;output carriage return ;GET 1ST CHARACTER IN BU ;NO PAPER ADVANCE IF 1ST ;NO PAGE ADVANCE IF 1ST ;INSERT FORM FEED IF 1ST ;CARRIAGE CONTROL ;ADVANCE PAPER 1 LINE ;GET CHARACTER BACK ; ; ;LINE FEED ;IF 1ST CHAR = "O", ADVA ;CET LENCTH BACK ;INCREMENT POINTER ;RETURN IF NO MORE CHAR. ;SAVE CHARACTER COUNT ;FETCH NEXT CHARACTER</pre>	N YFFER C CHAR = "+" CHAR. NOT "1" C CHAR = "1" NCE PAPER ANOTHER LI
; ; DSKFW1: DSKFW2:	adds c DCR PUSH MVI CALL MOV CPI JZ CPI JNZ MVI CALL MOV CPI JNZ MVI CALL POP INX RZ PUSH MOV INX CALL	A PSW A,15Q DSKOUT A,M "+" DSKFW2 "1" DSKFW2 A,14Q DSKFW1 A,14Q DSKFW2 A,12Q DSKOUT DSKFW2 A,12Q DSKOUT DSKFW2 A,12Q DSKOUT PSW H PSW A,M H DSKOUT	<pre>;decrement buffer length ;and save it ;output carriage return ;GET IST CHARACTER IN BU ;NO PAPER ADVANCE IF IST ;NO PAGE ADVANCE IF IST ;INSERT FORM FEED IF IST ;INSERT FORM FEED IF IST ;GARRIAGE CONTROL ;ADVANCE PAPER 1 LINE ;GET CHARACTER BACK ; ; ;LINE FEED ;IF IST CHAR = "O", ADVA ;GET LENCTH BACK ;INCREMENT POINTER ;RETURN IF NO MORE CHAR. ;SAVE CHARACTER COUNT ;FETCH NEXT CHARACTER ;INCREMENT BUFFER POINTE ;SEND OUT CHARACTER</pre>	N YFFER C CHAR = "+" CHAR. NOT "1" C CHAR = "1" NCE PAPER ANOTHER LI

Mike's

NorthStar, S-100 and CP/M-compatible Software

16, 52, 82 and 112 Megabyte (formatted) 5¹⁄₄" Winchester Drives for NorthStar™ Horizon[™] and Teletek[™] S-100 Board-based Systems.

Single- or multiple-user operating systems support both CP/M® and NorthStar DOS-type environments on same hard disk:

Morrow[®] Micro Decision[™] Owners: 16 Megabyte (formatted) 5¼" Winchester Drive Subsystem and Z/OS CP/M hard Disk Operating System\$1995 Features segmentation of hard disk (a large number of "drives" of different sizes) and userfriendly menu system.

NorthStar-compatible High-speed BASIC language for CP/M:

baZic® for CP/M\$150 Programs written in NorthStar BASIC can run under CP/M-80 on other Z80-based machines with few or no changes to code. Includes baZicto-ASCII-to-baZic conversion utility. Requires Z80, CP/M-80.

NorthStar DOS-to-CP/M Transfer Utility:

Modular Accounting Series:

General Ledger	\$120
Accounts Receivable	\$120
Accounts Payable	\$120
Payroll	\$120
All Four	\$395
(MAS requires baZic, Z80, CP/M-80 or M	ficro-
DoZ, 48K TPA, two 160K drives and 24 r	ow X
80 column cursor-addressable CRT for o	pera-
tion.)	•

Vertical Market Applications for: Pharmacies • Oil/Gas Producers • Trucklines Contractors • Utility Billing • Vegetable Packers Cotton Gins • Grain Elevators • Feedlots Livestock Auctions

Dealer and OEM discounts available. For more information contact:

Micro Mike's, Inc. 3015 Plains Blvd. Amarillo, Texas 79102 806-372-3633 CIRCLE 15 ON READER SERVICE CARD


NorthStar "" and Horizon "" are trademarks of NorthStar Computers. CPYM* is a registered trademark of Dipital Research, Inc. Teletek* is a registered trademark of Teletek. Morrow * and Micro Decision "" are trademarks of Morrow, Inc. baZie*, "MicroDoZ*, COPYALL*, JOEDOS/JOESHARE*, MDZ/OS'', Z/OS'" and Modular Accounting Series' " are trademarks of Micro Mike's, Inc.

Authoritative

The authority, Peter Norton, takes a stand on the Microsoft Disk Operating system and has created a compendium of information on DOS unavailable elsewhere. Over sixty computers use MS-DOS or a related version, so this book will serve as a welcome reference for the PC at home or in the office.

With handholding examples and explanations of MS-DOS, Peter Norton includes chapters on Fundamentals of DOS Commands, Getting the Most of DOS Editing Keys, What You Need to Know about Diskettes and File Formats Programming Languages, Batch Files, and Copy Protection. Norton gives expert advice on copy protection and software selection. For both the novice and the expert, he provides a glossary and a summary of commands for easy reference.

Peter Norton has earned his reputation as the authority on the IBM PC resulting from years in the field, articles in major magazines, lectures, interviews and consulting work. The expertise gleaned by Norton appears within the pages of his two books and benefits the reader and his PC.



"MS-DOS and PC-DOS: User's Guide" Peter Norton 1983/250pp/paper/ISBN 0-89303-645-5/D6455-2/\$15.95 "Inside the IBM PC" Peter Norton 1983/320pp/paper/ISBN 0-89303-556-4/D5564-2/\$19.95 Book/Diskette 1983/ISBN 0-89303-558-0-D5580-8/\$79.95 The book that has become the final companion to the machine, "Inside the IBM PC: Access to Advanced Features and Programming" illuminates the inner workings of the machine while demonstrating how both beginning and advanced programmers can take advantage of the many features offered by the PC. Norton also explains how the ROM is allocated for BASIC and BIOS. He explores the RAM for functions like the monochrome and color monitor displays and shows how the assembler can be integrated into Pascal and BASIC to access more power from the IBM PC.

And, the authority is brought to you by The Brady Co., publishers of the personal library for the personal computer. You will find both volumes at retail bookstores and computer dealers, nationwide. Or, call toll free 800 638-0220 for information.

CIRCLE 34 ON READER SERVICE CARD

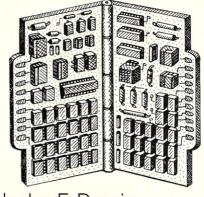


The PC Specific Library

Brady Co. A Prentice-Hall Company, Bowie, Maryland

Systems reviews Systems SIO-4-I/O Board

This intelligent four-line serial I/O board, first designed for UNIX, performs well under CP/M-80



by Ian F. Darwin



here's a new and improved way of connecting terminals and printers to your S-100 system. The Dual Systems "SIO4/DMA" intelligent four-line

serial input/output board was designed from the ground up with UNIX in mind, but can be used quite well with CP/M-80, as this article shows.

In fact, if you have a Dual Systems System/83 UNIX computer (see review in the September 1983 issue) and are technically inclined, you could alternate between CP/M 80 and UNIX as I do. Pull the 68000 CPU card, install an 8085 or Z80 CPU board, and change disks. The listing describes the portion of BIOS for the console; a BIOS for the floppy disk controller can be ordered from CompuPro (the secret is out; Dual uses a CompuPro floppy disk controller). Here's how to use the SIO4/DMA with CP/M, but first—the hardware.

The SIO4/DMA board

Like most Dual boards, the SIO4 is very well designed and built. It uses 24bit (or 16-bit) addressing, has vectored interrupt lines, is a temporary master (the TMA interface), can handle a CPU

clock up to 8 MHz, and will insert from 1 to 16 wait states as needed. There is support on board for XON/XOFF protocol if you want it, for printers with a "buffer full" signal, and direct access to the USARTs. The serial line drivers are claimed to conform fully to the RS-232 signal standard. The SIO4 has a limited ability to do synchronous I/O (this could be used with high-speed intercomputer communications). Each line can be wired for a terminal or a modem (DTE or DCE). Vectored interrupts on the VIO lines can be sent for "character ready" in the FIFO and/or DMA output complete. The baud rate on each channel is settable under software control. In fact, for simple serial applications, that's all the programmer has to do, because the board itself is intelligent. It has an 8085 processor on board; the 8085 implements buffering of characters on input and DMA on output. This 8085, and its 2K of software in EPROM (2716), also takes care of initializing the USARTs. A USART is a chip that converts the parallel data from the CPU or system bus into a form suitable for transmission over serial cables to terminals, printers, and modems. The USARTS in the SIO4 are Motorola MC2661s—an extension of the Signetics 2651. And because the 8085 takes care of buffering input and doing DMA on output, the operating system

Dual Systems

Continued from page 103

can tell the board to output an entire line of characters, and have only a single interrupt when the entire line has been sent.

Considerable CPU overhead is freed up for productive use by application programs.

However, CP/M-80 does not know how to utilize such a powerful board, since there is no call to the BIOS to write a line to the console. The developer of the CP/M system assumed that serial I/O boards would never be smarter than they were in 1975 on the particular system he was using. So the BDOS part of CP/M forcibly breaks a call to "write a line on the console" into multiple BIOS calls to "write a character to the console." You could easily write a BIOS routine to send one character at a time to the DMA output processor. Fortunately, the board designer thought to allow you direct access to the USARTs, so the BIOS can just treat the output operation like any non-DMA I/O card. This is what my BIOS does.

The SIO4/DMA also has two modes for doing input. One buffers incoming characters in a FIFO queue (FIFO stands for "First-In, First-Out"). The other is a conventional polled I/O mode. The FIFO mode means that the operating system does not have to read characters as fast as you type them. Since the Godbout BIOS is not interrupt driven, you cannot "type ahead" when using the Godbout "Interfacer 1" serial card (which Dual used in their early systems as the "SIO2" card). If you have a Dual SIO4/DMA card, you can type ahead up to 256 characters while your application is executing. Although the characters are not echoed until they are actually read by the program or by CP/M, it's still quite an improvement! The usual editing characters work as you'd expect. But once you've typed RETURN, the command is on its way! A control-C on a subsequent line will not be seen by CP/M until it reads the line. Thus you might occasionally need to hit RESET if you enter a command and then realize that it will have deadly effects on your files

The big difference between the SIO4/DMA and most other cards only shows up in the 'FIFO input' mode of operation. When operating with the FIFO turned on, the SIO4/DMA provides a single input channel for all incoming characters! This shows clearly how well the DUAL designer anticipated the needs of a multitasking, multiuser operating system such as UNIX, in which a single "device driv-

in

ani

ret


ipdt

7fh


SIO4.ASM--CP/M-80 BIOS routines for Dual Systems Corp SIO4-DMA with line Ø as the console. This version uses FIFO input, direct output to USART. ; ; Other ports on board can NOT be used for input with this simple ; interface, as there is but a single multiplexed input channel. This version by Ian Darwin, based on some examples in the Dual systems manual for the Sio4/DMA board. ; Dual Systems, 2530 San Pablo Ave, Berkeley CA 94702. ;where their UNIX driver puts it. sio4base equ 20H sio4base+@ ;address for DMA-addr DADR eau sio4base+3 ; receiver control. rct1 equ Address for DMA byte count ;MSB toggles ^S/^O onboard; LSB halts output DBYC sio4base+4 equ STRTSTOP equ sig4base+6 sio4base+7 ;address for DMA control DCTL equ ;USART data UDATA sio4base+8 equ sio4base+09 ;USART status. USTAT equ sio4base+10 ;USART mode address EPMØ equ EPCM sio4base+11 ;USART command address. sio4base+12 ;input fifo status equ IPST equ ; input fifo data. IPDT equ sio4base+13 sio4base+15 ;address for line selection LNSEL equ ;bit to start transfer in dtcl strt eau 1 ;bit to enable receiver in rctl. reven equ 2 40h ;bit to indicate completion in dtcl done equ ; bit in ipst to indicate char in fifo. chrdy 40h equ TxRdy equ 1 ;bit in ustat says prev char still outbound ;line zero on board is console. ConLin equ Ø CONSOLE INITIALIZATION ; initialize line Ø for console. coninit: mvi a, ConLin ;line zero out lnsel ;select line zero. mvi a,rcven ;enable fifo for out rct1 this line. ; code for 9600 baud b,Ødh mvi in epcm ;ensure mode reg one in epmØ ; is next, and read it. mvi a,@fh ana b ;get baud rate only ;save baud rate ;read mode register 2 mov b.a epm@ in ; remove old baud rate ani cføh ora b :OR in new baud rate mov b,a ;save in B epmø ;read mode reg 1 again in a,b ;get new data for mode mov epmſ ; register 2, and write to it. out ret CONSOLE OUTPUT call with character in C. sends output directly to usart. conout: mvi a,ConLin ;get line number ; and select. out lnsel ;get current status of usart. conota: in ustat ; is previous char finished outputting? ani TxRdy ;no, spin a while. jz conota ;yes, get this output char into `A'. ;and send it! mov a,c out udata ret CONSOLE STATUS ; return a=00 if no char ready, a=FF if char ready. const: do not select line here as we are reading from FIFO. ; ;see if char ready. in ipst ani chrdy conavail jnz a,Ø mvi ret conavail: mvi a,255 ;say char ready ret CONSOLE INPUT ; gets a char (waiting if need be); returns it in A conin: do not select line here since we are reading from FIFO. conina: ;get status in ipst chrdy ; is char ready yet? ani ;no, try again (and again ...) conina jz

;read the char into A

;mask off parity bit (sorry...)




Uncompromising Additions to your S-100/IEEE-696 BUS



DUAL GPIB-488 INTERFACE BOARD

A Stand-Alone, Independently Controlled Dual Channel IEE-488 I/O Processor. Interface Activity Modes for Controllerin-Charge, Controller Assigned or Terminal Bus Slave, and all Interface Functions are handled transparent to Host System CPU through an on-board CPU and DMA controller. User Friendly operation.


A&T, P/N 52748-800-102 \$795.00



RGB VIDEO-512 COLOR GRAPHICS BOARD

Programmable resolution up to 512 x 512 pixels with 4 local video planes and on-board graphics processor. Color mapper allows 18 colors from a palette of 4096. Light pen input. Plus more ...

A&T, P/N 52748-300-101 \$985.00



12-BIT A-D-A CONVERTER BOARD

8 Channel A-D: 12 microsec. Conversion, 50KHz Sample Rate, Programmable Gains, Offset and Diff./Single Modes.


8 Channel D-A: 2 microsec. Settling, Bipolar V or Unipolar I Output. Programmable Reference levels, Dual-Ported Channel Refresh RAM. 16/8-Bit Data Transfers via I/O or Memory Mapped A&T, P/N 52748-900-101 \$455.00

MULTI-FUNCTION I/O BOARD A&T, P/N 52748-100-101 \$325.00 SMART PROTOTYPING KIT P/N 52748-400 \$60.00

128K × 8/64K × 16 CMOS STATIC RAM MODULE AST. P/N 52748-650-128 5825.00

California residents add 614% sales tax. U.S. Domestic Price, FOB Factory. Prices and Specifications subject to change without notice.


I/O TECHNOLOGY POST OFFICE BOX 2119 CANYON COUNTRY CA 91351 [805] 252-7666 CIRCLE 11 ON READER SERVICE CARD



PERIPHERAL SUPPORT

Two Serial SYNC/ASYNC Ports with RS-232, TTL or Current Loop Outputs, three 8-Bit Parallel Ports, three Timers, Real Time Clock/Calendar and Response Programmable Interrupt Controller. Small Proto Area with +5 and ±12v.

A&T, P/N 52748-150-101 \$395.00



MULTI-PURPOSE PROTOTYPING KIT

Industrial Quality with Plated-Thru holes for Wire-Wrap or Solder projects. Complete with $\pm 5, \pm 12 \vee$ Regulators, Bus Bar, Filter Capacitors, and Manual.

A&T, P/N 52748-450 \$72.00

Gifford has a lock on multiuser CP/M 8-16.

It's 11:00 P.M. Do you know where your files are?

It's great when multiple local and off site users can run any 8- or 16-bit CP/M or MP/M™ program. It's even better when they can share expensive resources like printers, hard disks, and tape drives. Best of all is when they can share your most precious resource – data. Gifford has been delivering systems with all these features for over two years.

But sometimes data is sensitive. How do you keep people from taking more than their fair share?

Gifford adds a new dimension to CP/M security.

With our new security features, you can control what resources and data are shared.

Gifford's proprietary security enhancements include user login with encrypted passwords, control over access rights of modem users, secure electronic mail, and the ability to restrict users to specified terminals, programs, and directory areas. Plus, an audit log utility that keeps a permanent record of system activity. And you also get all the standard security features of Digital Research's MP/M-86.^M

You select the level of security needed to get the best balance between file sharing and file safety.

Unleash productivity with Gifford's Virtual Terminals.

With our Virtual Terminals, each terminal on your system can monitor up to four different programs running concurrently. And at the touch of a key you can switch screens instantly from one program to another.

You could look up an address in dBASE II,[™] jump over to SuperCalc[™] to make some projections, then switch instantly to WordStar[®] to use this information to update a letter. If you forget what's on a screen, just touch a key to refresh your memory. You won't need to go through the distracting process of loading and unloading programs.

And since your Virtual Terminal can run any 8- or 16-bit CP/M or MP/M program, you can choose the best programs for your job from the biggest software library in the world. It's easier than 1, 2, 3!

The Gifford Security Blanket: Total Solutions.

Gifford delivers solutions. This means professional pre-sale consultation, expert system integration with 200 hour system burn-in, complete training, and full after sale support.

For example, our three user CompuPro® based system with a 21megabyte hard disk costs just \$9,990, and can be easily expanded for \$500 per user. This includes MP/M 8-16, SuperCalc, and dBASE II.

Other Gifford solutions include systems with hard disks that range from 5 to 300 megabytes, 4 and 9 track tape backup, printers, plotters, and modems. Single- and multiuser 8086, 68000, and Z-80 based systems are available for immediate delivery, with 80286 and 16032 systems on the way.

Two year warranty protection.

In the unlikely event that you encounter a hardware related problem, we'll replace any defective S-100 part within 24 hours FREE for two full years. But chances are, it can be solved on the Gifford service hotline or diagnosed via modem. All at no cost to you.

Lock in on Gifford Security today.

If total support, training, on site service, obsolescence-proof upgradeable S-100 bus architecture, and complete system security sound appealing, cut the coupon or give us a call. We'll send you a free brochure that tells the whole story. Once you get it you'll see why Gifford has a lock on multiuser CP/M 8-16.

Gifford Computer Systems is a Full Service CompuPro® Systems Center.



GIFFORD COMPUTER SYSTEMS
San Leandro, CA (415) 895-0798
Los Angeles, CA (213) 477-3921
Houston, TX (713) 680-1944
Amherst, NY (716) 833-4758
Telex: 704521

CIRCLE 181 ON READER SERVICE CARD

Dual Systems Continued from page 104

er" controls all occurrences of a particular kind of device (such as all serial lines, all 8" disks, all 5" Winchesters, and so on). Each device in such a group is usually numbered; for example, UNIX might use the names ttyd0, ttyd1, ttyd2 and so on, for the serial lines. If one of the lines is a serial printer, well, to UNIX's device drivers it's still just a TTY line. This all turns out very well for UNIX, but doesn't work quite as neatly in a CP/M BIOS, where each device is a special case, and where all devices are assumed to be independent of each other. So the designers allow you either to use this feature or to access the USARTs directly. And what's more, this feature can be enabled on a line-byline basis! So you could be doing FIFO input from lines 0 and 2, and polled input from lines 1 and 3, or any such combination. That, to me, is versatility.

This explains why the board is priced above conventional serial boards. This board was not intended to compete with nonbuffered serial I/O boards, but was designed as part of Dual's System/83 UNIX product. UNIX began life on DEC hardware, and the

When operating with the FIFO on, the SIO4/DMA provides a single input channel for all incoming characters!

SIO4/DMA has a strong family resemblence to the preferred serial I/O board on DEC equipment, the DH-11.

The only problem I've had with the board is that it hangs my system when I erroneously refer to a nonconnected terminal. Handshaking is implemented using DTR on pin 20 (changeable), and the board will wait until the terminal is ready. The manual describes a way around this for applications in which full handshaking is not used.

Documentation

The manual for the board comes in two parts. Part 1 is written by Dual; it provides an overview, details the switch settings and options, and provides programming information. Part 2 is an extract from the Motorola document on the MC2661 USART; this section gives bit-twiddling details. I found the "programming" section of the Dual manual a little short of examples (only three on 8080 examples). A few details were not explicit; i.e., the baud rate and other parameters to which the on-board processor initializes the USARTs. However, a programmer accustomed to writing BIOS code should be able to handle it. And that's who this manual is written for

The CP/M-80 BIOS

In the FIFO input mode, the Dual SIO4/DMA gives you a single input channel of (possibly typed-ahead) characters. The board returns the line number along with the character, and the BIOS has to sort them out. This version of my BIOS uses the FIFO for console



Dual Systems

Continued from page 107

input (because I like type-ahead), but doesn't have to sort out what character is from which line, because I've only enabled the FIFO from line zero.

To use multiple FIFO input lines, you could implement internal queuing within the BIOS, assigning a character to an input queue based upon its line number. A simpler approach, and one more in keeping with the CP/M BIOS way of doing things, would be to not enable the FIFO and access the USARTs directly. Then input is like any conventional multiline I/O card. And conventional coding techniques could be used within the CP/M BIOS.

Listing 1 contains the SIO4/DMA access routines for simple, console-only access using the FIFO for input, and sending one character at a time to the USART for output. The code for reading characters from the USART would not be much different; the input ports used by ConSt and ConIn become USTAT and UDATA, and the value of ChRdy has to be changed. The overall logic does not change much. The code for the LST: device is similar but contains only the output routines.

To use the code in Listing 1, replace the "Interfacer" access modules in the BIOS with this code. Add a call to

At a glance

- Name: SIO4/DMA intelligent fourport serial input/output board
- Use: Interfacing the IEEE-696/S-100 bus to peripheral devices (terminals, modems, printers, etc.) over serial lines

Price: \$650 assembled and tested, with on-board software

LSI used: 8085 processor, 4 MC2661B USARTS

System: IEEE-696 S-100

Features: Oriented to multiuser systems; optional FIFO buffering of inputs, optional output requests via DMA, optional on-board handling of XON/XOFF.

Dual Systems Corp. 2530 San Pablo Ave. Berkeley CA 94702 (415) 549-3854 **CIRCLE 303 ON READER SERVICE CARD**

"coninit" in the cold boot code (label CBOOT:). Then regenerate the BIOS and system disk using a working CP/M-80 system and the Godbout documentation. If, on a System/83, you want to keep the hard disk for UNIX use only, be sure to disable the code in the BIOS for hard disk access! Enable the floppy controller's BOOT EPROM (Dual UNIX runs with it disabled). Take out the 68000 CPU and put it in a safe place. Install a 8080 or Z80 CPU card with 24-bit addressing and boot the system. (The CPU must have 24-bit addressing, since this is used on all the other cards). You should now be running CP/M from the floppy disk.

I've discussed the SIO4/DMA serial interface card, and shown one waythe hard(ware) way-to run CP/M with Dual Systems' System/83 computer. There are other ways-but that's a topic for another article.


Note: If you're not experienced with S-100 hardware and CP/M BIOS software, then please don't tear apart a Dual Systems' UNIX system yourself. Get your dealer to do the integration and show you how to make the changes. The instructions in this article are intended for the experienced "techie" only.

PUTER COMMUNICATION

29.95

CP/M [®] Software	U.S. DIGIT
A>DBPACK: Data base manage- ment; indexing, sort/search, tabulation, address labels	COPYLINK"
A>DBPACK-II: Advanced data management; payroll, inventory,	Copy programs and data to a different brand computer
large & complex data bases	COPYLINK.
gram; powerful, yet easy to use. A>CPMCPM: Transfer files (any	Top into the world of messages and data files
type) between CP/M computers. A>FILER: Compresses, archives,	COPYLINK is a complete communications software package that comes ready to run on y Use it to talk to another computer to transfer data and programs. Error free.
catalogs & organizes files.	COPYLINK allows you to explore the asploding world of telecommuniations. Send and receive a Access the Source and Computerve. Search databases, get stock quales, much more.
A>MULTED: Multi-file text editor.	COPYLINK is simple enough for the beginner, yet powerful enough for the professional. And no grows with your needs. Program complex interactive sequences to take place outomatically. Avia Log-a operation. Receive data to multiple disks.
CP/M is a registered trademark of Digital Research	Included with each purchase if a FREE 334 page book THE COMPLETE HANDBOOK OF PERSONAL COMPUTER COMMUNICATION by Alfred Globaberener "Gerything you need to go online with the world"
Configured for a wide variety of systems.	Ready to run packages available for:
Disk formats include 8-inch, Osborne, Xerox	Kaypro • Osborne • Morrow Micro Decision • Otrono Attache • Televideo 802
	Pied Piper Z-89 Hard/Soft sector H-89 Hard/Soft sector Ferguson Big board
	IBM PC Columbus Data COMPAQ Victor 9000 Apple II with softcard NEC PC 8000 Victor 820 Sanya North Star Eagle Allos
1227 Color House	Epson QX-10 • 8" S-100 with PMMI modern • 8" S-100 with Hayes modern • Zorba
for I Rechaster NY 14620 I Induiries	Z-100 • LNW80.8" CPM • 8" Standard CPM (includes installation package)
information I Phone: (716)-454-3188 I invited	New formats being added daily. For more information ask your dealer or call
MasterCard, Visa & American Express cards welcome.	U.S. Digital Corporation Complete Package with 1 format 5699-D S.E. International Way Complete Package with any 2 formats
Separately ordered documentation may be returned	Milwaukie, Oregon 97222 Manual and Book only
for full refund within 10 days?	(503) 654-0668 Viso and MasterCard welcome
	TLX RCA 296537 U S D UR Dealer Inc
It's the writing on the wall	
	CIRCLE 108 ON READER SERVICE CARD
┕┯┘┬┘┰┘┰┘┰┘┰┘┰┶┰╧┳┴┰┘┰┷┱┶┰┘╓┘┰┘┰┙┰┷┰┷┲╴	È╤┹ [
CIRCLE 207 ON READER SERVICE CARD	
108 Microsystems March 1984	

If You're an Advanced IBM[™] PC User, You're Ready for



f you are serious about microcomputers and want to untap the host of possibilities offered by your IBM PC, PC TECH JOURNAL is the magazine for you. Brought to you from the publishers of *PC*, PC TECH

T J	ECH DURNAL P.O. Box 2966 Boulder, Colorado 8032	22
YES, please send m	ny PC TECH JOURNA	AL for:
 One year (12 issues Two years only \$43. Three years only \$5 Savings based on full) only \$24.97 and SA .97 and SAVE 27% 67.97 and SAVE 36% one-year subscription pr	VE 17%
Mr./Mrs./Ms		
	please print	8H369
Company	please print	8H369
Address		
Address		
Address	State	Zip
Address City	State ayment enclosed 🗌	Zip Bill me later
Address City CHECK ONE: P2 Charge my:	State ayment enclosed Visa Master	Zip Bill me later Card _Exp. Date

JOURNAL is the definitive authority on how to maximize the potential of your IBM personal computer, as well as develop new applications and face creative new challenges.

WHY A TECHNICAL JOURNAL?

Because:

- PC TECH JOURNAL gives you more than simple problem solving exercises with your PC
- PC TECH JOURNAL tells you how your PC works and how you can get it to do more!
- PC TECH JOURNAL shows you how to tailor your IBM PC to your own needs
- PC TECH JOURNAL gives you information you cannot find anywhere else!

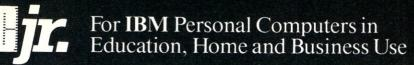
EACH ISSUE IS FULL OF USEFUL ARTICLES ON TOPICS

Such as:

- How to fully exploit BIOS
- Examinations of component hardware available for the IBM PC
- Programming methodologies which exploit the IBM PC's present and potential operating system environments
- Evaluation of the IBM PC's communication protocols and standards: computer to computer connections, terminal emulation, and distributed data processing
- PLUS networking, mass storage and new user development tools

In short, if you have a genuine appetite for state-of-the-art information about your IBM PC, you will want to subscribe to PC TECH JOURNAL today! Just fill in the handy order form!

from the publishers of PC





THE NEW FOUNDATION FOR IBM PERSONAL COMPUTERS

Heren .	For IBM Personal Computers in Education, Home and Business Us	e PO. BOX 2450, Boulder, Colorado 80322
YE One \$14,9	year (12 issues) 77 and SAVE 40%	roductory Subscriber to PC JR. for: Three years d SAVE 44% \$38.97 and SAVE 48%
Mr/Mrs/ Addres	please print	t name in full
City	State	Zip
	CHECK ONE: Payment enclosed Charge My: American Express	Bill me later Visa MasterCard
Card No		Exp. Date
-	Savings based on full one-year Please allow 30 to 60 days	

Fulfill all of your expectations for your IBM personal computer with PCjr, the applications magazine written for you and your household! Whether you're completing your banking from home, cataloging your book, record or recipe collections, teaching your pre-schooler math or the alphabet, preparing your taxes or term papers, or just playing games, PCjr. will enable you to get the most out of all IBM PC's or compatible computers!

PCjr. is written for all members of your household as a tool to utilize your computer to its fullest extent.

SUBSCRIBE TODAY AND SAVE UP TO 35%!

Here the second state of t

All the power of MailMerge with none of the complexity



by Roger C. Schlobin



id you ever expect to hear the words: "MailMerge superceded"? Good old MailMerge, the indispensable add-on to WordStar that allows you to

merge-print, make multiple copies, use command files, boilerplate, insert files, read variables, and all the other good features that have saved users so much tedium for a number of years. Yet, just as MicroPro's SpellStar has been challenged by superior spelling checkers such as The Word Plus, so too has MailMerge fallen under the shadow of MagicBind.

MagicBind offers all the features of MailMerge and much more—all at the same price! The first blessing Magic-Bind brings is a solution to that bitter insecurity that has always plagued WordStar lovers. We all know that dread moment: as you are raving to a wide-eyed audience about the joys of WordStar and all its support programs, a sardonic voice invariably carries from the back of the room: "What about proportional spacing?" Suddenly the WordStar lover, now in a cold sweat, is subject to all the smug vulgarities of Perfect Writer, SpellBinder, and Final Word users. Never mind the fact that these word processors accomplish proportional spacing by spreading out the spaces between the words and thus haven't a real typeset quality. They had it and we didn't!

Now, through both MagicBind and its more limited cousin, MagicPrint, the WordStar user can have true proportional spacing with either a justified or an unjustified right margin. The increments are spread throughout both the spaces and the words, and true centering is finally a reality (no more of one letter sticking out when two words of different lines have only a one-character difference). This comes at an important time: many users are now trying to decide whether or not to update their old MailMerges and WordStars to V3.3, and I expect that many are considering the MicroPro line or the addition of MailMerge. After reading this article, you may find that MagicBind is not only a more useful utility, but a real bargain as well.

Before getting into the many joys of MagicBind, let's take a quick look at the usual requirements. To run MagicBind, you need at least 48K of RAM, WordStar (or another standard ASCII text editor like T/Maker, WordMaster, P/Mate, Magic Wand, or Electric Pen-

The Image Solution

The CAT 1600 Series lets you take full advantage of your color graphics potential.



Plug this powerful color video graphic system into your IEEE-696 bus and watch your computer open its eyes. Exercise your creativity developing new ways to study your world and dis-covering the flexibility of video imaging. Our real time frame grabber gives you instant availability of the image to be pro-cessed. The CAT 1600 is the creative link between machine, man and the world.

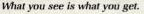
Resolution is the name of the game, and we've got it. Physically you're looking at 512×512 pixels up to 24 bits deep. And that's real color. Now, center on a pixel, any pixel, and roam the screen through an image space as large as 1K×2K. Zoom in and explore a close-up of 32:1, not in the usual quantum leaps of integer zooms, but in smooth logarith-mic steps of 1.1% A smooth zoom ... that's human engineering.

At the heart of the matter is a dedicated 8086 image proces-sor. It blazes a 16 bit wide path through the various memories, lookup tables and image pa-rameters as it executes high level commands from your host processor. Up to 48K of static RAM makes the image processor useful for downloading custom programs from the host.

When it came to adequate memory, we didn't forget. 768KB of dynamic memory gives you plenty of image. Our PROMs have a library of 64K orga-nized into over 130 sophisticated graphics commands such as continuous live digitization, character and shape generation, global image manipulation and animation effects, to relieve the host computer from low level primitives

At your disposal is a palette of 16.7 million colors and 256 shades of gray. Quantized lines or free-hand sketching completes the picture. Use a variety of pen widths, brush strokes, even airbrush! Now imagine what you can do with a superb quality image captured in real time from a color video camera. Contact us for an eye opening demonstration: 935 Industrial Avenue, Palo Alto, CA 94303. 415/856-2500





Extended Processing S100 Boards **BURNER I/O II**

POWER I/O



High performance S100/IEEE-696 smart slave computer with 64K RAM, 3 serial ports, 1 centronic port, comprehensive 4K operating system in EPROM and 1 timer. Host access is through a high speed parallel I/O port. Accepts 256K RAMS when available. Optional ADD-ON board doubles I/O and RAM. Standard software and hardware supports 6 serial ports, 2 parallel ports and 512K of RAM. Entire board is software programmable including all I/O huffer sizes

0	
POWER I/O w/64K and 3S+P:	\$375.00
54K RAM ADD-ON board:	\$175.00
S+P ADD-ON board:	\$195.00
64K and 3S+P ADD-ON board:	\$295.00



Multifunction S100/IEEE-696 board. Complete EPROM programmer handles 5 volt EPROMS: 2508, 2758, 2516, 2716, 2532, 2732, 2732A, 2564, 2764, 27128, 27256. Fully I/O mapped. EPROM selected totally with software. No switches or program modules. Menu driven software supplied in 4K EPROM. 2 independent serial ports with baud rate to 19,200. 1 centronic type parallel port. Memory management for address lines A16-A23

ATO ALO.	
Option A: Full board	\$355.00
Option B: Programmer	\$220.00
Option C: I/O (2S+P)	\$220.00
Option D: Programmer+I/O	\$330.00
Option E: Memory management	\$110.00
Memory management for B or C:	\$ 25.00

All E.P. boards are built with quality components and are fully assembled and tested. Full documentation including schematics and source code listings

ep Extended Processing 3861 Woodcreek Lane, San Jose, Ca, 95117 (408) 249-8248

CIRCLE 142 ON READER SERVICE CARD

MicroScript[™]\$99

State of the Art Text Formatter

- extensible generic markup
- multiline headers, footers, and footnotes
- automatic widow and orphan suppression •
- automatic section numbering •

- •
- automatic bullet, number, and definition lists floating and inline figures left, center, right, or justify text alignment left and right indention with delay and duration
- bold, underscore, and proportional spacing •
- macros and symbols
- multiple input files of unlimited size direct printer control
- •
- format preview
- IDS, Qume, Diablo, NEC, C.ITOH, and all TTY .
- table of contents, index
- multiple columns
- conditional processing



• full cursor control by character, word, or line

- position to top or bottom of window or file
- scroll by line, half window, or full window .
- global or selective find and replace •
- delete by character, word, line, or block
- read external files into current file
- copy, move, and write blocks of text •
- insert, overlay, or wordwrap text • •
- all cursor addressable VDTs

Postpaid within U.S. & Canada, outside U.S. add \$5, CA residents add 61/2%, 8" SS/SD CP/M-86", 5.25" SS/DD PC-DOS.

VISA	<i>MicroType</i> ™ 6531 Crown Blvd., Suite 3A, San Jose, CA 95120	Master Card
	(408) 997-5026	
* CP/M-	86 is a trademark of Digital Research, PC-DOS is a trademark of IBM Cor	poration.

CIRCLE 157 ON READER SERVICE CARD

MagicBind

Continued from page 111 cil), CP/M-80 (a CP/M-86 version is in the works) or SB-80, and a Diablo 630/1650 compatible printer or a NEC Spinwriter. If your equipment satisfies these requirements, you can produce copy that has over 20% more text per page, and many people will not be able to distinguish it from typesetting, especially with a Diablo metal wheel (a small tip: Diablo plastic wheels work well, too).

MagicBind is, as you have probably surmised, a print formatter, among many other things. The new version for WordStar (1.11/W) will run from WordStar's "R" (Run another Program) command. This is a major improvement over the earlier version, which would only run out of CP/M. However, it will not allow you to edit one file and print another at the same time. Given MagicBind's many features, this isn't a serious limitation at all and can easily be overcome with a software or hardware spooler.

What, then, can MagicBind do, in addition to true proportional spacing and centering? For starters, it can do everything MailMerge can: it can respond

MagicBind has all the features of MailMerge and much more—for the same price!

to all of WordStar's embedded print commands except that MagicBind has a more sensitive method of "kerning" or changing pitch, respond to all the standard dot commands (line height, etc.), and do it all easier and much faster. MagicBind can read data files created in WordStar's Document mode, not just the Non document mode, and it skips empty fields in data files automatically. MagicBind's merge commands are also much easier: instead of the ".RV" line and ampersand delimiters, simply identify the data file (created the usual way) and pop in the number of the item of each field wherever it appears. Control-PA, a colon, and the number of the item. That's all there is to it, and there are none of MailMerge's annoying pauses while printing.

MagicBind can also do columns (speaking of another WordStar insecurity), multiple-line headers and "footers," automatic chapter and paragraph numbering, print-time record selection while merging, print-time insertion of formatting commands, and automatic handling of widow/orphan lines. Most of this is accomplished by using double dot (..)commands, allowing a file to have both MailMerge and MagicBind commands in it. As if all this weren't enough, MagicBind also has a system for automatically producing up to 15 footnotes per page with a maximum of 500 characters per note. Since Footnote (Digital Marketing) at \$125 is currently the only program that does this for WordStar, and since it does have limitations that aren't in MagicBind, many users may find this feature, by itself, enough justification to buy the program.

Believe it or not, there's even more! Two very nifty programs are included





PROMPRO-8: KEY PAD OPTION, EPROM SIMULATION MODE Microcomputer Chips: 8748 (H), 8749H, 8750, 8751, 8741, 8742, 8755A SOFTWARE DRIVERS: MDS ISIS, TEKTRONICS 8002, IBM PC, ATARI, APPLE II, CPM, FLEX, TRS-80 DIRECT HOOK UP TO ANY DUMB TERMINAL OR COMPUTER.

DISTRIBUTOR INQUIRY WELCOME.

LOGICAL DEVICES INC.

1321E N.W. 65 Place, Ft. Lauderdale, FL 33309 Phone Orders (305) 974-0967 TWX 510-955-9496

CIRCLE 191 ON READER SERVICE CARD

MagicBind

Continued from page 113 with MagicBind: VERIFY and LA-BEL. VERIFY is used to check the accuracy of data files: no more of the hitand-miss disasters discovered only at print time. LABEL is a real treasure. While installing it, the user specifies the type of labels most frequently used: four across, two across, whatever. This becomes the default (although there are other choices at print time). No more of the excessive dot commands that Mail-Merge demands for label formattingjust a simple control file for the merge with the data file, using the combination of Control-PA, a colon, and the item number.

It's rare to find a program as versatile and as easy to use as MagicBind. The manual is well written: the program's over 60 commands are clearly explained, and the menus are more than helpful. There are instructions for program modifications, and installation is a breeze. There is even room to get very creative with all the program's features.

MagicPrint is a smaller version of MagicBind, with all the print features, but none of the merge capabilities. Considering the \$55 difference, you'd be VERIFY checks data files—no more hit-andmiss disasters at print time!

better off buying MagicBind instead of MagicPrint, unless you don't need the merge program.

Ben O. Jone, the creator of these programs, has also produced an indexing program for MagicBind and MagicPrint, called MagicIndex (necessary since both change the pagination, rendering such programs as StarIndex and Documate/Plus inaccurate in their pagination modes). When bought with MagicBind, MagicIndex is a real steal for only an extra \$45 (as opposed to StarIndex at \$195). Computer EdiType is also working on a communications' program, MagicLink, and on an editor, MagicEditor. If these programs are as well conceived and as well coded as MagicBind, they, too, will be splendid!

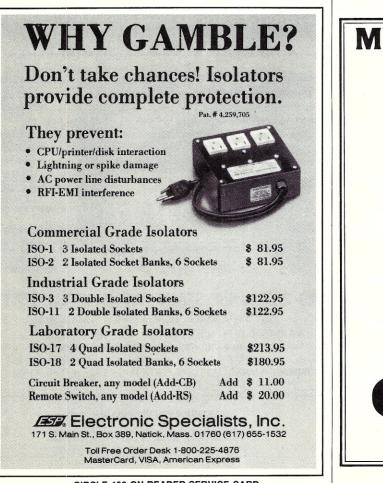
WordStar, MailMerge, and Spell-Star are trademarks of MicroPro International, 33 San Pablo Ave., San Rafael, CA 94903; (415) 499-1200.

Footnote is marketed by Digital Marketing, 2363 Boulevard Circle, Walnut Creek, CA 94595; (415) 938-2880.

MagicBind, MagicPrint, Magic-Index, MagicLink (forthcoming), and MagicEditor (forthcoming) are registered trademarks of Computer EdiType Systems. MagicBind is \$250; Magic-Print, \$195; and MagicIndex, \$150. The MagicBind-MagicIndex package is \$295. All these programs are available through local dealers or Computer EdiType Systems, 509 Cathedral Parkway #10A, New York, NY 10025. (212) 222-8148

CIRCLE 304 ON READER SERVICE CARD

Roger C. Schlobin, 802 Calumet Rd., Chesterton, IN 46304



CIRCLE 102 ON READER SERVICE CARD

114 Microsystems March 1984



CIRCLE 58 ON READER SERVICE CARD

ANNOUNCING CREATIVE COMPUTING's 1984

BUYER'S GUIDE TO PERSONAL COMPUTERS & PERIPHERALS

ADVICE YOU CAN TRUST ON SELECTING PERSONAL COMPUTERS, PERIPHERALS AND ELECTRONIC GAMES

Unless you have the memory of a computer there's no way you can keep track of all the games, programs and peripherals available for your computer. And even if you could, you'd still have a problem figuring out what's best for your needs and how to get the most for your money.

That's why you need the 1984 Buyer's Guide to Personal Computers & Peripherals. It's a comprehensive collection of product reviews and consumer-oriented shopping advice put together by the experts at *Creative Computing* magazine.

You'll get a rundown of what's new on the market. Analysis of new product performance, reliability, operation, applications, cost—even what kind of repair service you can



expect. Easy-to-understand comparisons between different models. Tips on bugs and design problems. Plus "inside" information you won't get from manuals or sales people.

Plug into the 1984 Buyer's Guide to Personal Computers & Peripherals and find out what's hot in...

- Personal computers
- Pocket-sized computers
- Telecomputers
- Disk drives
- Memory expanders
- Word processors
- Dot matrix printers
- Electronic games
- Video game cartridges
- Joysticks and paddles
- Game port extenders
- Color graphics boards
- Speech synthesizers
- Do-it-yourself kits
- And more

You may even discover that you need *less* equipment than you think. The *1984 Buyer's Guide to Personal Computers & Peripherals* helps you avoid overbuying by showing you how to customize your current system.

What else does the 1984 Buyer's Guide to Personal Computers & Peripherals give you? Book reviews, glossaries of new terms, evaluations of batteries for electronic games and calculators, and lots of other useful information.

Don't buy until you've consulted the 1984 Buyer's Guide to Personal Computers & Peripherals! Order your copy today.

Send to: Creative Computing Buyer's Guide CN 1914, Morristown, NJ 07960

Yes! Please rush me Creative Computing's *1984 Buyer's Guide to Personal Computers & Peripherals.* Enclosed is my check or money order for \$3.95 plus \$1 for postage and handling.

(please print)

Ar	/Mı	c/	M	C	
VII.	11411	.D./	TAT	2-	-

Address_

City___

State

tate_____Zip_____ Please make check payable to Creative Computing Buyer's Guide. CA, NJ and NY State residents please add applicable sales tax. Price outside U.S.A. is \$6.

NN6F

SAL/80 from Protools

CROSYSTEMS REVIEWS

Keep your code under control and your programming understandable with SAL/80





n the one hand, structured languages often produce code that isn't too efficient in terms of space and time. On the other hand, assembly haven for unstruc-

languages can be a haven for unstructured, unreadable, but efficient code. If you wanted to provide methods for writing structured assembly code and spent enough time with the macro capabilities of your favorite assembler, you might produce something like SAL/80. Of course, with SAL/80, you can just start writing the code for your program.

The macro library

SAL/80 version 2.1 is a macro library containing a variety of useful macros, including macros for selection (ifelse, case), repetition (while, repeat, loop, do, for-until), flow-of-control (call, conditional calls), and various helpful utilities. It is intended for use with the MAC or RMAC assemblers from Digital Research, and requires a 64K 8080/Z80 system running CP/M 2.2.

The SAL/80 macro libraries contain a good collection of assembly language macros. The manual does not provide the easiest introduction to their use, but with the original source listing provided in the manual and some experimentation, they are usable.

The utility macros in the SAL/80 libraries are, in part, adapted from those in the MAC library on Volume 24 of the CP/M Users' Group, and from other sources. They provide several varieties of console interaction, including console status, character or buffer input/ output, binary converted to ASCII hex for output, and ASCII hex input converted to binary. Binary/hex and binary/decimal conversions are also included.

Utility macros for register/stack and register/memory manipulations, double-register subtracts and compares, and 16×8 -bit multiply and divide routines act as extensions to the assembly language. Block moves, string search within a block, lower-to-upper case conversion, and string comparison macros complete the set of utilities.

Although the utility macros are a kind of bonus in SAL/80, since the package focuses on structured assembly language programming, I would have liked a more complete set of utility macros, including interfacing to all the CP/M functions and a fuller set of string manipulations. The set of utility macros that is provided does not seem to have been as carefully designed and thought out as the set of structured lan-

D DAM
PRAM PERMANENT RAM
256K CMOS STATIC RAM
64K CMOS STATIC RAM LITHIUM BATTERY BACKUP
GUARANTEED TO RUN WITH: MPM CDOS • CROMIX • OASIS • AMOS
CDOS • CROMIX • OASIS • AMOS <u>✓ PLUS:</u> 8/16 BITTRANSFERS • 24-BIT EX ADDRESSING 8-12 MHZ • 2K DESELECTS • RAM-EPROM MIX IEEE 696/S-100 • LOW POWER • FULLY STATIC
LITHIUM BATTERY BACKUP OPTION: Unique POWER-FAIL-SENSE circuit tell processor when bus power is failing, then disables WRITE. Lithium Battery retains memory contents for up to a year. Avoids POWER FAILURE MEMORY CRASHES intelligently.
BG BANK 256S\$1,299 Battery Backup\$79 BG BANK 64S\$399 Battery Backup\$39
BG COMPUTER APPLICATIONS, 206 Brookside, Bryan, Texas 77801. Foreign orders add 20%. (409) 775-5009
CIRCLE 10 ON PEADED SERVICE CARD

CIRCLE 10 ON READER SERVICE CARD

EASI Structural Designs

Structural Design Programs:

Concrete — Beam, Column, Slab (1 way & 2 way) Steel — Beam, Column ^{\$}99^{\$0} each or ^{\$}400^{\$0} Complete Set

Also

Structural Analysis Programs:

Finite Element Method — Frames, (2D – 3D) Trusses, Plates, Grids, Membranes, Out of Core Solver, Thermal, etc.

\$200°° - \$500°°

Critical Path Project Management Programs: Standard Version \$200° Corp. of Engineers Compatible \$200° Complete Set \$300°

EASI Software, Inc.

c/o Henry Camin, Jr. 2891 Livonia Center Road Lima, N.Y. 14485 or telephone (716) 346-2022 or (201) 367-5735

CIRCLE 219 ON READER SERVICE CARD

At Last!

The Premier Data-Comm Package from the CP/M World is Now Available for MS-DOS & CP/M-86

MITE allows access to virtually any information utility such as CompuServe and Dow Jones. MITE can exchange files with a large number of mainframes and microcomputers. MITE is pre-configured for



over 100 microcomputers and supports most popular modems. MITE features an easy-to-use menu system and supports multiple protocols.



Continued from page 116

guage macros. For example, the lack of file-I/O macros forces you to write new code every time, or to write your own macros, or to use macros from yet another source.

Documentation

The SAL/80 manual is (mostly) a hacker's explanation of an approach to programming and an example of that approach. The example uses the SAL/80 macros and assembly language. However, the description focuses on the approach, not the macros. I enjoyed this description as a working example of an approach to programming by one hacker-something that is often described abstractly, but rarely with the depth of concrete detail given here.

The manual includes a section describing the macros. This section is modeled on a syntactic description of a programming language that makes it difficult to see the macros for the syntax. I would like to see this section moved to an appendix (for those who like formal syntax descriptions). It could be replaced with a simple list or index of the macros, followed by single-

page descriptions of the macros, like those often used in language reference manuals. Each page could describe a macro structure and its parameters. This type of description is present, but is difficult to see in the current section.

Why use SAL/80?

Programmer's tools like SAL/80 are measured by a simple question, "Why should I use it?"

SAL/80 can help assembly language programmers by providing code structures that encourage the use of structured programming techniques. Assembly languages can certainly be made friendlier by judicious use of macro libraries (some PDP-11 code seems to consist almost entirely of macros, using the well-developed libraries available for those systems).

If you have the MAC assembler (or RMAC), or if you have to write extremely fast or compact code, SAL/80 may be just the extra advantage you need. Or, if you want to learn about macros, the large collection in SAL/80 could be a useful introduction. Macros are a powerful, exciting feature in any language, and SAL/80 shows how helpful they can be.

you need for the job you want to do. If you decide that MAC or RMAC is what you need, then try SAL/80. It can help to keep your code under control, and your programming understandable. However, if you're trying to pick a structured language for programming, I would recommend a C compiler.

A lengthy "single system license agreement & support contract" of relatively normal format for microcomputers is included. The license does not indicate whether or not a royalty is required if you sell code produced using SAL/80. If you intend to use SAL/80 for serious production of salable software, you will need to negotiate a contract aimed at that production work.

Protools, a division of Newberry Microsystems, is registered with the U.S. Patent Office.


SAL/80 is a trademark of Newberry Microsystems and is available from: Protools, 24225 Summerhill Ave., Los Altos, CA 94022; (415) 948-8007.

Price: \$59 for 8" SD disk, 235-page manual, and one free update. m **CIRCLE 305 ON READER SERVICE CARD**

Mike Barker, 1612 Berlin Rd., Cherry Hill, NJ 08003

Add

Before you buy, decide what tools



C COMPILER

- FULL C
- UNIX* Ver. 7 COMPATABILITY
- NO ROYALTIES ON GENERATED CODE
- GENERATED CODE IS REENTRANT
- C AND ASSEMBLY SOURCE MAY BE INTERMIXED
- UPGRADES & SUPPORT FOR 1 YEAR

C SOURCE AVAILABLE FOR \$2500°

HOST	6809 TARGET	PDP-11*/LSI-11* 8080/(Z80) TARGET TARGET		8088/8086 TARGET
FLEX*/UNIFLEX* OS-9*	\$200.00 WITHOLT 1001 \$350.00 WITH 1001	500.00	500.00	500.00
RT-11*/RSX-11* PDP-11*	500.00	200.00 WITHOUT 350.00 WITH 11041	500.00	500.00
CP/M* 8080/(Z80)	500.00	500.00	500.00 200.00 WITHOUT 350.00 WITH 350.00 WITH 10AT	
PCDOS*/CP/M86* 500.00		500.00	500.00	200.00 WITHOLT 350.00 WITH 10AT

*PCDOS is a trademark of IBM Corp. MSDOS is a trademark of MICROSOFT. UNIX is a trademark of BELL LABS. RT-11/RSX-11/PDP-11 is a trademark of digital Equipment Corporation, FLEX/UNIFLEX is a trademark of Technical Systems consultants. CP/M and CP/M86 are trademarks of Digital Research. OS-9 is a trademark of Microware & Motorola.

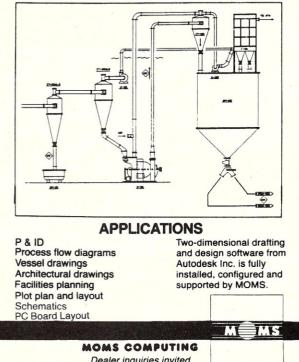
408-275-1659

TELECON SYSTEMS 1155 Meridian Avenue, Suite 218 San Jose, California 95125

CIRCLE 269 ON READER SERVICE CARD

YOUR S-100 PLUS OUR M-1000/S = CAD

M-1000/S CAD subsystem for S-100 includes 512 × 480 color graphics display, digitizer, plotter, all interface boards and cables and RGB monitor.




Building 1055 Fort Cronkhite, Sausalito, California 94965 415 331-2043 CIRCLE 99 ON READER SERVICE CARD

OLD! EXPERIENCED AVAILABLE

The B810/A

256K Dynamic Memory System



FEATURES

- 8/16-Bit Operation
- 24-Bit Extended Addressing
- Port Selection
- FAST! 6MHz & Up

The B810/A RAM is the most costeffective solution for S-100 systems requiring reliability and speed at remarkably low cost. Qualified in a wide range of commercial, industrial and military applications, the B810/A has a 3-year history of field use in some of the harshest environments imaginable without a single failure. Optimized for Z80/Z8000* CPUs, the B810/A is, quite siimply, the fastest and most reliable dynamic memory available

Multi-layer board with full ground and power planes assures noiseless, glitchfree operation. No buried signal traces. Quality: Screw machine contact sockets. Workmanship per MIL-STD-454E. Quality that meets or exceeds MIL-I-45208. Packaging per MIL-81795, Type II. 100% AQL with

- Memory Mapping 5 48K User Banks/Board
- Virtual Memory & Semiconductor Disk Applications

dynamic testing in environmental chambers at 80°C.

Protection: One Year Warranty (three vears for Validated Boards). Upgrades -for revisions made during warranty protects the user's investment.

Compatibility: IEEE-696 standard, the B810/A operates with any Z80 S-100 CPU and supports Oasis*, MP/M*, CP/M 3.0*, TurboDos*, Cromix*, Unix* and other operating systems.

neering support is available for systems integrators and OEMs.

field tested for three years - the end product of experience gained at over 200 beta test sites.

*Oasis is a trademark of Phase One; CP/M and MP/M are trademarks of Digital Research; TurboDos is a trademark of Software 2000; Cromix is a trademark of Cromemco; Unix is a trademark of Bell Labs; 280 and Z8000 are trademarks of Zilog.

> Recommended retail A&T with One Year Warranty Technical Manual \$25 OEM and dealer inquiries invited. Further information on request.



CIRCLE 74 ON READER SERVICE CARD

Support: Extensive applications engi-

Pedigree: The B810/A is not a new product. Introduced in 1981, it has been

Mass Renaming by Filetype

Rename files of one type to a different type using a single command

by George M. Gallen

ne w "H is R or er

ne major problem with the CP/M "REN" command is that you can't REName files of one type to a different type using a single command.

For example, if you wanted to REName all of your .ASM files to be .LIB files, you would have to go and REName them one at a time. You couldn't just type a command like:

REN *.LIB=*.ASM.

In essence this is what RENEXT (Rename extension) does: it will rename all files having a given filetype to files having the same names but a different filetype. Since RENEXT is not a CP/M function built into the operating system, the program must exist in every user area by which it is to be used. Once the program has been assembled (using ASM.COM) and turned into a .COM file (using LOAD.COM or DDT.COM), it can then be executed. To use ED.COM, ASM.COM, DDT.COM, and LOAD.COM, see your CP/M manual. The RENEXT format is:

RENEXT [D:] Sext Dext

where [D:] is the drive you want to rename on (A: to P:). If you don't put one in, then the default drive is assumed. Sext is the SOURCE extension or the extension to search for when renaming. Dext is the DESTINATION extension or the extension to rename to once the source extension is found.

The program will display the filename as it was, and then its new name. If it comes across a filename that already exists, it *will not* rename that file. What it will do is stop execution and beep to let you know that this file already exists under the new extension. A sample session would look like this:

RENEXT ASM LIB (rename all .ASM files to .LIB files) RENAMING TEST.ASM TO TEST.LIB RENAMING RENEXT.ASM TO RENEXT.LIB RENAMING ROUTINES.ASM TO "The Sage IV may well be the best 68000-chip computer on the market"

ary 1984 © Byte Publications,

Have you seen this? Have you seen this?

In January, Byte Magazine referred to the SAGE IV microcomputer as being "... a good candidate for the best available microcomputer, based on the 68000 chip".

We happen to agree and so do the thousands of SAGE users worldwide.

Let us tell you more about it. Contact us at:

702-322-6868 or write us at 4905 Energy Way, Reno, Nevada 89502.



MASS RENAMING		
Continued from page 120		
ROUTINES.LIB		PROGRAM BY GEORGE M GALLEN
		NE SOFTWARE DEV
DONE		; P.O. BOX 17622
		; PHILADELPHIA, PA. 19135
Now, if the file ROUTINES.LIB were		
already on disk, it would look like:		; ANY PROBLEMS OR QUESTIONS ABOUT THIS PROGRAM
alleady off disk, it would look like.		; CAN BE SENT TO THE ABOVE ADDRESS.
RENEXT ASM LIB (rename all	0100	0RG 0100H
ASM files to		START:
	0100 210000	LXI H,O
.LIB files)	0103 39	DAD SP
RENAMING TEST. ASM TO	0104 224803	SHLD STACK
TEST.LIB	0107 216A03	LXI H,STKTOP
RENAMING RENEXT. ASM TO	010A F9	SPHL
RENEXT, LIB	010B 3A5000	; SAVE OLD STACK AND SET A NEW STACK LDA FCB0+1
THE FILE ROUTINES, ASM ALREADY	010E FE20	
EXISTS.	0110 CA1902	JZ BF
	0113 366000	LDA FCB0+17
PROCESSING HALTED. ALL FILES	0116 FE20	CPI ()
MAY NOT BE RENAMED	0118 CA1902	JZ BF
		; CHECK TO SEE IF BOTH EXTENSIONS WERE SUPPLIED
And you are returned to CP/M.	011B 215D00	LXI H,FCBO+1
	011E 112802	LXI D,FCB1+9
If you are on drive A: and you want	0121 010300	LXI B,3
to rename the files on B:, the format is:	0124 CD3D03	CALL LDIR
	0127 215D00 012A 114802	LXI H,FCB0+1 LXI D,FCB3+9
DENEXT D. AOM L.I.D.	012D 010300	LXI B.3
RENEXT B:ASM LIB	0130 CD3D03	CALL LDIR
		; MOVE THE SOURCE EXTENSION TO TWO SPOTS
Note that you only have to put the drive	0133 216000	LXI H,FCB0+17
	0136 113802	LXI D,FCB2+9
number on the source extension.	0139 010300	LXI B,3
That's about it. If any problems do	013C CD3D03	CALL LUIR
occur, please contact me.	017E 74E000	; MOVE THE DESTINATION EXTENSION.
occur, picase contact me.	013F 3A5C00 0142 321F02	LDA FCBO STA FCB1
	0142 321F02 0145 323F02	STA FCB1 STA FCB3
Come M Caller D.O. Dou 17(22 DI 1	0148 326202	STA FCB5
George M. Gallen, P.O. Box 17622, Phil-	0110 0101.02	; GET THE DRIVE AND STORE IT.
adelphia, PA 19135		BNLOOP:

SAVE YOUR 8 BIT SYSTEM Join the 16/32 Bit Revolution Through Evolution, For Under \$600



Would you like to run CPM86[™], CONCUR-RENT CPM86[™], CPM68K[™], MS-DOS[™], IBM[™] PC APPLICATIONS, DEVELOP and TEST 16/32 BIT SOFTWARE, or add an IN-TELLIGENT HIGH SPEED RAM DISK to YOUR SYSTEM?

You can with the HSC CO16 ATTACHED RE-SOURCE PROCESSOR:


C016 with either 8086, 80186, or 68000 16 bit micro-processor and up to 768K Bytes of parity checked RAM may be connected to virtually any Z80 based computer system or APPLE 2E computer system. APPLE 2E[™] RADIO SHACK TRS80[™] ZENITH[™] OSBORN[™] ALTOS[™] KAYPRO[™] COLUMBIA[™] TELEVIDEO[™] DEC[™] or OTHER Z80 BASED SYSTEM

An 8 bit system equipped with CO16 retains all of its original capabilities PLUS it has the added ability to run most 16 bit operating systems and applications.


Prices start at \$595.00 which includes the C016 processor with 128K bytes of memory, two volume user manual, and the HSC Software Development System. Hardware options include memory expansion to 768K bytes, attractive desk top enclosure with power supply, and the INTEL™ 8087 Math Co-processor (available on C01686 only). Software options include CPM86, CPM68K, Concurrent CPM86, or MS-D0S™ operating systems. The UNIX™ operating system will be available in the second quarter of 1984.

For Information on C016 Contact HSC INC. Box 86 Herkimer, NY 13350

(315) 866-2311 L____



CIRCLE 45 ON READER SERVICE CARD




Microsystems not only sells itself at a nice profit, it creates awareness of the hardware and software in your store. It's like having another salesperson on your staff—one who pays you. One who goes home with customers and continues to influence buying decisions long after you're closed for the day. If you're interested in a low-ticket item with top-ofthe-line sales power, let's talk now.

CALL COLLECT: (212) 725-7679

Or write: Ziff-Davis Publishing Company









Let Colonel Byte take your child on a trip through Cybernia

They'll learn all about computers along the way!

Growing up in the computer world will be easier if your child understands computers. And there's no better place to start than with the computer that's in your home—and with the help of this delightful book.

Computer Parade reads like a story book. Yet it actually teaches the basics of computer operation.

Computer Parade traces the adventures of Katie and her brother after they fall into the family computer. Once inside the computer, they find themselves in the imaginary land of Cybernia where they meet Colonel Byte. Colonel Byte takes them to a computer parade, where they learn how computer music is made. All along their fanciful journey, the threesome encounters friendly and ferocious dragons, computer bits, eeks and aaks. And of course they're always on the lookout for program bugs.

Any youngster age 4-10 will delight in Computer Parade. It's easy to read and richly illustrated in full color. Help your child grow up computer

literate by ordering your copies now. 010 MAIL TODAY TO: CREATIVE COMPUTING PRESS 010 Dept. NM4C 39 East Hanover Avenue, Morris Plains, NJ 07950 Please send me_____ copies of Computer Parade for \$9.95 each, plus \$2.00 shipping & handling per book. 011 011 9P Total Amount \$____ 011 Payment Enclosed. (CA, NJ and NY State residents please add applicable sales tax.) 011 □ Charge my: □ American Express □ MasterCard □ Visa 018 01.6 Card #_ 01.6 018 Signature 016 011 NAME 01.6 (please print) 015 ADDRESS 016 01F CITY STATE ZIP *Outside U.S., add \$3 for shipping and handling. 020 Check here to receive a FREE catalog of computing 020 020 books, magazines and guides. 020 Also available in your local bookstore or computer store.

For Faster Service, PHONE TOLL FREE: 800-631-8112 (In NJ only: 201-540-0445)

124 Microsystems March 1984

ASS RENA

Continued from page 122

014B 213F02	LXI HyFCB3
014E 115C00 0151 012300	LXI D,FCBO
0154 CD3D03	LXI B,35 CALL LDIB
0157 OEOF	MVI C,OFEN
0159 115C00 015C CD0500	LXI D,FCBO CALL BDOS
	; FIND THE FIRST FILE OF THE TYPE "????????.ESEXTD"
015F FEFF 0161 CA0C02	CPI OFFH JZ ENDIT
	; IF ERROR=255 THEN THERE ARE NO MORE FILES OF THAT
0164 215000	; EXTENSION, FROGRAM IS FINISHED. LXI H,FCBO+1
0167 112002 016A 010800	LXI D,FCB1+1 LXI B,8
014D CD3D03	CALL LDIR
0170 215000 0173 113002	LXI H,FCBO+1 LXI D,FCB2+1
0176 010800	LXI B,8
0179 CD3D03	CALL LDIR ; MOVE THE FILENAME (NOW WITHOUT *??*) WITHOUT EXTENSIONS
	; TO THE APPROPRIATE SPOT. THE EXTENSION WERE PUT IN
017C 0E10	; ALREADY IN THE BEGINNING OF THE PROGRAM. MVI C,CLOSE
017E 115000 0181 0D0500	LXI D,FCBO CALL BDOS
	; NOW CLOSE ORIGINAL FILE.
0184 213002 0187 116302	LXI H,FCB2+1 LXI D,FCB5+1
018A 010800	LXI B,11
018D CD3D03 0190 214B02	CALL LDIR LXI H,FCB3+12
0193 011700	LXI B,23
0196 CD3D03	CALL LUIR ; SET UP A FCB FOR NEW FILE WITH NEW EXTENSION
0199 216202 0190 115000	LXI H,FCB5
019F 012300	LXI D,FCBO LXI B,35
01A2 ED3D03 01A5 115C00	CALL LDIR LXI D,FCBO
01A8 0E0F	MVI C, OFEN
01AA CD0500 01AD FEFF	CALL BIOS CPI OFFH
01AF CAD301	JZ CONT
	; IF THE FILE DOES NOT EXIST, GOOD, THEN IT CAN ; BE RENAMED TO THAT NAME, IF IT DOES EXIST
0150 0E10	; THEN WE CAN'T PROCEED ANY FURTHER.
01B2 0E10 01B4 115C00	MVI C,CLOSE LXI D,FCBO
0187 CD0500	CALL BDOS
01BA 213002	; CLOSE UP THE FILE, THEN DISPLAY MESSAGE, THEN LEAVE LXI H,FCB2+1
01BD 11EA02 01C0 010800	LXI D,MSG7 LXI E,8
0103 003003	CALL LDIR
01C6 13 01C7 010300	INX D LXI B,3
01CA CD3D03	CALL LDIR ; PREPARE MESSAGE WITH THE CORRECT FILE THAT
	; GAVE US THE PROBLEM
01CD 11E102 01D0 C30F02	LXI D,MS68 JMP HOME
	; DISPLAY THIS MESSAGE.
0103 0E17	CONT: MVI C,RNM
01D5 111F02 01D8 CD0500	LXI D,FCB1 CALL BDOS
5100 0000VV	; TELL BDOS TO RENAME THE OLD FILE TO THE SAME NAME
01DB 212002	; BUT WITH A DIFFERENT EXTENSION. LXI H,FCB1+1
01DE 118F02	LXI D,MSG3
01E1 010800 01E4 CD3D03	LXI B,8 CALL LDIR
01E7 13 01E8 010300	INX D LXI B,3
01EB CD3D03	CALL LDIR
01EE 213002 01F1 119F02	LXI H,FCB2+1 LXI D,MSG4
01F4 010800	LXI B,8
01F7 CD3D03 01FA 13	CALL LDIR INX D
01FB 010300	LXI B,3
01FE CD3D03	CALL LDIR ; PREPARE MESSAGE WITH APPROPRIATE FILE
	; NAME AND EXTENSIONS TO LET US KNOW ; WHAT IT IS DOING.
0201 0E09	MVI C,PNTSTR
0203 118502 0206 CD0500	LXI D,MSG1 CALL BDOS
0209 C34B01	JMP RNLOOP
	; DIGFLAY THE MESSAGE, THEN PROCESS THE NEXT ; FILE.
	ENDIT:

USE MAGIC/L' TO WRITE JUST ONE PROGRAM



Editor

For just \$295 MAGIC/L[™] is yours. And suddenly you find you've bought more than a language. MAGIC/L is an entire interactive environment; an assembler, a compiler, an editor, an I/O package, and a system call facility are all wrapped up and delivered. And now MAGIC/L is available for CP/M-based computers.

MAGIC/L is easy to learn. It has syntax similar to C and Pascal, and because it's extensible as well as interactive, it dramatically increases productivity.

Program development features include a built-in text editor, command line recall, CCP, STAT, and PIP command emulation, and the ability to store keyboard dialog on disks.

Key language features include: CHAR, INTEGER, LONG, REAL, and String data types; record structures similar to the STRUCT facility in C; and a complete I/O package that can provide random access, variable length I/O to any CP/M file. And MAGIC/L offers great portability. Source code which runs on CP/M can be compiled unmodified and run on any other processor.


Typical applications include hardware interfacing, process control, games creation, interactive graphics and image processing. MAGIC/L has made programming easier for DEC, 68000, and Data General users. Now it's working for CP/M users too.

MAGIC/L provides everything you need to write a complete program. But the only way to be convinced is to try it yourself. Send us your \$295 check or money order—we also accept Master-Card and VISA—we'll send MAGIC/L for CP/M to you at once. A full money back guarantee is part of the package. Once you've sampled that first program, you'll have to try another . . . and another . . . and another. MAGIC/L . . . it's more than a language.

MAGIC/L . . . It's more than a language

LOKI ENGINEERING, INC. 55 Wheeler St., Cambridge, MA 02138 (617) 576-0666 CIRCLE 61 ON READER SERVICE CARD

MAGIC/L is a trademark of Loki Engineering, Inc. DEC is a trademark of Digital Equipment Corporation. CP/M is a trademark of Digital Research, Inc.



Advice you can trust on selecting personal computers, peripherals and electronic games

Unless you have the memory of a computer there's no way you can keep track of all the games, programs and peripherals available for your computer. And even if you could, you'd still have a problem figuring out what's best for your needs and how to get the most for your money.

That's why you need the *1984 Buyer's Guide to Personal Computers & Peripherals.* It's a comprehensive collection of product reviews and consumer-oriented shopping advice put together by the experts at *Creative Computing* magazine.

You'll get a rundown of what's new on the market. Analysis of new product performance, reliability, operation, applications, cost—even what kind of repair service you can expect. Easy-to-understand comparisons between different models. Tips on bugs and design problems. Plus "inside" information you won't get from manuals or salespeople.

Don't buy until you've consulted the 1984 Buyer's Guide to Personal Computers & Peripherals! Order your copy today.

Send to: NM5C

Creative Computing Buyer's Guide CN 1914, Morristown, NJ 07960

YES! Please rush me Creative Computing's 1984 Buyer's Guide to Personal Computers & Peripherals. Enclosed is my check or money order for \$3.95 plus \$1 for postage and handling.

Mr./Mrs./Ms._____(please print)

Address

City____

State____Zip___ Please make check payable to Creative Computing Buyer's Guide. CA, NJ and NY State residents please add applicable sales tax. Price outside U.S.A. is \$6.

126 Microsystems March 1984

MASS RENAMING

Continued from page 124

0200	11AE02	* T UAT (LXI	D,MSG5
			S II. WE DISPLAY	RE DONE, PREPARE DONE MESSAGE
020F	0E09	HOME :	MVI	C,PNTSTR
	CD0500		CALL	BDOS
	2A4803		LHLD	STACK
0217			RET	
				PRIATE MESSAGE (ERROR, SUCCESSFULL, BAD FORMAT)
		THEN	RESET TH	E STACK TO WHAT IT WAS THEN "RET" TO CP/M DES NOT DO A WARM OR COLD BOOT, IT JUST
		; GOES		THE 'A>' OR WHATEVER DRIVE IT WAS ON.
0219	11BA02	BF:	LXI	D.MSG6
	C30F02		JMP	HOME
0017	-	; GET R BNM	EADY TO EQU	DISPLAY 'BAD FORMAT' MESSAGE THEN EXIT. 23
010		CLOSE	EQU	16
000F		OPEN PNTSTR	EQU	15 9
0050		FCBO	EQU	SCH
1005		; SYSTE	EQU M CALL E	5 QUATES AND OTHER MISC, EQUATES,
021F		FCB1:	DB	0
0220	3F3F3F3F3F3F		DB	(?????????
	3F3F3F 00000000		DB DB	'???' 0,0,0,0
		FCB2:		
022F 0230	00 3F3F3F3F3F3F3F		DB DB	0 · · · · · · · · · · · · · · · · · · ·
0238	3F3F3F		DB	19991
0238	00000000	FCB3:	DB	0,0,0,0
023F	00 3F3F 3F 3F3F3F		DB	0
	3F3F3F3F		DB DB	· · · · · · · · · · · · · · · · · · ·
024B	0000000000		DB	0,
0262		FCB5:	DB	0
	3F3F3F3F3F3F		DB	(?????????? (????)
026B	3F3F3F		DB	'? ?? ' 23
				SED BY PROGRAM FOR SCRATCH AREA (USED TO
				?" FILE , DETERMINE IF DESTINATION FILE ISTENT, AND IF NOT RENAME IT.
0005		MSG1:		
		MSG3:	DB	'RENAMEING '
028F	2020202020 2F		DB DB	; 8 spaces
0298	202020		DB	; 3 spaces
029B	20544F20	MSG4:	DB	́то ′
	2020202020		DB	; 8 spaces
0247	2E 202020		DB	; 3 spaces
	0D0A24		DB	13,10,'\$'
02AE	444F4E452E	MSG5:	DB	'DONE',13,10,'\$'
		MSG6:		
	2A20424144 52454E4558		DB	'* BAD FORMAT *',13,10 'RENEXT ED:JEXT EXT',13,10,10,7,'\$'
		MSG8:		
UZE I	5448452046	MSG7:	DB	THE FILE '
	2020202020		DB	, 8 spaces
02F2 02F3	2E 202020		DB	; 3 spaces
	2041405245		DB	ALREADY EXISTS. (,13,10
	50524F4345 0D0A0A0724		DB DB	<pre>'FROCESSING HALTED, ALL FILES MAY NOT BE RENAMED 13,10,10,7,'\$'</pre>
			SYSTEM	MESSAGES TO LET YOU KNOW WHAT IS GOING ON.
033D	7E	LDIR:	MOV	A, M
033E 033F			STAX	D H
0340	13		INX	Di contra cont
0341			DCX MOV	B A,B
0343	B1		ORA	C C
0344	C8	, THIC	RZ	SIMULATES' A Z-80 "LDIR" FUNCTION
		; NOTE:	THIS RO	UTINE 'DOES NOT' REQUIRE YOU HAVE
			O MICROP	ROCESSOR. AN 8080 WILL HANDLE IT FINE CT THAT IT IS NOT AN "LDIR" IT JUST
		; DUE T	THE SAME	
	C33D03	; DUE T ; DOES	THE SAME	THING. LDIR
0348	0000	; DUE T	THE SAME JMP DB	THING. LDIR 0,0
	0000	; DUE T ; DOES STACK STKTOP	THE SAME JMP DB DS EQU	THING. LDIR 0,0 32 \$
0348 034A	0000	; DUE T ; DOES STACK STKTOP	THE SAME JMP DB DS EQU	THING. LDIR 0,0 32

The North Star HORIZON® 8/16. Now it's turbocharged for better all-around performance.

Introducing a new standard for multi-user CP/M[®] applications.

North Star's TurboDOS[®] HORIZON 8/16 can handle as many as eight users while supporting both 8-bit and 16bit applications simultaneously. And do it all at a lower costper-user than most conventional time-sharing systems.

It's faster, too. In fact, North Star TurboDOS is several times faster than standard multi-user operating systems. What's more, it's compatible with CP/M-80,[™] CP/M-86, and MP/M.[™] It offers networking features like file-sharing, record locking and electronic mail. And when it comes to durability, consider this: more than 30,000 first-generation HORIZONs are still in use. And each one can be easily upgraded to the new 8/16 architecture.

Test drive our turbocharged HORIZON today.

You'll find one at more than 1,000 computer stores and


systems houses nationwide. For the location near you, call 800-722-STAR. Or write North Star Computers, Inc., 14440 Catalina Street, San Leandro, CA 94577.



CP/M, CP/M-80, CP/M-86 and MP/M are either trademarks or registered trademarks of Digital Research Inc. TurboDOS is a registered trademark of Software 2000 Inc. The North Star logo, HORIZON and all other products are either trademarks or registered trademarks of North Star Computers, Inc. © 1983 North Star Computers, Inc. Systems serviced nationwide by M/A/I/Sorbus Service Division.

Special OEM incentives. Call our OEM Coordinator at (415) 357-8500.

CIRCLE 19 ON READER SERVICE CARD



Software packages designed to enhance the capabilities of your computer system Program name: DataCURE: Error-correction disk backup/restore utility. Hardware system: 8080/Z80; CP/M 2.2; 8" drive

Minimum memory: 48K Language: 8080 Assembler with some Fortran.

Description: dataCURE is a utility program to ensure the integrity of data or programs on archive or interchange disks. It uses very powerful proprietary error-correction algorithms.

DataCURE rebuilds files affected by bad sectors, restoring the original data to replacement sectors. It can regenerate a complete track, including the directory track.

Information for detecting bad sectors and corrrecting the data in them is kept in duplicate "protection" files occupying about 5% of disk space.

DataCURE supports all CP/M compatible formats and sector sizes. It is self configuring, with both menu and command modes, and gives Englishlanguage error messages.

When released: May 1983 Price: \$99, including 8" disk and bound user's manual. Demo disk priced at \$19; includes .DOC file. Add \$5 shipping. Available from:

Colorado Online Systems, Inc. 40 Balfour Lane Ramsey, NJ 07446 (201) 327-5155

CIRCLE 310 ON READER SERVICE CARD

Program name: TXL: Telex Link Hardware system: A modem; runs on any microcomputer with CP/M, CP/M-86, MP/M, MP/M II, MP/M-86, MS-DOS

Minimum memory: 48K (8-bit); 64K (16-bit)

Language: C Description: TXL is a telecommunica-

tions package to interface most microcomputers to the Western Union Telex II (TWX) network. TXL allows your computer to function as an intelligent telex station, replacing the conventional paper tape telex machine. Edit your telex messages to perfection using your text editor. TXL automatically formats and sends them. Incoming telex messages are received, displayed, stamped with date and time and then written to disk storage.

When released: 1979 Price: \$350

Available from:

Cawthon Scientific Group 24224 Michigan Ave. Dearborn, MI 48124 (313) 565-4000 CIRCLE 311 ON READER SERVICE CARD Program name: CTL: Computer Telex Link

Hardware system: A modem; any microcomputer with CP/M, CP/M-86, MP/M, MP/M-II, MP/M-86, MS-DOS

Minimum memory: 48K (8-bit); 64K (16-bit)

Language: C

Description: Computer Telex Link is a communications program designed specifically for use with Western Union's EasyLink service. With your personal computer, CTL, and an EasyLink account you can conveniently send and receive messages to and from any telex station anywhere in the world. In addition, You can originate mailgrams, telexgrams, and international cables. CTL is delivered complete and ready to run. No user software patching is required.

When released: 1982 Price: \$165

Available from:

Cawthon Scientific Group 24224 Dearborn, MI 48124 (313) 565-4000

CIRCLE 312 ON READER SERVICE CARD

Program name: GINA+

Memory and hardware requirements: 64K with CP/M-80 or 128K with CP/M-86 or PC-DOS, an 80-column CRT; two high-capacity double-sided double-density disk drives. Language: Pascal MT+ Description: GINA + is a software program that functions as a point-of-purchase microcomputer retail sales assistant. It is designed to help the salesperson educate, acclimate, qualify, and instill confidence in apprehensive and/or curious prospects. GINA+ helps the prospect decide which of the retailer's systems could meet his needs, but leaves the "fine tuning" and personalized selling to the salesperson.

The GINA + software system consists of three major components: 1) software and hardware tutors, 2) the consultant, and 3) the proposal. The tutors provide the information required to understand the purpose and use of the system components that need to be purchased. The consultant conducts an interview to obtain information on what is to be done by the system, as well as how much and how often. Follow-up information is also obtained. Based upon the answers supplied, a proposal is generated. The proposal then serves as a model upon which the prospect and salesperson build.

Price: \$495

Included with price: a program to configure GINA+ for your terminal, a customizer that allows the dealer to input specific items from his inventory by brand name, the GINA + system, and documentation. Available from:

System Vision Corporation 199 California Drive, #207 Millbrae, CA 94030 (800) 352-9999 or (415) 697-3861 CIRCLE 313 ON READER SERVICE CARD

Program name: Informail Hardware system: IBM VMCMS Minimum memory: 256K

Description: Informail is a proprietary electronic mail system offered to timesharing users of the Informatics data center. It provides each user with an electronic mailbox which acts as a storage device, backs up all files automatically, and only permits users to read mail sent to their own mailbox ID. The directory function allows mail to be addressed to a user's name if the Informail ID is unknown. Even if the user does not supply exact spelling, the directory recognizes names of recipients by abbreviations, partial names and phonetic spelling. When a perfect match is not found, the system presents the user with a list of options. The directory also contains information about organizational structure and allows the user to request the names of all employees reporting to a particular manager. The directory can also create distribution lists for future use. The system's create function

Informail's directory recognizes abbreviations, partial names, and phonetic spellings.

prompts the user for standard memo fields and text entry. A send feature allows the user to specify each receiver's mailbox ID. A read capability allows the user to receive mail from other system users. Mail may be directed to the terminal, the printer or disk. The modify function permits the user to cancel any mail received and add or delete names and IDs from a distribution list. A list of outgoing mail can be created including subject, date and time sent, intended receiver and information on



 Support for numerous add-on libraries including: HALO Graphics, C Tools for fundamentals in many areas, PHACT for ISAM file management and numerous others. Ask for a list.

Pull Charlie's strings with our fast, complete, proven, reliable C Compiler—the leading compiler for serious programmers of MS-DOS and CPM-86 systems.



Computer Innovations 980 Shrewsbury Avenue Suite J-507 Tinton Falls, N.J. 07724 (201) 542-5920



Visa and MasterCard accepted.

C86 is a trademark of Computer Innovations, Inc. CPM-86 and MPM-86 are trademarks of Digital Research. MS-DOS is a trademark of Microsoft. PC-DOS is a trademark of International Business Machines.

CIRCLE 209 ON READER SERVICE CARD

SOFTWARE

Continued from page 129 whether mail has been read or cancelled. **Price:** \$25 per hour

Available from: Informatics General Corporation 6 Kingsbridge Road Fairfield, NJ 07006 (800) 631-1156 CIRCLE 314 ON READER SERVICE CARD

Program name: SmartKey II **Hardware system:** any microcomputer running CP/M; the IBM PC **Minimum memory:** SmartKey II: 4.25; SmartPrint: 4K (2.2K when run with SmartKey II

Language: Some Assembler, some C Description: SmartKey II is a background utility program that allows the user to customize a microcomputer keyboard to reflect software needs. All keys may be redefined at will to become other characters, software commands, or whole words, phrases or boilerplates. Definitions may be changed at any time and saved to disk. Features of SmartKey II include instantaneous installation of special function keys, an expanded buffer capable of handling 3,750 definitions at a time, a text compiler that can reduce entire text files to a sin-

"O-PRO 4 blows dBASE II away"


We now complete complex applications in weeks instead of months.

says Q-PRO 4 user, Richard Pedrelli, President, Quantum Systems, Atlanta, GA

66 As a dBASEII beta test site the past two years, we were reluctant to even try Q-PRO4. Now we write all our commercial applications in Q-PRO4. We find it to be an order of magnitude more powerful than dBASEII.

We used Q-PRO4's super efficient syntax to complete our Dental Management and Chiropractic Management Systems much faster. Superb error trap and help screen capabilities make our finished software products far more user friendly, too.

In my estimation, any application programmer still using outdated 3rd generation data base managers or worse, a 2nd generation language like BASIC, is ripping himself off. **99**



136 Granite Hill Court, Langhorne, PA 19047 (215) 968-5966 Telex 291-765 OPM, MPM, OPM6, and MPM Read at Extension of Depart Research. Ind005, Mm/ISET MSE, INSTAR, MS-005 are trademiced of Software 2000. Technical Softwa gle keystroke, and a built-in editor for complex reorganization of key definitions. SmartPrint, an upgrade to SmartKey II, enables users to implement all of a printer's built-in functions and character sets.

Price: SmartKey II: \$89.95 SmartPrint: \$49.95 Both programs together: \$129.95 Available from:

> Heritage Software 3757 Wilshire Blvd., #211

Los Angeles, CA 90010 (213) 384-4120 CIRCLE 315 ON READER SERVICE CARD

Program name: MICA General Ledger Package

Hardware system: MS-DOS or PC-DOS

Language: MBasic

Description: The MICA General Ledger Package was designed for first-time users and offers many easy-to-use features, such as on-line help screens, formatted data entry screens, full screen editing during input, extensive error trapping, and batch entry with proofing prior to updating permanent records. The package comes with a comprehensive user's manual that is a self-teaching guide for all aspects of program setup and operation. The chart of accounts is totally user-definable, with account numbers ranging from three to six digits. Departmentalization of revenue and expense accounts is permitted for up to

Departmentalization of accounts is allowed for 99 departments.

99 departments. MICA General Ledger also has master/sub account relationships to provide flexibility in formatting the balance sheet and the P&L statements. Reporting flexibility is also provided through the grouping of accounts in up to 20 user-definable account categories including a special category for nonoperating format, and is balanceverified by the computer to eliminate an unbalanced ledger situation. Transaction entry is also performed in batch mode which enables the user to print a data entry proof and make corrections prior to updating permanent account balances. Available from: Micro Associates, Inc. 2300 Highway 365, #510, LB 131 (409) 724-6583 CIRCLE 316 ON READER SERVICE CARD

Program name: MITE/MS Hardware system: any microcomputer running IBM PC-DOS or MS-DOS Minimum memory: 64K Language: Assembler Description: MITE/MS is a menu-driven data communications package that converts any computer into an intelligent terminal for use with online services such as Dow Jones, The Source, CompuServe, TWX and for transferring both text and binary files between 8 and/or 16-bit microcomputers. MITE/MS can also be used to access

corporate data centers. It has user-protection features that prevent operator errors. All communications parameters (parity, baud rate, etc.) are under full user control on all versions. Various user-selectable options allow MITE/MS to capture text from or send text to virtually any asynchronous/ASCII online system. The user may also define up to 10 programmable macro strings which can be invoked via function keys from within the link. This mechanism also sports fully automatic logon on most systems. A full set of system interface functions (DIR, TYPE, etc.) are available from within MITE/MS. It also supports three binary file protocols, (XMODEM, CLINK, CROSSTALK, and HAYES) for compatibility with the largest possible number of other programs. These protocols allow transfer of any file with error checking and automatic retransmission. MITE/MS is now available preinstalled on the IBM PC-XT, Columbia, Compaq, Corona, VICTOR and on other MS-DOS systems. MITE, the CP/M-80 version, is available on Xerox, Exxon, Sanyo, TeleVideo, Heath/Zenith, KayPro, North Star, Radio Shack, and others. MITE/86, the CP/M-86 version, is available on many CP/M-86 machines. **Price:** \$195 **Included with price:** 5' disk and refer-

ence manual

Available from: Mycroft Labs, Inc. P.O. Box 6045 Tallahassee, FL 32314 (904) 385-1141 CIRCLE 317 ON READER SERVICE CARD

WE GAVE YOUR DRIVES THE FIRST BREAK THEY EVER HAD AND NOW WE GIVE YOU TIME TO BURN...

TimeEPROMmer,

the S-100 CP/M* compatible programmer that's useful every second of every day. A real time calendar/clock with lithium battery and an EPROM programmer that programs all popular eproms. Unbeatable price/performance ratio. Features designed for easy operation.

Eprom Programmer: Port addressable.

Read, Verify, Program, and Disk transfer. Handles up to 28 pins. Power generated and controlled on board. All software and documentation included. Assembled units tested with burn in.

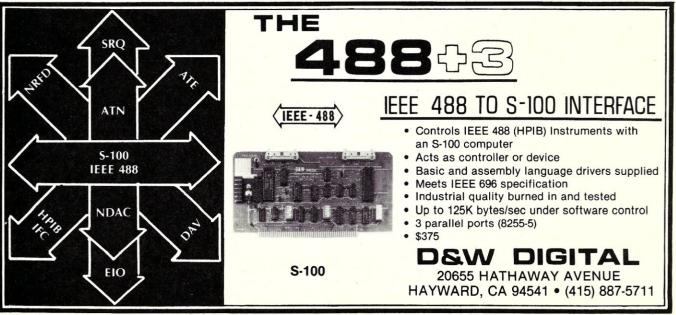
Real Time Calendar/Clock: Complete time counting functions with CMOS LSI. Allows up to 6 months power down use. Independently port addressable.

TimEPROMmer BB & software & manual \$75 TimEPROMmer Kit & software & manual \$195 TimEPROMmer A & T software & manual ... \$295 Our DISK CONTROL UNIT that turns 8" drives off when not being accessed. State drive.

DCU, kit & manual	\$29.95
DCU, A & T & manual	\$49.95
P & H \$2. NYS add tax. CP/M is T.M. of Digital Research	

OPTRONICS TECHNOLOGY

P.O. Box 81 Pittsford, NY 14534 (716) 377-0369



CIRCLE 188 ON READER SERVICE CARD

CIRCLE 66 ON READER SERVICE CARD



What's new: a quick roundup of recent innovations and improvements

Hard disk systems for CP/M

CFX Disk Systems, Inc., formerly a part of CF CompuTrax, has announced the release of its first two hard disk systems for CP/M machines: the CFX-10 and the CFX-16. Both these systems incorporate a $5^{1}/_{4}$ " Miniscribe hard disk.

These systems are currently available for most Z80- or 8080-based machines running CP/M and having the Digital Research utility

MOVCPM.COM. Additionally, special models are available for the NEC 8000, Apple II and III, and the IBM PC. Setup and use is fast and simple. Both systems included a manual that gives stepby-step instructions for adding the adapter to the computer and a complete explanation of the software sold with the disk. The software is used not only to format, verify, and run the system, but also to check out the disks, controller card and buffer in the event a problem should arise.

The CFX-10 disk system is actually a 12 MB disk which, when formatted, yields 10 MB of usable space. The CFX-16 disk system is based on a 20 MB disk before formatting.

Prices: Current mail order pricing is \$1,995 for the CFX-10 and \$2,395 for the CFX-16. Future products will include a tape backup system for the hard disk, 40 MB formatted to 32 MB—to be called the CFX-32—and chaining up to four disks for even greater storage.

CFX Disk Systems, Inc., P.O. Box 920152, Norcross, GA 30092; (404) 255-3030.

CIRCLE 320 ON READER SERVICE CARD

High-performance hard disk drives

Percom Data Corporation has announced the release of a new generation of high-performance PHDth hard disk drives for a variety of personal computers. The new product line will provide speed enhancements and one of the most efficient implementations of memory caching available today.

Percom Data claims to have improved on Winchester technology by implementing a very efficient form of caching driver. Their design permits speed performance increases four times greater than that of key competitors. Percom's benchmark tests show that the PHD hard disk product line is more than five times faster in data transfer than the IBM XT hard disk. The new hard disks are fast, responsive and flexible in performance.

Caching design permits the Percom Data hard disk drive to work with the host computer so that most used files are actually stored and processed in memory—to increase speed—then transparently returned to hard disk memory for data security.

This will benefit sophisticated users, programmers, office managers, network resource managers, and anyone anticipating future applications with multitasking, multiuser functions.

The new Percom Data PHD product line is immediately available for the IBM-PC, and supports PC DOS 2.0. High-performance PHDs for IBMcompatible microcomputers will soon be available.

Prices: Caching driver "personality kit," \$149.95. Percom PHD hard disk subsystems will continue to be priced from \$1,895 (for a 5 MB version) and up. A caching driver sofware upgrade kit is also available direct from Percom Data for \$50. This will enable present Percom IBM DOS 2.0 PHD owners to upgrade to the high-performance version. Cost of the upgrade package is \$50 and is available only from Percom Data. Minimum memory requirement: 256K RAM.

Percom Data Corp., 11220 Pagemill Rd., Dallas, TX 75243; (214) 340-5800.

CIRCLE 321 ON READER SERVICE CARD

16-bit SBC built around Intel 80126

Advanced Digital has announced the introduction of the SUPER 186th, the first 16-bit S-100 single board computer build around the Intel 80186. The 8 MHz SUPER 186 can be configured as a stand-alone bus master or bus slave to serve both single or multiple users with superior speed, versatility, and reliability.

SUPER 186 features 256 KB of memory, expandable to 1 MB, and a floppy disk drive controller that can simultaneously support both 8" and $5^{1}/_{4}$ " disk drives. It also comes with four serial RS-232 and two paralled 1/0 ports, DMA controller, parity and monitor EPROM to aid in initial loading. The board is compatible with CP/M-86, MP/M86, Turbodos and MS-DOS operating systems. Performance of existing CP/M-86 systems can improved by as much as $2^{1}/_{2}$ times with SUPER 186. In a TurboDOS environment, SU-

In a TurboDOS environment, SU-PER 186 can also function as a powerful 8/16-bit bus slave. By using the SUPER 186 for large processing demands, the user frees the remaining, less-powerful boards for other tasks, while the SU-PER 186 board rapidly completes the assigned job.

Price: \$1,650; quantity discounts available for OEMs and independent sales organization.

SUPER 186 is the latest addition to Advanced Digital Corporation's S-100based modular microcomputer line that includes SUPER SYSTEM II, one of the most powerful multiuser microcomputer systems available; SUPER STAR, the first S-100 system with both a fixed and removable Winchester drive and expandable to four users; SUPER SIX (16 MHz, Z80-based) and SUPER QUAD (4MHz, Z80-based) 8-bit, single board computers; SUPER SLAVE, a powerful single-board processor; and a compact, microprocessor-based hard disk controller.

Advanced Digital Corp., 5432 Production Drive, Huntington Beach, CA 92649; (714) 891-4004. CIRCLE 322 ON READER SERVICE CARD

Disk subsystems

PH Associates, Inc. has announced three new additions to its continuing disk subsystem product line. The DSS-5B, DSS-10B, and DSS-15B are designed to provide enconomical disk storage for those users not requiring the high performance (capacity and speed) of the MARK series. These 85 ms average access drives use industry standard Seagate ST-400 series compatible drives. The DSS series comes as a complete subsystem assembled in its own stand-alone chassis or in OEM versions consisting of drive, cables and controller for use by system integrators.

The subsystems include a smart controller with intelligent formatting and automatic alternate sectoring. Features include • 85 ms average access speed (buffered seek) • 90-day parts and labor warranty on both the controller and the disk unit, including heads and platter • $5^{1}/_{4}$ " floppy physical size compatibility • 5, 10, and 15 MB disk capacities (formatted) • Heat dissipation less than 40 watts • Interfaces to DEC Q-BUS, S-100, and any Z80 processor such as the Northstar Advantage, Apple IBM PC, TRS-80, Zenith Z-100, Motorola VME BUS, Multibus, and NEC as well as any 8-bit parallel port • Complete software currently available for CP/M and Apple, TRS-0, NEC, IBM-PC • 5 megabit per second disk transfer rate.

Prices: Formatted capacities of 5, 10 or 15 MB are available with list prices of \$1,995, \$2,295, and \$2,695 respectively. Significant quantity and OEM discounts are available.

PH Associates, 8720 Old Courthouse Rd., Vienna, VA 22180; (703) 281-5762.

CIRCLE 323 ON READER SERVICE CARD

Stand-alone array processor for APL software

Analogic Corporation has an-

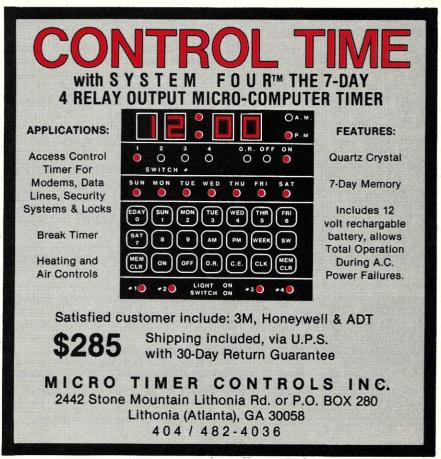
nounced the APL Machine, the first stand-alone general-purpose computer system using array architecture to deliver mainframe APL performance at a fraction of the cost. Featuring the interaction and response of a personal computer, the APL Machine is a convenient yet powerful development tool for highlevel decision making. Designed to replace traditional costly and less flexible methods of processing APL, the APL machine can be used for strategic planning and forecasting, as well as financial, actuarial, graphics animation, and scientific applications.

A typical configuration consists of a 4 MB array processor, an IBM PC as the programmer's workstation, a 124 MB hard disk, a dual-mode tape drive, an I/O processor supporting up to 8 terminals, and the Analogic software system. System architecture supports several levels of overlapped and parallel processing, permitting a very high level of performance and throughput.

While the APL interpreter runs in the 12.5 MHz 16/32-bit super micro control processor, handling all of the aspects of syntax and conformance checking, the array portion of the machine concurrently executes arithmetic and logical expressions. Moreover, it provides several high-speed processing elements executing additions, multiplications, and logical operations at the same time. The APL Machine's array processor can execute up to 10 million full floating-point operations per second. Because of hardware design efficiencies, pipeline throughput is competitive with machines rated at 15 million operations per second.

The Analogic 32-bit floating-point array processor used in the APL Machine is also programmed directly in APL. Since the primitive functions and operators of APL reside in pipeline microcode, high-speed execution in most applications is achieved directly from APL. For applications using different software such as compiled or assembled code, Analogic's APL implementation provides shells to incorporate the non-APL code. These "shells' are similar to UNIX shells and handle non-APL code in the same manner as if it were written in APL.

The Analogic multiuser, virtual memory APL environment is designed to bypass the need for setting up independent workspaces and files. A sophisticated memory manager allows the user to nest applications and to share code among concurrent processes.



CIRCLE 36 ON READER SERVICE CARD

NEW PRODUCTS

Continued from page 133

A sophisticated operating environment on the PC workstation, designed by Analogic and called InSight, allows the user to display up to 10 concurrently running tasks on overlapping and sliding windows. The PC environment is itself a mulitasking, virtual memory system that communicates to the array processor through a packet protocol. Its capabilities extend to using the PC for concurrent interaction with muliple processes on multiple systems.

Analogic is engaged in the design and manufacture of high-precision data conversion products, medical imaging systems, control instrumentation, and signal processing computer equipment.

Prices for a basic APL Machine with $\frac{1}{2}$ megabyte of memory start at \$44,000. The typical system described above is about \$85,000.

Analogic Corp., Audubon Rd., Wakefield, MA 01880; (617) 246-0300. CIRCLE 324 ON READER SERVICE CARD

Sierra Data Sciences 8 MHz micros

Sierra Data Sciences is producing two new S100 bus, Z80H single-board computers (SBCs). The boards, a master (SBC 100/8M) and a slave (SBC 100/8S) are the first production-run SBCs to feature 8 MHz speeds. In addition, this new generation of high-speed, very powerful microcomputers takes full advantage of the design benefits offered by the IEEE-696//S-100 bus standard for exceptional throughput rates. Typically, there is a 100% increase: SBCs operating under the latest versions of Sierra Data-supported CP/M or TurboDOS are significantly faster than most 8-bit micros.

On board each standard SBC, master or slave, is a Z80H central processor with 64 to 512K RAM, bank selectable in 8K segments. Additional support chips include DART for two serial ports, 4K to 32K EPROM, and an optional math coprocessor.

Two parallel ports and clock timing are provided for on the master via Zilog CIO. Similar functions are handled through a PIO and a CTC on the slave. The slave also features a 4K static RAM buffer for high-speed 8- or 16-bit bus transfers and upward compatibility to 16-bit systems.

The master uses a DMA controller that provides for very fast data transfers without CPU intervention and no wait states. Disk reads, for example, are typically 200 to 500% faster. DMA transfers are possible when moving data from master memory to slave memory and from master to or from floppy disk or hard disk. Additionally, a floppy disk controller that can simulaneously run $5^{1}/_{4}$ " and 8" media is another onboard feature. A high-speed Winchester DMA port is also standard.

Built for speed and functional reliability, the SBCs are multilayer boards with separate ground and power planes. Yet both boards meet the IEEE-696/S-100 standard and therefore fit any compatible system.

In stand-alone configuration, the master makes an exceptionally powerful system for personal computing or standard data processing tasks. Applications requiring high-speed real-time monitoring, dedicated process control and communications are especilly well suited to the new SBCs.

Prices: Standard boards (128K RAM) are "quantity-one" priced at \$995 for the SBC 100/8M and \$895 for the SBC 100/8S.

Sierra Data Sciences Inc., 25700 First Street, Westlake, OH 44145; (216) 892-1800.

CIRCLE 325 ON READER SERVICE CARD

"Watchdog" timer added to multipurpose Q-Bus board

Codar Technology, Inc., has announced a new version of its Q-Timer^{ts} single-board system module that adds a watchdog timer to existing functions such as a calendar clock and nonvolatile CMOS memory.

Designed for integrators of realtime systems based on the DEC family of microprocessors, the dual-wide Q-Timer board is the only product of its kind with complete software support stored in an on-board EPROM. The board provides built-in compatibility with DEC's 16, 18 and 22-bit bus architectures and, in some instances, can replace up to four dual-wide modules.

The watchdog timer makes the Qtimer particularly suitable for unattended or remote operations in that it will reboot a system if program execution stops because of a noncatastrophic problem, such as a bad memory cell, static discharge, or a failure to transfer data from a peripheral device.

If, for some reason, a programmed instruction is not completed, the machine may sit there and wait forever unless a person or an escape technique intervenes. The watchdog device will automatically activate powerfail/restart logic if a user program does not read the watchdog register at least once during a user-defined interval. Thus, when program execution stops prematurely, the timer is not reset and the system is rebooted.

Also integral to the Q-timer is a CMOS calendar clock that provides tenths of seconds, seconds, minutes,

hours, days, the day of week, month and year, with automatic leap-day insertion. It uses a 3.768 KHz crystal oscillator for reference.


An on-board CMOS RAM memory provided 2K X 16 bits of storage for data and/or programmed parameters. This feature is particularly useful for scientific or processs applications where there is no disk storage.

CMOS devices are backed up by an on-board NiCad battery pack (with recharging circuit) that will maintain operational readiness for a minimum of 60 days.

All of the software necessary to operate the Q-Timer functions is stored in EPROM, eliminating the requirements of a SYSGEN or patching of either RT-11 or RSX operating systems. An EPROM software monitor provides self-diagnostics of on-board devices and has bootstrap routines for RL01/02, RK05, RK06/07, RM02, TU58, and TM11 storage devices. In addition to the self-diagnostic routine, the software will run complete CPU and memory diagnostics.

Expandable 8-bit parallel input and output provide a path by which the Q-Timer can perform a variety of I/0 functions in addition to routine calendar clock tasks, often eliminating a DRV11type interface board.

Codar's Computer Products Dvision was formed in 1982 to market DEC system enhancement products developed by the company for its own use in a ruggedized data acquisition/HF radar system used in remote sensing of ocean surface conditions.



Price: Codar Technology Inc., 437 Main St., Longmont, Co 80501; (303) 772-2782. CIRCLE 326 ON READER SERVICE CARD

3-100 modules for Intel 80286

Performics Inc. has recently introduced a pair of S-100 modules aimed at the high-performance end of the computer market. The P-286 CPU module is designed around Intel's 80286 micro, allowing it to execute software devel Oped for the 8086/8088. On-board resorces include a socket for the option al 80287 math coprocessor, three 16-bit programmable and cascadable system timer, programmable interrupt control. ler, and sockets for 64K bytes of IPROM/ROM. The P-128 is a 128K byte that features 8K x 8 CMOS RAM chips for low power consumption. The boards interface via an IEEE-696 interface and a private acces bus for no wait

Prices: Initially, the P-286 and P. 128 boards are being offered as a pair at a price of \$3,000. Performics Inc., P.O. Box 3207, Nashua, NH 03061; (603) 881-8334.

CIRCLE 327 ON READER SERVICE CARD Hard disk backup

Stok Software, Inc. has announced nine major enhancements to BackRest, their hard disk backup program. BackRest now runs on TurboDOS, MS-DOS (PC-DOS) and local Area Networks such as CP/NET and OMNI/NET. Other enhancements include: • Ability to select predefined backup routines • Password protected file backup and restore • Repeated backup to the same hard or floppy disk • Improved error handling • Optional use of screen color attributes • German language version with European date format. On Local Area Networks the user can back up files on the server or any

node. The destination disk can be at any location. It has successfully been tested on CP/NET and OMNI/NET. Unique backup routines can be

predefined for flexible control. For example, individuals in a large organization can have their own backup proces dures. With complete security BackRest can now back up and restore

password-protected files on MP/M MP/M-86 and Concurrent CP/M. BackRest can now use another ard or floppy disk as the destination th the option of updating or scratch-Improved error handling now pross errors that occur while other er-Three popular features that never 1 improvement have been re-1) BackRest creates manageports to show what it has done ides statistics of hard disk ushandles sparse files; and 3) files /

Buying your hardware, software, peripher and accessories is as easy as

Here are just a few of our great buys...

Epson	from \$275
Diablo 630	. \$1625
Brother	
Datasouth	
Okidata	
Gemini	
Comrex	
ZVM 122 Amber Monitor	\$128
ZVM 123 Green Monitor	
Quadchrome Color	
Monitor	\$465
AST Six Pack Plus	from \$265
Quadram's New	
384 Board	from \$245
Quadlink	\$475
Tecmar Graphics	
Master	call
Memory Chips in	
64K Increments	\$55
Tandon 100-2 Double Sided	
Disk Drives	\$239
Ack shout our Comorate C	adit Daliaian

Specializing	in	IBM	and	MS-DOS	
software					

WIGPOSOLE COMDUCTS.		Microsoft	Compilers:	
---------------------	--	-----------	------------	--

mildi oboito oomphorbi	
C	\$350
FORTRAN	\$235
Pascal	
BASIC	\$285
COBOL	\$495
Word Processors:	
Multimate	\$325
Word Perfect.	
WordStar Professional Pack.	
Microsoft Word w/Mouse	
EasyWriter II including	
EasyMailer and EasySpeller.	\$210
Databases:	
dBase II	\$385
EasyFiler	\$250
Friday	
Accounting Systems:	
IUS	Ticas
	11009

Ask about our Corporate Credit Policies

If you don't see it listed here, call for our price. All prices plus shipping; prices subject to change without notice. NO EXTRA CHARGE FOR CREDIT CARD PURCHASES.



Micro Storehouse Company 333 Peters Street, S.W. Atlanta, Georgia 30313 In Georgia call 404-577-8892

Visa, MasterCard and American Express accepted CIRCLE 17 ON READER SERVICE CARD

NEW PRODUCTS

Continued from page 135 too large for a single disk are split. Back-Rest is available for CP/M, MP/M, CP/NET, CP/M-86, MP/M-86, Concurrent CP/M, TurboDOS, MMMost, and MS-DOS.

Stok Software, Inc., *17 West 17th St., New York, NY 10011; (212) 243-1444.*

CIRCLE 328 ON READER SERVICE CARD

ESDI/ESTI drives

OMTI has announced the introduction of the Series 6000 family of intelligent data controllers designed to attach disk and tape drives having the ESDI/ESTI (Enhanced Small Disk/Tape Interface) to a variety of host systems. The host computer bus is the industry standard SASI (ANSI-SCSI) bidirectional bus interface, with its associated high-level command set.

The ESDI/ESTI disk and tape interface was developed by a cooperative effort of disk and tape drive manufacturers interested in meeting the demand for increased performance and capacity while providing an industry standard interface. Described as an evolution of the ST506/412 interface, the ESDI/ESTI interface standard is data rate independed (NRZ), encoding method independent, and defines a serial command and response protocol. This makes it possible for controllers to dynamically determine the drive parameters. The ESDI/ESTI interface is unique in the sense that both disk and tape drives can be attached on the same bus without sacrificing the performance characteristics or cost of either.

The Series 6000 controllers are designed around OMTI's third-generation advanced VLSI data controller chip set. This 15-megabit chip set provides performance features such as consecutive sector transfers, 2.0 MB host data transfer rates, and intelligent buffer management. The Series 6000 family will initially consist of the Model 6100 ESDI controller and the Model 6300 ESDI/ESTI controller, with other products to follow.

The Model 6100 disk controller is packaged in the industry standard $5^{1}/_{4}$ " form factor and will support up to four ESDI disk drives. Features include disk data rates up to 10 megabits per second, 2.0 MB host data transfer rates, consecutive sector transfers, overlapped seek operation, automatic configuration of disk parameters (heads, cylinders, sectors/track, data encoding method, etc.) on power-up, format using the drive manufacturers prerecorded defect list, 48-bit ECC error correction code with 20-bit error correction capability, defective sector/track handling and interdevice copies.

The Model 6300 disk/tape controller is also packaged in the industry standard $5^{1}/_{4}$ " form factor and will support up to four ESDI/ESTI and/or ST506 devices. The ESTI devices may be streaming, start/stop, and/or block addressable tape drives. In addition to the Model 6100 features, the Model 6300 disk/tape controller supports tape data transfer rates to 5 megabits per second, automatic configuration of tape parameters (tracks, tape speed, tape density, data encoding method, etc.) and interdevice copies.

The ANSI-proposed Small Computer System Interface (SCSI) (also know as SASI) is implemented in the **OMTI** Series 6000 intelligent controller family. SCSI defines a host level I/O bus structure that can be operated at data rates in excess of 1.5 MB per second. The primary objective of this interface is to provide host computers with device independence, so that disk drives, tape drives, and future devices can be added to the host computer without requiring moodifications to the generic system software or hardware. The ESDI/ESTI device level interface supports this concept by suppling the important device parameters upon request.

Prices: (in quantities of 1000): Model 6100, \$255; Model 6300, \$350.

OMTI, 557 Salmar Ave., Campbell, CA 95008; (408) 370-3555. CIRCLE 329 ON READER SERVICE CARD

PC bubble memory board

Helix Laboratories, Inc., has introduced the PC Bubble board, a halfmegabyte bubble memory expansion board designed to emulate a "mini-Winchester" in the IBM Personal Computer. The board brings many of the convenient features of the fixed disk to the PC without requiring an increased or external power supply.

The PC Bubble board responds to fixed disk commands under most operating systems including MS-DOS 2.0, Softech Pascal IV.13, and CP/M-86 for the PC/XT. Software features such as the RESTORE and BACKUP commands as well as partitioning to hold multiple operating systems are available to the user. If the AUTOSCAN ROM BIOS is installed, the PC Bubble can also cold boot any of the above operating systems.

The all solid-state PC Bubble contains four Intel 7110 one-megabit bubble memories, providing rugged, nonvolatile mass memory with no moving parts, as well as immunity to dusty, hostile environments. Operation is completely quiet. Mean access time (40 ms) and data transfer rate (400 kbit/s) of the board result in file transfers that are several times faster than floppy disk. Bubble memory technology makes the PC Bubble several orders of magnitude more reliable than either the fixed or floppy disk.

In addition to the PC, the PC Bubble works in the IBM XT and most IBM-compatible computers. The lower power demands and compactness of the PC Bubble make it a unique enhancement to compatible portables, such as the Compaq and Corona.

Price: \$1,495, with a four-to six-week availability time.



Helix Laboratories, Inc., 16776 Bernardo Center Dr., Ste. 106A, San Diego, CA 92128; (619) 451-0270 CIRCLE 330 ON READER SERVICE CARD

Monolithic Power FET Arrays

Supertex Inc., active in CMOS and DMOS technology, has introduced monolithic power FET arrays designed to drive high-voltage, nonimpact printers or flat panel (plasma, LCD or electroluminescent) displays. The 8-channel, AN01 (N-channel) and AP01 (P-channel) devices are fabricated using lateral DMOS technology.

The devices, which are available in 18-pin DIPs, reduce the cost per channel by up to 40% compared to similar circuits designed with discrete TO-92 parts. In addition to cost benefits, the arrays reduce insertion costs and improve board space utilization.

The arrays have common-source construction with underdedicated gates and drains. This provides the circuit design flexibility by allowing each FET to be independently driven. Designers using these arrays can directly interface CMOS logic with high voltages.

The AN01 and AP01 can sustain continuous drain currents of 30 mA and 15 mA per channel respectively and are rated from 200 to 400 volt drain to source voltage. Both are available from stock in production quantities.

Prices: Pricing depends on voltage level and whether the devices are plastic or ceramic. AN01 20NA (200 volts): \$249 in 1K quantities; AP01 20NA (200 volts): \$309 in 1K quantities. Both also available at 300 and 400 volt levels; prices are higher for the ceramic models.

Supertex Inc., 1225 Bordeaux Dr., Sunnyvale, CA 94086; (408) 744-0100. CIRCLE 331 ON READER SERVICE CARD

SOFTWARE DESCRIPTIONS

TPM (TPM I) - \$80 A Z80 only operating system which is capable of running CP/M programs. Includes many features not found in CP/M such as independent disk directory partitioning for up to 255 user partitions, space, time and version commands, date and time, create FCB, chain program, direct disk I/0, abbreviated and time, create FCB, which share Math Star (without shore or and and most Multiphot for Math Star (without shore) and most of the start of commands and more! Available for North Star (either single or double density). TRS-80 Model I (offset 4200H) or II. Versafloppy L or Tarbell I

TPM

BASIC I

ZDDT

TPM-II - \$125 An expanded version of TPM which is fully CP/M 2.2 compatible but still retains the extra features our customers have come to depend on. This version is super FAST. Extended density capability allows over 600K per side on an 8" disk. Availa ble preconfigured for Versafloppy II (8" or 5"). Epson QX-10. Osborne II or TRS-80 Model II.

CONFIGURATOR I

DEBUG

QED

LINKER

MODEM

This package provides all the necessary programs for customizing TPM for a floppy controller which we do not support. We suggest ordering this on single density (8SD)

Includes: TPM-II (\$125). Sample PIOS (BIOS) SOURCE (\$FREE). MACRO II (\$100). LINKER (\$80). DEBUG I (\$80). QED (\$150). ZEDIT (\$50). TOP I (\$80). BASIC I (\$50) and **BASIC II (\$100)** NOW \$250 \$815 Value

CONFIGURATOR IL

Includes: TPM-II (\$125). Sample PIOS (BIOS) SOURCE (SFREE). MACRO II (\$100). MACRO III (\$150). LINKER (\$80). DEBUG I (\$80). DEBUG II (\$100). QSAL (\$200). QED (\$150), ZTEL (\$80), TOP II (\$100), BUSINESS BASIC (\$200) and MODEM SOURCE (\$40) and DISASSEMBLER (\$80)

\$1485 Value

NOW \$400

MODEL I PROGRAMMER

This package is only for the TRS-80 Model I. Note: These are the ONLY CDL programs available for the Model I. It includes: TPM I (\$80). BUSINESS BASIC (\$200). MACRO I (\$80). DEBUG I (\$80). ZDDT (\$40). ZTEL (\$80), TOP I (\$80) and MODEM (\$40) **NOW \$175** \$680 Value

MODEL II PROGRAMMER -

This package is only for the TRS-80 Model II. It includes: TPM-II (\$125). BUSINESS BASIC (\$200). MACRO II (\$100). MACRO III (\$150). LINKER (\$80). DEBUG I (\$80). DEBUG II (\$100). QED (\$150). ZTEL (\$80). TOP II (\$100). ZDDT (\$40). ZAPPLE SOURCE (\$80). MODEM (\$40). MODEM SOURCE (\$40) and DISAS-SEMBLER (\$80) NOW \$375 \$1445 Value

BASIC I - \$50. a 12K - basic interpreter with 7 digit precision. BASIC II - \$100. A 12 digit precision version of Basic I.

BUSINESS BASIC - \$200. A full disk extended basic with random or sequential disk file handling and 12 digit precision (even for TRIG functions). Also includes PRIVACY command to protect source code, fixed and variable record lengths, simultane-ous access to multiple disk files, global editing, and more!

ACCOUNTING PACKAGE - \$300, Written in Business Basic. Includes General Ledger. Accounts Receivable/Payable and Payroll. Set up for Hazeltine 1500 terminal. Minor modifications needed for other terminals. Provided in unprotected source form

MACRO I - S80. A Z80/8080 assembler which uses CDL/TDL mnemonics. Handles MACR0s and generates relocateable code Includes 14 conditionals. 16 listing controls. 54 pseudo-ops. 11 arithmetic/logical ops. local and global symbols. linkable module generation, and more!

MACRO II - S100. An improved version of Macro I with expanded linking capabilities and more listing options. Also inter-nal code has been greatly improved for faster more reliable operation

MACRO III - \$150. An enchanced version of Macro II. Internal buffers have been increased to achieve a significant improvement in speed of assembly. Additional features include line numbers. cross reference, compressed PRN files, form feeds, page parity, additional pseudo-ops, internal setting of time and date, and expanded assembly-time data entry.

DEVELOPER I Includes: MACRO I (S80). DEBUG I (S80). ZEDIT (S50). TOP I (S80). BASIC I (S50) and BASIC II (S10 NOW \$150 \$440 Value

ZTEL

QSAL

ZEDIT

TOPI

6502X

TPM II

DEVELOPER II -

Includes: MACRO II (\$100). MACRO III (\$150). LINKER (\$80). DEBUG I (\$80). DEBUG II (\$100). BUSINESS BASIC (\$200), QED (\$150), TOP II (\$100), ZDDT (\$40), ZAPPLE SOURCE (\$80), MODEM SOURCE (\$40), ZTEL (\$80), and DISASSEMBLER (\$80). NOW \$350 \$1280 Value

DEVELOPER III -

Includes: QSAL (S200). QED (\$150). BUSINESS BASIC (\$200). ZTEL (\$80) and TOP II (\$100) NOW \$300 \$730 Value

COMBO

Includes: DEVELOPER II (S1280). ACCOUNTING PACK-AGE (\$300). QSAL (\$200) and 6502X (\$15 NOW \$500 \$1930 Value

LINKER - S80 A linking loader for handling the linkable dules created by the above assemblers

DEBUG I - S80. A tool for debugging Z80 or 8080 code. Disassembles to CDL/TDL mnemonics compatible with above assemblers Traces code even through R0M Commands include Calculate. Display. Examine. Fill. Goto. List. Mode. Open File. Put. Set Wait Trace and Search

DEBUG II - S100. A superset of Debug I. Adds Instruction Interpreter. Radix change. Set Trap/Conditional display. Trace options and Zap FCB.

6502X - S150 A 6502 cross assembler Runs on the Z80 but assembles 6502 instructions into 6502 object codel Similar features as our Macro assemblers

QSAL - S200. A SUPER FAST Z80 assembler Up to 10 times taster than conventional assemblers. Directly generates code into memory in one pass but also to offset for execution in its own memory space. Pascal like structures: repeat. until. if ...then ...else while do begin end case of Multiple statements per line, special register handling expressions, long symbol names, auto and modular assembly, and more! This one uses ZILOG Mnemonics

QED - S150. A screen editor which is both FAST and easy to learn Commands include block delete, copy, and move to a named file or within text, repeat previous command, change locate, find at start of line, and numerous cursor and window movement functions. Works with any CRT having clear screen, addressable cursor, clear to end of line, clear to end of screen, and 80X24

DISK FORMATS

TPM I:

TPM-II:

8XD

When ordering software specify which disk format you would like

CODE DESCRIPTION

- 8SD 8" IBM 3740 Single Density (128 bytes/26 sectors/77 tracks)
- 8" Double Density (256 bytes/26 sectors/77 tracks) 8DD
 - 8" CDL Extended Density (1024 bytes/8 sector/77 traceks 616K
- 550 5.25" Single Density (TRS80 Model I. Versafloppy I. Tarbeli I)
- 5FP 5.25" Epson Double Density
- 5.25" IBM PC Double Density 5PC
- 5XE 5.25" Xerox 820 Single Density
- 50S 5.25" Osborne Single Density
- 5ZA 5.25" Z80 Apple (Softcard compatible)

TPM INFO When ordering TPM I or II. in addition to Disk Format. please specify one of the following codes:

- DESCRIPTION CODE
- NSSD/H North Star Single Density for Horizon I/O
- NSSD/Z North Star Single Density for Zapple I/O
- North Star Double Density for Horizon I/O NSDD/H NSDD/Z North Star Double Density for Zapple 1/0
- **TRS80-I** TRS-80 Model I (4200H Offset)
- TRS80II TRS-80 Model II
- VIR
- Versafloppy I 8" Versafloppy | 5.25' VI5
- Versafloppy II 8" (XD) VII8
- VII5 Versafloppy II 5.25"
- TRS80II TRS-80 Model II (XD)
- Prices and Specifications subject to change without notice.

CIRCLE 84 ON READER SERVICE CARD

TPM. Z80. CP/M. TRS80 are trademarks of CDL. Zilog. DRI and Tandy respectively

ZTEL - S80. An extensive text editing language and editor modelled after DEC's TECO.

ZEDIT - S50. A mini text editor. Character/line oriented. Works well with hardcopy terminals and is easy to use. Includes macro command capability

TOP I - S80. A Text Output Processor for formatting manuals. documents, etc. Interprets commands which are entered into the text by an editor. Commands include justify, page number, heading. subheading. centering. and more.

TOP II - S100. A superset of TOP I. Adds: embedded control characters in the file, page at a time printing, selected portion printing, include/merge files, form feed/CRLF option for paging, instant start up, and final page ejection.

ZDDT - S40. This is the disk version of our famous Zapple monitor. It will also load hex and relocatable files.

ZAPPLE SOURCE - S80. This is the source to the SMB ROM version of our famous Zapple monitor. It can be used to create your own custom version or as an example of the features of our assemblers. Must be assembled using one of our assemblers.

MODEM - A communication program for file transfer between systems or using a system as a terminal. Based on the user group version but modified to work with our SMB board or TRS-80 Models I or II. You must specify which version you want.

MODEM SOURCE - S40. For making your own custom version. Requires one of our Macro Assemblers.

DISASSEMBLER - \$80. Does bulk disassembly of object files creating source files which can be assembled by one of our assemblers.

HARDWARE

- S-100 SMB II Bare Board \$50. "System Monitor Board" for S-100 systems. 2 serial ports. 2 parallel ports. cassette inter-face. 4K memory (ROM. 2708 EPROM. 2114 RAM), and power onjump. When used with Zapple ROM below, it makes putting Zapple ROM \$35. Properly initializes SMB I/II hardware. pro-
- vides a powerful debug monitor. IBM PC Big Blue 280 board \$595. Add Z80 capability to your
- IBM Personal Computer. Runs CP/M programs but does not require CP/M or TPM. Complete with Z80 CPU. 64K add on memory. serial port. parallel port. time and date clock with battery backup, hard disk interface, and software to attach to PC DOS and transfer programs. Mfr'd by QCS. 50% Discount on all CDL software ordered at the same time as a Big Blue (and for the Big Blue).
- APPLE II Chairman Z80 \$345, Add Z80 capability to your Apple II/II Plus computer. Runs CP/M programs with our more powerful TPM. Includes 64K memory add on (unlike the competition this is also useable by the 6502/DOS as well as the Z80). TPM, QSAL assembler, QED Screeh Editor, and Busi-

Includes: 6502X (\$150), MACRO II (\$100), MACRO III (\$150), QSAL (\$200), QED (\$150), LINKER (\$80), DEBUGI (\$80). DEBUG II (\$100). ZDDT (\$40) and BUSINESS BASIC (\$200) NOW \$325 VALUE: \$1250

\$175 when purchased with AMT "Chairman" Board

ORDERING INFORMATION:

VISA/MasterCard/C.O.D. Call or Write With Ordering Information



OEMS:

Many CDL products are available for licensing to OEM's. Write to Carl Galletti with your requirements. Dealer Inquiries Invited

For Phone Orders ONLY Call Toll Free... 1-(800) 458-3491 (Except Pa.) Ask For Extension #15

For information and Tech Oueries call

(609) 599-2146



342 Columbus Avenue/Trenton, NJ 08629





LETTERS

Continued from page 45

bank is currently selected. This memory is known as common, or global, memory. Code which changes banks must execute in common memory so that the instruction executed after the one which switches banks is the following instruction, rather than whatever happens to be at the corresponding address in another bank. This arrangement can be achieved using memory boards smaller than 64K, by having one board for the common memory addresses which ignores the extended address.

In order to try to solve this problem with memory boards of 64K or larger, things begin to get tricky. I would like to discuss both a straightforward solution and a more sophisticated one. Since these involve more complicated circuits, rather than simple changes to Bender's circuits, I will discuss them only in general terms.

The straightforward solution checks the regular address lines to determine whether an address is in common memory or not. (With an 8K common memory, it would check lines A13-A15.) If the address is not in common memory, the action is as before, using the contents of the latch to assert the extended address lines; but if the address is in common memory, a constant value of 0 is used. In either case, the ADSB*-gating is used, of course. In this way, addresses in common memory will always be mapped to bank 0.

The problem with the straightforward solution is that the memory in other banks which is "hidden" by the common memory in bank 0 will never be used, and is thus wasted. If this is unacceptable, then a more sophisticated memory mapping circuit must be used, which maps "logical" addresses (as specified by the address lines of the CPU and an extended address latch port) onto arbitrary 24-bit physical addresses. With such a circuit the physical memory could be arbitrarily divided up into a common memory section and some number of banks of whatever size is desirable, and no memory would be wasted. A memory mapping circuit could be built with a RAM (or a ROM, if your configuration doesn't change much) and some support circuitry, but there are two disadvantages to keep in mind: the necessary circuit is fairly complicated, and it requires interception of the CPU address lines before they reach the bus; therefore modification of, and a jumper cable to, the CPU board is necessary.

A few unrelated complaints: the Bender article mentioned a "Listing 1"; try as hard as I might, I couldn't find one. Also, in general, I have found the placement of listings and figures in your magazine to be distressingly distant from the text which references them.

> Kurt Gollhardt 128 E. 7th St., Apt. 308 Plainfield, NJ 07060

Editor's note:

The listing to Dr. Bender's article, which was inadvertantly omitted, was subsequently published on page 140 of the December 1983 issue.

Dear Mr. Libes,

I found both "The New 16-bit Super Microprocomputers" and "An Introduction to Local Area Networks: Part II" unnecessarily hard to read because the figures were so many pages beyond the text. I would prefer smaller figures, all on one or two pages, or the text squeezed among the illustrations so they flanked the text or (perhaps best) a combination of the two, since I felt many of the figures were too large for their content and thus could have been smaller and closer to the text.

I suspect that the figure on page 40 could have been clearer, since it seems the table names (GDT, etc.) are in the "visible" part, while the actual registers are in the "invisible" part. Also, having the top section of a table white (e.g., "BASE ADDRESS") usually indicates that it is a title block, which does not seem to be the case here.

Mike Firth 104 N. St. Mary Dallas, TX 75214

Dear Mr. Libes,

Andrew Bender's hardware review of the CompuPro 86/87 system (November 1983) touched on many of the problems involved in configuring CompuPro boards with older hardware. Here are some observations resulting from my own recent experiences.

1) Older I/O boards: the problem with many I/O boards is not so much a problem of speed as it is a problem of bus compatibility. Just as the CompuPro CPU and disk controller will not work on a nonterminated motherboard, some of the older I/O boards (at least the TEI 3P+3S vintage 1977 I have) will not work on terminated motherboards. In my case, the addition of address buffers fixed the I/O board.

2) Stepper motors employing the steel band widget technology such as found in the Shugart 850 will run much cooler than the screw mechanism types.

3) For some reason the CBIOS is written with the ACT86 assembler rather than the assembler supplied with CP/M-86. One is therefore compelled to buy an additional assembler if one wants to make significant changes to the CBIOS. Finally, those with System Support Boards (or other similar boards) can use the EPROM at the top of memory to initialize any nonstandard hardware they might have. That is, put a jump at the reset point (FFFF0) to an area in the EPROM, do whatever you have to do, *then* jump to the disk loading process.

> David Langmann 2900 Connecticut Ave. NW Washington, DC 20008

Dear Mr. Libes,

I have some comments on the S-BASIC Compiler that was reviewed in the October 1983 issue. First, the reviewer, when stating how fast S-BASIC was, did not make clear whether he was referring to execution speed or the amount of time taken to compile the source code. Having written quite a few programs in it over the last year, I must say that it compiles code fairly swiftly and compactly, but the execution times are extremely slow, in some cases slower even than DR's CBASIC2. Intrepreted MBASIC-80 runs circles around it, even on long programs. Floating point calculations are especially tedious, running almost 10 times slower than MBASIC for equivalent precision.

Speaking of floating point, there is a bug in S-BASIC's square root algorithm such that the error of the function increases with increasing value of the operand. Users are advised to use the equivalent $(x)^{-.5}$ instead, which gives accurate results. Also, when doing character or string I/O via PRINT # statements, CHR\$(0) is not allowed. And, although procedures and functions can have local variables, the names of these variables must be unique, i.e., all of your math functions cannot use 'X' as their dummy parameter. This is an annoyance, especially when creating libraries of functions and procedures, which the compiler handles so nicely.

Excepting these minor (?) quibbles, I must agree with Mr. Parker's assessment of the power and flexibility of the language. If it weren't for the lack of speed in execution, it would be my favorite BASIC for the 8080/Z80. Considering its low cost, it is still quite a deal.

If only it were fast....

W. John Bau Director SPICA 1601 Paseo de Peralta Santa Fe, NM 878501

Dear Mr. Libes, *Re: Loading and calling machine code from Basic:* In the October 1983 issue of *Micro-systems*, Costa and Leibson describe a method by which a Basic program can load a .HEX file produced by an assembler such as ASM. Here is a simpler way, which depends on the realization that you can read a .HEX file directly from Basic, sort out the subroutine (you know it's got to be in there somewhere), and poke it into memory.

Listing 1 shows the .PRN file of a demonstration subroutine. When this subroutine is called, it prints a message to the console and returns to Basic. The associated .HEX file is shown in Listing 2. Notice the correspondence between the second column of the .PRN listing and the data field of the .HEX listing (F5 at 8000H, C5 at 8001H etc.). The file is structured in what is called Paper Tape Record Format. The colon signals the start of the record. The record type is 00 for data records. The sum of all the bytes in the record, starting with the record length and ending with the checksum, should be evenly divisible by 256. A record length of zero indicates end-of-file.

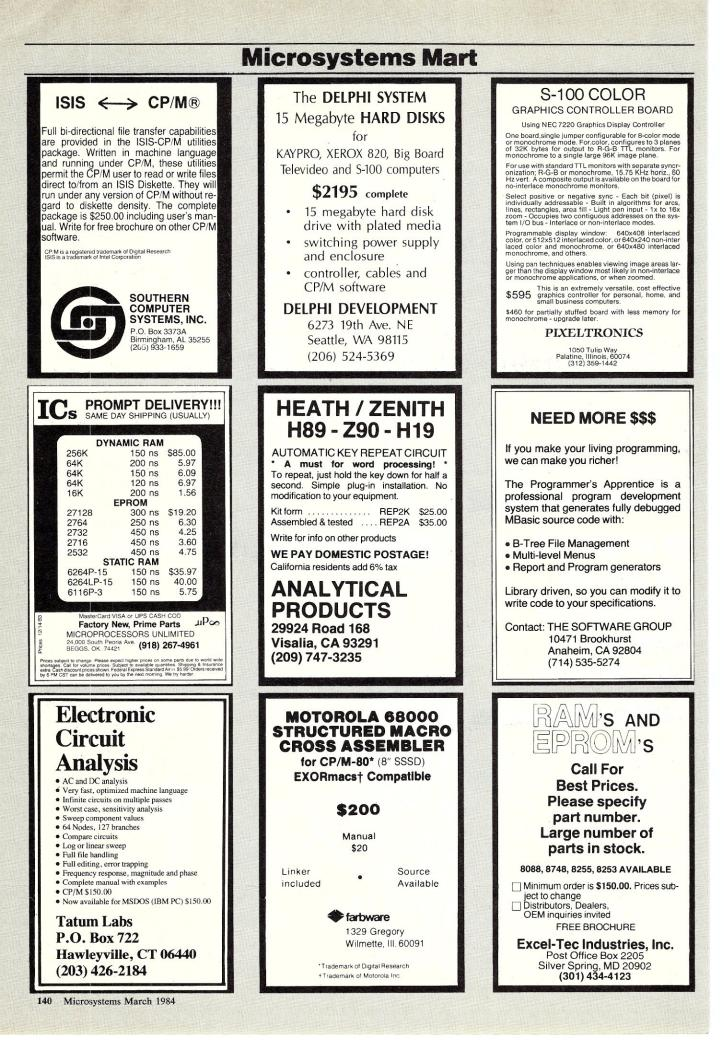
Listing 3 is a program in Mbasic to load the subroutine and run it. To use this method you will need to splice the

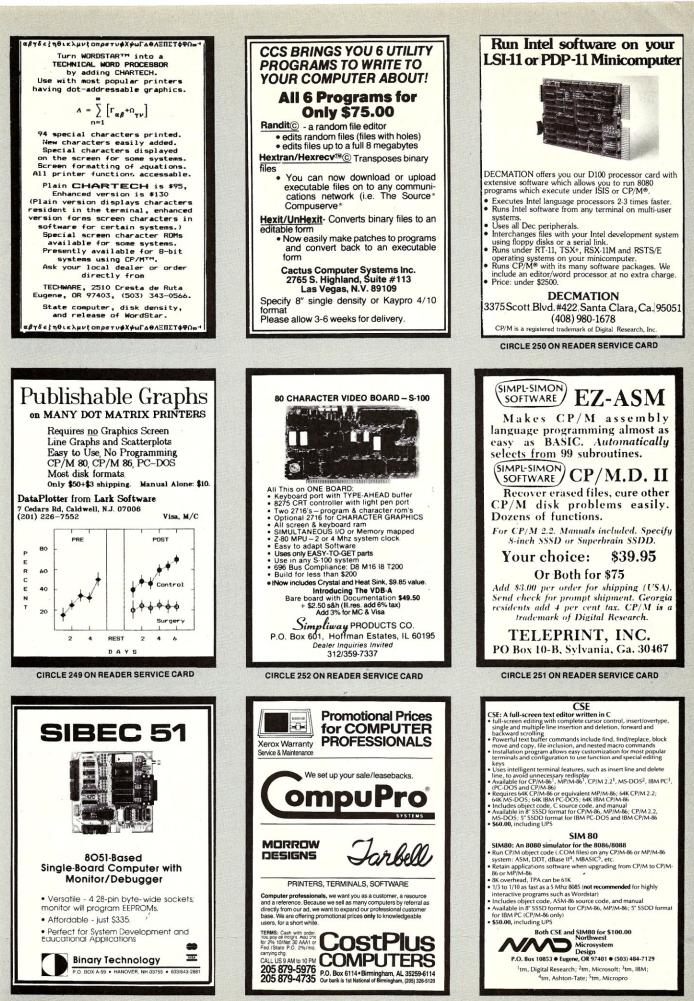
A simpler way to sort out a subroutine and poke it into memory.

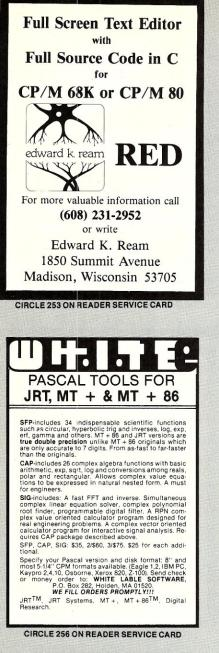
loader segment (lines 210 to 350) into your program and provide the appropriate memory limit, subroutine name and call location (lines 130, 140 and 150). A different Basic dialect may require, in addition, some attention to the syntax of the file handling instructions, variable naming restrictions, and hexadecimal number representation. In some of the earlier Mbasic version 5.xx releases, the Clear instruction (line 130) doesn't work. You can accomplish the same thing by using the highest memory initialization option when loading Basic (e.g., A > MBASIC /M:&H7FFF).

> Dave Russell 12 Winchester Street Southboro, MA 01772














TECHTYPE

You need to write по-русски? ?יעברית? En español? Or worse yet --

Your present word processing system isn't exactly a polyglot and flunks algebra? What's the solution?

TECHTYPE" is a text-format index in solution: TECHTYPE" is a text-formating system designed espe-cially for acientific, engineering, mathematical, and multi-lingual document preparation. TECHTYPE runs under CP/MP and is adaptable to most hardware. By us-ing your present editor and its three programs

you can spend more of your time solving equations in-stead of typing them.

Unlimited sub/superscript levels
 Control of format, font, pitch, and emphasis.

CIRCLE 246 ON READER SERVICE CARD

🖋 EPROMS 🗳 CP/M

INTERFACES THROUGH ONE 8 BIT INPUT PORT AND OUTPUT PORT. 16 WIRES - NO SPECIAL HANDSHAK CONTROL SOFTWARE COMMANDS - COMPARE DRAM W/RA FROM DAR BROM(S) - COMPARE DRAM W/RA FROM CAAM BROM(S) - COPY BROM - COPY CAAMADER - COPY CAAMADER

(Car ALSO AVAILABLE FOR OSBORNE 1 (TM)

BARE P.C. BOARD WITH COMPLETE DOCUMENTATION

TO ORDER SEND CHECK, MONEY ORDER OR CALL

AND SOFTWARE ON AN 8" SINGLE DENSITY DISKETTE

- FEATURES -

STAND ALONE BOARD ELECTRONIC SWITCHI OF EPROM TYP ON BOARD SUPPLIES 28 PAGE MANUAL

DESIGNED WITH EASY-TO-GET PARTS WORKS WITH ANY CP/M SYSTEM USES 24 VOLT XFMR FOR POWER

GREEN MOUNTAIN RADIO

RESEARCH COMPANY

240 Staniford Road Burlington, Vermont 05401 U.S.A. 802-862-0997

NDSHAKE LINES.

513/752-7218

\$69.


- COMPARE EPROM W/RAM - VERIFY EPROM IS ERASED - COPY EPROM - DISPLAY/MODIFY RAM (MONITOR) (MONITOR HAS 11 SUB COMMANDS FILL-DUMP-XFER-MODIFY ETC.)

Multipass printing allows the use of up to ten dif-ferent fonts with only one printwheel change per page per font. Price \$300.

DISPLAY - Preview on CRT screen
 DRAFT - High-speed dot-matrix printout
 PRINT - High-quality daisywheel printout

TECHTYPE's capabilities include: Multiple type fonts
 Multipass printing

rse yet -- $P_{nm}(\cos \theta) = \frac{\sin^{m}\theta}{2^{n} n!} \frac{d^{n+m} (n^{2} - 1)^{n}}{dn^{n+m}}$?



classified ads

CLASSIFIED RATES: Per Word, 15 Word Minimum. REGULAR: \$1.35. EXPAND-AD: \$2.03. GENERAL INFORMATION: Prepayment discounts available. Payment must accompany order except credit card — Am. Ex., Diners, MC, VISA (include exp. date) or accredited ad agency insertions. Copy subject to publisher's approval; must be typewritten or printed. First word set in caps. Advertisers using P.O. Boxes MUST supply permanent address and telephone number. Orders not acknowledged. They will appear in next available issue after receipt. Send order & remittance to: Classified Advertising, MICRO-SYSTEMS Magazine, 1 Park Avenue, New York, NY 10016. Direct inquiries to (212) 725-3927.

SOFTWARE

WANT TO TRADE new unopened Wordstar, mailmerge, supercalc 2, D Base II, all CP/M 86 8" disks, calostar CP/ M80 8", for Pascal MT + CPM 86 8", Access Manager 86 8", and RAM 21. R. Morrison, P.O. Box 188, Cannon Beach, OR 97110. Phone (503) 436-1122

STRUCTURED ASSEMBLY LANGUAGES SAL/80 and SAL/ 86 do for assembler what RATFOR does for FORTRAN. Improves productivity by factor of two, maintainability by Improves productivity by factor of two, maintainability by order of magnitude. Extensively documented, available all CP/M formats. \$59.00, requires MAC/RMAC and 64K RAM. California residents add 6%. PROTOOLS® "Soft-ware Tools for the Professional", 24225 Summerhill Av-enue, Los Altos, CA 94022. (415) 948-8007.

COMPUTER EQUIPMENT/SUPPLIES

FREEI Computer & Supplies Catalog—low prices—sat-isfaction guaranteed—DATA SYSTEMS, Box 99, Fern Park, FL 32730. (305) 788-2145.

COMPUTER PAPER—Save \$\$\$; Top quality. Low single carton prices. Free samples. Shipping via UPS. Call A-1, (800) 628-8736 or (213) 804-1270.



Just let us know and we'll mail you a FREE Creative Computing Catalog-16 pages filled with books, buyer's guides, magazines, and more!

To get your FREE catalog, write to: Creative Computing Catalog, Dept NA1X 39 East Hanover Ave., Morris Plains, NI 07950.

LETTERS

Continued from page 139 Gentlemen,

The machine code loader for MBASIC-80 presented by Larry Costa and Steve Leibson (*Microsystems*, October 1983) is relatively fast when compared with the use of DATA and POKE statements, as described by the authors. By the use of a technique from the Microsoft Softcard BASIC Interpreter Reference Manual, an even greater increase in speed and in efficiency can be obtained.

Costa and Leibson make use of the ASC and MID\$ function in a FOR-NEXT loop to pick out each individual byte of machine code in a 128-byte sector, and then POKE it into memory. The loop is repeated until every sector is loaded into memory. Instead of this byte-by-byte method, each sector of code can be placed into memory by the use of a single LSET statement. This is done by first setting up a dummy string, C\$, of 128 bytes in length, and pointing it into the area reserved for machine code, via the VARPTR and POKE functions. To the MBASIC interpreter C\$ now consists of the 128 bytes of memory where the sector of machine code is to reside. This sector of code is

Instead of using the byte-by-byte method, place each sector of code into memory via a single LSET statement.

then read from the disk, and placed into C\$ by the LSET statement, which left justifies the string and so avoids dynamic reallocation of string space for C\$. Then the pointers are updated to point to the next 128 bytes of memory, ready for the next sector of code.

In order to implement this method, line 30040 of Costa's and Leibson's MBASIC code should be replaced with the lines shown in Listing 1.

The speed of this technique really

LISTING 1 30040 C\$=T\$: P%=VARPTR(C\$)+1: Set up 128-byte dummy string, and get location of address pointers. L%=&HOO: H%=&HB8 Get low byte, high byte of base address of machine code. 30045 FOR I=1 to NS%: Loop through each sector of code. POKE P%, L%: POKE P%+1, H%: Set the pointers of C\$ to point to the machine code reserved area. GET#2,1: LSET C\$=T\$: Get the code, and put it into C\$ L%=(L% XOR 128): H%=H%-(L%=0): Update the pointers to point to the area for the next

NEXT I

becomes evident when it is used to set up a large machine-language environment in high memory of Basic. I have used it to load an area of 4K in less than 6 seconds. It is a vesatile method, able to be adapted to save and/or move a block of memory quickly. The use to which it is put in the Microsoft manual is the loading and saving of high-resolution graphics screens.

Peter Tyler Department of Clinical Chemistry The Queen Elizabeth Hospital Woodville, South Australia 5011

Dear Mr. Libes,

The article on "Floppy Problems" in the December '83 issue struck home with me, as it probably did with many S-100 readers. In particular, the editorial comments at the end of the article were most interesting.

However, they presented only half the problem. The gist was that an S-100 board manufacturer does not (and should not have to) provide suport for system configurations using its board other than the systems for which the manufacturers made the board.

Consider the poor customer. S-100 board manufacturers rarely put in their ads or catalogs all the 'fine print' which describes the gotchas. My favorite horse which, I think, richly deserves flogging is the Texas company that advertised its disk controller in stand-alone ads. Naive purchasers like me found to their dismay that they faced a considerable dilemma. Either there were many other purchases required from the same company because all the software was tied together (key portions of the BIOS coming with each of several boards), or there was considerable programming to be done to bring the controller up. The company involved was monumentally uncooperative. After a considerable period of time, I disposed of the board on

sector. Loop around for the next sector.

principle, preferring the products and approach of a more honest company.

I think a prospective purchaser seeing an ad unfettered by restricitons is entitled to expect that the board can be used in a variety of systems of the customer's choosing. Details to facilitate the user's reasonably expected needs should be included. This certainly doesn't mean that the manufacturer itself has to go through all the effort of interfacing with every board and every conceivable combinaiton of products; there are many capable customers buying stand-alone S-100 boards who will be glad to accept that challenge, given sufficient information on the product in the manual.


I guess the solution is to ask manufacturers to be more honest and forthcoming in their ads, and to give us customers a fair shake when preparing a manual. Let's be frank before purchase about the limitations and restrictions as well as the benefits. Most of us will be glad to share our unusual applications and solutions with the manufacturer (user-group style), providing the manufacturer doesn't unfairly commercialize our work.

> Joseph Reymann 953 Avenida Ladera San Dimas, CA 91773

Dear Mr. Libes,

Ian Ashdown's XERA (August 1983, page 54) is a lovely program and I am glad to have it—but alas for those "six hours of file reconstruction" which prompted it! And alas too for the hours it cost him to write it! The easy solution for his inadvertent erasures was to load DUU (CP/MUG Vol.71), go to Track 3 and replace all those E5 bytes with 00. Simple.

> R. W. Odlin 2125 Hoogdal Rd. Sedro-Woolley, WA 98284



ADVERTISERS INDEX

	14	Reader			Reader		
	Page	Service	Advertiser	Page	Service	Advertiser	Page
ns Inc.	20	24	Graphics Development Laboratories	3	58	Occo	114
rises	2				100	Omni Data Products	107
	93	45	HSC, Inc.	122	188	Optronics Technology	131
chnology	40	119	Hawkeye Grafix	123		5,	
3,	1	95	Heritage Software, Inc.	6		J.D. Owens Associates	24
	107		in an angle is a start of a start				
	84	29,30	IBC	18	89	Pickles & Trout	38
	93	14	Illumination Technology	11	186	Pragmatic Designs	59
	69	48	Institute For Scientific Analysis	23	91	Pro Comp	64
		49	Integrand	58	72	Programmer's Shop	30
	60	185	Intercontinental			i regiannier e eriep	
ns	117		Microsystems Corp.	C3	60	Quelo	113
	61	11	lotech	105	196	Quic-N-Easi Products, Inc.	130
	102		lotoon	100	160	Qusar Data Products	35
	102	28	JVB Electronics	74	100	Gusar Data i roducis	00
	19	20	SVD Electionics	/ 4	190	RR Software	15
	13	27	Laboratory Microsystems, Inc.	57	20	Rocky Mountain Software	38
	108	5	Lifeboat	89	20	Hocky Wountain Conware	00
	C4	191	Logical Devices, Inc.	113	З	SD Systems	39
istributors	75	61	Loki Engineering, Inc.	125	53	SLR Systems	11
Istributors	137	248	Lomas Data Products	97	35	SWP, Inc.	53
	60	240	Lomas Data Products	97	96		121
	129	74	Magratash International Care	C 0	96 67	Sage Semi-Disk	44
nc.	81	245	Macrotech International Corp.	C2 25	23	Sierra Data Sciences	33
C.	01		Manx Software Systems	25	23		7
	101	87	Mark Williams Company		50	Software Arts	43
	131 42	70 78	MATCO, Inc.	96 91	16	Solution Technology, Inc.	43
			Mendicino Software			Solution Technology, Inc.	45
	112	44	Micro Data Base Systems	17	117	Southern Computer Systems Inc.	76
	123	85	Micro Design Associates, Inc.	29	118	Southern Computer Systems Inc.	//
	14	15	Micro-Mikes	101		T 1 0 1	
	144	17	Micro Storehouse	135	269	Telecon Systems	119
		36	Micro-Timer	133	174	Teletek	4
	117	157	Microtype	112	37	2500 AD	72, 73
	91	99	Mom's Computing	119	75	Two Bits Computer Products	119
	19	77	Multimicro	10			
D.	114	83	MuSYS Corp.	9	274	Unified Software Systems	118
Co.	91	171	Mycroft Labs, Inc.	117	82	United Controls	79
	112				108	US Digital Corp.	108
		123	New Generation Systems, Inc.	31	109	US Robotics	34
*	106	19	North Star Computers, Inc.	127			
	98				177	Wave Mate, Inc.	21
ns	106	254	OSM Computer Corp.	83	278	Workman & Associates	123
34							

Jeivice	Advertiser	Fay
169	Ackerman Digital Systems Inc.	20
197	Action Computer Enterprises	:
7	Adcom Systems	93
8	Advanced Computer Technology	40
148	Advanced Digital Corp.	
25	Ampro Corp.	10
32	Ashton-Tate	84
63	Atlantic Computer	93
201	Avocet Systems, Inc.	6
202	BD Software	60
10	BG Computer Applications	113
	Borland International	6
34	Brady Co.	10
167	Colorado Online	19
51	Complexx Systems, Inc.	1:
207	Compu-Draw	10
12	CompuPro	C
90,121	Computer Component Distributors	7
84	Computer Design Labs	13
59	Computer House	6
209	Computer Innovations, Inc.	12
26	CompuView Products, Inc.	8
66	D & W Digital	13
215	Data Access Corp.	4
33	Digital Graphic Systems	11:
64	Digital Research	12
22	Disco-Tech	1.
62	Dunbar-Ridge	14
219	Easi Software, Inc.	11
154	Ecosoft, Inc.	9
57	Electralogics, Inc.	19
102	Electronic Specialists Inc.	11.
122	Encyclopedia Publishing Co.	9
142	Extended Processing	11:
181	G & G Engineering	10
-	GMR	9
181	Gifford Computer Systems	10
144	Microsystems March 1984	

Advertiser

Reader Service

Four Answers To Your ti-User Problems

Intercontinental Micro Systems makes everything you need for S-100 bus multi-user systems, networks or single user systems. At a price that won't break your budget. Quite simply, our single board computers, slaves, 256K memories and personality boards let you build a system now, not later. The hardware works, the software works,


and the prices are what you'd expect from a company that uses the most advanced design, software and production techniques to keep costs down.

What you won't expect is the almost awesome sophistication of Intercontinental Micro System's products.

So stop messing around with multiple sourc-

ing, hardware integration problems and software nightmares. Come to Intercontinental Micro and get it all - price, performance and delivery.

Read the specs, then call, write or circle the bingo number below. We'd be glad to send more information and help solve your S-100, multi-user system problems.



CPZ-48000 SINGLE BOARD COMPUTER.

□ IEEE 696.1/D2 S-100 compliance. □ Z80A," 4MHz Operation.
 □ Floppy disk controller (FDC). Single or double sided. Single or double density. 8" or 5¹/₄" □ Two synchronous or asynchronous serial I/O channels (SIO). □ Two parallel I/O channels (PIO). □ Four channel DMA controller. □ 64K on board RAM.
 □ Memory management unit (MMU). Addresses up to 16 megabytes of system memory. □ Eight Vectored priority
 interrupts. □ Provisions for 2K or 4K onboard EPROM. □ Software selectable badd rates. □ IBM Biavor, HDIC SDIC and other protectes. □ CP/M"

able baud rates. □ IBM Bisync, HDLC, SDLC and other protocols. □ CP/M," MP/M, and TurboDOS operating systems available.

Turbo-Disk*
implementation included.

CPX-MX SLAVES.

□ IEEE 696.1/D2 S-100 compliance. □ Compatible with CPZ-48000 SBCP, any Z-80A based CPU with extended address capability or 16 bit based CPUs complying with IEEE 696.1/D2 bus specification. □ Z-80B" 6MHz (CPS-6X) or Z80A4MHz (CPS-4X) operation. □ Two synchronous (CPS-MS) or asynchronous (CPS-MA) serial I/0 ports. □ TurboD0S" & CP/NET" compatible. □ Master confiscation of slave memory for diagnostic purposes. □ Two parallel I/0 ports: pipt data for diagnostic purposes. \Box Two parallel I/O ports; eight data bits + 2 handshake lines per port. \Box 64 Kbytes of onboard dynamic RAM. \Box Master/slave memory-to-memory transfers under DMA control @ 571 Kbyte/sec transfer rate when used with CPZ-48000 SBCP. \Box Software selectable baud rates.
Usable as an intelligent I/O processor in single user system.





□ Centronics printer. □ 8 inch floppy disk. □ 5¼ inch floppy disk. □ Synchronous/ asynchronous modem.
Priam smart/smart E hard disk. □ Long distance serial communication (2000 ft @ 9600 baud). □ Shugart Associates Systems Interface (SASI). □ Clock / calendar. □ Konan David, Jr." hard disk. □ Archive tape drive.




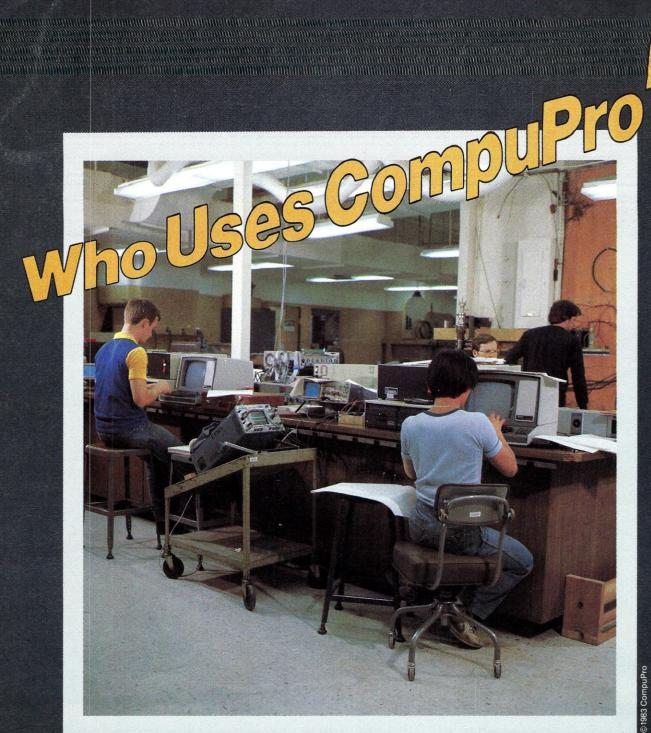
- 4015 Leaverton Court

256KMB-100 256K MEMORY.

□ IEEE S-100 bus, spec 696.1/D2 compliance. The 256KMB-100 is compatible with most IEEE S-100 board products now on the market.
□ Linear addressable to 2 megabytes.
□ 225 nano-second access time, maximum, 160 nano-seconds, typical. □ 295 nano- second read-write time, minimum.
□ Bank selectable 16K increments. □1/0 port address bank selection.

□ Configures for phantom deselection. □ Part actors but modelent. visual and/or interrupts. □ Bank selection compatible with CROMIX," CP/M2.2," MP/M," Alpha Micro, and other major systems.





In a laboratory at the Massachusetts Institute of Technology, students in computer-assisted engineering courses rely on a network of CompuPro systems.

Dr. Richard Thornton and Dr. Jeffrey Lang teach future engineers to use computers for realtime control of "everything in principle from automobiles to a nuclear power plant to a wind

turbine to heat pumps," he says.

Several factors persuaded Dr. Thornton to put CompuPro in his lab. Associates who use CompuPro systems recommended them as very fast and highly reliable, which was an important consideration because the lab's machines rarely rest. Also, other equipment in the lab relies on the same S-100 bus that CompuPro uses, which makes

interfacing easier.

"And it has the flexibility too," Prof. Thornton says. "If we want to change processors or add more memory, we can do that."

To students or staffers, CompuPro delivers performance, quality and reliability. Call (415) 786-0909 ext. 206 for the location of the Full Service CompuPro System Center nearest you.

