

## **ABC's of Selecting System DVM's**

#### A. When you need 1µV sensitivity–HP's 3455A B. When you need high reading rate–HP's 3437A C. When you need both–the combination is unbeatable

With HP's 3455A and 3437A you combine  $1\mu$ V sensitivity with an unmatched DVM reading rate of 5000/sec. You'll not only have the best performance available, but you'll probably have bought the lowest-cost solution. However, if you only need the capability of one, you'll really save.

HP's 3455A makes no compromises in calibration and service: It contains a specially designed microprocessor giving you: A. Automatic "real-time" calibration that compensates for temperature changes and aging as they occur. B. Self-test, self-diagnosis that warns you immediately when there's trouble inside your DVM, and locates the trouble for fast, easy servicing. C. A removable reference for recalibrating dc and ohms without sending the 3455A to the cal lab.

Couple this convenience with 5<sup>1/2</sup> or 6<sup>1/2</sup> digit readout (dc and ohms), better than 1 ppm (dc and ohms), true r.m.s. volts and math capability for automatically scaling your readings into more convenient units—and you've got an uncompromising DVM that's priced at only \$3200.\*

HP's 3437A reading rate of 5000/sec places this 3½ digit DVM in a category of its own. It too, contains the special HP microprocessor which: A. Runs a Timer/Pacer inside the 3437A that controls exactly when and where you are making measurements on a signal. **B.** Lets you digitize waveforms with frequency components of hundreds of kHz for controller processing and analysis. **C.** Provides a burst setting which lets you make a predetermined number of readings.

The burst setting along with trigger delay lets you digitize transients for detailed analysis by a controller. With the same controller, you can even make distortion measurements directly from the waveform. And it's priced at just \$1900.\*

Both the 3455A and the 3437A are HP-IB (Hewlett-Packard Interface Bus) compatible. The HP-IB provides a versatile interconnect system for instruments and controllers within your system, and meets IEEE Std. 488-1975. A wide and ever-growing range of HP products are HP-IB compatible to ease your system design tasks.

Find out more about the **ABC's** of selecting system DVM's. Contact your local HP field engineer or write today for more information.

\*Domestic U.S.A. price only.

#### HP DVM's... the right decision.



# SURPRISE!



## Our New Display Can Say A Lot For You

Our new HDSP-2000 Alphanumeric Display can spell it out for you in bright, crisp LED characters. The full 5x7 dot matrix can display ASCII or custom character sets including lower case and symbols. Compact and complete with on-board electronics, the HDSP-2000 dramatically reduces display system size and complexity. Each 12 pin DIP contains 4 characters with row drivers

and storage. End stackable and easy to interface, they're ideal for "smart" instruments, medical systems or business terminals, military applications, and

almost any mobile, portable or hand-held device.

The price is \$47.00\* per 4-character cluster in quantities of 125 clusters. They're in stock today at HP's franchised distributors. In the U.S. contact Hall-Mark Schweber Wilshire or the Wyle Distribution Group (Liberty/Flm

Hall-Mark, Schweber, Wilshire or the Wyle Distribution Group (Liberty/Elmar) for immediate delivery. In Canada, contact Zentronics, Ltd. \*U.S. Domestic price only.



Sales and service from 172 offices in 65 countries. 1507 Page Mill Road, Palo Alto, California 94304

1

01612A

ort

Colo

For assistance call: Washington (301) 948-6370, Chicago (312) 677-0400, Atlanta (404) 434-4000, Los Angeles (213) 877-1282

Electronics / January 6, 1977

Circle 1 on reader service card

## This time it's Model 248. A new 4<sup>1</sup>/<sub>2</sub>-digit miniature DMM offering True RMS measurement and 10/1 volt sensitivity for only \$345.

The Model 248 is further proof of Data Precision's continuing commitment to bring you today's most accurate and reliable instruments at the lowest possible price. No other True RMS 4½-digit

No other True RMS 4½-digit portable multimeter combines such high performance, size and price with so many measurement functions.

You'll get sensitivity to 10 microvolts DC and AC, unsurpassed  $\pm 0.05\%$  basic accuracy, guaranteed for one year, in a truly portable, easy to read instrument.



Measuring just 5½"x1¾"x3½", and weighing only 1.3 pounds,

our 248 is the only rechargeable portable 4<sup>1</sup>/<sub>2</sub>-digit DMM that brings you the advantage of True RMS voltage measurements from 10 microvolts to 500V and current from 10 nanoAmps to 2A. With a maximum crest factor of 5 at nominal range input and 2<sup>1</sup>/<sub>2</sub> at the 100% overrange level, the 248 measures all but the most bizarre analog waveforms at 2½ readings per second. With only 2 controls – Function and Range – and the bright 0.33" LED display for easy reading in any light, you'll save time on



every job. And Data Precision's overload protection circuits make it forgiving of mistakes.

Everything you need to put the 248 into service is supplied with the instrument. Nothing else to buy. No extra costs. Standard accessories include the rechargeable NiCd battery module, a pair of test leads, line cord with



charger, carrying case, and full instruction manual and test data.

The Model 248 is available throughout the world from Data Precision representatives. And service is available from any of our world-wide service centers.

For complete information or a demonstration, contact your local Data Precision representative or Data Precision Corporation, Audubon Road, Wakefield, MA. 01880, USA, (617) 246-1600. TELEX (0650) 949341.

 OFF
 DCV
 100 μ/μ 1

 +1.0159
 ACV
 10

 kΩ
 100

 DCmA
 1k

 SOO VAC
 10M Ω

Price U.S.A.

e've done it

... years ahead

Circle 3 on reader service card

### **Electronics**

The International Magazine of Electronics Technology

Vol. 50, No. 1 • January 6, 1977

#### **31 Electronics Review**

- MEMORY: Bubble memory gets NASA check for space use, 31 COMPUTERS: National goes after broad computer market, 32 MILITARY: Aircraft display doubles its images, 32
- KCATV: Small 4.5-meter antennas OK'd for satellite CATV, 33
- SPACE: Air Force wants to identify space objects faster, 34
- COMMUNICATIONS: Navy antenna boosts signal security, 36 NEWS BRIEFS: 36
- COMMUNICATIONS: Justice spells out how to split AT&T, 38 CAREERS: Manpower studies to crystal-gaze less, 40 CONSUMER: Are video games imprinting TV tubes?, 42

#### 55 Electronics International

FRANCE: Thomson-CSF switches targets for video-disk player, 55 WEST GERMANY: Electronic control feeds insulin to diabetics, 56 AROUND THE WORLD: 55

#### 67 Probing the News

DISPLAYS: Liquid-crystal displays are hot items, 67 SOLID STATE: Spotlighting the ISSCC, 71 COMPANIES: Diversification, acquisition spur Unitrode, 77

#### 81 1977 World Markets Forecast

World overview, 81 U. S. markets, 82 U. S. consumption data, 90 European markets, 94 Japanese markets, 99 Europe/Japan consumption data, 103

#### **106 Technical Articles**

DESIGNER'S CASEBOOK: Gates convert J-K flip-flop to set/reset, 106 Multiplexer chip forms majority-vote circuit, 106 Simple logic single-steps SC/MP microprocessor, 107 MICROPROCESSORS IN ACTION: Chip scans keyboard, 110 ENGINEER'S NOTEBOOK: Current indicator is overload-proof, 114 Programing the SR-52 for engineering-format display, 115

#### Departments

Publisher's letter, 4 Readers' comments, 6 News update, 8 People, 14 Meetings, 20 Electronics newsletter, 25 Washington commentary, 49 International newsletter, 53 Engineer's newsletter, 118 New literature, 172

#### Services

Employment opportunities, 180 Reader service card, 189

#### Highlights

#### Cover: Outlook for 1977: a faster tempo, 81

The world's electronics industries mostly marched through 1976 at a brisk pace, priming them for a faster tempo in the year to come. They promise to outstep the overall economies in the United States, Western Europe, and Japan, although inflation and rising oil prices could act as a drag for some markets.

*Electronics'* annual survey reaches a consensus prediction of 11.4% growth for American electronics industries, perhaps a percentage point less than in 1976 (p. 82). European electronics growth also looks to be slightly over 11%, but certain countries and some market segments will straggle behind (p. 94). Japan's electronics firms face bright prospects at home and abroad, for anticipated growth of 17% (p. 99).

Art director Fred Sklenar designed the cover; Ed Lada photographed it.

#### LCD market jumps ahead of supply, 67

Digital watches with liquid-crystal displays are doing well in the U.S. marketplace—so well, in fact, that there's a shortage of LCDs. But there is no agreement among industry executives on the extent or the duration of the shortage.

#### One less task for hardware, 110

By taking advantage of the software of the F8 microprocessor, the applications designer can set up keyboard scanning that works without electronic interfacing. Another in the series "Microprocessors in action."

#### And in the next issue ...

The flood of new memories and their spectrum of applications ... four key areas for designers of microprocessor-based systems ... the high-reliability mirage in semiconductor devices.

## Electronics

#### EDITOR-IN-CHIEF: Kemp Anderson

**EXECUTIVE EDITOR: Samuel Weber** 

MANAGING EDITOR: Arthur Erikson, International

SENIOR EDITORS: Laurence Altman, Ray Connolly, Lawrence Curran, John Johnsrud, H. Thomas Maguire, Stephen E. Scrupski

ART DIRECTOR: Fred Sklenar

ASSOCIATE EDITORS: Howard Wolff, Gerald M. Walker, Alfred Rosenblatt

#### DEPARTMENT EDITORS

Aerospace/Military: Ray Connolly Circuit Design: Raymond P. Capece Communications & Microwave: **Bichard Gundlach** Components: Lucinda Mattera Computers: Stephen E. Scrupski Consumer: Gerald M. Walker Industrial: Raymond P. Capece Instrumentation: Andy Santoni New Products: H. Thomas Maguire, Michael J. Riezenman Packaging & Production: Jerry Lyman Solid State: Laurence Altman

CHIEF COPY EDITOR: Margaret Eastman

COPY EDITORS: Everett C. Terry, Ben Mason

ART: Charles D. Ciatto, Associate Director Paula Piazza, Assistant Director

EDITORIAL SECRETARIES: Janet Noto. Penny Rothman, Marilyn B. Rosoff

FIELD EDITORS Boston: Lawrence Curran (Mgr.), Pamela Leven Los Angeles: Larry Waller (Mgr.) Midwest: Larry Armstrong (Mgr.) New York: Bruce LeBoss (Mgr. San Francisco: Bernard Cole (Mgr.) Judith Curtis Washington: Ray Connolly (Mgr.) Frankfurt: John Gosch London: William F. Arnold Paris: Arthur Erikson Tokvo: Charles Cohen

McGRAW-HILL WORLD NEWS Editor: Michael Johnson Brussels: James Smith Milan: Andrew Heath Moscow: Peter Gall Paris: Joel Stratte-McClure Stockholm: Robert Skole Tokvo: Colin Gibson

#### PUBLISHER: Dan McMillan

ADVERTISING SALES MANAGER: Paul W Reiss

MARKETING ADMINISTRATION MANAGER: Wallis Clarke

**CIRCULATION MANAGER: Karl Peterson** MARKETING SERVICES MANAGER: Tomlinson Howland

**RESEARCH MANAGER:** Margery D. Sholes

#### **Publisher's letter**

For 19 years now, we have been producing a detailed survey of the electronics marketplace in the United States. For a number of years, too, we have been doing the same in-depth surveying of the Western European and Japanese electronics markets. The reports, which were wrapped up in one issue for the first time last year, combine to make one big worldwide market forecast.

As we have long been aware, the electronics marketplace, like electronic technology, does not stop at national boundaries. There are worldwide trade patterns, and by homing in on the main international electronics trendsetters-the Common Market nations and the rest of West Europe, Japan, and the United States—we are sure to capture the major dimensions of the world electronics markets. And, our questionaire- and interview-based breakdown of product consumption-sector-bysector and component-by-component-affords a fine-grained view, too. So turn to page 81 for this year's

edition of the Electronics market survey.

We are often asked why Electronics, which aims at keeping electronics engineers and engineering managers abreast of technological advances and current industry news, produces such an extensive market report.

4

4

4

4

1

The main reason, as we said in this column four years ago, is that the 24 pages of text and tables pinpoint where the action is, right now and for the immediate future. That's the kind of information that is of value to our readers, especially in these times of changing engineering priorities. So our annual market report falls right in with our mandate: keeping you informedabout technology and the many events and trends that impact your job.

ulano

#### We're looking for editors

Exciting and rewarding career opportunities in New York are available on the editorial staff of Electronics for two electronic engineers with writing skills. Specifically, the openings are:

- Instrumentation editor. In covering technology and techniques of engineering measurements, this editor interfaces with users and designers of instruments and reports, edits, and writes articles on instrumentation trends.
- Circuit design editor. In this position, the editor evaluates analog and digital circuit design ideas for accuracy and innovativeness, as well as writes and edits articles in that field.

Candidates should have a BSEE and engineering experience. Send résumé with salary requirements to Executive Editor, ELECTRONICS, 1221 Avenue of the Americas, New York, N.Y. 10020

#### January 6, 1977 Volume 50, Number 1 93,834 copies of this issue printed

January 6. 1977 Volume 50. Number Market Stephenson State St

Officers of McGraw-Hill Publications Company, Gordon L. Jones President: Paul F. McPherson, Executive Vice Presidents: Gane W Simpson, Group Vice President: Snaito Black-burn, Circulation, John B. Hoglund, Controller, Ralph R. Schulz, Edito-rait, David G. Jensen, Manufacturing; Vice Presidents: James E. Boddorf, Planning & Development; Edward E. Schirmer, Marketing Administration

Boddorf, Planning & Development, Edward E, Schuttner, Matheurg Administration. Officers of the Corporation: Harold W. McGraw, Jr., President, Chief Executive Officer, and Chairman of the Board: Robert N. Landes, Senior Vice President and Secretary; Ralph J. Webb, Treasurer. Title registered in U.S. Patent Office; Copyright (© 1976 by McGraw-Hill, Inc. All rights reserved. The contents of this publication may not be reproduced in whole or in part without the consent of copyright owner.

owner. Subscribers: The publisher, upon written request to our New York office from any subscriber, agrees to refund that part of the subscription price applying to copies not yet mailed. Please send change-of-address notices or complaints to Fulfilment Manager, subscription orders to Circulation Manager, Electronics, at address below. Change-of-address notices should provide old as well as new address, including postal zig code number. It possible, attach address babel from recent issue. Allow one month for change to become effective. Postmaster: Please send form 3579 to Fulfillment Manager, Electron-ics, P.O. Box 430, Hightstown, N.J. 08520.

## All function generators need WAVEGUARD<sup>™</sup> because nobody's perfect!

Accidents happen! With the high density of today's circuit boards, it's easy to damage your present generator by accidentally touching a voltage source with the output probe.

WAVEGUARD<sup>TM</sup> protects against this kind of accident. Without WAVEGUARD it costs you both valuable design time *and* money to repair.

When you invest \$495 in our Model 5100B, you have 15 waveforms at your probe tip, protected by WAVEGUARD — the only sure way to keep your generator functional. Remember, The WAVEMAKERS<sup>TM</sup> from Krohn-Hite are the only guys who offer WAVEGUARD. Call (617) 580-1660 or any of the offices listed below.

## Avon Industrial Park, Avon, Mass. 02322 • (617) 580-1660, TWX 710-345-0831

VC INPUT

SALES OFFICES: ALA., Huntsville (205) 534-9771: ARIZ., Scottsdale (602) 957-9110: CAL., San Jose (408) 292-3220, Inglewood (213) 674-6850; COL., Denver (303) 773-1218; CONN., W. Hartford (203) 525-7647; FLA., Orlando (305) 894-4401; GA., Atlanta (404) 237-7272; HAWAII, Honolulu (808) 941-1574; ILL., Arlington Hts. (312) 394-3380; LA., Latayette (318) 232-8390; MD., Baltimore (301) 321-1411: MASS., Burlington (617) 273-0198; MINN., St. Paul (612) 645-5816; MO., St. Louis (314) 423-1234. N.M., Albuquerque (505) 255-2330; N.J., Cherry Hill (609) 482-0509; N.Y., Elmont (516) 488-2100, Rochester (716) 328-2230, Syracuse (315) 437-6666, Vestal (607) 785-9947; N.C., Burlington (919) 227-3639; DHID, Chesterland (216) 729-2222, Dayton (513) 434-8993: OKLA., Tulsa (918) 299-2364; DER., Portland (503) 297-2248; TEX., Dallas (214) 661-0400, Houston (713) 688-1431; VA., Falls Church (703) 573-8787; WA., Bellevue (206) 454-3400; CANADA, Montreal. Quebec (514) 341-7630. Ottawa, Ontario (613) 235-5121, Toronto, Ontario (416) 445-9900, Vancouver, British Columbia (604) 253-5555, Halifax, Nova Scotia (902) 454-8321. St. John's, Newfoundland (709) 726-2422.

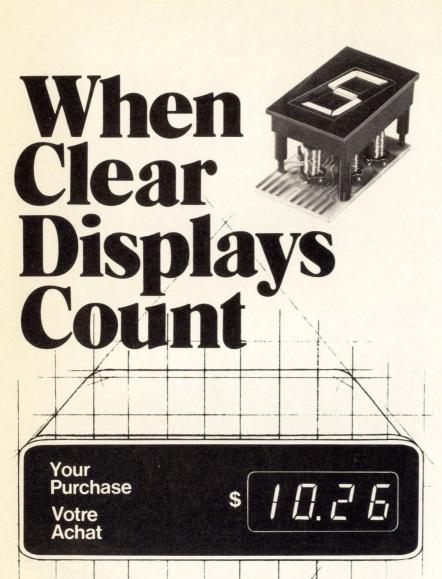
5 VOLT

FX1

DC OFFSET

TUNING

DIAL



You can count on Herranti-Packard's electromagnetic 7-Bar display module to give you the electronic compatibility you need plus the reliability and visibility your customers demand.

Only 7 moving parts to each display module — no complex mechanical linkages to wear out, or incandescent lamps and neon tubes to burn out. Performance-proven for over 5 years, the simple design and construction,

backed by Ferranti-Packard research and engineering, gives you the combination of reliability, visibility and flexibility that no other read-out component can match.

When you design an electronic read-out system, Ferranti-Packard display modules will help you do it better. It's clearly the display module you should consider. See the difference for yourself, write or call us and we'll prove it.

When clear displays count — Specify Ferranti-Packard.



### Ferranti-Packard Limited

121 Industry Street, Toronto, Ontario, M6M 4M3, Canada Telephone: (416) 762-3661 Telex: 06-22007

#### **Readers' comments**

#### The n<sup>th</sup> straw

To the Editor: There appears to be an error in Fig. 1 of the article on the clockless analog-to-digital converter [Sept. 16, p. 103]. In this figure, which allows one to design the n<sup>th</sup> stage, the resistance value connecting the most significant bit to the comparator can be determined in two ways.

Firstly, this resistor can be evaluated using one of the forms:

Bit 
$$(n-k) = R/2^{j}$$
 (1)

where j = k - 1 and k = 1, 2, 3...

Secondly, the value of the resistor can be obtained from the expression that is given in Fig. 1 for the bit 1 (MSB) as:

Bit 
$$1 = R/2^{n-1}$$
 (2)

However, if one considers, for example, n = 3 and k = 2, equation (1) gives a resistance of R/2, whereas equation (2) gives a value of R/4.

For equation (1) to represent bit 1, n-k must equal 1. Since n-k= 1 and j = k-1, then j = n-2. The 'correct form of equation (2), therefore, is:

Bit 1 (MSB) =  $R/2^{n-2}$  (3)

A.E. Marble

4

G. Dodsworth

Nova Scotia Technical College Halifax, N. S., Canada

• An editing error changed the labeling of the bit 1 (MSB) resistor, which should have been  $R/2^{m-1}$ . The author writes, "My intention [in Fig. 1] is to convey that, since the bit (n-1) resistor is labeled  $R/2^{0}$ , the bit (n-2)resistor is labeled  $R/2^{1}$ , etc., then the bit (n-m) resistor is labeled  $R/2^{m-1}$ . In this case, m is the incremental index of the series."

If the resistor's value is defined in terms of n, he agrees the label should be  $R/2^{n-2}$ . "But this only defines the bit 1 (MSB) resistor, and n is not an incremental index but is a constant. I feel that it could be confusing to define the MSB resistor by  $R/2^{n-2}$  in Fig. 1, since n fails to index the sequence and could be taken for a variable."

He suggests that the best label for the bit 1 (MSB) resistor would be  $R/2^{k-1}$ , as in equation (1) above.

# New RCA kit makes it easy ... Evaluate CMOS microprocessing for yourself.

Here's a microprocessor kit that lets you prove how cost-effective the all-CMOS RCA 1800 system can be.

You'll quickly see how the RCA COSMAC architecture and a repertoire of 91 powerful instructions give you maximum performance with minimal memory. And how you can take advantage of CMOS low power dissipation, single wide-range power supply, full operating temperature range, high noise immunity, and single-phase clock.

#### Multi-purpose Tool

Build this inexpensive kit to evaluate not only the benefits of its CMOS CPU, but also CMOS memory and CMOS I/O. Use it for easy prototyping and debugging. Exercise it with start, stop, and single-step controls. And, via the utility ROM, generate, evaluate, and verify software.

The CDP18S020 Evaluation Kit comes complete with the RCA CDP1802 COSMAC CPU plus clock and control, display, memory and I/O sections, and all passive components needed for a low-cost microcomputer system. For just \$249. Build it in four to eight hours. Add a power supply and I/O terminal and you're into CMOS microprocessing. With built-in room to expand.

To get your kit or more infomation, contact RCA or your local RCA representative.

Write: RCA Solid State. Box 3200, Somerville, N.J. 08876; Sunbury-on-Thames, Middlesex TW16 7HW, England; Ste. Anne de Bellevue H9X 3L3, Canada; Fuji Building, Tokyo, Japan.


## RCA 1800. Cost-effective microprocessing.

EVALUATION KIT

RCA 1800

Circle 7 on reader service card

## Get the scope you need-Now!



Our "Instrument Professionals" will tell you which scope will do the job best, at the lowest cost, make immediate delivery and guarantee performance.

Write or call for data on our other specialties: Instrument Leasing • Computer Peripherals • Equipment Sales • Instrument Service. Circle 8 on reader service card



Div. Continental Leasing Co., Inc. 175 Middlesex Turnpike, Bedford, MA, 01730 (617) 275-0850

Metuchen, NJ (201) 549-8500; Gaithersburg, MD (301) 948-4310; TX (214) 357-1779; Elk Grove, IL (312) 439-4700; Costa Mesa, CA (714) 540-6566; Santa Clara, CA (408) 735-8300; Los Angeles, CA (213) 477-7521


#### News update

■ It has been a year since Richard Stadin left Timex Corp. to become watch marketing manager at National Semiconductor Corp.'s Novus division. Santa Clara, Calif., and he has not changed his mind about the way to approach the market. The division's philosophy, in its drive to become the Timex of the digitalwatch industry, still is that a watch is not only a watch but a piece of jewelry [Electronics, Nov. 13, 1975, p. 15]. In the words of Scott Brown, Novus marketing manager, "A person who spends \$100 is not just buying something to tell him the time. He's also buying jewelry.'

Novus apparently also feels that the customer also wants service. The division has just opened 280 service centers in the watch departments of retail stores and established a tollfree number, (800) 648-5050, from which customers can get the name of the nearest Novus service center. Brown believes that the new centers will "absolutely answer one of the major problems retailers have had with the watch business," especially digital and electric watches.

The Grumman Aerospace Corp. project to develop a system of multiple microcomputers to solve large simulation problems [Electronics, Feb. 5, 1976, p. 41] is back on the track after a setback when Robert McGill, project leader, died suddenly in May. John Steinhoff has taken over project responsibility at the company's Bethpage, N.Y., research division. He reports that one microcomputer based on the Intel 3000 series bit-slice bipolar microprocessor has been built and connected to a Data General Nova 800 minicomputer. A 10-megabyte disk file will soon be added to the system.

Steinhoff says that his group is proceeding with its plan to build five additional microcomputers. He adds that although the 3000 series somewhat lacks the ability to handle high-speed multiplications, the recent introduction of a 16-by-16-bit multiplier chip from TRW Inc. has helped.



### A low-cost, predictable, dual-channel filter.



Each of the two 24dB/octave filters can be used as high pass or low pass with selectable gain of 1 or 10. Connect them in series for bandpass, 48dB/octave high pass, 48dB/octave low pass, with selective gain of 1, 10 or 100. Butterworth and Bessel modes. Switch selectable frequency settings from 10Hz to 1MHz, .005% distortion at 20 volts output. 100dB outband rejection. 25  $\mu$ volts noise.

#### Send for our data sheet.

It'll tell you all you need to know about our newest filter. And when you need a filter that does just what you expect, you'll know where to find it. The predictable filter.<sup>™</sup> \$655. Ithaco. Box 818, Ithaca, New York 14850. Call (607) 272-7640.



Circle 191 on reader service card

# 23 Part I approvals in 13 months ... Acceptance of High Rel COS/MOS is climbing fast.

In rapid succession, 23 RCA COS/MOS circuits have become the first CMOS devices to pass the rigorous environmental and life-test requirements for QPL-38510, Part I Qualification. That's just more evidence of the inherent reliability of COS/MOS.

It means you can buy with even greater confidence. And if you buy for military or other highreliability applications, you have a wide range of options. The approved list includes gates, multivibrators, binary ripple and synchronous counters, and multiplexers/demultiplexers.

It also means you have the assurance of a dependable High Rel source. With a disciplined organization. Tightly controlled environments and processes. And a wholehearted commitment to High Rel COS/MOS.



Jul-Sep

You'll see the results of this commitment in our latest High Rel data book (SSD-230), just off the press. Contact your local RCA Solid State distributor. Or RCA.

)ct-Dec

RCA No.	MIL-M-38510/	RCA No.	MIL-M-38510/
CD4000A	05201	CD4017A	05601
CD4001A	05202	CD4018A	05602
CD4002A	05203	CD4019A	05303
CD4007A	05301	CD4020A	05603
CD4009A	05501	CD4021A	05704
CD4010A	05502	CD4022A	05604
CD4011A	05001	CD4023A	05003
CD4012A	05002	CD4024A	05605
CD4013A	05101	CD4025A	05204
CD4014A	05702	CD4027A	05102
CD4015A	05703	CD4049A	05503
		CD4050A	05504

Write: RCA Solid State. Box 3200, Somerville, N.J. 08876; Sunbury-on-Thames, Middlesex TW16 7HW, England; Ste. Anne de Bellevue H9X 3L3, Canada; Fuji Building, Tokyo, Japan.



Jan-Mar 1976 Jul-Sep

Apr-Jun

Common overvoltage condition. Ruinously expensive.

# If you don't want to pay a lot for this later,



#### Unique OVP IC. Amazingly cheap.

## pay a little for this now.

The MC3423 overvoltage protector was specifically designed by Motorola to protect against transients or regulator failure that can destroy devices tied to power supply outputs.

And it's great at doing just that.

Coupled with an external SCR crowbar, like the new 25 A 2N6504, it senses overvoltage, triggers the SCR and shorts the supply output. This forces it into current limiting or opens the fuse or breaker. Protection threshold is resistor-adjustable. And it can be programmed for min duration of overvoltage condition before tripping thus supplying noise immunity. Voltage to Load



**Now, isn't this better?** Turn-on propagation is just 0.5 Ms. Or you can remote-activate

the CMOS/TTL-compatible

'3423 independent of whether or not overvoltage is present and make an orderly, sequenced shutdown of system power during faults. Neat, right?

And all you pay is a buck-seventy-five, 100-999. Cheap at twice the price.

Contact Motorola Semiconductor Products, Box 20912, Phoenix, AZ 85036 or your authorized distributor for data and samples.

We've got the original now, others may copy it later.



# Why Rockwell microcomputers turn your good ideas into better products.

and a state of the state of the

Rockwell's broad line of microprocessor systems are making all kinds of new products possible as well as practical because they fit the application so precisely. You get the right functional capability at the right price—and the Rockwell in-house capability to make sure your product idea becomes a reality.

### The Rockwell advantage — a 5- family approach.

Rockwell offers five compatible microcomputer families, from low-cost one chippers through multi-chip 8-bit systems. You select the

most cost-effective microprocessor system for your immediate design requirements, then expand models up or down with our compatible systems. You don't need to redo your total program.

5 families of Rockwell microcomputers.
PPS-4/1
D PPS-4/2
🔲 🔲 🛄 PPS-4
D PPS-8/2
() () () PPS-8

Our one-chip PPS-4/1 family with CPU, ROM, RAM, and 31 or more I/O ports cover a wide range of applications at lowest possible cost.

The two-chip PPS-4/2 and the multi-chip PPS-4 systems offer more power at low cost. Both have fast execution speeds, high throughput, and are expandable with dozens of LSI I/O peripheral controllers and memory options.

Rockwell's 8-bit systems include the PPS-8/2 (two chip microcomputer with I/O) and the fully compatible multi-chip PPS-8 system. Both use the same multi-function 109 instruction set and accept the same broad range of provided LSI memory and I/O controller options.

And Rockwell backs its microcomputers with all needed design aids and a worldwide network of applications centers, representatives and distributors.

### Better products like these are made possible with Rockwell cost-effective systems.

Cash registers and P-O-S terminals—Inside some of the most popular machines on the market today are Rockwell microcomputers. At the low end, PPS-4/1 one-chippers. In P-O-S terminals, two-chip microcomputers combine with any of dozens of available LSI I/O and memory options.

**Home and commercial products**—Weighing scales, security systems, copiers, scanning

radios, hi-fi record changers and appliances are now being controlled or automated with Rockwell microcomputers.

**High-speed printer**—The functional ability and low cost of a six-chip PPS-8 Rockwell microcomputer is why it was selected to control a matrix printer which zip-prints at 200 characters/ second and tabs at 550.

Hand held computer terminals—Two and a half hours of paperwork for meter readers and sales clerks are reduced to 30 seconds. The reason a Rockwell PPS-4/2 microcomputer in a handheld terminal that records transactions and interfaces directly with central computers.

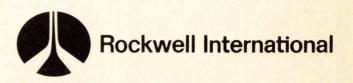
Electronic games and pinball machines—Rockwell's compatible microcomputers are reducing manufacturing costs and shortening design time in all kinds of exciting new games. We have supplied custom design services for makers of these games.

Heart-monitoring bicycle exerciser—This unique but functionally complex idea was made economically possible with a Rockwell PPS-4/2 microcomputer. Rockwell is producing the microcomputer as a cost-saving subassembly.

Automobile computers—A 1977 production car has the first digital computer to control spark firing—based on a custom Rockwell two-chip system.

Stationary and mobile telephones—Our versatile one, two and multi-chip systems have expanded telephone usage with features like credit verification and automated mobile service. Other types of communications equipment, like auto-dialers and facsimile machines, now also use Rockwell microcomputers.

Get the full story. Write on your company letterhead to: Marketing Services, D/727-E Microelectronic Device Division, Rockwell International, P.O. Box 3669, Anaheim, CA 92803, U.S.A. or phone (714) 632-3729.



#### HIGHEST RELIABILITY SWITCHING!

OPS 200

#### OPTICALLY COUPLED LIMIT SWITCHES

OPTRON OPS 200 SERIES SWITCHES MEET SPECS AFTER 100,000 HOURS OF OPERATION

Even after 100,000 hours of operation at rated currents, OPTRON's new high reliability OPS 200 series optical limit switches will still meet specifications.

New OPS 200 and OPS 200A limit switches combine the noncontact switching feature of popular optically coupled interrupter modules with the convenient mounting and actuating features of conventional mechanical switches to provide solidstate reliability in a mechanical switch package.

An optical shutter controlled by a snap-action mechanism interrupts the light path between a gallium arsenide infrared LED and a silicon photosensor. The condition of the photosensor, either illuminated or dark, determines the ON (closed) or OFF (open) state of the switch.

There is no contact bounce or contact contamination. Interfacing with high speed logic circuitry is possible without the buffering stage required with conventional switches. Both the OPS 200 and OPS 200A eliminate arcing and are unaffected by magnetic fields. The OPS 200 has a high gain

The OPS 200 has a high gain N-P-N phototransistor output. In the closed condition with a LED drive current of 30 mA, a minimum output of 1.6 mA at 0.4 volts assures TTL compatibility. In the OPS 200A, a photodiode sensor followed by a Schmitt trigger circuit with 140 mA output sink capability eliminates the need for amplifiers in most applications.

Both new limit switches are available from stock in either normally open or normally closed conditions.

Detailed technical data on OPS 200 series limit switches and other OPTRON optoelectronic products... chips, discrete components, reflective transducers, isolators and interrupter assemblies ... is available from your nearest OPTRON sales representative or the factory direct.



#### People

Gunneson lays quality goals on Gl's general managers

Quality assurance begins in the front offices of General Instrument Corp.'s subsidiaries. "We're placing the responsibility for quality on the general manager, not the quality manager," says Alvin O. Gunneson, corporate director of quality assurance for the \$400 million-plus manufacturer of electronic components and systems.

It is not just idle talk, either. Starting this month, each of the firm's 29 divisions and subsidiaries must submit a detailed quality-cost report to the controller's office in Clifton, N.J.

"We believe that the only practical measure of quality is the cost of quality, and the dollar is the standard measuring tool," says the 41year-old Gunneson, who holds degrees in electrical engineering, industrial psychology, and management. "Quality costs will be reported as a percentage of sales so that we can compare divisions. We want to identify every dollar that's been spent unnecessarily on rework, scrap, inspection, warranty repairs, field service, and preventative measures."

Percentage of sales. The company's goal is to keep quality costs, which include the salaries of each plant's quality manager and his staff, to within 2% to 4% of sales. They are currently running as high as 10% in some divisions, Gunneson estimates. "But we don't want to use the quality-cost figures as a way of beating on the managers to reduce their cost of quality," he adds. "We're going to measure the cost of doing it wrong. Then we'll let the manager determine what his acceptable quality level should be and pay for it.

Very few firms have a quality-cost system as structured as General Instrument's, Gunneson believes. "It's difficult to get managers to accept a system that will highlight their inefficiencies." In the long run, however, it's such a system that pinpoints priorities for correcting problems and even justifies spending



**Controller.** High quality means lower costs, according to GI's Alvin Gunneson.

money to make improvements in quality.

The quality-cost accounting program is an outgrowth of the firm's recent efforts to establish regional councils that bring quality managers from diverse operations together. A 10-step quality improvement program has been put together that general managers can implement in their plants.

Eastern and Western regional councils have been set up that number a dozen members each. The Western council met for the first time last month in Chicago; the Eastern council is a year old. And Gunneson, who left International Telephone & Telegraph Corp. in 1975 to head up GI's quality activities, plans to continue expanding. European and Far East groups will be established this year.

Butler sees expansion as way

to keep AVX competitive

The domestic color-television industry is here to stay, says Marshall D. Butler, president of AVX Corp., Great Neck, N.Y., a major manufacturer of ceramic capacitors. "Both Zenith and RCA will be making major investments to stay in, be competitive, and keep their market share of color TV," he says. This commitment by these big users of his capacitors is the reason for the \$4 million capital investment this year by the firm, which had \$27 million in sales in 1975.

Just as TV makers must keep up with Japanese competition, so must AVX, says Butler, who became presi-

### "When I say it's 10 volts, it's 10 volts." If you're tired of dirty, noisy, power guzzling zeners, PMI has a neat new answer for your voltage reference problems:

The Instant-On REF-O1.

It's a new monolithic 10 Volt reference that you can even adjust! And you won't be bothered by the noise of junction avalanching. You can use it to fine tune your whole circuit!

Unlike laser trimmed hybrid voltage references, PMI's REF-01 is calibrated to the **bandgap energy of the silicon substrate itself**. Its adjustment range is  $\pm 3\%$ with only 0.7ppm/°C TC change/% output adjustment. With no heated substrate, it consumes only 15mW and requires no warmup, so it's perfect for battery or pulsed power circuits.

And prices start at \$1.90 each in lots of 100. The REF-01 is NEW—another PMI first. Be the first on your block diagram to design one in. For complete data, circle the reader service card or write:

> Precision Monolithics, Incorporated 1500 Space Park Drive, Santa Clara, CA 95050 (408) 246-9222. TWX 910-338-0528. Cable MONO.



#### PMI's got your number!

Circle 15 on reader service card

# Our newest air variable capacitor's biggest feature:

It's small size.

As you can plainly see, our new air variable capacitor is nearly as small as many sub-miniature ceramic trimmers. It also features the same mounting configuration which means you can use it in many of the same applications

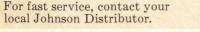
But small size isn't the only reason for buying our new Micro T<sup>™</sup> capacitor. Because it's air variable, it offers you

great stability. Q is typically 1000 at 100 MHz. TC is +45 ±45 PPM/°C. And it's available in maximum capacities of 3, 6.5, 12.7, and 19.0 pF in either vertical or horizontal tuning PC and stripline mounting versions. What's more, it gives you all this for a very small price.

E. F. Johnson Company/Dept. EL,	Waseca, MN 56093
Please send me technical	Please send me samples.
information on sub-miniature	You can call me at

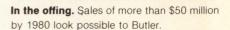
air variable capacitors.	
Name	
Firm	
Address	

City\_ Zip\_





People



dent three years ago. He is perhaps better known as a cofounder in 1957 of Alloys Unlimited Inc., a specialist in electronics materials. In 1970, the \$150 million company was sold to England's Plessey Ltd.

Butler's capital plans for 1977 amount to double those in each of the last two years. In addition to boosting the firm's capacity to produce its traditional ceramic capacitor lines, Butler also wants to expand a recently established line of precious-metal pastes and inks. Developed originally for Avx's capacitor electrodes and terminals, the materials will be offered to semiconductor and hybrid-circuit makers. He also hopes Europe will expand multilayer capacitor sales.

Butler is also counting on new capacitor products. Two of them, poised for production, are designed to lower a user's assembly costs. One is a series of low-cost epoxy-coated axial-lead disk capacitors, to be in production by the end of this month. The other, scheduled for March production, is a series of molded two-pin capacitors in dual in-line packages. Both can be automatically inserted in boards with the equipment used for integrated circuits.

Butler is sanguine about the future. "We have the ability to double our business by 1980," he asserts. "The market is there, the opportunity is there, the resources capital, people and technology-are here.'

16 Circle 16 on reader service card

## ERIE RESPONDS. that's why WE'RE NO. 1 WORLDWIDE in Ceramic Capacitors

Forty years ago, ERIE foresaw a need and introduced the first ceramic capacitor to U.S. markets. Today, ERIE is still dedicated to fulfilling customer needs. Our state-of-the-art ceramic technology continues to lead the way in the development of smaller, more efficient ceramic capacitors, both fixed and variable. And ERIE's line of high quality components is as broad as the markets we serve. So when knowledgeable people think ceramic capacitors, increasingly, they think ERIE. To remain number one in our competitive industry, we *have* to be responsive to your needs. We think we are. Try us.

ERIE TECHNOLOGICAL PRODUCTS, INC. Erie, Pennsylvania 16512 Circle 17 on reader service card

## "AMP developed a way to terminate up to 60 positions in one minute.

It's called mass termination?"

CHAMP—the world's first insulation displacing, mass termination connector family—fully intermateable with existing types.

AMA

mil



It's the direction industry is taking. And AMP, pioneer of this and many innovations, has already developed connectors to meet your needs.

You can terminate practically all types of cable —woven, laminated, twisted pair, even coaxial ribbon cable—without costly wire preparation. This latest technique is further proof of AMP's leadership in keeping connection costs down, because all can be wired directly into preassembled connectors, at production volumes.

Currently we have additional mass terminating ideas in our test labs, and this experience is at your disposal to help with your own ideas.


In coming to AMP you can be assured our field and home-office engineers will support you all the way. On the production line, in quality control, in sampling for prototypes, and by working continually with you to aid future designs. Professional engineers deserve support —at AMP, we have an international reputation for providing it.

For information on Mass Termination call (717) 564-0100, or write AMP Incorporated, Harrisburg, Pa. 17105.



AMPlimite HDF-20—offers the capability of rerminating an industry standard 1/0 connector to conventional .050" centerline round conductor flexible cable.







Coaxial ribbon cable system—a true breakthrough in both cable and connection technique, for 50, 75, and 93 ohms.

LACE-N-LOK connectors—for dis crete wires or ribbon cable and mates to a variety of post sizes.

AMP, AMPLIMITE & CHAMP are trademarks of AMP Incorporated.

Circle 19 on reader service card

## Thin-Trim. capacitors

Tucked in the corner of this Pulsar Watch is a miniature capacitor which is used to trim the crystal. This Thin-Trim capacitor is one of our 9410 series, has an adjustable range of 7 to 45 pf, and is .200''  $\times$  .200''  $\times$  .050'' thick.

The Thin-Trim concept provides a variable device to replace fixed tuning techniques and cut-and-try methods of adjustment. Thin-Trim capacitors are available in a variety of lead configurations making them easy to mount.

A smaller version of the 9410 is the 9402 series with a maximum capacitance value of 25 pf. These are perfect for applications in sub-miniature circuits such as ladies' electronic wrist watches and phased array MIC's.



Johanson Manufacturing Corporation Rockaway Valley Road Boonton, New Jersey 07005 (201) 334-2676 TWX 710-987-8367

#### Meetings

**1977 Reliability and Maintainability Symposium,** IEEE, ASME, ASQC, *et al.*, Marriott Hotel, Philadelphia, Jan. 18-20.

**Power Engineering Society Winter Meeting,** IEEE, Statler Hilton Hotel, New York, Jan. 30 – Feb. 4.

**Fifth Annual Computer Science Conference,** ACM, Marriott Motor Hotel, Atlanta, Jan. 31 – Feb. 2.

Distributed Data Processing Conference, American Institute of Industrial Engineers, Americana Hotel, New York, Feb. 1-4.

**Electro-Optical Warfare Technical Symposium,** Association of Old Crows Cabrillo Coven (San Diego, Calif.), Naval Electronics Laboratory Center, San Diego, Feb. 3–4.

Wincon-Aerospace and Electronic Systems Winter Convention, IEEE, Sheraton-Universal Hotel, N. Hollywood, Calif., Feb. 7-9.

PC-77—Personal Communications Two-Way Radio Show, EIA, Las Vegas Convention Center, Las Vegas, Feb. 15–17.

ISSCC—International Solid State Circuits Conference, IEEE, Sheraton Hotel, Philadelphia, Feb. 16–18.

**Optical Fiber Transmission Conference**, IEEE, Williamsburg Lodge, Williamsburg, Va., Feb. 22 – 24.

Compcon Spring, IEEE, Jack Tar Hotel, San Francisco, Feb. 28 – March 3.

**1977** SAE International Automotive Engineering Congress and Exposition, Society of Automotive Engineers, Cobo Hall, Detroit, Feb. 28 – March 4.

Nepcon '77 West-National Electronic Packaging and Production Conference, Industrial and Scientific Conference Management Inc. (Chicago, Ill.), Anaheim Convention Center, Anaheim, Calif., March 1-3.

1.

# The one and only...

#### Three Series of Amphenol<sup>®</sup> connectors are now qualified to MIL-C-26482, MIL-C-38999 and MIL-C-83723.

**One company offers connectors qualified to all three specs**—Amphenol Connector Systems, Bunker Ramo Corporation.

These three connector series are preferred under military standard MIL-STD-1353A. They're designed for general-purpose and high-density applications in ground-support and airborne equipment.

**Polymer retention is a big plus.** Each of these Amphenol connectors uses a one-piece, molded polymer retention disc. (It's an advanced design we pioneered. For a closer look at how it works, see the cross-sectional view at lower left.) Polymer retention eliminates as many as 128 troublesome metal clips. And you know the fewer parts there are, the less can go wrong.

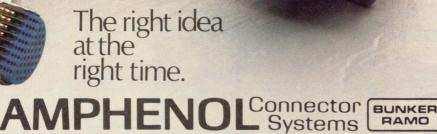
**To learn more, call or write.** Ask about the wide range of shell sizes, insert arrangements and termination tooling available for the Amphenol Connector 118, 418 and 518 Series. And ask for a free catalog, too. Call Vince Pusateri, (312) 986-3761. Or write: Amphenol Connector Systems, Bunker Ramo Corporation, 900 Commerce Drive, Oak Brook, Illinois 60521.

MIL-C-38999/Series I & II Amphenol Connector 418 Series

Amphenol Connector 518 Series

MIL-C-83723/Series III

MIL-C-26482/Series 2 Amphenol Connector 118 Series



Circle 21 on reader service card

# Nore weapons for the Battle of the 80's

## Now a multiple attack against outmoded, large and bulky microcomputers.

This multiple attack features a stand alone Microcomputer Board, Zilog's mighty MCB, that has the capability to communicate with both serial and parallel I/O devices, has its own RAM and ROM capability and is backed up by a second board containing a disk controller and additional memory allowing the use of Zilog's complete disk operating system and applications' software.

> CENTLEMEN, THE CHOICE OF WEAPONS IS YOURS.

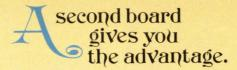
## An assault against big board computers.

A single 5-volt power supply does it. And it's small—only 7.7 x 7.5 inches with a standard 122 pin edge connector with 100 mil spacing that is designed for ease of use.


#### squad of fighters against obsolete hardware.

Here's what Zilog's new weapon gives you:

- Z80-CPU single-chip n-channel processor with 158 instructions.
- 19.6608MHz crystal oscillator divided to 2.457MHz for Z80-CPU operation and dividable by Z80-CTC to provide any other desired system frequencies.
- 4K bytes dynamic RAM.
- Capacity for 4K bytes on nonvolatile memory.
- Programmable serial I/O port with RS-232 or current loop interface.
- Universal parallel I/O with two independent 8 bit ports.
- Z80-CTC for programmable baud rate generation or other user functions such as real time clock.
- Bus drivers are provided for memory and I/O expansion to other boards.
- One-half K-byte monitor software has terminal handler, load and punch routines as well as set and display memory commands. A GoTo command begins execution of user programs. The 1K-byte version adds more debug aids such as set and display registers and breakpoints. The 2K and 4K-byte versions include a floppy disk controller and even more debug capability.



A second board gives you a 4-drive floppy disk controller and additional RAM backed up by a full disk operating system. Plus, you get the applications software you need: file, edit, assemble, debug, and high level languages such as BASIC, and more will be announced soon. This second board contains 12K of dynamic memory and additional 8 bit programmable parallel I/O ports.



Both cards are easily interfaced in a simple, low-cost card cage.





Start out with a strong front and get performance unmatched by any other microcomputer system in the field. You get:

- Z80-MCB Microcomputer Board
- Z80-MDC Disk Controller/Memory Board with disk controller capability for up to 4 floppy disk drives.
- Z80-RMB 16K-byte RAM Board with memory expandable to 64K bytes in 16K-byte increments.
- Z80-SCC Standard Card Cage holds up to 9 P.C. cards.
- Z80-MCS Microcomputer System includes a standard card cage, up to 2 floppy disks, power supplies and a push button front panel.

#### versatility of attack: you can buy only as much as you need.

We provide a modular approach to complete computing and processing systems. Zilog products are available as a basic CPU card, a card set or a complete self-contained computer with floppy disks and power supplies in one unit.

Behind all this is Zilog's pledge to stay a generation ahead. We're the specialists who are responsible for the development of the most successful first and second generation microprocessors. And we're hard at work on the next step—an advance that will keep us out in front in The Battle of the 80's.

Appropriate assistance will be dispatched upon your written request or telephone call.



10460 Bubb Road, Cupertino, California 95014 (408) 446-4666/TWX 910-338-7621 In Europe: Zilog, Inc., Nicholson House, High Street, Maidenhead, Berkshire, U.K. TEL 0628 36131/2/3/TLX 848-609 Circle 23 on reader service card An affiliate of **EXCON** Enterprises, Inc.

## For lower cost insertion of *any* components like these ... ask Universal.

Only Universal can supply you with machines for testing, sequencing and inserting axial lead components, plus DIPs, transistors, wire wrap pins and literally any type of electronic hardware. We are the innovators responsible for a majority of the semi-automatic and mechanized equipment used throughout the world for conditioning and assembling components into circuit boards.

Now as many as eight of these machines can be programmed and operated by our new Satellite Controller System. That's up to 144,000 insertions an hour, with each machine handling totally different boards for both short and long runs.

No other system offers anything like the Satellite Controller System's range of management data, on-line diagnostics and program editing. All programs are stored for instant access on a dual drive floppy disk memory, and entered thru a high speed tape reader/punch. Data for continuous production control and executive monitoring can even be called up on remote CRT displays.

Find out what Universal's machines for lower cost insertion . . . and the innovative Satellite Controller System . . . can do for your company's production/profit ratio. Contact your Universal sales office or send for a brochure today.



Universal Instruments Corporation Kirkwood Industrial Park Box 825, Binghamton, New York 13902 Tel: 607/772/7522 TWX: 510/252/1990

Circle 24 on reader service card

001 5 1

INSTRUMENTS CORPORATION

#### **Electronics newsletter**

HP building first sapphire devices into some terminals Hewlett-Packard Co.'s investment in sapphire technology is starting to show results. Complementary-MOS on sapphire read-only memories are being phased into some 2640-series cathode-ray-tube terminals—but the purchasers of those terminals won't know it because designs and performance won't be changed. Actually, the firm is using the ROM as a way to get production experience with the low-power, high-performance process. It hopes the big payoff will come from its central-processing-unit design program, which promises a full 16-bit parallel processor that will execute instructions as fast as 500 nanoseconds.

Another minicomputer maker, General Automation Inc., dropped an earlier attempt to use sapphire CPUs—n-channel chips supplied by Rock-well International's Microelectronic Device division [*Electronics*, Dec. 11, 1975, p. 70].

The Integrated Display Systems Inc. subsidiary of Solid State Scientific

Inc. in Montgomeryville, Pa., has samples ready of a new continuous

#### Liquid-crystal techniques used in color display

display for digital watches. Tom Saldi, Integrated Display's president, says they are made with liquid-crystal-display production techniques, but don't require a polarizer and can be made any color in the spectrum. To be available in production quantities in April, **the display uses liquid-crystal compounds along with chemical additives** that produce the polarizing effect. The firm already has displays with such colors as blue, purple, orange, red, and yellow that it's offering to select watch companies. Among those reported to be evaluating the new display are Bulova

Watch Co. in New York, for which Integrated Displays supplies large quantities of digital watch modules, and Wyler Watch Co. of New York and Switzerland, a prime customer for the firm's cased modules.

#### GI cuts size of 16-k ROM, drops price 50%

General Instrument Corp.'s Microelectronics group in Hicksville, N.Y., will soon have sample quantities of a new 16,384-bit read-only memory that's 40% to 45% smaller than present 16-k ROMs. The firm will sell the new n-channel metal-oxide-semiconductor memories for about half the price of its current 16-k ROMs. The price move is an attempt to make ROMs more attractive to equipment manufacturers, which use programmable ROMs in the early stages of the system development cycle and have been sticking with them through prototyping and then into small-scale production.

Designated the 9316C, the new part will have an access time of 300 nanoseconds—the company's current fast 16-k ROM, the 9316B, has a 450-ns access time. The new chip also is pin-for-pin compatible with the company's other 16-k ROMS.

National to sell first bi-FET a-d converter Looking for new worlds to conquer, National Semiconductor Corp. of Santa Clara, Calif., will soon be producing the first monolithic analog-todigital chip built with the bipolar field-effect-transistor process. Designated the LF13300, the integrating, or ramp, a-d building block is the key element in a low-cost, high-precision binary data-acquisition system for microprocessors offering 12 bits plus sign. It works with a companion digital controller chip, the MM5863, a p-channel metal-oxide-semiconductor device that features auto zeroing, polarity and over-range indication, and continuous conversion in the 30-to-40-millisecond range.

#### Electronics newsletter.

TI shipping 150-ns version of 4-kilobit RAM Texas Instruments, like National Semiconductor Corp., thinks there's a market for even faster 18- and 22-pin 4,096-bit random-access memories. While National seeks to develop a niche in the under-200-nanosecond RAM market [*Electronics*, Dec. 23, 1976, p. 32], TI is speeding up its earlier designs to yield parts with maximum access times of 150 ns. It just started shipping the 4060-3 version of its 22-pin TMS 4060 and plans to follow with a 150-ns 18-pin TMS 4050 later this quarter. Unlike National, TI still plans to second-source Mostek Corp.'s high-performance 16-pin RAM, the MK 4027, with a part that's expected in the third quarter [*Electronics*, Nov. 11, 1976, p. 31].

Terminal due from Inforex will handle 1974 Cobol version A new terminal for distributed processing systems, **one that will handle Cobol 1974** enhanced for data entry instead of the 1968 version of the language, is coming from Inforex Corp. of Burlington, Mass. To be called the System 7000, the terminal will be built for Inforex by Beehive Terminals of Salt Lake City, Utah, around a Nova 16-bit one-board microcomputer. In a system, terminals will be able to concurrently handle data entry, data processing, file management, and data communications tasks.

The System 7000 is based on microprocessor chips from Monolithic Memories Inc. that run Nova software. The same chips were used in Beehive's B-800 terminal, introduced last June.

#### Air target to test triservice electronic warfare systems

The Air Force has successfully tried out a new high-speed tow target designed for all three services to permit the first tests of electronic warfare systems and avionics under realistic flight conditions. The new TDU-30/B is intended to evaluate the effectiveness of air-to-air missiles in the presence of electronic or infrared countermeasures, according to the Air Force Systems Command.

It says flight tests of the 13<sup>1/2</sup>-foot-long recoverable target using F-4 and F-101B fighters as tow planes were recently performed at its Armament Development and Test Center at Eglin Air Force Base, Fla. The triservice system was developed under a \$750,000 three-year engineering development award made last July to Hayes International of Birmingham, Ala.

Addenda The earth station that will control the position of the Marisat maritime communication satellite over the Indian Ocean will go into service Jan. 15 at Fucino, Italy. The station includes an antenna 11 meters in diameter and a new feed system supplied by GTE International Systems Corp., Waltham, Mass., which won out over Scientific Atlanta and Comtech Laboratories for the \$722,000 contract from Comsat General Corp. at the site 40 miles east of Rome. The station is paired with another ground terminal that serves the Intelsat Comsat system. . . . The forerunner of a new generation of transportable Air Force Loran navigation systems has begun initial tests in the southeastern U.S. The system consists of three transmitter elements, each with a 400-foot antenna, and is built by the Sperry division of Sperry Rand Corp. The equipment transmits signals that can be picked up by conventional Loran receivers on ships, aircraft, or even by manpack units. Earlier Loran transmitters weren't portable, or, at best, had only limited portability. The new units, still in development, can be assembled in 25 hours.

16

10

-0

\*

-

## A chip off the old block.

As you can see, this chip is housed in ceramic and mounted in a forty pin, dual in-line package. As you can't see, it's a NOVA® computer. Inside that packaging sits a full 16-bit, silicon gate. NMOS microNOVA CPU. The mN601.

The mN601 is the first microprocessor designed and manufactured by a minicomputer company. And it's the highest performance NMOS microprocessor on the market. With our 160 nanosecond RAM, it has a memory cycle time of 960 nanoseconds and the fastest instruction times going. Like an Add of 2.4 microseconds. And a Load of 2.9 microseconds.

The mN601 has the 16-bit NOVA instruction set including hardware stack for easy programming. And 16-bit data for efficient memory use.

It also has hardware multiply/divide for fast program execution. Integral data channel logic for easy interfacing to high performance peripherals. Control and timing for high density RAM memories. Integral hidden refresh logic that overlaps instruction execution timing. Plus a unique I/O encoding scheme for efficient easy interface design. Even the real-time clock is included. All of which reduces the chip count. And all that computer is in a single chip. And because the mN601 is a NOVA, it uses the most mature, field-proven software you can get with any micro. So you can cut back on development time and cost by using compatible software like our diskette-based Disc Operating System and our Real-Time Operating System.

Also, the mN601 comes with the full documentation support you'd expect from a minicomputer company like Data General.

If you want more than a chip, you can get it. There's a whole chip set, a 4K computer-on-aboard and a fully-packaged 9-slot microNOVA MOS mini. And there's more.

Don't stop here.

Sign up for a technical seminar on the micro-NOVA. They'll be held in major cities around the country from New York to Los Angeles. They'll last a half-day. And they're free.

For more information call our toll free number, 800-225-9497 (Unless you're in Massachusetts. In which case, call 1-617-485-9100 Ext. 2509.)

#### **microNOVA**: A giant reduction in the NOVA line.



I Data General, Route 9, Southboro, Mass. 01772 (617) 485-9100. Data General (Canada) Ltd., Ontario. Data General Europe, 15 Rue Le Sueur, Paris 75116, France. Data General Australia, Melbourne (03) 82-1361 NOVA is a registered trademark of Data General Corp.

# At long last! A that doesn't do

# microprocessor very much.

All it does is process numbers.

Other microprocessors do almost anything you tell them to. And that's proven to be an industry-shaking advantage. But in certain cases there's a hitch. Programming can be kind of hairy, and in many applications general-purpose microprocessors can be cost ineffective.

Our new MM 57109 dedicated microprocessor (the Number Cruncher) is our answer.

It's pre-programmed to do a wide variety of math functions (including log, trig and functions of x), and do it more efficiently, reliably and cheaply.

Use it as a stand-alone or as a satellite to your general purpose microprocessor.


And the price tag?

able to process very nicely.

In quantities of a hundred, a mere \$12. And that's a number you should be

National Semicond 2900 Semiconducto Santa Clara, CA 95	or Drive	E16
	much for a microprocessor croprocessor that doesn't do	
details on your mit	croprocessor that doesn't do	o very much.
	TITLE	
NAME		
NAME	TITLE	

#### **National Semiconductor**



## Behind every Rotron fan and blower... Worldwide Facilities

The world is growing smaller. More and more companies are involved in international sales and international application of their products. Many in manufacturing abroad.

Rotron is such a company. If you are too, or hope to be, you'll be glad to know that Rotron is equipped to serve you throughout the world. With fan and blower manufacturing facilities not only in the U.S.A. but in The Netherlands and Japan as well. With an international sales and distributor organization that reaches into all parts of Europe, the Middle East, the Orient, Africa, Australia, and South America.

When you deal with Rotron, you not only receive the best there is in air mover application engineering, in product quality and variety, in distributor service. You get it when and where you need it.

Why settle for less when the best costs no more?



Woodstock, N. Y. 12498 914 • 679-2401 TWX 510-247-9033 Garden Grove, Cal. 92641 • 714•898-5649 • Rotron B.V., Breda, Netherlands, Tel: 79311, Telex: 844-54074

Electronics / January 6, 1977

AN A EGEG COMPANY

Significant developments in technology and business

## Bubble memory gets NASA check for use in space

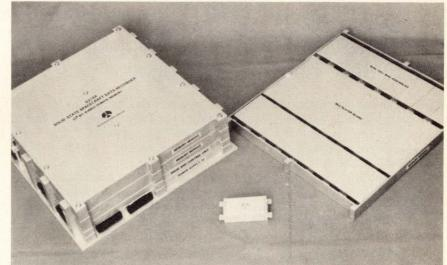
Building-block "cell" with 1.6 million bits goes into 102.4-billion-bit recorder ready for flight in 1978

A prototype of a building-block "cell" for a 102.4-billion-bit bubblememory data recorder is undergoing tests at NASA'S Langley Research Center in Langley, Va. Developed by Rockwell International'S Autonetics Group, the cell contains more than 1.6 million bits of storage. Some 64 cells will be used in the data recorder, also being developed by Autonetics in Anaheim, Calif., which NASA says it wants ready for use in space during 1978.

The recorder could be one of the first bubble-memory systems to operate in space, says Robert L. Stermer, who directs the project for the National Aeronautics and Space Administration. The space agency has been a major force pushing development of bubble-memory technology, mainly because of life and reliability problems in mechanically driven recorders.

Stermer says these conventional tape recorders, which store data gathered from experiments in satellite and other space missions, constitute "one of our most frequent failure points. The estimated 40,000hour mean time between failures of the bubble-memory recorder represents a factor-of-two-or-three improvement."

The bubble cell itself measures 1.5 by 3 by 0.5 inches and consists of a pair of printed-circuit boards, each with eight 102,400-bit bubble chips.



**Cell block.** Autonetics' 1.5-by-3-by-0.5-in. memory cell, foreground, made up of 16 102,400-bit chips, is used in memory board, right, and data recorder shown in mockup.

Separating the two boards is a bias structure/drive coil that supplies a magnetic field to propagate and preserve the bubbles. The 250-milsquare chip of magnetic garnet film grown on gadolinium-gallium-garnet substrate is identical to those marketed by Rockwell in sample quantities for commercial applications [*Electronics*, Sept. 30, p. 29].

"Building the recorder is no problem," explains Rockwell program manager Roy Sligh. "Once we got the chip and cell, we were home free." The chip resulted from research started in 1972 by Rockwell with its own and NASA funds.

In the 100-million-bit recorder, each of two memory modules will hold 32 cells. Rockwell has designed the system architecture for flexibility, Sligh says. For instance, "it can act like four separate recorders, operating independently with 25 million bits each. Or, if you need an 8bit parallel, one-channel format, it can do that too."

Less expensive. NASA's Stermer sees the bubble-memory recorder offering more advantages than just reliability. "In a buffer mode, two tape recorders are needed to switch back and forth between experiments, so one, less expensive bubble may replace two, more expensive tape machines." While no cost figures can yet be put on the bubble recorder, both NASA and Rockwell believe it will be substantially cheaper than tape recorders.

The \$1.5 million contract with Rockwell calls for delivery of a 25million-bit prototype in March 1977 and a 100-million-bit space-qualified machine a year later. If the product measures up, NASA is considering developing a smaller standard 10million-bit recorder, Stermer says.

"A standard 10<sup>7</sup> bubble recorder would satisfy 60% to 70% of all our

#### **Electronics review**

spacecraft requirements," he notes. An important feature of the memory is that it will keep working even if individual cells go out. The memory is partitioned into 64 cells, and loss of any one cell would cause only the loss of 1.6% of total memory capacity. In addition, NASA controllers on the ground will be able to obtain information in random, 1-million-bit increments. The Rockwell recorder will occupy a 600-cubic-in. volume, weigh about 40 pounds, and require a maximum of 103 watts. In multichannel serial format, the composite data rate is 1.2 megahertz and 2.4 MHz for one-channel parallel operation. Average access time for the recorder will be 0.5 second. Sligh says the entire memory can be filled or dumped in 1 second.

Computers

#### National reorganizes to go after broad range of computer market

As many in the electronics industries may have guessed, National Semiconductor Corp.'s recent decision to build hardware emulations of two of IBM Corp.'s mainframe central processing units is only the tip of the iceberg. National is setting its sights on shares of each of several market segments—all the way from calculator-oriented controller-processors up to IBM's 370/168 series.

"Our objective is to have a complete line of processors compatible with IBM all the way down the line," asserts David Martin. He now heads National's new Computer Products group in which the Santa Clara, Calif., manufacturer consolidated late last month its diverse computer and memory operations. Before then, he was general manager of the Memory Systems group.

The new organization will include the Large Systems, General Systems, and Microcomputer Systems groups, plus a new Memory Systems group. Martin says that each has a charter to "go after as much of the business as their markets and competition and our resources will bear."

More CPUS. The Large Systems group, says Martin, will absorb Exsysco Inc., National's mainframecomputer subsidiary in San Diego, Calif., and continue to build its Advanced System line, AS-4 and AS-5, software-compatible with IBM's 370/148 and 158 series [*Electronics*, Oct. 14, p. 29]. The company plans eventually to build other CPUs fully compatible with the 360 and 370 systems. "And we're not excluding the 370/168 either," Martin adds.

"One thing the consumer marketplace has taught us is that to stay in any growth market long-term, you've got to build the end product or be squeezed out eventually," he says. He does not want to be squeezed out of a market that is projected to grow to \$50 billion by 1980.

The new General Systems group will be in charge of the existing IBMcompatible add-on memories and will also start a new endeavor for National-medium to low-end mainframe computers below the IBM 370/138 down to the System 32 small business computer. The first CPU of this type, in the final definition stage, will be announced in about six months, he says.

The group's first new add-on memory will be a universal memory system, called the System 370, which can be used with the IBM 370/135, 138, 145 and 148 machines. It will be built with highspeed static 4,096-bit n-channel metal-oxide-semiconductor, randomaccess memory packages. These have four times the density of the 1,024-bit static RAMs usually used for such systems.

Through the company's new Memory Systems group, which is responsible for original equipment and non-IBM-compatible systems, National plans to offer so-called "add-in" units—board systems that can be plugged into the chassis of minicomputers made by such companies as Digital Equipment Corp. and Hewlett-Packard Co.

Microcomputers. Finally, the Microcomputer Systems group plans to design a wide range of 8- and 16-bit microcomputers that will approach some minicomputers in speed and sophistication of instructions. Also in the works, says Martin, are board and boxed subsystems based on the 8080A built by National.

National hopes that the size of the Computer Products group will soon rival its Components division, which accounted for about 75% of the company's \$300 million to \$350 million total sales last year. "Don't be too surprised," says one company executive, "if you see National at least approaching \$1 billion in sales annually by 1980."

#### Military

#### Aircraft display doubles its images


The ground-mapping radar display in the Air Force's hundred or so F-111F swing-wing fighters is getting a new image—in fact, two new images. An improved digital scan converter will produce a continuous picture that looks like and has the same gray scale as conventional television. In addition, the double screen of a new virtual-image display that is also being designed for the cockpit will show concurrently the two magnified pictures produced by radar and electro-optical sensors of the aircraft.

The scan converter is part of the new high-resolution AN/APQ-144 ground-mapping radar system being built for the General Dynamics Corp. aircraft by General Electric Co.'s Aerospace Electronics Systems Department in Utica, N.Y. It will be flight-tested by the Air Force sometime next year.

-

The scan converter's performance

CATV



**New view.** Engineering model of the F-111F's new sensor display, left, fits two cathode-ray tubes into the space usually occupied by one circular display, right. GE's virtual-image magnification system would fit over and enlarge the twin CRT images.

depends on the use of "about twice as much memory as do traditional scan converters," asserts Nathaniel Vivians, project engineer at the Air Force's Aeronautical Systems division at Wright-Patterson Air Force Base in Ohio. This adds up to 750,000 bits, in the form of militarized 4,096-bit static random-access memories that are mounted on eight interchangeable boards.

The new radar display system stores scanned target information in memory and reads it out at a TV rate, so that the operator sees a continual, rather than a decaying image. The information includes target range and azimuth, as well as gray-scale equivalents obtained by quantizing the video signals into 10 amplitude levels. Radar returns from targets are displayed in relative brightness levels.

**Relatively new.** Digital scan converters are relatively new for aircraft. The McDonnell Douglas Corp. F-4 fighters have the only digital scan converters in actual use, says Vivians. But earlier this year, the Air Force began tests on an advanced development unit of a Hughes Aircraft Co. modular digital scan converter that contained 400,000 bits of 4-k RAM [*Electronics*, Feb. 5, p. 29]. Its modularity supposedly enables the unit to work with almost any airborne radar, but for the F-111F, the modular unit was not far enough advanced for operational units to be installed in the time frame the Air Force had in mind, Vivians notes.

The virtual-image display is part of the Air Force's Pave Tack program, which will add a variety of forward-looking sensors to various aircraft. For the F-111F, the radar operators will have radar and electro-optical images displayed one above the other.

GE's virtual-image display contains two high-resolution rectangular cathode-ray tubes with 6- and 4-inch diagonals, rather than one 6-inch circular CRT. A four-lens magnification system enlarges the CRT dimensions to 10.5 and 5.5 inches respectively, yet both vertical images fit in the area where there once was a single image. "We [incorporate the] magnification system as part of the hood assembly over the CRTs," explains Ray Gardner, GE's Pave Tack manager.

The Air Force expects to begin retrofitting the lens system in aircraft cockpits within two to three years, adds Vivians. The next step, he says, is delivery of pre-production F-111F display units around March for flight-testing during the second half of 1977. "This is to be followed by a production decision in early 1978," says Vivians.

## Small stations OK'd for satellite CATV

Cable-television systems can expect a happy New Year. Late last month the Federal Communications Commission approved the use of antennas 4.5 meters in diameter as receiveonly earth stations by CATV-system operators. Previously 10-m antennas were required for domestic-satellite transmissions.

The FCC's ruling on the petition of the Community Antenna Television Association of Washington, D.C., was unanimous, despite strong opposition from two powerful antagonists of cable TV: commercial TV broadcast networks, represented by the American Broadcasting Co., and the American Telephone & Telegraph Co.

CATV officials say that the networks see the use of small receiveonly earth stations as a serious threat to their dominance of major TV market audiences. The broadcasters fear an accelerated intercity exchange of TV programs—for example, of local sports events or movies—that would strengthen CATV's appeal. AT&T is reportedly concerned at the potential loss of revenue when TV programs are transmitted via satellite rather than over the utility's long-distance communications lines.

**Issues.** ABC, strongly supported by Bell, petitioned the FCC for further study of the issue's "public policy questions" in what was widely regarded as a delaying tactic. But the formal objections put before the FCC by the two objecting companies were that the 4.5-m antennas would make such inefficient use of the 4-to-6-gigahertz bandwidth reserved for domestic satellites that users of the 10-m antennas would be excluded from it.

The FCC rejected those arguments, saying that the use of the small antennas would not affect either satellite spacings or service quality. Commissioner Abbott Washburn

#### **Electronics review**

#### Mind readers at Scientific-Atlanta?

Scientific Atlanta Inc. appears to have anticipated the Federal Communications Commission's favorable ruling on the use of small Domsat stations by the cable-TV industry. Almost two weeks before the FCC action, the Atlanta-based telecommunications equipment maker disclosed it had developed a new dual-polarized antenna 5 meters in diameter "designed specifically for the CATV industry." The company, which supplies the small shipboard transceivers for use with the Marisat maritime satellite system, says its new antenna offers improved wide-angle sidelobes by using a prime focus feed that provides greater protection from interference. The dualpolarized feed can receive both vertically and horizontally polarized signals simultaneously, the manufacturer says, while the lightweight, all-aluminum dish and support structure is designed to maintain an rms surface tolerance of 0.044 inch.

summarized the FCC view by noting that the order is not only "in keeping with the established policy of flexibility in Domsat development," but also "allows individual operators to exercise their own good engineering judgment regarding particular uses" of satellites. "This will encourage innovation and development without imposing unnecessary technical constraints," Washburn concluded.

As if to support its landmark decision, the FCC also approved in a separate action the application of Southern Satellite Systems to use the RCA American Communications Inc.'s domestic satellite system. The company wants to distribute the signal of Atlanta's ultra-high-frequency channel 17 to a number of CATV systems throughout the southeastern states. When the service begins, FCC officials say it will represent the first multipoint distribution of programing to CATV systems by domestic satellite.

#### Space

#### Air Force wants to update Spacetrack to identify man-made objects faster

The Air Force's Spacetrack network has been used for years to keep a daily log of all man-made objects orbiting the earth. But, working as it does from its radar and photo images of the sky, the Air Force faces a delay in pinpointing what is flying around up there.

This is why the service wants a near-real-time system called Geodss, which stands for ground electrooptical deep-space surveillance system. It is based on a movingtarget-indicator approach of differentiating between the rates of motion of the man-made objects and the star field behind. The system will cover a cone extending from 30° above the horizon to zenith in all directions and a range from 3,000 to 20,000 nautical miles. Maj. John Dunkle, Geodss program manager at the Air Force Electronic Systems division, Hanscom Air Force Base, Bedford, Mass., says the system will provide data such as range, apogee and perigee, and even the shape of both friendly and potentially hostile satellites. Eventually, some \$70 million may be spent to construct and equip five sites.

**Competitors.** The Air Force has begun testing three competing approaches at White Sands Missile Range, N.M. Requests for proposals for the final version of the system will probably go to industry next June. In essence, the idea is to look at the night sky through an optical telescope that has its scan rate synchronized with the motion of the star field. The telescope is linked to a low-light-level television camera which, in turn, is tied to a movingtarget indicator. This will work with a computer to process the images in such a way that a satellite appears as a streak in a stationary star background or as a single light source after the star background has been removed.

The competing approaches are from MIT Lincoln Laboratory, Mitre Corp., and a TRW Systems Group-Itek Corp. team. Lincoln Lab, says a source there, has an analog system using a video disk that capitalizes on some of the techniques employed in commercial television instant replays. The others have adopted digital approaches.

Itek and TRW have what an Itek engineer calls a "smart focal plane" for the telescope. A computer drives the camera and video processor in a pattern-recognition exercise governed by hardware and software algorithms that look for a streak or trail.

That is what is left in a sequence of images when the telescope is matched to the movement of the stars while the satellite moves. For the White Sands demonstration, Itek is providing the hardware and hardware algorithms, TRW the generalpurpose software algorithms.

**Snapshots.** Mitre's approach, says James Berry, leader of the Optical Technology group, is to take three snapshots about 10 seconds apart in the same field of view. Frames one and two and then two and three are compared digitally by minicomputers that cancel out light sources in the same position in the image pairs.

That leaves only the target and socalled "leak stars," the ones above the light threshold for which the system is optimized. The minicomputers -11 in all - process the images left in the first and third frames against stored projections of the straight-line path a moving satellite would take, leaving only the satellite in the image. Six minicomputers are used in the star-cancellation step, four to collect the images and do track correlation operations,

## It takes only one rotten apple ...

E

#### **Electronics review**

and a pre-processor to digitize the video data initially and clean up any "blooming" or enlargement of the stars in the background.

#### Communications

## Navy antenna boosts signal security

Spillover radiation outside the mainbeam region of millimeter-wave communication systems has long plagued designers of secure military systems. But that problem—which makes it simpler for the enemy to intercept signals and detect and locate transmitters—has been significantly reduced by the Naval Research Laboratory's development of a new millimeter-wave antenna.

The antenna has a low-side-lobe configuration enhanced by a special shield. At about 35 gigahertz, it has produced radiation levels in the farout side lobes and back lobes "that were more than 75 decibels below the main beam beyond the first few side lobes," says H. Paris Coleman, head of the three-man team in NRL's Radar division in Washington, D.C., that developed the antenna. That reduction in radiation levels during tests "is a significant achievement for an antenna having a half-power beamwidth of approximately 1.7°," he adds.

Oueries. According to Coleman, the test results have produced inquiries from Bell Telephone Laboratories and telecommunications agencies of several foreign governments. The new antenna's design, mechanically scaled, could be used to enhance the capability of commercial microwave-relay systems now handicapped by interference between separate antennas in the relay chain. In one-way transmissions, the new antenna could improve the quality of a received microwave signal by as much as 20 decibels, he says.

The six-month project involving Coleman and colleagues Russell M. Brown and Billy D. Wright was partially funded by the Naval Elec-

#### **News briefs**

#### **ITT takes license for n-channel MOS**

International Telephone & Telegraph Corp. in New York has been licensed by Standard Microsystems Corp., Hauppauge, N.Y., to fabricate high-speed, high-density, n-channel MOS LSI devices using SMC's Coplamos technology. ITT Semiconductors' operations in Foots Cray, England and West Palm Beach, Fla., will use the n-channel technology initially to produce 4,096-bit random-access memories. Larger RAMs will follow, as well as microprocessors and other devices. The deal with ITT calls for substantial up-front money, much more than when SMC recently swapped patents with Texas Instruments Inc. of Dallas [*Electronics*, Oct. 14, p. 25], plus royalties that will extend over a 10-year period.

#### Navy awards Sylvania \$950,000 for Seafarer

GTE Sylvania Inc., Needham, Mass., has received a \$950,000 award from the U.S. Navy for continued work on Seafarer, the extremely-low-frequency system designed to communicate with submerged submarines. Under the contract, GTE Sylvania will continue studies aimed at refining the design of a shore-based transmitter. In addition, the company will recommend ways to reduce the size and improve the performance of a shipboard receiver.

#### **Canadians boost FET power output**

Field-effect transistors, normally reserved for small-signal applications, may soon be vying for power jobs up through ultra-high frequencies. Canada's University of Toronto has developed a simple high-density process for fabricating V-groove, power junction-type FETs that may lead to large chips capable of handling hundreds of watts in the vhf through uhf regions.

The first developmental device made by the Canadians is a 30-channel interdigitated structure. It has a cutoff frequency of 900 megahertz and delivers an output power of 25 watts per square millimeter of chip area. Its nonplanar, V-shaped conduction channels are short—only 2 micrometers long. They are formed by etching V grooves in an n-type epitaxial layer grown on a p<sup>+</sup> substrate. (The p<sup>+</sup> substrate serves as the gate, while n<sup>+</sup> diffusions form the drain and source.)

#### RCA wins military satellite ground-station award

RCA Corp.'s Government Communications Systems division in Camden, N.J., has landed a \$29.5 million U.S. Army contract for super-high-frequency ground stations that, for the first time, will provide military forces with worldwide satellite communications. Under the contract from the U.S. Army Electronics Command at Fort Monmouth, N.J., RCA will build 19 transportable satellite terminals, each with a 500-watt transmitter.

#### FCC weighs new plan for up-grading uhf TV . . .

Federal Communications Commission chairman Richard Wiley and commissioners Joseph Fogarty and James H. Quello say they want a plan to establish complete parity between uhf and vhf television at the earliest possible time. Their views became known just prior to Christmas following the FCC disclosure that, effective July I, 1978, all TV sets shipped with a vhf antenna attached will be required to have a uhf antenna attached also.

#### . . . and renames services, suspends fees

On Jan. 27 the Federal Communications Commission's Citizens Radio Service will acquire new names that are more descriptive of the services offered. The citizens' service will be called Personal Radio Services, with the present Class A, C, and D services being renamed General Mobile Radio Service, Radio Control Service and Citizens Band Radio Service, respectively. Meanwhile, the FCC has suspended fees on all equipment, effective Jan. 1, pending its review of a Dec. 16 ruling by the U.S. Court of Appeals that the commission justify fees for broadcast, cable television, and common-carrier equipment. 也

4

+

+

-

\*

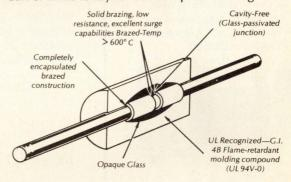
### That's why Production Managers at Leading Manufacturers Worldwide Have Switched to

Nothing turns a production manager grey faster than dropping production yields. Especially when it's caused by component failures that don't show up until assembly test. That's why leading manufacturers worldwide are switching to SUPERECTIFIER.

Automated production techniques, like automatic insertion and wave soldering, aren't going to wreak havoc with this ruggedized beauty. Its brazed construction (at 600°C), glass passivated junction, and UL listed, flame retardant molded encapsulation offer all the durability it takes to keep production lines humming and production managers smiling. And why not—just look at all you get with SUPERECTIFIER.

- All-glass performance plus the economy and handling of plastic.
- ☐ A complete range of product for most TelCom applications. From 0.5 to 3 amps, 50 to 1600 volts, at low, low quantity prices.
- Less equipment downtime. SUPERECTIFIER equals or surpasses military reliability and environmental requirements.
- Plus the production capability and worldwide sales and applications assistance you've come to expect from General Instrument.

Get all the facts about SUPERECTIFIER Call or write today for our complete catalog.



When it comes to rectifiers GI sure knows its apples!

**GENERAL INSTRUMENT CORPORATION** 

SEMICONDUCTOR PRODUCTS 600 West John St., Hicksville, N.Y. 11802 (516) 733-3333

#### SELECTABLE 10Mz DUAL TRACE OSCILLOSCOPES

IWATSU's exciting Models SS-5112 and SS-5100 set a new standard for oscilloscope performance, sensitivity, ease of operation and low cost. Just check the following features and you'll see what we mean.



#### Model SS-5112

- High performance, at really low cost
- All new pushbutton controls
   \* No rotary switches
- TV-Synch separator
- Rotatable CRT
- Built-in accessory drawer
   \* Approximate dimensions 4.8 x 2.0 x 7.8 (inches)
- FOB N.J. US\$550



#### Model SS=5100

- Strikingly functional design: High quality 15–35MHz class oscilloscope
- 2mV/cm sensitivity: Low drift
- One touch pushbutton operation
   \* Lock Auto Trigger
  - \* X-Y

.

- \* TV-Synch separator
- 6 input modes selectable
- \* CH 1, CH 2, ADD, ALT, CHOP, CH1-Y CH2-X
- Easier maintenance
  - \* Draw-out type CRT and power supply blocks
- FOB N.J. US\$695



#### **Electronics review**

tronic Systems Command. It produced an antenna design employing a parabolic reflector offset-fed with an internally corrugated conical horn.

The special shield, which enhances the performance of low side lobes, encloses the space between the feed horn and the reflector and ends in a cylindrical tunnel surrounding the antenna aperture. "It is the combination of corrugated horn and shield that drastically reduces the spillover radiation normally encountered in offset reflector systems," Coleman explains.

The laboratory has not developed any cost estimates for its newest product, nor does it expect to. "That's a job for people who want to use it," explains another Navy official, who points out that the laboratory's primary mission is technology, not economics. But Coleman and his colleagues are convinced that the antenna's performance shows great potential for applications in which low interference is important.

#### Communications

### Justice spells out how to split AT&T

The Department of Justice thinks Bell Telephone Laboratories Inc. would do just fine out from under the umbrella of AT&T, with part of its operations going it alone and the rest joining an independent Western Electric Co. The existing relationship is just one of many weapons the American Telephone & Telegraph Co. wields to keep competition out of the telecommunications field, the department alleges.

In a largely unnoticed series of December filings with the U.S. District Court in Washington D.C., dealing with the Federal antitrust suit against AT&T, the Government's lawyers spelled out in more detail than ever before not only how but also why it would split up the world's largest communications conglomerate. The proposals turned up in the Government's responses to a list of 69 AT&T questions put to Justice earlier—a standard legal procedure in such suits [see p. 49].

In its answers filed with the court—a package running to more than 650 pages—the Justice Department recommended splitting Bell Labs into at least two parts. The laboratory's research on information systems should be established as an independent company, the agency argues, while its activities related to product design and development for Western Electric, AT&T's manufacturing subsidiary, could become a part of that organization.

**Competitive market.** As for the Government-proposed divestiture of Western Electric itself, Justice Department attorneys believe it would "reduce the incentive of AT&T and the Bell operating companies to delay the purchase of innovative equipment pending manufacture by Western Electric of competing equipment and to obstruct and impede the interconnection of customer-provided terminal equipment." In short, it would permit a competitive equipment market.

The agency is less certain at this point about the method AT&T should use to separate some or all of its Long Lines department from some or all of the Bell operating companies. If they are separated, the Justice Department believes the nation's telephone network will survive without common ownership of the necessary hardware.

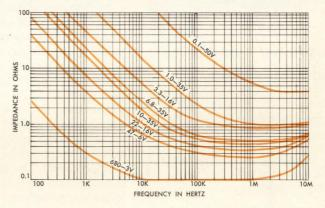
The Justice Department documents deal extensively with the Government's allegations that Bell has moved deliberately to eliminate competition and maintain its dominance in a wide variety of markets. This includes transmission services for commercial TV networks and cable television, land-mobile radio services, and private microwave services such as those developed by specialized common carriers like MCI Communications Corp. and the nowdefunct Data Transmission Co. According to the documents, AT&T deliberately stalled the provision of digital facilities to Datran.

In land-mobile communications, the Government alleges Bell has

# BEST COST/PERFORMANCE resin-coated SOLID-TANTALUM CAPACITORS

## New Sprague Type 199D Capacitors Give You the <u>Most</u> for Your <u>Money</u>

LOWEST COST, YET IMPROVED PERFORMANCE. Prices competitive with any other capacitors of this type, domestic or offshore. Max. impedance in ohms @ 10 Kz guaranteed for every capacitor. Lower d-c leakage currents, lower dissipation factor.



#### **Plus** these additional advantages...

#### SUPERIOR EPOXY ENCAPSULANT

Flame-retardant, moisture-resistant resin will not crack or chip under temperature extremes.

#### **CHOICE OF LEAD CONFIGURATIONS**

Straight, hockeystick, or lock-in crimp with .100", .200", .250" lead spacing.

#### STANDARD TOLERANCES: ±20%, ±10%

 $\pm 5\%$  available on special order.

#### **PROVEN CAPACITOR TECHNOLOGY**

From the pioneer in solid-electrolyte tantalum capacitors.

#### **RAPID DELIVERY**

Up to 999 pieces off-the-shelf from Sprague Industrial Distributors. Larger quantities 4 to 8 weeks ARO.

For price and availability information call your Sprague district office or sales representative. For complete technical data, write for Engineering Bulletin 3547A to: Technical Literature Service, Sprague Electric Company, 35 Marshall Street, North Adams, Mass. 01247.



THE BROAD-LINE PRODUCER OF ELECTRONIC PARTS

### derigned by Grayhill ar the world'r rmallert rotary rwitch

## 10 positions, 1 or 2 poles, diameter less than .300"

- Non-shorting...wiping contacts ...rated to make or break 15,000 cycles minimum at logic loads.
- Now available with integral knob ...as well as screwdriver or shaft operated.
- For communications circuits, electronic stopwatches, and other low voltage applications where size is critical

As the pioneer in switch microminiaturization, we present our Series 75, designed as the smallest the state of the art permits. If you think that small switch means big price...guess again. Here's a lot of switch in a tiny package at a cost that's surprisingly low. Write for Bulletin #237 describing these miniature switches...and consult EEM for more information on Grayhill products.

561 Hillgrove Avenue • LaGrange, Illinois 60525 (312) 354-1040

#### **Electronics review**

eliminated development of competitive large-scale systems "by restricting interconnection [with Bell System facilities] and by acquiring new frequencies with which to meet all anticipated demand."

#### Careers

#### Manpower studies to crystal-gaze less

Unwilling to quit publishing studies of the demand for engineers, despite all the criticism they attract, the Engineering Manpower Commission has decided to downplay the "predictive" nature of its conclusions. Late last month in New York, its executive committee adopted a final draft statement of its revised policy and on Jan. 13 will submit it to a meeting of the full commission.

A research arm of the Engineers' Joint Council of 36 professional societies, the commission has been under pressure to discontinue its demand projections or to modify its method of making them public [*Electronics*, Oct. 14, p. 36]. Its projections, say the critics, have encouraged colleges to pump too many engineers into an already overcrowded marketplace.

**Imprecision.** The draft statement concedes that the commission's projections at present are "imprecise and subject to change because of unfore-

seen or poorly understood circumstances" and that the data currently available for making them suffers from "serious deficiencies, uncertainties and inconsistencies". It therefore recommends eliminating any reference to predictions from the manpower studies. Instead, according to EMC's chairman, Art Gilmore of Grumman Aerospace Corp., the studies will confine themselves to supplying "current and trend data which will be valid over a very limited period."

In essence, Gilmore says, the EMC has for the first time made explicit the guidelines it uses in weighing its supply and demand data and will define the limitations it has experienced. But apart from this, nothing will be different since "we feel that EMC has been exercising due care and consideration" in handling data.

**Breakthrough.** David Reyes-Guerres, executive director of the Engineers' Council for Professional Development and chairman of EMC's *ad hoc* committee, views the changes much more radically, as a "major breakthrough." "We have decided" that comparing data on supply and data on demand is "like comparing apples and oranges," he says.

"We can project supply with a fair amount of accuracy over the next five years. But demand is on a yearly cycle, therefore [the EMC] will no longer publish projections on demand that exceed two years from the

de

4

#### The data and nothing but the data

Finally admitting the softness of its demand data, the Engineering Manpower Commission has had a revised policy statement drafted that calls for future EMC studies to meet the following criteria:

- Assessments of supply-versus-demand relationships will be based on analysis of all available data sources, never just on one single source.
- When numbers are projected, the assumptions on which they are based must be clearly and prominently identified, and an accompanying discussion will appraise the reliability of assumed conditions and biases in the data.
- The terms "engineer," "technologist," and "technician" will be carefully defined wherever used. Whenever supply and demand data are compared, the comparison will employ compatible definitions and criteria.

• Exaggerated terms in reference to potential shortages or surpluses of manpower will be avoided at all times.

There will be no encouragement to undertake careers in engineering and technology based on data and opinions about supply and demand.

Products that reach ahead because Philips designs ahead. That's why these complex instruments are so easy and efficient to use; they were designed for People . . . who happen to be engineers.

These innovative measurement systems are designed to solve complex measuring problems, dependably, for a long time. They may indeed provide the capability for tomorrow's measuring requirements.

400 Crossways Park Drive Woodbury, New York 11797

In Canada:



User-oriented controls provide error-free operation because of logical-use grouping, and selective controls, such as completely sepa-rate delayed timebase controls.

ا شنت شنت ا	

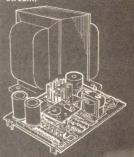
#### **Cold Switching**

Permits all the controls necessary for four-trace operation to be posi-tioned in a logical location. Cold switching technology obviates electrical and mechanical problems as-sociated with functional controls.



#### **User-Oriented Features**

Solve difficult measuring problems as they arise. Digital Delay enables accurate selection of any particular bit to 99,999 out of the data stream



#### Switching Regulated **Power Supply**


PHILIPS

Gives high efficiency, saves weight (eliminates cooling-fan and filter), and allows instrument use from almost any source without adjust-ment.

For further information, use our HOT LINE number – 800 645-3043 (N.Y. State residents call (516) 921-8880 collect). 6 Leswyn Road Philips Test & Measuring Instruments, Inc. Toronto, Ontario Canada M6A 1K2



## Norelco lets the sun shine in... while Plenco takes the heat. Plenco 466.



That's why Plenco 466 Black phenolic compound was chosen for the molded front panel of the Norelco ''Mr. Sun'' Dial-A-Tan Sun/Health Lamps manufactured for North American Philips Corp., New York, by Lake Center Industries, Winona, MN.

They needed a compound that would take the heat and look good, too. According to the manufacturer, Plenco 466 is highly heat resistant, has good dimensional stability, and molds to a very nice matte finish produced by a textured mold.

The molder, Woodland Molded Plastics, Broadview, IL, sums it

42

up: "We have found we can depend on Plastics Engineering for quality of product and service."

More than likely Plenco can provide the thermoset suitable for your particular application and molding method. Just call. We'll try to brighten your next molding problem.



#### PLASTICS ENGINEERING COMPANY Sheboygan, WI 53081

Through Plenco research... a wide range of ready-made or custom-formulated phenolic, melamine-phenolic and alkyd thermoset molding compounds, and industrial resins.

#### **Electronics review**

date that the data was gathered."

In addition, says Reyes-Guerres, the commission should ensure the data is not presented in such a way that it can be "used as an incentive to recruit students."

#### Consumer

## Are video games imprinting TV tubes?

Video games may be leaving a lasting impression—if not on the players, at least on some television screens—so the staff of the Federal Trade Commission is investigating. Apparently, lines are imprinted on TV-tube faces when games are operated continuously for hours.

So far, the FTC has not gathered enough evidence to show just how troublesome the situation may be, says a commission official. Once enough data is accumulated, the FTC commissioners may vote to launch a formal investigation.

Magnavox Co., Fort Wayne, Ind., reports that it has had "a couple of complaints from dealers" who left Odyssey games turned on in display windows for some time, but "no complaints from consumers in four years." The company found permanent marks did show up after a 2,000-hour life test but when they became visible is unknown.

Committee agendas. Though outwardly unruffled by the action, the Electronic Industries Association plans to add discussion of the imprinting problem to the agendas of its Television Receiver and Picture Tube committees during the Consumer Electronics Show in Chicago this month. Jack Wayman, vice president of the EIA's Consumer Electronics Group, calls the matter "a bowl of jelly" too difficult to get a grip on. The worst that might happen, he adds, is that the FTC could require games makers to warn consumers of the possibility of imprinting and caution them not to leave the game turned on overnight, as well as to avoid high settings of intensity and brightness.

# Picka Pic

EULAR LEAD

00:

HI-TEST SUPER

00.00

To improve features and increase customer appeal, pick a PIC1650.



The PIC 1650 is the first "real" Programmable Intelligent Computer on a single chip.

BBBB 8:25

Other manufacturers have simply upgraded one of their calculator chips or merely combined an old multiple chip processor and called it a "single chip microcomputer." Only General Instrument Microelectronics designed one from the ground up with true computer architecture.

Our PIC1650 chip contains a microprocessor. A 512 x 12-bit ROM. A 32-by-8 bit register file. Four sets of eight I/O lines. And more...including the software that lets you program it to do the things you want it to do.

The PIC1650 can do wonders in vending machines.

Automatic gasoline pumps. Commercial and consumer scales. Fast-food cash regis-

ters. Telephones. Appliances. Postage stamp meters... the possibilities are endless.

\$00.00

You probably have a product right now that can use the PIC1650 to broaden its range of useful functions at less cost. Or you may want to switch from manual or mechanical systems to single-chip microelectronic technology.

At General Instrument, we perform other kinds of circuit wizardry, too. We make circuits by the millions. In whole families. In depth. To help make consumer products, computers, telecommunications and data communications work better through electronics.

It makes sense that General Instrument came up with the first real microcomputer on a single chip. Because our job is to help you stay ahead of competition.

General Instrument Microelectronics, 600 West John Street, Hicksville, New York 11802, Tel: (516) 733-3107.

We help you compete.


GENERAL INSTRUMENT CORPORATION MICROELECTRONICS



## "Let me show you five simplify instrumentation

"You can count on Siliconix for more than analog switches and FETs. Here are five new ICs that provide new and innovative solutions to everyday design problems – the first quad micropower comparator, a single chip A/D converter, the first programmable dual set point timer and two new dual stopwatch circuits that solve a variety of system timing problems."

## new ICs we've developed to and control design."



"These new products are good news if you've encountered problems with battery drain, CMOS interfacing, DVM costs or timing/counting control.

"Our new L161 Quad Micropower Comparator is ideal for use in aerospace sensors or battery powered products such as pocket pagers or smoke alarms. It reduces both power supply and component costs. And it solves the problem of sensing Jignals near ground and simplifies CMOS interfacing. The L161 is the industry's first programmable quad comparator, so you can use it at the optimum power and drive for your application. If you've been using op amp assemblies in comparator and oscillator applications, the L161 is the first monolithic replacement.

"We've also developed a new  $\pm$  3-1/3 digit CMOS A/D converter, the LD131. With just three capacitors and a single reference it can operate as a DVM with 0.1% accuracy. The LD131, like the recently introduced LD130  $\pm$  3 digit DVM chip, eliminates dual tracking references and other expensive complications. Both devices enable you to use precise digital readouts in applications where it was previously unfeasible, such as digital thermometers. For less than the cost of an ordinary analog meter you get 10 to 20 times the accuracy and far higher resolution. The LD130 and LD131 are also ideal for applications such as scales, controls and microprocessor A/D interfaces.


"Our new DF215 is the first programmable dual set point timer. It's an MOS/LSI solution to sequential timing and counting problems in applications such as process control, food preparation, automatic dispensing, test timing, sports timing or step-and-repeat operations. It can be used with one or two thumbwheel switches to input two sequential, full selectable intervals, or can be programmed with BCD inputs hardwired. The time base can be 50 to 60 Hz line power, timing resolution is 0.1% on an unregulated supply and counts are absolutely accurate because inputs are noise proofed. "Our two new stopwatch circuits, DF213 (minutes and seconds) and DF214 (decimal minutes) are also MOS/LSI dual timing circuits. They can be used in stopwatches or remote control systems in almost any sort of sports, industrial, navigation or scientific timing. Dual timer design enables one electronic watch to replace two conventional watches in split timing applications, or one chip to replace a complex TTL assembly in system applications. The decimal DF214 is ideal for applications that require data calculation or recording.

"We're continuing our leadership in analog switches and FETs, too. Our recently introduced VMP series of VMOS power FETs provide uncommon solutions to everyday design problems, too. They are single chip replacements for bipolar power transistor circuits. They switch high currents at many times bipolar speed, can be driven directly by CMOS and micropower linears and are immune to secondary breakdown, thermal runaway and safe operating area problems. They operate at up to 25 watts, so you can take advantage of FET simplicity and economy in power supplies, digital drive, linear, audio and even RF power applications."

Write for detailed information on any of these products. Or, to place an order, contact our franchised distributors: Components Plus, Elmar, Hamilton/Avnet, Pioneer, Quality Components, Semiconductor Specialists, Wilshire or RAE. Siliconix Incorporated, 2201 Laurelwood Road, Santa Clara, CA 95054 (408) 246-8000.

### **B**Siliconix incorporated

## **Right before your eyes**



### **The Magic Book**

It's as easy as 1, 2, 3. Motorola discloses basic regulatory theory along with circuit configuration and practical design examples. Also reveals series pass elements, heatsinking, construction and layout, input power supply design, reliability and trouble-shooting. In addition to complete Motorola regulator data sheets, it crystal-balls new regulator products. Selection guides and an industry cross-reference complete the act. All for the magically low price of just \$2.50.



## Motorola turns voltage regulation into child's play

	3-Terminal Regulators							
Nominal		F	Negative					
Voltage		Maximum Current			Maxim	Maximum Current		
1500mA 750mA 500mA 10		100mA	1500mA	100mA				
2			_	MC78L02C,AC	MC7902C			
3	_	<u> </u>	-		_	MC79L05C,AC		
5	MC7805C	MC7705C	MC78M05C	MC78L05C,AC	MC7905C	-		
5.2			-		MC7905.2C			
6	MC7806C	MC7706C	MC78M06C		MC7906C	-		
8	MC7808C	MC7708C	MC78M08C	MC78L08C,AC	MC7908C			
12	MC7812C	MC7712C	MC78M12C	MC78L12C,AC	MC7912C	MC79L12C,AC		
15	MC7815C	MC7715C	MC78M15C	MC78L15C,AC	MC7915C	MC79L15C,AC		
18	MC7818C	MC7718C	MC78M18C	MC78L18C,AC	MC7918C	MC79L18C,AC		
20		MC7720C	MC78M20C	-		-		
24	MC7824C	MC7724C	MC78M24C	MC78L24C,AC	MC7924C	MC79L24C,AC		
Voltage Tol.	$C = \pm 5\%$	$C = \pm 5\%$	$\begin{array}{c c} C = \pm 10\% \\ C = \pm 5\% \\ AC = \pm 5\% \end{array}$		$C = \pm 5\%$	$C = \pm 10\%$ $AC = \pm 5\%$		
Package	TO-3 TO-92	TO-220 TO-39	TO-220 TO-39	ТО-92 ТО-39	TO-220 TO-3	ТО-92 ТО-39		
Out of the hat soon LM117, a 3-terminal, positive, adjustable regulator for voltages from ±1.2 to 30 V, up to +1.5 A. Packaged in TO-3 and TO-220 it'll appear 1st quarter, '77.								

### **The Magic Numbers**

#### Abracadabra, Motorola

Send me The Magic Book. Make economy and simplicity materialize in my voltage regulator circuits. Presto! Here's my \$2.50 check, payable to Motorola, Inc.

□ I have an immediate need for Motorola voltage regulators. Have your salesman appear.

Title	
Company	Division
Address	
City & State	Zip

My phone's

Send To Motorola, Inc., P.O. BOX 20912, Phoenix, AZ 85036

### Semiconductors -And you thought we were just a production house.

## Now! Reliable industry-standard 8K EROMs from Fujitsu.

MB 8518

You EROM users will love the newest member of Fujitsu's "product leader" lineup—the Fujitsu MB 8518 UV-erasable and electrically programmable 8192-bit ROM. With the MB 8518, you get all the fast turn-around and experimentation benefits of EROM technology, and now with a choice of either of two access times. The MB 8518 EROM family gives you a pin-for-pin, spec-for-spec second source for your present 8K UV-erasable device\* at the popular 450ns access time (type H), and offers the additional (and economical) 650ns version (type E).

Of course, when it comes to reliability, you're ahead again. The MB 8518 features a single-transistor memory cell construction using our unique fine-pattern processing that makes for higher yields while enabling a 20% reduction in the overall chip size. In terms of performance, the MB 8518 gives you low power dissipation during programming, standard ( $\pm$ 12V and  $\pm$ 5V) power supplies, a chip select input lead for easier memory expansion, full TTL-compatible (for both READ and PROGRAM modes) inputs and outputs, the standard 1024-word by 8-bit organization, and more.

Oh, and as an additional convenience, we've got a pin-for-pin mask programmable ROM—the MB8308—that's available for large volume production runs for systems developed initially using the MB8518. Yes, it's all part of the program to offer better products (and service) to you. From Fujitsu, the memory people.

Write or call now for more information about these great new products to Fujitsu America, Inc., 2945 Oakmead Village Court, Santa Clara, California 95051, phone: 408-985-2300, telex: 357402, twx: 910-338-0047.

\*Pin compatible with the 2708 8K EROM.



Communications and Clectronics Tokyo, Japan Circle 48 on reader service card

### Washington commentary.

#### 1977's Superbowl: AT&T vs the Federal Government

The future of America's telecommunications industry—and whether the American Telephone & Telegraph Co. will continue to control it—shapes up as 1977's most important Washington story for the electronics industries, more important perhaps than the issue of national defense.

The nomination of Harold Brown as Secretary of Defense in the Carter Administration, coupled to the nomination of Houston executive Charles Duncan Jr. to serve as Brown's deputy, strongly suggests that major alterations in the way the Pentagon does business will not be forthcoming this year at least. Brown, the 49year-old physicist and former child prodigy, is an old Pentagon hand, having served as Lyndon Johnson's Secretary of the Air Force before becoming president of the California Institute of Technology in 1969.

The issue of telecommunications and AT&T, on the other hand, seems certain to produce significant controversy on Capitol Hill, in the Department of Justice, and, of course, the Federal Communications Commission.

Unlike the relative stability that Brown is expected to bring to the Pentagon at the start, the issue of telecommunications and AT&T is already a cauldron of controversy in Washington, with volatile new ingredients being tossed into the pot almost daily by the Congress, the Federal Communications Commission, and the Justice Department's Antitrust division. Shortly before Christmas, for example, Justice Department attorneys moved to speed up the action in its AT&T antitrust suit filed last year. In so doing, the Government's lawyers heightened the confrontation with AT&T by spelling out in some detail how and why it wants to break up the communications giant (see p. 38).

#### A Bell named Griffin

But that was last year. The question this year is just how vigorously a Carter Administration will pursue the antitrust suit in 1977 and beyond. The answer may lie with Griffin Bell, the 58-year-old Atlanta lawyer and Carter crony nominated to be Attorney General. Bell's nomination will likely be approved by the overwhelming Democratic majority in the Congress despite his controversial civil rights record during his service as a Federal judge. This troubles pro-competition lawyers in Washington—and some in the Justice Department as well—most of whom view Bell's overall judicial record as undistinguished at best.

However ploddingly the AT&T case evolves and AT&T chairman John deButts has said he will see it through, not settling for a consent judgment as the company did 20 years agotelecommunications issues will probably get their closest examination on Capitol Hill. With the reintroduction of the Consumer Communications Reform bid, the so-called "Bell bill" by which AT&T would have Congress guarantee its effective control of public communications, the Congress faces one of the most complex and controversial issues-legally and technologically-that has ever come before it. The man bearing much of the burden will be Rep. Lionel Van Deerlin, the California Democrat who chairs the House Interstate and foreign commerce subcommittee on communications [Electronics, Oct. 28, 1976, pp. 14, 35].

#### Van Deerlin's challenge

Van Deerlin, at least, is up to the challenge. Not only has he sent every newly elected House member a letter with a transcript of last session's preliminary hearings on the bill, but the chairman has more recently urged the FCC to describe how it is verifying AT&T's reported lobbying outlays to secure passage of the bill. AT&T has already acknowledged the expenditure of more than \$2 million on the bill during six months of 1976.

The size of that figure distresses Van Deerlin, and so do reports that the Internal Revenue Service's inability to adequately audit AT&T tax returns between 1966 and 1975 has cost the Treasury nearly \$3 billion in taxes. "A common thread running through these questions," Van Deerlin said in recent letters to the heads of the FCC and IRS, "is whether the Federal Government—specifically the FCC and the IRS—has sufficient resources to monitor AT&T's activities." The answer, of course, is no. FCC chairman Richard Wiley in effect said so last month in a response to Van Deerlin.

All this guarantees that significant changes in Federal telecommunications policy and regulation favoring competition are going to be pushed hard during 1977. If they come to pass, it will only be over AT&T's dead body. That spectacle seems unlikely right now, but then the year has just begun. **Ray Connolly** 

## A SYMBOL OF QUALITY YEW MULTI-SELECTABLE TRUE RMS V-A-W METERS

YEW digital V-A-W meters measure sinusoidal and non-sinusoidal waves, such as those from thyristors, fluorescent lamps, magnetic circuits, motors, transformers and mercury-arc lamps, as well as low power factors at high accuracy. Completely different from conventional instruments, the patented 'feedback time division multiplier' used in YEW meters assures excellent stability and noise performance. 0.1% V-A-W measurements of single-phase or 3-phase, 3-wire circuits is possible with the Type 2503. Type 2504 permits 0.25% V-A-W measurement of single-phase circuits. With Type 2504, the measurement function (W, V-A, or V-A-W) and type of reading (direct or normalized) can be freely selected from among six different mainframes and the input can be selected from five input modules.

#### **Main Specifications**

#### Type 2503 Digital AC Power Meters

- Types Available: 2503-01 (for single-phase circuit), 2503-03 (for 3-phase 3-wire circuit)
- Measuring Ranges: 3/10/30/100/300/600V, 0.1/0.3/1/3/6 /10/30A, 300mW to 18kW (2503-01), 600mW to 36kW (2503-03)
- Frequency Ranges: 40Hz to 1.2kHz (W)

#### Type 2504 Digital AC Meters

- Measuring Ranges: Single-range module; 150V, 5A (750W), or 100V, 5A (500W). Multi-range module; 100/150/300/600V, 2/5/10/20A (200W to 12kW), or 30/60/100/150/300V, 0.5/1/2/5/10A (15W to 3kW)
- Frequency Ranges: DC, 40Hz to 1.2kHz (W)

Patent Number; U.S. patent 3500109



2504 (Single-phase, multi-range input)

> 2504 (Single-phase, single-range input)

2503

(Single-phase)

### 60 Years of Measuring and Recording Instruments YOKOGAWA ELECTRIC WORKS, LTD.

9-32, Nakacho, 2-chome, Musashino-shi, Tokyo 180, Japan Phone: Tokyo 0422-54-1111 Telex: 02822-327 YEW MT J Cable Address: TLX2822-327 YOKOGAWA TOKYO

Overseas Offices YOKOGAWA CORP. OF AMERICA 5 Westchester Plaza, Elmsford, New York 10523, U.S.A. Phone: 914-592-6767 Telex: 710-567-1256

YOKOGAWA ELECTRIC (EUROPE) B.V. Nederhoven 17-19-21, Buitenveldert, Amsterdam, The Netherlands. Phone: 020-423194 Telex: 14094 YEW NL Thame 2671

## Simpson® NEW PORTABLE DIGITAL MULTIMETER

#### • 0.1% DC V Accuracy

3½ Digits
 32 Pushbutton Ranges
 IC reliability

 All in a Compact State-of-the-Art Instrument

#### Lab quality in a portable instrument for general electronic servicing and industrial testing.

- High accuracy ± (0.1% of reading + 1 digit) on all DC voltage ranges
- Large bright 0.43" LED readout
- 32 ranges: 5 DC voltage ranges to 1000V
  - 5 AC voltage ranges to 600V
  - 5 Lo-power ohms ranges to  $2M^{\Omega}$
  - 5 Standard ohms ranges to 20M<sup>Ω</sup>
  - 6 DC current ranges to 10 amps
  - 6 AC current ranges to 10 amps
- Rugged, high-impact case with adjustable tilt-view handle
- Calibrated analog meter included for nulling and peaking as well as scanning trends
- Choice of battery and AC line operation or AC line operation only

In stock at your local electronics distributor

#### ACCESSORIES

460-3

 RF Probe, Catalog No. 00433
 \$25.00

 40kV High Voltage Probe, Catalog No. 00432
 \$35.00

 AC Amp-Clamp Adapter, Model 154
 \$29.50

 Rugged Carrying Case, Catalog No. 01617
 \$25.00



#### SIMPSÓN ELECTRIC COMPANY



853 Dundee Avenue, Elgin, Illinois 60120 • (312)697-2260 CABLE: SIMELCO • Telex: 72-2416

Our inventory. It's the biggest in the industry, with over 8,000 items of electronic test equipment in stock and ready to go. And it's getting better all the time, because we add more state-of-the-art equipment every month. for immediate assistance. This means we can deliver one special instrument... or a dozen... within hours of the time you place your order.

Now, more than ever, renting makes sense... to stretch your equipment budget, to fill temporary needs, and to avoid the long delivery lead times associated with purchasing. And renting from REI makes even more sense

... because we're better equipped to fill your needs than any other rental company.

Send for our catalog today for a description of our rental, rental/purchase and leasing plans, and for our low rental prices. Or call the instant inventory center nearest you

Rental Electronics 99 Hartwell Avenu Please send me you	ie, Lexington, Ma	
Name	Т	ïitle
Company		
Address		A CONTRACTOR OF THE
City	State	Zip
Tel. Number	and the second second second	

## Rental Electronics, Inc. 🖲

**REI can rent you wh** 

Burlington, MA (617) 273-2770 • Gaithersburg, MD (301) 948-0620 • Oakland, NJ (201) 337-3757 • Ft. Lauderdale, FL (305) 771-3500 Des Plaines, IL (312) 827-6670 • Dallas, TX (214) 661-8082 • Mountain View, CA (415) 968-8845 • Anaheim, CA (714) 879-0561 Rexdale, Ontario (416) 677-7513

### International newsletter.

Space group pushes spending programs without formal OK

> Japan chalks up record output of color-TV sets

Tetrodes improve TV-picture quality

CGE aims to expand military-gear role

The 10-nation European Space Agency greeted the New Year without formal approval from its overseeing council for a little over half the \$544 million it plans to spend this year. But agency officials are not too concerned. They have standby financing for the first three months of the year for the Ariane launcher, the scientific program, and the general budget. Budgets for ESA's other major programs—Spacelab, Meteosat, Orbiting Telecommunications Satellite (OTS), Aerosat, and Marots—have all been OK'd by their boards and do not require approval of the membergovernment council.

For 1977 spending, the Ariane launch vehicle—scheduled to start test launches in about 30 months—tops the list with 127 million units of account (one UA equals \$1.09 this year). Second is Spacelab, ticketed for just over 100 million UA and slated for a late-1980 launch. All told, the agency's draft budget totals 499 million UA for 1977, up slightly from last year's 462 UA. The biggest news is expected to be from the four satellites NASA will launch for ESA this year—GEOS in April, OTS in June, Meteosat in September, and International Sun/Earth Explorer B, to be launched jointly with NASA's A version in October.

By the end of November, Japan's 1976 production of color-television receivers had already topped the previous annual high. In fact, a record 1,033,000 sets were made during November – 1.4% more than the previous month and 25.3% more than a year earlier, government figures show. Sales were even higher, with the excess coming from inventory. Production was boosted in November partially by a year-end sales drive, exports continued at a high level, and manufacturers compensated for fewer working days in December and January.

Of a total of 1,167,000 receivers sc<sup>1</sup>d, 492,105 were exported. The month's exports were 7.4% lower than in October because Christmas shipments had already peaked, but they were nearly double the figure for the previous November. Total 1976 production will far exceed the 8,757,000 sets produced in 1973, the previous best year. The total of 9,540,404 sets produced in the first 11 months is 43.7% higher than in 1975. Exports for this period were 4,677,459.

A pair of MOS tetrodes for television-receiver input stages considerably improves the quality of pictures produced from weak signals, claims the developer, West Germany's Siemens AG. The devices, both ion-implanted n-channel types, provide much higher sensitivity and a wider dynamic range than the bipolar transistors they are to replace. The BF960 has a gain of 18 decibels with a 4-dB noise figure at 800 megahertz, and the BF961 has a 20-dB gain with a 2-dB noise figure at 200 MHz.

France's Compagnie Générale d'Electricité is expected to increase its activity in military electronics by gaining majority control of Sintra within the next three months. CGE raised its holding in the military-electronics producer from 16.5% to 37.5% last June and is likely to expand Sintra's product line as soon as it wins complete control. Sintra chalked up sales of \$44 million last year, but has suspended its trading on the Paris stock market.

## PLASTICS BETTER THAN HERMETICS? See for yourself.

GOLD PLATED METALLIC MULTILAYER ELECTRODE.

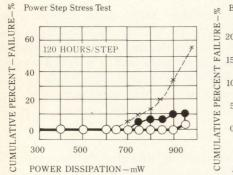
SILICON NITRIDE PASSIVATED

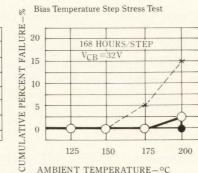
THERMALLY MATCHED

BATCH TESTED TO SPECS ———

COPPER -

High Reliability TO-92 Transistor (Pc MAX.=300 mW)
 TO-18 Metal Case Transistor (Pc MAX.=300 mW)
 -X--Conventional Mold Transistor (Pc MAX.=250 mW)





### **NEC** NEC America, Inc.

"Standard practice" can now change for the better — and cheaper. Up to now, industrial transistors have been specified in cans, to get reliability under heat and humidity. Consumer products have been able to tolerate the less expensive but less stable plastics. Now NEC has incorporated 5 technical advances that make these TO-92 plastics the equal of any hermetic metal case for most applications — and you get the lower price to boot!

1. GOLD-PLATED, MULTILAYER METALLIZATION. Because gold is electrically noncorrosive and inert to acids and alkalis. And moisture resistance and bonding strength are greatly improved over aluminum construction.

2. SILICON NITRIDE PASSIVATION Increases moisture resistance, while protecting against unreliability due to impurities. And, the operating characteristics improve, such as higher dc amplification factor and better noise figure.

3. A UNIQUE PLASTIC MATERIAL. Developed especially to match thermally the lead wires and other component parts. This minimizes or eliminates internal stress on the bonding wires.

4. COPPER LEAD WIRE. Thermally matched to the plastic, copper also resists corrosion. A significant bonus is the much greater power dissipation stemming from copper's high heat conductivity.

5. RIGID QC. Every production batch is thoroughly tested, and quality certification tests of the production process are run monthly. This stringent, continuous monitoring insures the best quality in the world, bar none.

THEY ADD UP TO SUPER SPECS. The two charts shown are only a sampling—NEC's 8-page brochure of TO-92 specifications is the real convincer. Write or call for your copy if you're seriously interested—our line of small-signal transistors for telecommunications, instrumentation, etc. is so broad we can provide almost any device you may require in TO-92. And if you're into hybrids, ask for data on our MINI MOLD transistors —plastics uniquely configured for reliability with big savings in assembly time and cost.

NEC America, Inc., Electron Devices. Division, 3070 Lawrence Expressway, Santa Clara, CA 95051. Tel: (408) 738-2180. TLX: 35-7475.

Electronics / January 6, 1977

### **Electronics international**

Significant developments in technology and business

### Thomson-CSF re-aims video-disk player at educational and industrial buyers

Thomson-CSF, which has spent \$10 million since 1971 to develop its laser-based transparent-video-disk player, will begin test-marketing a version of its VDP to educational and industrial customers this year. However, the management, which has an exchange research-and-development agreement with Zenith in the U.S., still plans to tackle the consumer market—its original goal—in the early 1980s.

In 1978, the company plans to produce 1,000 vDPs, to be priced competitively with 3/4-inch videotape recorders. It has built four prototypes and plans to produce 20 more this year. They are destined for large French companies, including automobile manufacturer Renault.

"The consumer market for VDPs will ultimately center around educational and instructional programing, rather than entertainment," predicts Claude Tinet, head of the VDP unit. "The best way to prepare for this market is by concentrating on industry as the stepping stone to the consumer."

**Operation.** Thomson's VDP uses flexible 12-inch disks with a 1.6micrometer spiral pitch for 30 minutes of play. They come packaged in plastic protective cartridges that are inserted directly into the player. The  $150-\mu$ m-thick disks, each with 45,000 frames, can operate at a variety of speeds, including three times the normal 25 images per second. That rate is achieved by spinning disks at 1,500 revolutions per minute for European television standards or 1,800 rpm for U.S. NTSC standards.

The system provides step-by-step slow motion and freeze framing, which is obtained by causing the pickup to move back one track at the end of each normal image scan. To make this feature easy to use, Thomson is now finishing a randomaccess search unit that will enable the record to locate specific frames.

The unit, which contains a microprocessor that will eventually be built into the VDP, finds the desired frame in 2 to 5 seconds after the frame's number is typed on a keyboard. Depending on its location on the disk, each frame is given a binary-code number that appears on the unit's control board and can also be superimposed on the image by a character generator.

Among other important modifications to prepare the VDP for industrial use, Thomson has rejected the dihedral plates it previously used to stabilize the disk [*Electronics*, May 30, 1974, p. 52] and now employs a flat frame stabilized by a metallic plate. This feature, says Tinet, reduces possible dust problems by increasing the gap between the laser and the disk.

Signals. The VDP includes a chroma signal with a 600-kilohertz swing centered on 3.3 megahertz, a luminance signal limited to 3 MHz and modulated over a swing from 7.1 to

#### Around the world

#### BPO to computerize mail-sorting gear

Like many postal services, the British Post Office is switching to more mechanization to sort out its logjam of letters. This year it will begin installing the first part of a second-generation automated letter-sorting system that it claims beats all others in reliability and low cost. Around midyear, the BPO also plans to award contracts to several suppliers for this phase of the network installation. Industry observers estimate that the second-step cost will equal the first part's \$6.8 million.

If all of the many parts are completed in the early 1980s as expected, the BPO will have laid out about \$76 million to industry for equipment in 63 second-generation centers around the country. These will join 17 first-generation facilities already installed. In the second-generation system, the BPO replaces the limited hardwired translators used for coding and sorting functions with a code-sort translator controlled by three Hewlett-Packard HP-2105A minicomputers having a MOS random-access memory of 8,192 17-bit words and 650-nanosecond cycle time. Five British suppliers will also win healthy contracts.

#### Cable loop cuts wiring needs for process control

A cable that handles signals on a cyclic timesharing basis greatly reduces the wiring requirements of microcomputer-based process-control system from Hokushin Electric Works. The 30-conductor cable can interconnect as many as 64 loops in any analog/digital mix, and changes can be made in the system simply by altering the software.

Availability of analog signals throughout the system makes it compatible with Hokushin's EK line of analog process-control instrumentation, which can be used for backup of critical loops. The system enables a factory already operating an analog system to expand it with digital controls.

Process control in the 900/TX system is handled by an LSI-11 microcomputer from Digital Equipment Corp. Use of the microcomputer-based system becomes economically feasible when control is needed for about 20 loops. The LSI-11, which Hokushin says provides greater throughput than competitive systems, normally controls 40 to 50 loops, depending on their individual demands. An operator's console includes another LSI-11 that controls the cathode-ray-tube display and other functions through an 8080A microprocessor that operates as a communications interface.

#### **Electronics international**

8.6 MHz, and two audio signals that are frequency-modulated. These signals are recorded on the disks as pits 0.6 micrometer wide and 0.15  $\mu$ m deep. The size and spacing of the pits along the spiral track represent the signal conveyed to the screen by a photo-scan readout array under the disk. The array output is amplified to obtain a composite signal.

Thomson has also changed its method of servo control. Although a servo-driven mirror still keeps the light spot centered on the tracks, a moving-coil system now keeps the objective lens focused. The system automatically makes all focusing corrections that may be necessary from one disk to another in much the same way that a movie projector does. Error signals are obtained, like the video signal, from the light energy diffracted by the micropits onto the readout array. One error signal controls the radial tracking servo, and another controls the objective lens.

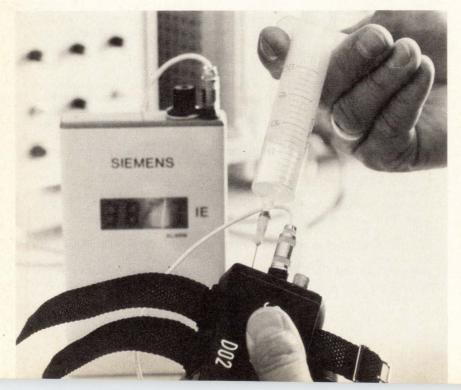
Thomson says many customers in industry will be attracted by its VDP's fast access time and easy replication of disks, which the company claims can be reproduced at a nominal fee compared to movies and Sony U-matic cassettes.

Still, the company is not abandoning the consumer market as an ultimate goal. "One of the reasons we are sticking to flexible disks," says Georges Broussaud, the Thomson engineer who spearheaded the movement into VDPs and is now studying their marketing potential, "is that they can be inserted in magazines and add a video supplement to publications that deal with sports, leisure, or current events. The cost of the software should not represent an obstacle to the profitability of such an operation some time in the future." 

#### West Germany

## Siemens electronic control to inject insulin continually into diabetics

For years, millions of diabetics have longed for some alternative to their daily injections of insulin. That dream comes a giant step nearer reality with an instrument developed by Siemens AG. The electronically controlled Micro-Dosage System can continually inject insulin into the



bloodstream through a catheter at an extremely minute rate—on the order of microliters per hour.

The result of a three-year development effort headed by Dr. Manfred Franetzki at the Siemens medical electronics facilities in Erlangen, the instrument has already been tried out on a dog and is scheduled for tests with diabetic patients in the near future, the company says. Participating in the project are Hoechst AG, a chemical and pharmaceuticals producer near Frankfurt, and a group of diabetes specialists at a Munich hospital.

Testing. Hoechst which has been conducting the animal tests, will continue them. The medical team at the Munich hospital is handling the basic research and will later test the system on humans. Before human trials, however, the government must approve the use of the highly concentrated insulin.

In its present form, the Micro-Dosage System consists of an electronic controller and the insulin dosage and storage device, DO2. The insulin dosage is selected through the book-size electronic controller, which controls the pump on the storage device according to the patient's needs. A liquid-crystal display shows the number of insulin units injected. The 120-gram DO-2, about the size and shape of a cigarette pack, is fitted with a miniaturized pump and powered by a mercury-oxide battery that lasts for at least two years.

**Implantation.** Future miniaturized storage devices, to be implanted, will contain a highly concentrated form of insulin to minimize the need for replenishment. With a concentration of, say, 1,000 insulin units per cubic centimeter and a diabetic's average daily need for 40 insulin units, a 10cc storage device would hold enough for about nine months. After implantation, the device would be replenished by a hypodermic needle.

To meet these requirements, Hoechst must provide a solution that will remain chemically stable for long periods at body temperatures and under conditions of prolonged contact with the storage device.  $\Box$ 

# IT'S SO GOOD, WE'LL GIVE YOU 45 DAYS TO DISAGREE.

### Money-back guarantee. We know

the 8030A is the best portable DMM you can buy.

But you need to find out for yourself. So here's the deal. Order an 8030A DMM. Then, use it for up to 45 days. If you're not totally satisfied, send it back and we'll give you a full refund. We're perfectly serious. The 8030A has got to do all of the things you want it to. It's got to perform the way you want it to. And if it doesn't, send it back.

And we'll refund your money. All of it.

How can we afford to take a chance like that? Well, take a look at everything the 8030A can do. And you won't want to let it go.

#### Check the payment plan you prefer:

- □ Bill my company against the attached purchase order.
- □ Cash payment. Check or money order enclosed. Same 45-day return privilege.
- □ Bill my BankAmericard No.

Bill my Master Charge No.	
(Master Charge users please	
indicate 4-digit number ap-	
pearing above your name.)	

Please indicate expiration date of card used.

٦	Please	send	me	com	lete	data
_	I ICase	senu	me	COULT	JIELE	uala

 $\Box$  Please have salesman call.

#### rors when measuring distorted waveforms; 10 M $\Omega$ input impedance to reduce loading errors, even on ac. A basic dc accuracy of 0.1% of reading ±1 digit. Excellent noise rejection for stable

readings and all specifica-

tions are guaranteed for one

year.

True rms ac. The 8030A is designed to give you

usable accuracy. You get true rms ac, which eliminates er-

Name	
Title	
Company/Institution	
Address	
City & State	Zip
Phone	

(Signature authorizing charge to credit card)

For even more convenience, let your nearby Fluke sales office handle the details. For location, dial tollfree 800-426-0361.





Protection. On the job, the 8030A has a predicted MTBF of 25,000 hours. The unit is designed to withstand overloads of 750V ac or 1100V dc, and transients as high as 6,000V. You can plug the ohms ranges into the ac line without damage. There's an easily replaceable protection fuse for the current ranges. And if you ever suspect the instrument has failed on any function, we've provided a self-test feature which will probably

prove you wrong.

#### **Resolution.**

The 8030A has a 2,000digit display. Resolution is 0.05% of range. With its 26 ranges it will measure from 0.1 mV to 1100V dc, 10 mV to 750V ac, 0.1 $\Omega$  to 2 M $\Omega$  and 0.1  $\mu$ A to 2A ac and dc. **Diode test.** This unique function is for measurement of semiconductor junctions in-circuit. In diode test mode, the excitation voltage is high enough to turn junctions on. In the ohms mode, it isn't—allowing measurement of resistors paralleled by junctions.



Accessories. The 8030A is compatible with Fluke's complete line of Universal DMM accessories which are designed with your convenience and safety in mind. (1) The brand new Universal Temperature Probe, Model 80T-150, measures temperature direct from  $-50^{\circ}$ C to  $+150^{\circ}$ C or from  $-58^{\circ}$ F to  $+302^{\circ}$ F with *any* DMM. (2) High ac currents found in motors, generators, and related applications up to 600A are accurately measured with the 80I-600 AC Clamp-on Current Transformer. (3) High frequency rf voltages can be measured with either the 81 RF (20 kHz to 250 MHz) or the 82 RF (20 kHz to 1 GHz) RF Probes. (4) For TV or other high voltage requirements, the 80K-40 Probe measures to 40 kV dc. (5) Most of these probes fit handily in the optional carrying case. (6) All 8030A DMMs include test leads at no charge.

Portability.

Carry the 8030A easily to the job. There's an extendable sunshade for outdoor work. The unit is available with either disposable or rechargeable battery packs. And the optional protective carrying case offers handsfree operation.

Circle 272 on reader service card

Please send me \_\_\_\_\_\_ 8030A(s) at \$250 each with disposable alkaline batteries and battery eliminator, and/or \_\_\_\_\_\_ 8030A-01(s) at \$275 each with recharge-able batteries and battery eliminator, and/or \_\_\_\_\_\_ 8030A-03(s) at \$235 each with disposable batteries, plus total cost of accessories checked below, state and local taxes and \$5.00 shipping and handling. Total amount of order \_\_\_\_\_\_.

Add the following accessories:

0		1
Temperature Probe 80T-150 $\Box$ °F $\Box$ °C\$1		
High Voltage Probe 80K-40\$	50	
RF Probe 81RF\$		
RF Probe 82RF\$		
Clamp-on AC Current Transformer 80I-600 \$	70	G
Carrying Case C88\$	20	



## It Takes More Than A Handful of Chips To Solve An Industrial Automation Problem

It takes a lot more. It takes I/O. It takes communications. It takes peripherals. It takes software. It takes service and support. And, most of all, it takes people who understand the needs of the industrial system builder. People who can translate those needs into costeffective solutions. That's what PCS is all about. And that's why we make more industrial microcomputers than anyone else. Find out how we can help you solve your industrial automation problem. Send for a free brochure that describes the PCS Hard Hat line of industrial microcomputer products and services.




**Process Computer Systems** 5467 Hill 23 Drive, Flint, Michigan 48507 313-767-8920 TWX 810-235-8667

capabilities. □ Please have a salesman call.	
Name	Title
Company	
Street	
City	State
Telephone	Zip
•••••••••••••••••••••••••••••••••••	Circle 57 on reader service ca

Please send me more information about □ PCS single-board microcomputers □ PCS packaged systems □ PCS customer support :

## Introducing three new mini's that think like mainframes.



Meet Varian's new V77 Family of highperformance minicomputers.

Three distinctive new models. All fast. Each powerful. A family trio most mainframes can relate to. For help with almost any scientific, industrial, or data communications application.

The V77 Family delivers all the speed and performance you expect from Varian. Plus the unexpected, too. In the form of total family compatibility and shared memory capabilities. Up *and* down the family tree. For complete open-ended flexibility. In capacity and price.

#### The world's first mainframe-on-a-board. Our new V77-200.

Quite frankly, the new V77-200 delivers more computing power than any other computeron-a-board you can buy. Handling up to 32K/16-bit words of 660ns MOS memory.

Big machine features include a fully microprogrammed architecture, an 8-register CPU, a 32-bit arithmetic capability, powerful set of 187 instructions, hardware multiply/divide, direct memory access, programmed I/O, real-time clock, and a teletype/CRT controller.

There's big machine performance, too. Example: multiplication functions handled in 4.9 microseconds – divide in just 8.

The new V77-200 means more cost-effective computing in many scientific, instrument control, or data communications environments.

#### The in-between that's a go-between. Our new V77-400.

If yours is a multiprocessing or distributed processing network application, our new V77-400 just might be "the tie that binds."

Because on top of all its standard big machine features, there's an incredibly flexible dual port memory. (With up to 256K/16-bit words of 660ns MOS memory in a single, standard chassis.)

The V77-400's dual port memory, working with its unique direct memory access system, functions as a bridge when linked to other V77 Family computers in closely coupled, shared memory multiprocessor arrangements.

An optional Writable Control Store is also available. Letting you expand the V77-400's instruction set to further improve the speed of both programming and program execution.

#### Top-of-the-line performance for almost any application. Our new V77-600.

Varian's new V77-600 sets new standards for all would-be high-performance mini's.

First, with a long list of standard big machine features. Second, with up to 1024K/16-bit words of 660ns MOS memory. And third, with a host of performance enhancing options. Including Writable Control Store, a floating point processor, and special scientific and commercial firmware.

For the ultimate in performance enhancement, an optional high-speed cache memory is also offered – cutting the V77-600's average execution time in half.

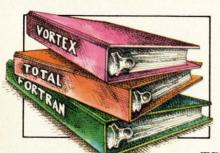
#### How our mini's speak fluent mainframe.

You won't waste any time or money training our new V77 Family how to communicate with your mainframe. Or developing your own control programs.

Because all V77 Family members utilize Varian's VORTEX (or VORTEX II) operating system – two of the world's best real-time systems.

Both systems permit concurrent job execution by allocating priorities. And help tailor other subsystems to fit scientific to commercial, real-time to batch, and stand-alone to data communications environments.

TOTAL, a highly efficient, network-type data base management system, is now available as a VORTEX II subsystem.



Usually found on only larger computers, TOTAL allows you to define and access your data base with powerful, high-level language processors like COBOL, FOR-

TRAN IV Level G, and RPG-II. Opening the door to large libraries of already developed applications programs.

#### The benefits of a well-structured family.

Our new V77 Family represents more than just a continuing commitment to total hardware and software compatibility. Because it's a commitment to solving basic price/performance needs on several different levels.

For those needing more computing power, there's a V77 that's an affordable, highperformance solution.

For those wanting less wasted overhead, there's a less expensive, high-performance alternative.

Plus an attractive new V77 discount plan designed to give even modest-volume OEM buyers a big break.

Finally, for those

with special multiprocessing or distributed data processing requirements, there's an entire V77 Family. Specifically engineered to work well

together — through shared memories, intercomputer I/O bus lines, and shared communications channels — as new cost-effective replacements for typical "patchwork" systems.

#### Varian. A commitment to innovation.

Varian Data Machines has played a significant role in the evolution of digital minicomputers for almost a decade now.

Consistently producing innovations not only meaningful to the industry, but to the end-user as well. A look at just the last five years tells the story...

In 1972, VDM developed the first minicomputer operating system with all the multi-task and file handling capabilities of a large computer.

A year later, VDM created the first microprogrammed minicomputer with a 64-bit Writable Control Store.

In 1975, two VDM firsts: a minicomputer

with a data base management system equivalent to those for large computers, and, the first 64K word semiconductor memory package on a single board.

> Today, it's the whole new V77 Family. Well-structured and ready. Breaking new ground in terms of Varian size, compatibility, and price/performance. Three new mini's that really do think like mainframes.

For additional V77 Family planning literature, contact any of the 38 Varian offices listed below, or Varian Data Machines, 2722 Michelson Drive, P.O. Box C-19504, Irvine, California 92713, (714) 833-2400. In Europe, contact Varian

Associates Ltd., Molesey Road, Walton-on-Thames, Surrey, England, Telephone 28971.



#### Mini's that think like mainframes.

U.S. OFFICES: Los Angeles (213) 598-4438, San Diego (714) 276-9462, San Francisco (408) 736-5630, San Fernando Valley (213) 990-6042, Seattle (206) 641-4500, Denver (303) 770-2151, Dallas (214) 231-5145, Houston (713) 781-0105, St. Louis (314) 739-6433, Chicago (312) 692-7184, Detroit (313) 645-9950, Cleveland (216) 238-6960, Dayton (513) 258-1458, Orlando (305) 299-1592, Atlanta (404) 252-0047, Washington, D.C. (301) 773-6770, Philadelphia (215) 643-2355, Englewood Cliffs (201) 569-2323, New York City (212) 826-1010, Rochester (716) 586-3273, Boston (617) 890-6072. INTERNATIONAL OFFICES: Brussels (02) 4662000, Darmstadt (06151) 7031, Munchen (089) 8126093, Bensberg (02204) 61066, Amsterdam (020) 15 94 10, Stockholm (08) 820030, Zug (042) 23 25 75, Surrey 093 22 28971, Toronto (416) 457-4130, Montreal (514) 332-2840, Vancouver (604) 736-5621, Ottowa (613) 224-6521, Calgary (403) 276-4456, Melbourne 560-7133, Sydney 43-0673, Sao Paulo (011) 240-3449, Singapore 379-239, Tokyo 403-7101, New Zealand 697-099, Taipei 5815158-9.



You can always rely on North-

east Electronics to bring you the most wanted innovations in telecommunications test equipment.

Take for example the three newest additions to the Northeast line. All have modern digital readouts for extra convenience plus lightweight portability that makes the big difference between "carrying" and "lugging."

The new units are designed for craftsmen...to help make their work easier, less complicated, more accurate. There are fewer panel controls to set and adjust, no interpolations to make. What's more, the new Northeast test sets and level tracer are priced to please and built to last.

TTS 44 Test Set measures level, noise, frequency and can be used in the field or office. Fully portable, it has big, bright digits that are easy to read, even from a distance. TTS 44 has two send/receive channels with a single switch control. Dial-thru and hold functions , are provided on both channels to make loop-around testing

NORTHER/T ELECTRONIC/

120

RECEIVE

BRIDGE

easier. The unit operates up to seven hours on rechargeable gel cell batteries and also from 115 or 230 Vac, meets Bell 41009...and it's ruggedly built for years of trouble-free operation. Price: \$1750.

TTS 1260 Pulse Signaling Test Set measures speed and percent break and is designed to send and receive pulse signaling on a loop or E & M basis. It has a minimum number of controls and many functions are microprocessor programmed to greatly simplify operation. A highly accu-

MODEL 8100 LEVEL TRA

## All digital. All tough.

1 2 3

SEND

DRITHEA/T

rate instrument (±0.1 pps, ±0.5% on percent break), TTS 1260 has a convenient digital readout and is built to withstand rugged use. It's the instrument you need for extreme accuracy, low price plus the unbeatable combination of Northeast craftsmanship and reliability. Operates on 48V central office battery. "A" relay included. Price: \$1950.

Northeast 8100 Level Tracer has digital trace storage so that traces won't fade and can be held on the screen as long as needed. Unit displays level, impedance and return loss characteristics versus frequency. For added versatility, it also measures echo return loss, frequency and noise. Rechargeable gel cell batteries provide up to ten hours continuous service. The super rugged case is color-fast, weather-resistant and waterproof so the compact,

TTS-44

100

portable 8100 can be used indoors or out (in any weather) and even in manholes without any problems. Price: \$2700.


Want more information? Call (603) 224-6511 or write to Northeast Electronics, Airport Road, Concord, New Hampshire 03301. TELEX 94-3453. TWX 710-361-1886.

RECEIVE



Circle 61 on reader service card

## All portable. All new.



# GA counts in microcomputing.

There's not a machine that can touch GA's 220. Not from DEC, Data General, or anywhere else.

- 1. The only μC with COBOL, FORTRAN and in-depth software support.
- 2. The only µC with a full file management system.
- **3. The only μC to offer OEMs a wide choice of operating systems:** like FSOS, DBOS, RTX, RTOS.
- **4. The broadest** μ**C instruction repertoire:** speeds program development, conserves memory, accelerates execution.

**5. The only μC that can handle big disks:** I/O rate is 2.0 mB/ second.

## GENERAL AUTOMATION

A big break for OEMs: family compatibility, throughout General Automation's extensive micro/mini line, gives GA-16/220 instant access to multiple batch and real-time operating systems, and to software off-the-shelf.

- 6. The fastest  $\mu$ C: LDR/STR (indexed) 2.6  $\mu$ s.
- **7. The only** μ**C with parity built-in:** hardware test, verification, fault isolation, plus write protect.
- 8. The only µC with a back-up power supply built-in: protects semiconductor memory from power failures.
- 9. The only µC with boardlevel operator controls, switches and displays: in a microconsole.

## 10. The only $\mu$ C with over 100 field-proven I/O controllers.

A-16/220 μC
e requirements.
Ext
erhead and h, 1055 South 2803. Or call F



## If your products produce raw data but your customers want results, here's a ready-made answer: HP computing controllers.

HP computing controllers can make your instruments "smart," fast. Economically. And without hassle.



First, they're easy to interface. You simply connect your product to the appropriate HP interface card and plug into the computing controller. We know of users who have been up and running in less than a week. And you can choose from four commonly used interfaces—BCD, bit-parallel, RS-232C or HP-IB (HP's implementation of IEEE Standard 488-1975). You can reduce development costs. Easy programming and easy interfacing save many costly hours in developing a ready-to-market product. And the costs are all up-front with HP computing controllers—visible before you make a commitment.



You can extend product life cycles. A mature product can receive a shot-in-the-arm when enhanced with automatic data acquisition and analysis capability. The cost could well be less than \$4000, depending on the specific computing and control requirement.

Ease of interfacing lets you consider retrofitting at custom-

er locations, if you desire. And worldwide HP service stands ready to back you up if needed.



You can increase customer satisfaction. The addition of data acquisition and analysis, inexpensively through HP computing controllers, adds visible value to your product—at a competitive price. Value, plus your customers' demonstrated respect for HP products, adds up to customer satisfaction.

We think these are powerful reasons why you should write for our brochure without delay.

From computers-on-a-board to general-purpose systems, HP can meet your interfacing needs.



P.O. Box 301, Loveland, Colorado 80537

For assistance call: Washington (301) 948-6370, Chicago (312) 255-9800, Atlanta (404) 955-1500, Los Angeles (213) 877-1282

## a great new way to "pick **CHERRYS**

GHD

switches & keyboa

4 5 H 3 m 0

#### this new 72-page **Cherry Products Handbook is actually** five catalogs in one.

Packed in a unique new "tell-all" format is everything you could possibly want to know about Cherry's: 1. Unique Snap Switch Selector-Locator that lets you choose—in seconds!—the right switch for any application. 2. Thumbwheel and Leverwheel Switches in nine basic series available in hundreds of variations and specials. 3. Keyboards . . . Keyboard Switches ... and unique new Matrix Keyboards. 4. Matrix Selector Switches for rapid circuit selection and programming. 5. Gold "Crosspoint" Contact Switches for low energy circuits.

and it's yours for the asking: Just TWX 910-235-1572.



or PHONE 312-689-7702 and ask for Frank

CHERRY ELECTRICAL PRODUCTS CORP. 3600 Sunset Ave., Waukegan, III. 60085



Cherry affiliates worldwide • Hirose Cherry Precision Co., Ltd., Tokyo • G. W. Engineering Pty. Ltd., Sydney Cherry Electrical Products (U.K.) Ltd., St. Albans, Herts • Cherry Mikroschalter GmbH, Bayreuth, Germany Circle 66 on reader service card

R

Analysis of technology and business developments

## Watch surge generates LCD shortage

But industry can't agree on long-term outlook for displays; estimates of 1977 sales range from 12 million to 21 million units

#### by Larry Waller, Los Angeles, bureau manager

In digital-watch displays, American taste is swinging toward liquid crystals and away from light-emitting diodes, particularly in the higherpriced models. This change raises even more questions for an industry that is sure of only one thing: it is growing. In fact, the only agreement among display suppliers is that LCDs are in very short supply [Electronics, Dec. 9, 1976, p. 25]. But informed industry insiders question the seriousness of this shortage, and they disagree about when it will end, how many LCD units will be produced. and who will build them.

Although definitive breakdowns on 1976 LCD production and sales are not available, many observers put the worldwide figure at 6 million to 8 million and 3 million to 4 million for the U.S. Of these, nearly 40% were captive production.

It is difficult to pin down the confusing 1977 LCD outlook. The leading U.S. manufacturer, Beckman Instruments' Helipot division, believes supplies will stay tight throughout the year, with each company pushing itself to the limit. Beckman places 1977 LCD production at 12-million-plus units. But this rate will not be reached until much later in the year. "Right now, industry can't supply more than a half million per month," observes Philip Strauss, marketing manager for the division.

Another independent, American Microsystems Inc., looks for the worldwide 1977 LCD market to top 21 million. But John Dunn, manager of LCD marketing, says that in the short run, "there is no way we can meet the expected doubling or tripling of demand without adding



**Reflected glory.** Combination watch and stopwatch is from Hughes's module line.

capacity, and that takes time." The company is expanding its facilities.

Other firms, however, expect production to catch up much faster. Motorola Inc., which intends "to be a significant supplier to that marketplace," thinks the supply-demand gap will narrow rapidly. Martin Cooper, vice president and director of systems operations at Motorola's Communications group, estimates that, although "there may be temporary shortages, there will not be a shortage over the long haul-the whole year." He predicts that 15 million LCD watches will be sold in 1977, with LCD displays in the pipeline reaching 19 million.

At Optel Corp., Princeton, N.J., president Gerald Heller says that strong Christmas sales of LCD watches could cause a bigger immediate shortfall in supply. "The demand-to-supply ratio could be as much as 2:1," he says, adding that this shortage should be brief.

This leaves domestic U.S. LCD manufacturers straining for maximum output. Beckman, for example, is triple-shifting seven days a week in an expanded facility, and it is still not meeting demand. What's more, Tom Saldi, president of Solid State Scientific Inc.'s subsidiary, Integrated Display Systems Inc., says his Montgomeryville, Pa., plant is deluged with orders. The firm, which had to double its LCD capacity in 1976, will quadruple it this year.

The burning question now for module makers is where to find displays. Increasingly, reports are circulating that captive Japanese manufacturers, heretofore supporting only their own needs, are pursuing outside sales.

On this subject too, opinions differ. On one side, Thomas Hyltin, president of Micro Display Systems of Dallas, believes that Japanese production will help meet the shortfall in 1977. Yet William K. Weakland, general manager of Hughes Aircraft Co.'s Solid-State Products division, Newport Beach, Calif., does not expect the Japanese incursion to make any difference this year.

Optel's Heller, however, is sure that, as the shortage becomes more pronounced, "you can expect the Japanese and other offshore sources to make some encroachment on the U.S. market." Cooper of Motorola agrees, noting, "the Japanese represent a threat. They've clearly telegraphed that fact." Their pricing trend is ominous, he says, because it is based, not on today's costs, but on projected future costs.

One observer, in fact, says all these factors are converging to prevent a serious shortage. Murray Siegal, director of low-power circuits at Intersil Inc., Cupertino, Calif., which is out of the watch businessbut still supplies circuits, says 10 to

### Licon<sup>®</sup> non-lighted PB switches offer you the greatest possible value with goodas-gold quality and reliability at terrific prices!

#### Know something?

Our Licon lighted PB's have been glowing so brightly that they've cast our *non*-lighted PB's into undeserved shadow.

And therein lies an opportunity you may have been missing. Because, quite frankly, Licon non-lighted PB's are a terrific deal in every way!

You'll find that there's one for just about every .25 to 10 Amp switching application you can dream up. Plenty of sizes to choose from, even down to our Series 78, which is possibly the smallest non-lighted PB made. Variety of key tops, lens cap colors and bezel mountings. Momentary and alternate types of action. Choice of terminal configurations in single or double pole. U.L. listed and C.S.A. approved. Most non-lighted PB models feature Licon's exclusive, ultra-reliable Butterfly<sup>®</sup> switching mechanism.

Best of all, though, is the pleasant surprise you get when you check Licon pricing on 1,000piece and larger orders. Look into it. You'll be pleased.

Contact your local Licon distributor or call or write for our Switch Catalog: Licon, 6615 West Irving Park Road, Chicago, Illinois 60634. Phone (312) 282-4040. TWX 910-221-0275.

Circle 87 to Have Salesman Call



Circle 68 For Full Details

## Golden Opportunity Pushbutton Switches!

#### Probing the news

15 smaller firms "will come out of the woodwork to fill the gap. In fact, it's already occurring. The Japanese, especially, are already making themselves felt."

What all the uncertainty boils down to for digital-watch builders is a bad headache in trying to plan production for the year. Not only does the present tight LCD supply cause delay of critical marketing decisions, but there's the looming question of quality.

Already burned by shoddy LEDdisplay watches that scared off many customers, industry executives are wary of the same prospect in LCDs. Douglas Bosomworth, director of watch marketing at National Semiconductor, Corp., Santa Clara, Calif., fears, "if too many lowquality LCDs make it into watches because of competitive pressures, it will kill the market—again."

For this reason and because of the economic benefits, National has decided to produce its LCD displays inhouse. "We're still in the early stages of planning," says Scott Brown, director of marketing for the Consumer Products division. "But we expect to have things up and running by mid-1977." Industry reports hold that other semiconductor firms in the watch business will follow suit.

The bottom-line puzzle, of course, is how many digital watches will sell worldwide in 1977 and what percentage of these in the U.S. will be LCDs. Here, projections start at 25 million total modules and peak at the 30million-plus level. Beckman continues to believe that half the 25 million will have LCDs, while Hughes's Weakland holds to a one-third LCD content in a 30-million-unit market. He says the \$2.50 to \$3 LCD-module price, expected to remain at that level throughout the year, will keep it out of the growing mass market for watches less than \$20.

While the ballooning 1977 production number for LCDs are taken as fact by many, Micro Display's Hyltin, who has been building these displays longer than most, advises skepticism. "It's an immature technology, with a big difference between talking and actually doing it," he warns. If all the LCD producers worldwide actually do what they say, "the world will be knee-deep in them," he says.

In looking at the year, AMI'S Dunn judges that the bright future for LCD watches results from U.S. buyers getting into line with the worldwide trend. "In Asia, consumers prefer LCD watches four to one over LEDs, and in Europe the ratio is five to one." He expects the previous 3-to-1 edge enjoyed by LEDs in the U.S. to become a 50-50 split by the third quarter of this year.

#### One solution: do it yourself

How does a major digital watch maker cope with burgeoning demand for liquid-crystal-display models when the displays themselves are in such short supply? One maker, Hughes Aircraft Co.'s Solid State Products division, in Newport Beach, Calif., is expanding its own production of LCDS.

General manager William M. Weakland says Hughes will build 1 million LCD watch modules in 1977, up from only 100,000 light-emitting-diode/LCD combinations in 1976. Display manufacturing already is in full swing at Newport Beach, Calif., headquarters, with another facility set to go on line in Taiwan by midyear.

While Weakland recognizes that "there is no question the permanent display will win out," he thinks the questions of cost and capacity will delay LCDs from equaling LEDs in units sold for three to four years. The big industry growth until then is still in below-\$20 LEDs, where Hughes refuses to compete.

For 1977, Hughes is "changing and upgrading our product mix," around the "already sold-out" LCD line. Weakland has high hopes for an LCD chronograph and a LCD watch/calculator combination, both introduced in 1976. Total production should stay at the 2.5 million 1976 level, divided 60-40 in favor of LEDS. "To survive in this business," Weakland says, "you need a new, unique product every year, and the calculator is ours."

## Economy Mini-Computer Data Acquisition Systems

The ADAC Economy Series of software and mechanically compatible minicomputer data acquisition systems are for use with the DEC PDP-11, PDP-8E, F, M, A, and Data General computers.

\* The basic system features include a 12 bit A/D converter, high speed sample and hold, 16 channels of mux, DC/DC power converter, bus interfacing, cable and complete documentation. A/D system throughput rate is 35 KHz.

Capability of expansion to 64 mux inputs, D/As, S & H, programmable gain amplifier with auto zero circuit, and DMA are optionally available.

Send for full technical data on the Economy Series and other ADAC minicomputer/microcomputer data acquisition and control systems and modules.

ADAC Corporation, 15 Cummings Park, Woburn, MA 01801 Tel.: 617/935-6668

#### **GSA** Contract Group 66



### FAIRCHILD JUST CANNED A WHOLE FAMILY OF 5-AMP REGULATORS.

Introducing the very first family of 5-amp PowerVoltage Regulators in TO-3 cans.

These new Fairchild hybrids include three fixed voltage devices at 5, 12 and 15 volts and one adjustable regulator with output selection from 5 to 20 volts. All pin-for-pin compatible with the industry standard 7800 Series monolithic Voltage Regulators in TO-3 packages. But with more power and better performance.

#### IT TAKES LESS TO DO MORE.

Our new 5-amp regulators save you a considerable amount of time. You won't have to fool around with extra components, trying to make 1-amp and 3-amp regulators add up to 5. And you'll be able to short-cut your approach to short-circuit current limiting and thermal shut-down requirements.



In brief, you'll have better specs than previous highcurrent regulators gave you (50-watt power dissipation, low drop-out voltage, etc.) with none of the design disadvantages.

#### COME AND GET THEM.

Your very favorite Fairchild distributor can fill your palm with 5-amp regulators whenever you're ready.

Device	Volts	Price (100 Quantity		
µА78Н05КС	5	\$7.00 ea.		
μA78H12KC	12	\$7.00 ea.		
μA78H15KC	15	\$7.00 ea.		
µA78HGKC	5-20	\$7.50 ea.		

At these prices, how can you not be ready? If you have lower current

requirements, don't forget Fairchild's  $\mu$ A7800 and  $\mu$ A7900 1-amp Series. Our  $\mu$ A78M00 and  $\mu$ A79M00 0.5-amp Series. And our  $\mu$ A78L00 100 mA Series. For more information, write or call your Fairchild sales

office, distributor or representative today. Use the direct line at the bottom of this ad to call our Hybrid Products people. Fairchild Camera & Instrument Corp., 464 Ellis Street, Mountain View, CA 94042. Tel: (415) 962-3641. TWX: 910-379-6435.



(415) 962-3641

Electronics / January 6, 1977

Solid state

## **ISSCC program promises to dazzle**

Devices to be described at Philadelphia meeting next month range from one-chip computer to 100-picosecond bipolar logic

#### by Laurence Altman, Solid State Editor

Nowhere will you see a more glittering display of new circuit technology than at this year's International Solid State Circuit Conference. Organizers of the Philadelphia conference, scheduled for Feb. 16 to 18, have once again skimmed the best of the semiconductor industry and come up with a conference that dazzles the imagination.

To take a quick look at six digital devices to be described, there will be:

■ Intel's 8748 field-erasable-memory computer chip—an 8-bit, 5-volt controller/processor with an on-chip erasable programable ROM—that should blow open the byte-oriented low- and middle-priced micreprocessor market.

Mostek's new 16,384-bit dynamic RAM that has blinding speed as well as low power, thanks to an elegant two-level polysilicon construction process and a unique dynamic sense amplifier.

• Fairchild Semiconductor's sirglechip central processing unit, which can perform Nova minicompiter instructions word for word (a it were). How is this one-chip Nova made? With injection logic, of course.

• A first look at Hewlett-Packad's heretofore secret sapphire LSI tehnology that the Palo Alto firm 'ill be using for its next generation of minicomputer CPUS.


• The first good look at wat everyone wants—a technology or making 5-v ultraviolet-erasable pgramable ROMS. American Micsystems Inc. does it with v-MOS, Irl Corp. does it with n-MOS, but eit<sup>r</sup> way it adds up to 8- and 16-kilc<sup>t</sup> user-erasable programable RC<sup>S</sup> that turn out to be very dense and very fast.

• Finally, a real mind bender: Nippon Electric's 100-picosecond bipolar LSI logic—that is 0.1 nanosecond or 100 times faster than standard transistor-transistor logic. Nippon has built it into a 180-gate 8-bit arithmetic/logic unit that fits in a 1.6-mm<sup>2</sup> area, which is just a small portion of a full-sized chip.

And there's more. In the analog area, consider a charge-coupled analog-to-digital converter from General Electric; complementary-MOS converters; a 12-bit one-chip digital-toanalog converter from Precision Monolithics that is accurate, fast, and stable; the chip that National Semiconductor is building for Kodak's new instant cameras; and a slew of telecommunications circuits that combine analog with digital large-scale integration to implement large, low-cost telecommunications functions.

What makes the meeting doubly impressive is that these developments are not laboratory projects years away from seeing a user. Rather, they are the advanced stateof-the-art circuit designs that use reproducible manufacturing techniques and are heading for production today. In other words, they're real.

The erasable chip. Intel Corp. of Santa Clara, Calif., pulled a fast one on the rest of the industry by including an UV-erasable program-



**Big and fast.** This Mostek 16,384-bit RAM is fast and dissipates low power because of a tight WO-level polysilicon cell design and sense amps that use power only when sensing.

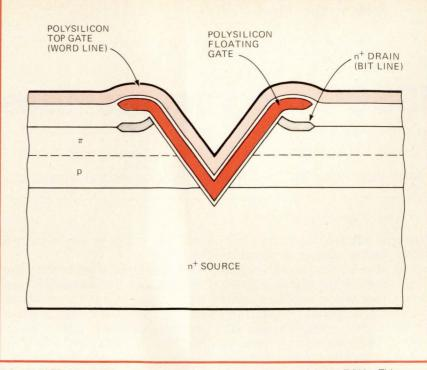
#### Probing the news

able read-only memory on its 8748 microcomputer chip. Designers David Stamm and David Budde will talk about it at the conference. By putting a 2708-like 8,192-bit EPROM on the single 5-v computer chip, which is part of a new MSC-48 minimum-chip microcomputer family, they have made sure that other suppliers will not be able to touch the product line for some time, since apparently Intel alone has the production techniques.

More. But the EPROM is only part of the story, as the paper will disclose. The chip combines a multiplexed-bus scheme with a very powerful 8-bit arithmetic/logic unit and a 64-by-9-bit random-accessmemory array that can execute a very respectable set of program instructions including interrupts. Those capabilities put the one-chip controller/processor just below many multichip microprocessor families. It can stand alone as a low-cost controller, or it can be combined with other MSC-48 chips or 8080 peripheral chips to implement medium-performance data-processing jobs.

As for Mostek Corp.'s fast 16-k random-access memory, there are, of course, two 16-k RAMs already in production: Intel's two-level 2116 chip, which was disclosed at last year's ISSCC [*Electronics*, Feb. 19, 1976, p. 105], and Texas Instruments' single-level 4070 chip [*Electronics*, May 13, 1976, p. 81]. What makes the 4116 design from the Carrollton, Texas, firm so important is its speed-power specification: 150-ns access time at 462-milliwatt active and 20-mw standby power dissipation.

Mostek designers P.R. Schroeder and Robert Proebsting use a twolevel polysilicon cell design to obtain the cell size—smaller than the 1 square mil that is the maximum needed for the high-density 16-k memory array. They also designed a unique dynamic sense amplifier, 64 on the chip, that reduces its power consumption by 20%. (Unlike static types, dynamic devices consume power only when they are on, which is a fraction of the time the chip is



**V** for **V-MOS**. New MOS techniques are now being applied to erasable ROMs. This crosssection shows how AMI is applying its V-MOS process to a UV-erasable ROM cell.

operating). Like other 16-k RAMS, the part will be supplied in the 16pin multiplexed package that Mostek pioneered in 1973 for its 4,096bit devices.

Fairchild Semiconductor's 9400 16-bit Nova-compatible minicomputer processor chip does on its own what Nova designers need 100 or so Schottky TTL packages to do. Thanks for that achievement goes to Fairchild's injection-logic technology, which the Mountain Vew. Calif., firm calls 13L circuit design. The process produces devices with low power (160 microwatts per gate), high speed (4 ns per gite), and extremely high packing density. The chip fits into a new slim 24pin package that occupies only two thirds the pc-board area of stanlard packages.

Elegant. According to Fairhild designer Chuck Erickson, the chip contains some elegantly designed computer logic blocks. It is Oganized in two major segments: Of for manipulating data, the othe for manipulating program instrucons. The data path includes four 5-bit accumulators as well as four 5-bit special registers and an ALU The microcontrolled program unit; organized around a programeogic array with 19 inputs, 24 outputs, and 72 product terms.

As for 5-V EPROMS, there are several approaches, such as straight n-channel depletion loads, or buriedsource or stacked-gate structures, which can be built with V-etch MOS processing. These and others will be discussed at a session on alterable ROMS.

Fred Jenne of American Microsystems Inc., for example, will discuss a V-MOS technique that his group has applied to an avalanche process. The method not only achieves the desired 5-V operation, but results in an EPROM cell only 0.3 mil square or about one third the size of 2708-types built with the n-MOS floating-gate process.

Jenne will also offer an advanced look at the way AMI is applying the v-MOS process to RAMS, with equally impressive speed, power and packing density. The cell is about half as big as today's split-gate 16-k cells (less than 0.5 mil<sup>2</sup>), about twice as fast, and no more power-consuming. The ratio of cell capacitance to bus line capacitance is three times better than in split-gate designs, which means higher cell output signals, easier sense-amp detection, and faster, more reliable operation.



Series X-20 Actual Size



... panel mounting is made very easy with these new piezo crystal audio indicators. They fit a 1.125" (28.6mm) diameter opening in panels as much as 0.125" (3.2mm) thick. Behind panel depth only .500" (12.7mm)! Can be used for computer terminals ... or remote control warning, fault detection and alarm devices ... or to replace other, larger alarms. Continuous tone 35mm diameter sounding element really gets attention. Rated to 85 dbA at 3.3 kHz; 6 to 16 vdc; current drain just 10 mA. Terminals accept 0.187" (4.76mm) disconnects, screws or solder. Ask for free catalog and a demonstration.

in Component Sales

OHIO, CLEVELAND

CMP Distributor Co.

COLUMBUS Hughes Peters, Inc.

TEXAS, DALLAS

K. A. Electronic Sale

#### Where to buy an audio indicator for every need:



3680 Wyse Road, Dayton, Ohio 45414 Tel. (513) 890-1918, TWX 810-450-2523 Distributorships and sales territories available. CALIFORNIA, COSTA MESA NEW YORK, ROCHESTER COLORADO, DENVER Waco Electro nics Inc MASSACHUSETTS, SHARON OHIO, CINCINNATI

MICHIGAN, FARMINGTON CMP Distrib utor Co MISSOURI, ST. LOUIS Olive Industrial Elec.

Circle 73 on reader service card

UTAH, SALT LAKE Newark Electronics WASHINGTON, SEATTLE Frank Jackson & Associates WISCONSIN, MILWAUKEE Taylor Electric Co.

B. C., VANCOUVER Deskin Sales Corp. ONTARIO, TORONTO Deskin Sales Corp ONTARIO, WILLOWDALE ic In Electro So QUEBEC, MONTREAL eskin Sales Corp

## **Price & Performance** that can't be matched!

DigiTec's full-function Universal Counter/Timers and Frequency Counters supply extended frequency ranges at a ratio of price to performance that can't be matched.

Outstanding features include dual input channels with independent controls, high input sensitivity, oven controlled crystal, and full 9 digit LED display with autoranging.



918 Woodley Road, Dayton, Ohio 45403 (513) 254-6251, TWX (810) 459-1728



50 MHz Universal Counter 8510A \$725
150 MHz Frequency Counter 8720A 625
150 MHz Universal Counter 8520A 850
500 MHz Universal Counter 8530A 995
600 MHz Frequency Counter 8730A 795
1 GHz Frequency Counter 8740A 995
1 GHz Universal Counter 8540A 1295

DigiTec: precision measurements to count on.

These instruments available under GSA contract GS-00S-27741.

## Some straightforward reasons why you should talk to us about off-shore assembly.

## Reason #1. Quality & reliability.

Everyone says they offer them . . . many have a tough time delivering them. Over the past four years our yields have been consistently the highest in the industry. Normally, we deliver quality that exceeds what you're getting from your own operations.

### Reason #2. Faster turnaround.

No one is going to be able to respond as quickly as your own crew out back. But we can come close. We can offer you 14-day delivery on any major order. If you have a special problem requiring even quicker response, we can usually give it to you.

### Reason #3. Lower total cost.

As a United States-headquartered company, with a Manila-based manufacturing facility, we understand the art of doing business in both countries. We know how to avoid the hidden costs often associated with off-shore assembly and packaging. In other words, we know how to keep your total cost to an absolute minimum.

### Reason #4. Production control and lot traceability.

It's almost unheard of that any off-shore assembler can give you equal, and in many cases better, production control and lot traceability. But we do, and on each and every order. Through our San Mateo, California-based headquarters, you have an easy-to-reach source for up-to-the-minute information on your work in progress.

### Reason #5. All the things that make the others possible.

It takes an extraordinary staff and an exceptional facility to turn these reasons into fact. We have both. In just four years we have become one of the largest and most trusted contract assemblers in the world. Our customer list includes many of the world's leading electronics manufacturers. And it's still growing.

## Let's talk.

We would like to match our capability with your needs. Whether it be assembly of hybrid circuits, watch modules, memory and microprocessor modules, plastic packages, ceramic packages, small electronic subsystems, transistors, metal cans, or whatever. For more information, please write or call: Interlek/Dynetics, P.O. Box 332, 400 El Camino Real, San Mateo, California 94401, (415) 348-8222. TLX: 34382 INTLK.





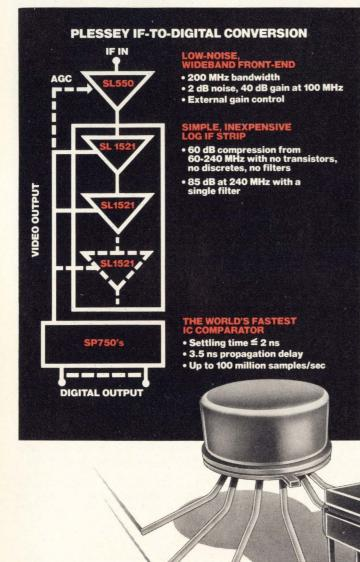
© Copyright 1977, Interlek, Inc.

Electronics / January 6, 1977

# I.F. A-to-D, P.D.Q.

We may have just come up with the triple play of the century, an instant IC IF-tovideo-to-digital system.

And we've done it with proven, plug-in Plessey products. The Plessey SL550 is a low-noise, high-gain AGC-able front-end amplifier



that's not only unique, but superb. The SL1521 is the simplest, easiest-to-use and least expensive wideband amp you can buy for your log IF strips.

And the SP750 is the world's fastest IC comparator, with a bonus batch of features that reduce your hardware count and increase your reliability.

They all plug together as if they were made for each other and they're available now, so send for all



the details. We'll get back to you, P.D.Q.

PLESSEY SEMICONDUC 1674 McGaw Avenue, Irvine, CA 92714 Tel: (714) 540-9945. TWX: 910-595-1930 Represented world-wide.

## State-of-the-art brought down to earth

Limiting wideband amplifiers 🗆 TV, radio & telephone communications circuits 🗆 High-speed dividers

## Look For The ERA Mark



## THE ERA LOGO HAS BECOME MORE THAN Identification For An Association. It's The Symbol Of An Industry.

In an industry of superlatives. In an industry of change. Manufacturers' representatives have provided the stability necessary for true growth.

With each new surge of technology. With each new product innovation, the manufacturer's representative has translated the needs of his customers to the capabilities and the disciplines of his manufacturer.

#### MANUFACTURERS' REPRESENTATIVES HAVE COME OF AGE IN THE ELECTRONICS INDUSTRY.

Today the manufacturer's representative is an entity, a company with long range goals and objectives. He works his territory to develop every potential prospect into a profitable customer for his principals. He's not in it for the "fast buck" or a promotion to the home office. His objective is to develop his territory into the best marketplace possible.

#### MARKET YOUR PRODUCTS THROUGH MANUFACTURERS' REPRESENTATIVES.

They are cost/effective. You not only can expect greater market coverage, but also better customer penetration. And that's a tough combination to beat!

#### THE MARK OF A PROFESSIONAL

Look for the ERA logo when talking with representatives. It indicates the mark of a professional. He belongs to ERA to learn, and for the opportunity to interface with other representatives like himself. It shows he cares. It also shows that he is part of a marketing force responsible for selling over seven billion dollars worth of electronic products.

For a complete package of material about why you should be using manufacturers' representatives write or call their association.

More than an association - a philosophy



Electronic Representatives Association 233 E. Erie, Suite 1003 Chicago, Illinois 60611 312/649-1333

#### Companies

## Unitrode diversifies via acquisition

Purchase of 20% of Synertek broadens vista for firm long thought of as semiconductor maker for the military


#### by Lawrence Curran, Boston bureau manager

"Dollar sales of integrated circuits in 1975 exceeded those of discrete semiconductors for the first time." With that remark, included in a recent report to shareholders, George M. Berman, president of Unitrode Corp. in Watertown, Mass., crystalizes the thinking behind his company's purchase of some 20% of Synertek Inc. stock.

This diversification through the \$10 million Santa Clara, Calif., MOS LSI house is the most dramatic indication that Unitrode is expanding beyond the market with which the company has been traditionally associated—specialized semiconductors designed for high-performance defense and aerospace applications. Actually, Unitrode makes power semiconductors, including rectifiers, zeners, diodes, thyristors, transistors, rectifier assemblies, and hybrids.

The scholarly, pipe-puffing Berman bridles a bit at the suggestion that the 17-year-old company he heads has been mainly identified with the military market. Pointing to a list of products that use Unitrode components today in applications the company did not serve three to five years ago, Berman says that Unitrode is no newcomer to a business that is highly price-competitive. The list includes keyboard terminals, television sets, electronic organs, smoke detectors, telephone-switching systems, voting machines, and citizens' band radios.

Uses. The range of end uses could deflate the contention of one competitor that Unitrode "hasn't been in the mainstream of the semiconductor industry from a price standpoint," Berman says. He quickly singles out the 1971 acquisition of



**Expansion.** Unitrode president Berman is leading his Watertown, Mass., company into new price-competitive markets through acquisition and diversification.

what is now Unitrode Computer Products Corp., Methuen, Mass., as strong evidence that the company knows how to make what he calls popularly priced products. "We've been doing a whale of a job in switching diodes, core-driver diodes, and plastic rectifiers."

Unitrode also owns Powercube Corp., the Waltham, Mass., manufacturer of switching power supplies that Berman says is running at a \$3 million sales rate now. He is projecting growth to greater than \$10 million in three to four years.

Back at Watertown, Berman cites the fact that the flagship plant has been supplying major computer manufacturers with plastic-packaged rectifiers, silicon-controlled rectifiers, and a transistor type or two since 1962. On Wall Street, though, Unitrode is perceived by one analyst as a company "that historically found a specialized niche in semiconductors and hasn't been battling the giants." That is the view of Sal Accardo, vice president of Drexel, Burnham, Lambert. He adds that Unitrode's profitmargin history has been higher than the semiconductor industry norm "because of its specialty approach to life. But it's a new ball game with Synertek because they're subject to the same vagaries as other IC makers."

**Bullish.** The Synertek deal, though, makes Boston analyst Oakes Spalding bullish about Unitrode. Spalding, vice president of Adams, Harkness, and Hill, characterizes Synertek as "a very hot little company that was profitable during the recession and is very profitable now." He expects Unitrode to finish its current fiscal year with sales of about \$31 million, up from \$27.7 million in fiscal 1976, with earnings of 90 cents per share compared with 70 cents last year.

Berman is charting a compound annual growth rate of 20%, which would get Unitrode to \$55 million in three to four years. He will continue to look for acquisition opportunities in the faster-growing parts of the semiconductor business.

But the company is not abandoning its historic base in the military market, and it would not be averse to acquiring a company in the less glamorous discrete business. And a new line of power switching transistors coming out soon will put Unitrode in competition with the likes of Motorola and RCA, which doesn't dismay Berman. The custom ROM pattern you order today will be ready in three weeks. That's MOSTEK's turn-around from receipt of your code to the delivery of 25 prototypes.

A simple new concept called "contact programming" is the key. Mostek wafers are processed up to the point that the contact mask—your custom pattern—is applied, and then stored. At this point only a few processing steps remain to complete the circuit.

Then, when your order is received, the contact mask is generated and applied to the wafers. So your desired pattern is finished quickly and shipped to you in less than half the time required for conventional gate mask programming.

#### 350 ns. That's fast access, too.

Mostek's newest 16K ROM, the 34000, features a maximum 350 ns access time and a maximum 330 mW power dissipation. Organized as a 2048 word by 8-bit device, the 34000 offers a wide  $\pm 10\%$  tolerance on the single +5 volt

power supply and has complete TTL compatibility at all inputs and outputs. The outputs can drive 2 TTL loads and 100 pF.

Highly advanced circuit design techniques are the key to the 34000's high performance. An example is the on-board substrate bias generator that converts the single +5 volt power supply to a negative voltage that remains inside the chip. This compensates for changes in operating temperature and power supply voltage. The result is reliable, predictable operation, even in extended temperatures.

#### Other Mostek ROMs with 3 week turnaround:

and the second	
MK 2800016K ROM	
MK 30000 8K ROM MK 31000 16K ROM MK 34000 16K ROM	
IVIN 34000 TON HUIVI	

Organization 2048x8 or 4096x4 1024x8 2048x8 2048x8

# Mostek's new 16K ROM has the fastest access time

A <sub>7</sub>	1 [•	24 V <sub>cc</sub>
A 6	2 [	23 A8
A <sub>5</sub>	3 [	22 A 9
A <sub>4</sub>	4	21 CS/CS NC*
A <sub>3</sub>	5 0	20 CE
A 2	6 🗌 мк	19 A10
A	7 3200	0 18 A11
AO	8 4	17 08
01	9 [	16 07
02	10	15 06
03	н	14 0 5
GND	12	13 04

\*Programmable Chip Select

#### Coming soon: Mostek's MK 32000 32K ROM.

Start upgrading ROM-based systems now. Mostek's new 32K ROM, available in the second quarter, is a 4Kx8 ROM with maximum access time of 300 ns and typical standby power of 25 mW. It requires a single +5 volt power supply with  $\pm 10\%$  tolerances and offers complete TTL compatibility at all inputs and outputs. Contact a local Mostek representative for detailed information.

## MOSTEK

1215 West Crosby Rd. Carrollton, Texas 75006 214/242-0444 In Europe, contact: MOSTEK GmbH, TALSTR. 172,7024 Filderstadt-1, West Germany Telephone: (0711) 701096 Circle 79 on reader service card

## in the industry...

## 3 weeks!



You probably remember our Model 3000 (shown at left)-the AM/FM phase-locked signal generator that covers the 1 to 520 MHz frequency range? Well, now we've got a companion model that's even better. The new Model 3001 is identical to the 3000 except: (1) FM accuracy is now 0.001%; (2) A ±5 kHz frequency vernier is provided in all modes; (3) You can lock the 3001 to an external frequency standard (optional at \$150); and (4) An internal reference frequency standard (with 5 x 10<sup>-9</sup>/day stability) is also an available option at just \$500.

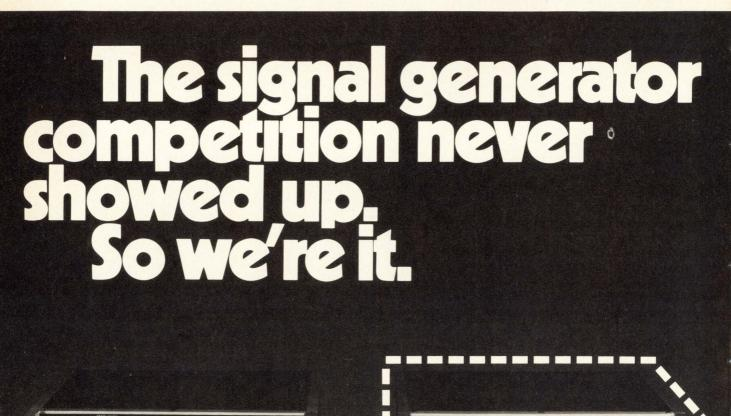
At just \$2,600, the Model 3001 is a downright bargain when you consider its accuracy, stability, <u>programmability</u>, and ease of operation.

We'll gladly send you detailed specifications on our competitive new signal generator. When we're competing with ourselves, we know everything about the competition.

Model 3001 Specifications: Frequency Range: 1-520 MHz Frequency Accuracy: ±0.001% (all operating modes) Resolution: 1 kHz Stability: 0.2 ppm per hour Output Range: ±13 dBm to 137 dBm
Flatness: ±0.75 dB
AM Modulation Range: 0-90%
FM Deviation Ranges: 0-10 kHz and 0-100 kHz
Internal Modulation Rates: 400 Hz and 1 kHz
Dimensions: 12" wide x 5½" high x 13¾" deep


WAVETEK Indiana Incorporated, P.O. Box 190, 66 North First Avenue, Beech Grove, Indiana 46107, Phone (317) 783-3221, TWX 810-341-3226.

ETEK



The Model 3000.

The New Model 3001



## Worldwide forecast shows 12% growth for year ahead

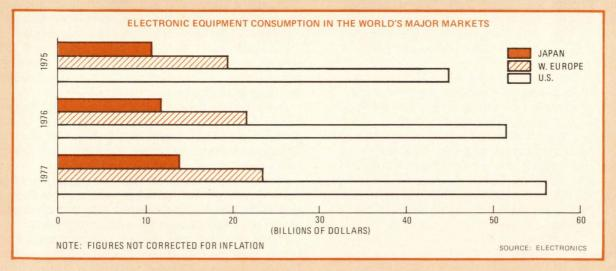
□ The world's electronics industries will step out smartly into 1977 to the faster tempo of an upturn in the marketplace. The brisk pace set in 1976 appears to have primed them for a year of continued strides forward, with only a missed beat or two to cause caution.

After all, the economies of the United States, Western Europe, and Japan have not yet fully recovered from the world recession, in part triggered by the oil crisis. While in general the electronics growth in 1977 promises to outpace the overall economies of these countries, inflation and rising oil prices could act as a drag for some.

Still, the outlook is for continued growth in most areas, with dollar buys of equipment rising an estimated 12% in the combined U.S., Western Europe, and Japan markets. The electronics markets of the U.S., like its general economy, have been the first of the three to rebound from the slump of 1975. Sales of electronics equipment grew 12.4% to \$50.58 billion in 1976 and should reach \$56.35 billion this year, an 11.4% increase, according to the annual survey conducted by *Electronics*.

The survey of Western European countries indicates a gain of a little over 11% in 1977 to \$23.68 billion for electronics equipment. The situation is spotty, however. Consumption in Great Britain, Italy, Scandinavia, and the Benelux countries is lurching along, while the market in West Germany continues to anchor Europe's growth.

As predicted, the Japanese electronics producers have exported their way out of the recession, and they should also do well at home. The *Elec*-



CONTENTS: World overview, 81; U.S. markets, 82; U.S. consumption data, 90; Europe markets, 94; Japan markets, 99; Europe/Japan consumption data, 103 *tronics* survey conducted in Japan shows a 17% rise in the dollar value of equipment purchased domestically, reaching \$13.66 billion.

The estimated grand total of these three markets comes to \$93.69 billion for 1977. However, it is important to note that these figures have not been corrected for inflation rates.

The use of electronics equipment in the industrialized nations had boomed in economies fueled by cheap oil. But when the oil-producing countries began raising the prices, they literally lowered the boom. Here, too, the ability of each country to absorb higher energy costs will continue to affect production, and demand.

On both counts, inflation and cost of energy, the U.S. seems in a better position than either Western Europe or Japan. Europe is trying to sustain growth while dependent on oil that costs five times what it did four years ago. Japan, which is the most dependent of all on imported oil, has responded by exporting the products of its technology, only to run into trouble over charges of unfair competition, actions on alleged dumping, and threats of quotas.

Each marketplace has key indicators to watch in the coming year for clues to how well the electronics industries are doing. In the U.S., one will be the highest dollar-value category: computers and peripherals. These products have become increasingly sensitive to economic cycles as their use has spread downward to small companies and outward to more applications.


Always sensitive to the economy, the volatile consumer market will be worth watching to see which of the new higher-priced products become hits—programable games, calculator watches, and video tape recorders.

In Europe, the factors to watch will be how well France, Italy, and other countries do in trying to match the market stability long enjoyed by West Germany. There are a few good signs. France's color-TV business, which has lagged behind Germany, is prospering. Italy and Spain are also recording big color-TV gains, though from a smaller base. Computers are unexpectedly hot in Italy and due for a shot in the arm in France.

As for Japan, the all-important consumer market should feel positive impact from the rapid growth of hi-fi components and the introduction of home video-tape recorders to offset the unchanged rate of growth in color television.

One trend to watch in all three major markets will be the impact of microprocessors, which could make 1977 a better-than-expected year. It is just the kind of technology-driven trend that has repeatedly provided the electronics industries with an upbeat outlook.

Reprints are available at \$4 each. Write to Electronics Reprint Dept., P.O. Box 669, Hightstown, N.J. 08520. Copyright 1977, Electronics, a McGraw-Hill publication.



□ For the U.S. electronics industries, business will move to a pretty lively rhythm in 1977. But just how lively will depend on a number of unknowns:

How quickly the Carter Administration is able to stimulate the general economy.

• Whether any inflation that results from this stimulation will slow expansion investment and profits.

• How much the oil-producing nations pump up the cost of energy.

• How well the other industrial countries do at increasing the tempo of their own economies.

As predicted, 1976 was a recovery year. Total equipment consumption in the U.S. gained 12.4% to reach \$50.58 billion, according to the annual survey of electronics manufacturers conducted by *Electronics*. This year, that figure should increase by 11.4% to \$56.35 billion, the survey indicates. The unadjusted gross national product (which includes inflation of 5.1%) last year increased by 11% and is predicted to grow by 11% in 1977 (including inflation of 5.5%), the McGraw-Hill Economics department estimates.

The business theme is upbeat again in almost every product category: computers, consumer goods, communications equipment, industrial controls, and instruments. As a result, the prospects for most semiconductors and other components are also good.

Data-processing systems, peripherals, and office equipment, which turned around last year, have good prospects in 1977, particularly for the machines comprising distributed processing networks.

The products to watch in consumer electronics are color-TV sets in a market hit by low-priced imports, programable video games just getting off the mark, liquid-crystal-display watches coming up fast on lightemitting-diode types, and microwave ovens.

For industrial electronics, microprocessor-based process controls will be the hot products. In addition, the market for test equipment used with microprocessors should set a fast pace in the instruments sector.

Semiconductors and passive components stand to benefit from the overall gain in electronics equipment. The microprocessor market is expanding at both ends, down into cheap single-chip controllers and up into complete data-processing systems.

## COMPUTERS\_\_\_\_\_\_ Networks are spreading fast

Cheered by a turnaround year that shoved U.S market dollars a solid 12% upward, the data-processing industry is pushing happily ahead into a good and in some segments excellent 1977. Compared with 1976, overall growth should be 14% to \$20.9 billion. But the U.S. customers for minicomputers, intelligent terminals, and disk-storage units in particular could spend as much as 25% more than they spent last year because of the boom in small business systems and distributed-processing networks.

Distributed processing is the key market in the years ahead. Though it is still difficult to define, one fact is becoming clear: the fear that distributed-processing networks would replace large central computers appears ill-founded. Mainframe manufacturers continue to expand the performance of top-of-the-line systems to serve centralized networks better, even though they cannot expect the market to expand more than 5%.

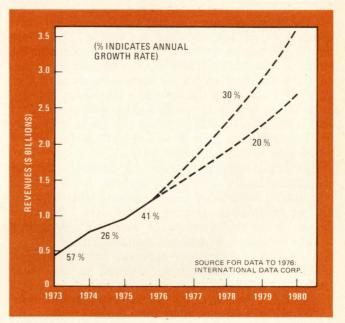
Last year, for instance, International Business Machines Corp. increased the performance of the highend system/370 models 158 and 168, countering competition from Itel Corp. and Amdahl Corp., two manufacturers of plug-compatible processors. Last year, indeed, as IBM went, so went the industry, at least in the case of two other major trends: the installation of more distributed-processing systems, and more use of minicomputer systems tied into mainframes.

IBM added software for equipment that shares in the systems network architecture, the company's blueprint for future distributed-processing systems. It also entered the minicomputer business with the Series/1, apparently mainly with the aim of reaching those end users who have been adding remote minicomputers to their centralized installations.

At minicomputer manufacturers, meanwhile, sales of both high- and low-end products are growing rapidly, and only middle-of-the-line sales, traditionally aimed at laboratory and scientific applications, are lagging somewhat. High-end buys could grow by close to 30%, while consumption of the low-end, one-board computers will explode before year-end. Percentage growth rates mean little here, since the units are just now moving into production, but total dollar sales for 1977 could exceed \$330 million.

#### Terminals, peripherals jumping ahead

The spread of distributed processing is evident in the strength of the intelligent-terminal market. It will grow somewhere between 30% and 35%, hitting close to \$500 million, whereas purchases of simple CRT terminals will grow only about 18%, to about \$224 million. In part, the intelligent terminal is bringing in much new business, but in part it is gaining at the expense of the key-to-disk data-entry system, the market in which will fall off by about 30% to \$42 million.



**Minicomputers' merry future.** Revenues from U.S. minicomputer customers may total \$3 billion in 1980. Upper edge of spreading band represents annual growth of 30% (perhaps conservative in an industry that has already hit 40% and 50% growth rates).

As for specialized terminals, such as retail point-ofsale and electronic funds-transfer systems, 1977 looks good. With a healthy sales record topped off by a good Christmas season, retailers will be in a mood to spend for new equipment. POS systems can expect to ring up about \$643 million in the U.S. in 1977, up 25% from 1976. In the EFT area, a source of delay is state legislatures, deliberating over bills that would allow off-premises banking equipment. Now, fewer than 20 states allow such equipment in various configuration, but upwards of 10 more could approve it during the next year. Still, consumption of automated teller machines and cash dispensers will increase by 35% in 1977, and 1978 could be an even bigger year.

In peripherals, the use of floppy-disk drives will grow substantially during 1977, as these small, 250- and 500kilobyte storage devices show up in more small computing systems as well as in word-processing systems. Look for about 40% growth, to \$55 million.

As for large disk-pack storage systems—now in the 400-megabyte range—their cost per megabyte has declined by an order of magnitude since their introduction in the early 1960s. However, dollar gains in large-system buys will be only about 3%, even though unit buys may show around a 15% increase. In the 10-to-50-megabyte minicomputer disk-cartridge area, however, market dollars could improve by 25% to 30% during 1977, keeping pace with the growth in minicomputer systems.

## **CONSUMER A bright year, with shadows**

All the forms of entertainment people once left their homes to enjoy, they now seem very willing to bring into the home—movies on video tape, arcade games and a touch of Las Vegas gambling in programable games, even the fast-food service of microwave ovens. All of which will help keep the consumer electronics industry quite happy next year, while coping with some of its usual difficulties. The figures from the *Electronics* survey peg 1977's growth at 14.3% to \$8.61 billion, following a 14.7% gain to \$7.54 billion in 1976.

Despite this bright picture for U.S. consumption, there are difficulties in store for American producers. In television, it is the sharp rise in Japanese imports, which hit record-breaking proportions last year. In video games, it is the shortage of large-scale-integrated circuits for games. In addition, manufacturers will experience delays in getting type approvals from the Federal Communications Commission required to put video games on the market.


For digital watches, the problem is and has been falling prices. Last year digital-watch makers were also plagued by high returns, in some cases as many as 40% being returned by retailers, so that this year they are concerned with whether these quality problems have turned off consumers. Audio companies are also being hurt by imports and serious profit declines. As for calculators, it is the familiar story of over-inventory at the low end and rapidly falling prices for what have been profitable scientific and programable machines.

But as always the irrepressible consumer electronics companies are looking ahead for "this year's big product." This time, depending of course on the general state of the economy under the new Carter Administration, consumers could start going for high-ticket items unlike the calculator and watch businesses, which seemed determined to hit the lowest possible prices. One high-ticket item that is already moving is the microwave oven. But sales could also start moving in video-tape recorders from Japan, projection television, and if the time seems right, even video-disk players. However, it probably will be 1978 before these high-priced items really begin to catch on. Meanwhile, high-end, programable video games and microprocessor-based recreationroom products are eliciting favorable initial reactions.

#### Television: good news and bad

First the good news—color TV, the monetary foundation of the industry, should log in \$2.58 billion when all the U.S. market figures are in for 1976, a solid 16% increase over the previous recession year. This coming year, color is expected to hit \$2.75 billion, according to figures reported in the *Electronics* survey.

Although color-TV manufacturers expected to sell from 7.8 million to 8.7 million units to dealers last year, the actual figure will be more like 7.6 million to 7.8



**Successful recipe.** Microwave ranges, such as this Litton model 420, are cooking up a storm. Japan led the U.S. in 1974 but lost the dollar value advantage in 1975. This year, U.S. sales should reach \$900 million, compared to \$313 million in Japan.

million. In 1977 something like 8.5 million units should be sold.

The bad news, of course, is the staggering increase of Japanese imports of color-TV receivers. In the first half these imports grabbed some 30% of the U.S. market. In the third quarter, while U.S. makers were easing off production, the Japanese captured almost 60% of the total U.S. TV sales—more than 40% of color, nearly 80% of black and white.

Digital watches are still in American hands, though low-priced imports from the Far East are becoming a factor. Total units expected to be sold this year range from 20 million to 22 million. Although prices for the low-end models have been coming down, the most promising growth area will be in the higher-priced models. There will be more liquid-crystal-display watches sold, also more calculator watches with LCDs.

Microwave ovens, a market that was once slipping into the control of imports, has turned sharply in favor of American-made ranges. Litton Microwave Cooking Products, Minneapolis, Minn., estimates that 1,490,000 U.S.-made ranges were sold last year and expects that another 2,075,000 will be moved this year. By 1978, the company predicts, microwave ovens and ranges will surpass conventional ranges in dollar sales.

Last year's star attraction, video games, will actually just hit stride this year, with demand still exceeding supply. Estimates of sales in 1976 are between two million and three million units. Up to six million units could be sold this year at a total value of \$230 million.

## **COMMUNICATIONS All signals are 'go'**

After a whopping 24% increase in 1976, the communications sector should jump another 12% this year, reaching \$4.11 billion. The boom in citizens' band radio should continue, despite the glitch caused by this month's switchover to 40 channels. In fact, the industry expects to sell some 12 million CB sets each year until 1981. The land-mobile industry is growing at 10% to 15% a year and is heading for a \$1 billion market by 1980.

The telephone industry, although marked by continual regulatory uncertainty, is still growing at a rate of 10% a year. Looking beyond 1977, small earth stations that capitalize on increasing satellite capacity have a bright future. And, for the first time, there is a serious market for fiber-optic communications systems (see graph).

#### **Record sales for CB**

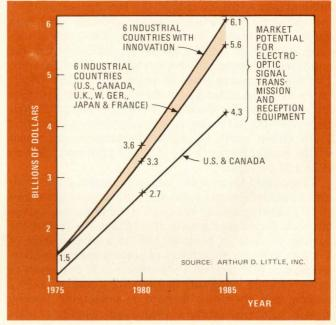
Even with last year's sales slump caused by the Federal Communications Commission's announcement of channel expansion, factory sales soared. They reached a record high of \$900 million, the *Electronics* survey discloses. The FCC reports it received about five million license applications last year. Figuring 2<sup>1</sup>/<sub>2</sub> sets per application, the commission estimates more than 12 million new transceivers went on the air in 1976.

Amateur radio has benefited from the new interest in personal communications and from the crowded conditions and undisciplined users on many CB channels. The American Radio Relay League, the leading organization of amateur radio operators, says its membership hovered around 134,000 for years, but has been jumping an average of 1,500 new members a month since last January. If this increase continues, sales of ham gear, now worth less than \$20 million a year, may take off.

The telephone industry has been marked by increasing competition in recent years, and the American Telephone and Telegraph Company Inc. went all out last year to keep its network to itself. The firm began promoting the Consumer Communications Reform Bill, which proposes elimination of nearly all competition, putting all interconnected devices under jurisdiction of state agencies (which tend to favor Bell over rival equipment suppliers), and assuring AT & T of the major share of the potentially lucrative telecommunications market. Because Congress is considering a complete overhaul of the Communications Act of 1934, the "Bell Bill," as its opponents call it, is likely to become submerged in the legislative process.

Increasingly popular in private automatic branch exchanges is equipment with management controls through built-in features such as automatic least-cost routing and toll accounting. Stored program control worked for the PABX, and it appears that 1977 will see a repeat story in key telephone systems (the basic desk phone with extra buttons for optional features.)

Non-Bell firms supplied 15% to 20% of the PABXs and



**Upward trend.** If potential users push investment in fiber-optic technology and if governments respond with favorable regulations, the market for fiber-optic digital signalling equipment could reach \$3.6 billion by 1980 and climb to \$6.1 billion by 1985

key telephone systems installed in 1976. Their market share should increase in the next few years, but the extent will depend on the outcome of the interconnect jurisdiction issue, the fate of the Bell Bill, and the pricing structure of competing systems from AT & T.

Most modem makers expect powerful competition from AT & T this year, at least in the low-speed market. They point to the recent Bell introduction of two modems and a direct-connect teleprinter. The anticipated boost in capital spending this year should return the overall modem growth rate to at least 20%, with 30% for high-speed-equipment makers.

For the next two years, the chief market for satellite earth terminals will be overseas. But U.S. sales should jump when Satellite Business Systems and AT & T expand their systems. SBS foresees a need for some 7,500 enduser earth stations by 1985. Reportedly it plans an investment of more than \$185 million for earth-station components and spare parts.

Although developing slowly, the market for fiber-optic communications systems promises to boom. But it depends on how quickly the telephone, automobile, and computer industries adopt fiber optics.

The telecommunications industry is the largest potential customer for optical-fiber cable. Since Western Electric Co. is gearing up to meet much of that need, independent suppliers can only hope to pick up between 10% and 40% of Bell's business.


## A capital year ahead

Jubilant over a 16% increase in the U.S. market in 1976, the industrial-electronics sector is greeting 1977 with optimism. Grounds for its hopes are twofold—an expected rise in capital goods expenditures and the multifaceted appeal of microprocessor-based systems. The few detectable notes of reservation reflect uncertainty over incentives under the Carter Administration for capital goods spending, to which the industrialelectronics market is closely tied. *Electronics* projects that \$1.71 billion worth of industrial electronic equipment will be bought for use in the U.S. this year, up 13% from 1976's \$1.51 billion.

To spotlight three of the largest segments, numericalcontrol manufacturers anticipate a mixed first quarter of 1977, following similar behavior in the previous quarter, but look for normal growth throughout the rest of the coming year, for a boost of 18% to a total market of \$76.8 million. Manufacturers of process-control computer systems, after a good 1976, expect U.S. customers to buy even more vigorously in 1977, for a total of \$239.7 million, and they look forward to continuing healthy growth, as environmental standards get tougher to meet and energy costs continue to rise. The use of pollutioncontrol and -monitoring equipment, too, should grow, expanding consumption by about 7% to \$190.2 million.

#### **Equipment buys planned**

In fact, the growing need to monitor and control pollution accounted for 60% of the overall increase in all plant and equipment expenditures in 1976—a significant percentage, in view of the fact that pollution control does not contribute directly to productivity. That percentage will probably be repeated this year, when manufacturers plan to raise capital spending in real terms about 8%,



according to a McGraw-Hill fall survey of 17 major manufacturing industries. This increase represents the industrial sector's attempt to catch up with the rest of the economy, which has been expanding while expenditures for the production of durable equipment remained essentially flat, in terms of constant dollars, for the last five quarters.

For the coming year, every one of the 10 durablegoods manufacturers plans increases, led by the automobile industry's huge 61% raise in investment to \$4.15 billion, aerospace's 18% increase to \$1.38 billion, and the steel industry's 18% growth. For 1978, increases are also seen, but to a lesser degree and not in all areas.

#### There's no stopping the microprocessor

The pressure to prevent waste, increase productivity, and decrease energy consumption, all of which can be aided by tighter process control, is promoting the growth of microprocessor-based systems. Especially as device prices spiral downward, the trend toward distributed control will gain strength, and more and more plants will have processes run by local microprocessor controls that are tied to a central console.

Aside from quickening the shift away from analog controllers-although analog sales are expected to expand slightly over the next five years-microprocessors are taking over in other less revolutionary ways. They are helping in the phasing out of open-loop numerical controls for machine tools, product lines that both Superior Electric Co. and Sperry are dropping. They are invading computer numerical control, too, but at a slower rate. Here, their slow displacement of hardwired digital circuits is primarily due to the relatively small shipment rate of CNC systems as compared to, say, computer peripherals: more time must elapse before the number of units shipped amortizes design expenses. A secondary factor discouraging rapid redesign is the relatively small cost of electronics in relation to the total machine-tool price.

A more glowing future awaits the microprocessor and computers generally in energy management. As utility bills continue to rise, industrial users are turning to computer control of energy to minimize demand charges through selective load shedding. The installation of such systems can yield 10% reductions in electricity bills, so that they pay for themselves in a matter of 12 to 18 months. IBM, for one, goes so far as to guarantee such savings, and Honeywell, Allen Bradley and others also offer similar systems. It is therefore not surprising that the power-demand control market will increase 13%.

**Electric billcutter.** Computer-controlled energy-management systems to cut use by selective load shedding are growing fast. Yielding reductions in power-demand charges of up to 10%, these systems can amortize their \$100,000-and-up price tags in 12 months.

## INSTRUMENTS Measuring up to change

As new instrumentation lines are developed to test products of increasing complexity and as the oldest models are superseded by designs with greater capabilities, the market will gain 10.6% - 1% more than last year—to a total of \$1.84 million, according to *Electronics'* survey.

Microprocessors continue to proliferate in numbers and applications, so the increase in sales of instruments to support them will far exceed the industry average. The market for automatic test equipment should outpace the norm as equipment manufacturers increasingly shift to automation to increase production and cut labor costs. Instruments to test growing product lines such as citizens' band radios and other communications gear will also increase their market share. In particular, sales of frequency counters should boom (see table), and new products abound.

Unlike the fluctuations experienced in commercial instrumentation sales, the medical electronics market will continue to grow, even though the predicted increase of 14% to a total of \$1.44 billion is slower than the historic 15% or more per year. The reason is the recently instituted regulations of hospital spending by Federal and state planning boards.

The pace will be set by tomographic X-ray and ultrasonic scanners, each expected to increase sales by 31%. The values of computerized X-ray equipment will be \$230 million, and ultrasonic gear will go to \$64 million.

#### Microprocessors generate macro growth

The fastest-growing instrumentation lines are logic and microprocessor analyzers. The latter, designed specifically for troubleshooting circuits built around microprocessors, did not even exist as a class last year. However, more than a dozen firms will compete to fulfill substantial demand in 1977. These instruments are effective for troubleshooting in the field, as well as for testing in the laboratory and on the production line.

Logic analyzers—both timing and state monitors are finding new markets and also competing for the oscilloscope market. Thus far, these instruments have been most useful in the laboratory for testing prototype microprocessor systems, but some are being used in the field to repair high-speed computers. Logic analyzers have been used sparingly for production-line testing because they are difficult to set up, and automatic test systems can do that job more efficiently. However, production-line use can be expected to increase as designers devise better ways to program expected responses.

Logic-state analyzers, which display the binary signal on a line at the system's clock transition, are more suitable for production-line checks than logic-timing analyzers. State analysis compares actual readings and

WORLDWIDE SALES OF FREQUENCY COUNTERS (MILLIONS OF DOLLARS)										
	1975	1976	1977	1978	1979	1980	Compound Annual Growth Rate 1975-1980			
Low cost	\$ 9	\$11	\$13	\$14	\$15	\$18	14.9%			
Single function	10	11	12	13	14	15	8.5%			
Universal Bench System	46 (23) (23)	50 (24) (26)	56 (27) (29)	60 (29) (31.)	63 (30) (33)	70 (32) (38)	8.8% (6.8%) (10.6%)			
Microwave Dedicated Plug-in	25 (16) (9)	29 (19) (10)	33 (23) (10)	35 (25) (10)	36 (27) (9)	40 (31) (9)	9.9% (14.1%) (-0-)			
TOTAL	\$90	\$101	\$114	\$122	\$128	\$143	9.7%			
						SOURC	E: PRIME DATA			

expected results, lending itself to automation since this task can be handled by a computer, calculator, or microprocessor. But the logic-timing analyzer provides more information than is necessary in the factory, and its results can be difficult to interpret.

#### **Oscilloscope functions change**

Ironically, the need for oscilloscopes to display analyzer outputs will stimulate the demand for them, even as the scopes begin to be impacted by the gradual shift to logic analyzers for testing digital circuits. Total oscilloscope sales this year should increase to 287.5 million-11% higher than in 1976.

Low prices, together with expanded functions brought about by large-scale integration, are building new markets for frequency meters. Most of these units are limited to relatively low frequencies and measure only a single parameter. However, as prices drop below \$150, these counters will be increasingly used for such tasks as testing citizens' band radios.

Complex universal counters account for the largest segment of the \$50 million counter market. Singlefunction versions are being gradually replaced by universal types, which take advantage of microprocessors and large-scale integration in general to add functions with increasing prices.

The market for signal sources will grow, even as designers increase the overlap in capabilities of synthesizers, function generators, and oscillators. The capabilities of synthesizers, in particular, are increasing faster than those of other signal sources.

Synthesizers have become competitive with simpler oscillators and signal generators. The continued decline in synthesizer prices will erode sales of both test oscillators and, where programability is required, signal generators, too.

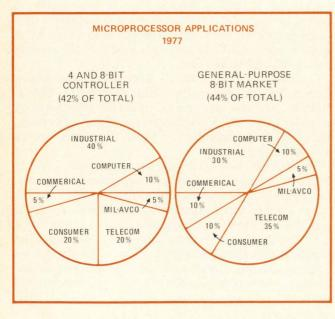
## SEMICONDUCTORS\_\_\_\_\_\_ Outlook sunny and no showers

Semiconductors danced their way back into the sun in 1976, thankfully quitting the long dark tunnel of 1975, and their dancing days are sure to last at least through another year.

After a bookings lull that sent shivers through semiconductor company boardrooms last summer, U.S. consumption resumed its earlier upward climb, as heavy year-end orders began rolling in. Purchases reached an historic \$2.63 billion, an increase of 29% over 1975. Barring a general turndown in the economy, they will remain strong through 1977, albeit at a lower rate, climbing to \$3.2 billion or about 22% above last year.

Integrated circuits, which earned over \$1.5 billion or about 56% of the total U.S. semiconductor market, continue to dominate new markets, at the expense of discretes. In large-scale integration alone—memory, microprocessor families, dedicated consumer and industrial control chips—consumption almost doubled last year, accounting for about one third of IC usage. Moreover, hardwired digital logic (transistor-transistor logic, Schottky, emitter-coupled logic, and complementarymetal-oxide-semiconductor) as well as linear products and hybrid ICs enjoyed a strong comeback from their poor performance in 1975, almost matching the pace of the LSI sector.

The best performers in the IC market continue to be memory products, most notably the 4,096-bit randomaccess memories that now dominate computer mainframe and peripheral designs. Their popularity shows no sign of waning, with 35 million units expected to sell for an average of \$4.25 each to make a total domestic market this year of around \$150 million. What is changing is the product mix: the 22-pin packages are retreating before the higher-speed 16-pin types.



This year, the big 16,384-bit chips will enter volume production. Manufacturers shipped a mere 50,000 of them in 1976 (about \$2 million worth shared by Intel, Mostek and TI). But between 2 million and 5 million units are expected to reach U.S. customers in 1977, who will pay \$25 million to \$40 million for them, and twice that many units will move in 1978. Average selling price will range from about \$25 in the beginning of this year to below \$10 by 1978, when the industry should achieve an annual output of 10 million units.

As for read-only memories, a third of the units sold were field-programable ROMS, types that are popular in small microprocessor-based systems. The big surprise, though, is the ultraviolet-erasable PROM. Demand for it is booming, especially the 8-bit 2708-type, because it is large enough to accommodate most sizes of program. This market, at the moment being supplied almost entirely by Intel Corp., exceeded \$30 million last year, and should exceed \$40 million by the end of 1977.

#### Microprocessors make big waves

The microprocessor is expanding in every direction, whether as a \$5 single-chip controller or in a \$5,000 dataprocessing system using 400 LSI packages. In the process, it is stamping on the growth potential of hardwired logic. A short-term exception is Schottky transistor-transistor logic, which will last in high-performance systems until ousted by Schottky LSI 4-bit processor slices.

Buys of microprocessor and microprocessor-related chips, including on-chip memory but excluding standard memory, almost doubled last year, going from \$71 million to \$108 million. They may reach \$200 million this year. When standard ROMs and RAMs are added in, microprocessor systems will account for over \$300 million worth of digital ICs this year.

The chart on this page analyses the 1977 market in terms of the two principal processor types. The low cost and small component count of controllers make them most suitable for consumer products and also as replacement for electromechanical timers in industrial equipment, while the byte-oriented families will find heaviest service in industrial processors and smart terminals.

#### Linears are lively

In linear ICs, data-acquisition products are growing the fastest. This year, consumption should rise from \$25.6 million to \$33.5 million, a gain of approximately 31%. Hybrid and modular data-acquisition products should also do well, to the tune of \$60.5 million, up 21% from \$50 million.

The big growth area in discrete semiconductors is power transistors, which should reach \$234.4 million this year, up around 25% from last year's \$187.5 million market. The surge is mainly in switching transistors for switching-regulated power supplies.

## COMPONENTS\_\_\_\_\_\_ Back on the growth track

Having fought their way out of a market abyss, components should get firmly back on the path of real growth this year. In fact, consumption in 1977 could hit \$5,307.6 million, a growth of 7.5% over 1976 and nearly a 6% rise over the best year ever, 1974.

Setting the pace for a successful New Year was the brisk business activity of the last quarter of 1976. The market grew 11% to \$4,935.3 million, making it a very good year compared to the grim 1975, if not quite as good as expected.

Two small clouds ahead for this year are the possibilities of somewhat extended delivery times and shortages of high-demand products before the year is out. The problem started when the consumer market softened around midyear and almost came to a standstill during the third to fourth quarters, accounting for the poorerthan-projected showing of 1976. Because of this slowdown, many components manufacturers cancelled their plans for capital expansion.

Dollar figures for 1976 are high, but that is deceptive. Prices for many components, particularly those using precious metals, are up. As the table shows, although \$440.8 million worth of resistors were used in the U.S. in 1976, a gain of nearly 15% over 1975, units growth was barely over 9%. In 1977, the situation should worsen. Despite a 7% increase to \$473.2 million, the number of units should rise by merely 1%.

Capacitors are suffering similarly. Total dollars paid for those used in the U.S. increased by slightly over 13%

## FEDERAL Marking time

Unless the incoming Carter Administration significantly rearranges the budget priorities of the outgoing Ford Administration—an unlikely prospect in the short term—there will be little substantial change in the Federal outlays for electronics in 1977. The \$16.6 billion presently projected reflects a 6.25% gain on the year just ended, but the increase will barely offset inflation.

As usual, nearly 90% of Federal spending on electronics will be absorbed by the military markets. Of that almost \$15 billion, procurement will account for just under half. A 12% increase in military research and development funds will boost that category to nearly \$5 billion, provided both the new White House team and the 95th Congress accept what the Pentagon insists are critical requirements. An 8% gain in outlays for ships and conversions begins the effort to strengthen the U.S. Navy's fleet between now and 1980 in order to counter growing Soviet naval activity. But this program, too, is

Components	s market segment	1975	1976	1977
resistors	U.S. market	\$384.8	\$440.8	\$473.2
	dollars growth		14.5%	7.3%
	average price	\$0.062	\$0.065	\$0.069
	units growth		9.3%	1.1%
capacitors	U.S. market	\$523.4	\$593.4	\$621.6
	dollars growth		13.4%	4.7%
	average price	\$0.112	\$0.128	\$0.137
	units growth		-0.8%	-2.1%
relays	U.S. market dollars growth average price units growth	\$389.3  \$5.587	\$432.4 11.1% \$5.798 7.0%	\$475.2 10% \$5.995 6.3%

to \$593.4 million in 1976, but total units declined by around 1%. For 1977, capacitor consumption should be \$621.6 million, a growth of close to 5% over 1976, yet the number of units should be down again—by 2%.

The picture does not change for relays. The past year saw an 11% increase in relay consumption to \$432.4 million, but that figure bought only 7% more units than in 1975. For 1977, units consumption should be up by slightly more than 6% over the 1976 level, while consumption dollars should rise to \$475.2 million, a gain of about 10% over 1976.

beset with problems, notably ship cost overruns.

As for nonmilitary spending, transportation in the coming year is pegged at \$405 million, an inflationoffsetting gain of no more than 6.6%. Much of that increase will come in Federal Aviation Administration development programs for air-traffic control and for warning systems monitoring such dangers as ground-level wind shear around major airports. FAA procurement, on the other hand, will remain essentially flat.

The Government markets for health-care and education electronics are expected to stay more or less put at \$387 million. More than 72% of that figure—\$280 million plus—will go on health-care electronics. The Solar and Laser-fusion Research effort, sponsored by the Energy Research and Development Administration, continues to hold out hope for the development of new power-generating systems with extensive new monitoring systems. In 1977 ERDA will be allotted \$73 million.

## **U.S. MARKETS FORECAST 1977**

Market estimates represent industry-wide consumption (at the factory level) of goods shipped by U.S. and foreign manufacturers for the U.S. market. Some product categories have been added, deleted, or redefined. Therefore, these totals are not directly comparable to those of previous years.

(millions of dollars)	1975	1976	1977	1980	
FEDERAL ELECTRONICS, TOTAL	14,406	15,659	16,638	19,250	
Defense, total	12,860	14,049	14,963	17,373	
Procurement, total	6,166	6,783	7,051	8,608	
Communications and intelligence	1,101	1,185	1,205	1,463	
Aircraft, related ground equipment	1,735	1,810	1,890	2,294	
Missiles and space systems	2,147	2,265	2,310	2,820	
Mobile and ordnance	370	403	436	567	
Ship and conversions	813	1,120	1,210	1,464	
Research, development, test and engineering	3,943	4,416	4,945	5,538	
Operations and maintenance	2,751	2,850	2,967	3.227	
NASA, total	784	795	810	850	
Transportation, total	372	380	405	520	
FAA procurement	227	235	240	295	
FAA research and development	85	89	100	115	
Highway and transit systems	60	56	65	110	
Health, Education, and Welfare, total	365	375	387	415	
Education systems	110	105	107	120	
Health-care electronics	255	270	280	295	
Energy R&D Administration, total	25	60	73	92	
a,					

(millions of dollars)	1975	1976	1977	1980	
SEMICONDUCTORS, TOTAL	2,037.0	2,628.3	3,218.8	4,687	
Discrete Semiconductors	675.8	790.1	906.5	1,029	
Diodes	207.4	240.5	277.1	316	
Signal	29.2	35.0	38.5	40	
Rectifier, total	90.5	105.0	126.0	150	
Arrays	15.6	18.7	19.6	20	
Zener, total	38.7	45.0	53.1	60	
Voltage regulator	29.9	35.0	40.9	45	
Reference	8.8	10.0	12.2	15	
Special purpose, total	33.4	36.8	39.9	46	
Microwave, total	24.2	26.6	29.3	35	
Varactor (less than 1GHz)	7.2	8.5	9.0	10	
Tunnel	2.0	1.7	1.6	1	
Transistors, total	373.0	438.5	504.5	575	
Bipolar, total	331.1	388.5	448.0	505	
Small signal (less than 1W)	106.7	128.0	130.6	120	
Power (1 W or more)	161.6	187.5	234.4	300	
Duals and arrays	19.3	23.0	25.0	20	
Rf and microwave	43.5	50.0	58.0	65	
Field effect, total	41.9	50.0	56.5	70	
Junction, total	31.7	38.0	42.7	50	
MOS, total	10.2	12.0	13.8	20	
Thyristors, total	76.8	89.1	99.8	110	
Protection devices, including varistors	18.6	22.0	25.1	28	
Integrated circuits, total	1,086.2	1,512.7	1,927.3	3,106	
Standard logic families, total	422.1	581.0	728.2	922	
DTL	36.8	35.1	33.7	29	
TTL	260.0	349.0	410	435	
Schottky TTL, total	33.5	60.0	90.5	165	

No. of Concession, Name			
	4,687 1,029	3,218.8 906.5	3
Stan	316	277.1	5
Low	40	38.5	0
ECL	150	126.0	0
C-MOS	20	19.6	7
Micropro	60	53.1	0
CPUs,	45	40.9	0
MOS	15	12.2	0
4-	46	39.9	8
8-	35	29.3	6
16	10	9.0	5
1-	1	1.6	7
Bipo	575	504.5	5
Bit	505	448.0	5
Fu	120	130.6	0
ROMs	300	234.4	5
RAMs	20	25.0	0
I/O int	65	58.0	0
Periph	70	56.5	0
Memorie	50	42.7	0
Randor	20	13.8	0
Dyna	110	99.8	1
p-l	28	25.1	0
n-l			
Bij	3,106	1,927.3	7
Stati	922	728.2	0
Bi	29	33.7	1
n-l	435	410	0
C-	165	90.5	0

COMPONENTS								
(millions of dollars)	1975	1976	1977	1980				
COMPONENTS, TOTAL	4,442.7	4,935.3	5,307.6	5,975				
Capacitors, total	523.4	593.4	621.6	786				
Paper	59.6	66.0	68.0	75				
Film	73.6	85.0	90.5	109				
Electrolytic	195.3	222.5	232.0	305				
Aluminum	86.0	107.5	110.0	140				
Tantalum	109.3	115.0	122.0	165				
Mica	22.0	23.0	26.2	25				
Glass and vitreous enamel	4.6 131.0	4.9	5.0 150.0	4				
Ceramic, except chips Variable	131.0	144.6	150.0	19				
Chip	13.1	20.0	22.0	36				
Other	13.2	11.4	11.9	13				
Other	11.0	11.4	11.9	15				
Connectors, total Coaxial, total	525.2 60.0	<b>598.1</b> 67.5	655.9 71.0	793 82				
Standard size	45.0	47.0	49.5	60				
Miniature	15.0	20.5	21.5	22				
Cylindrical, total	140.6	148.6	156.3	181				
Standard	35.3	35.8	35.0	31				
Miniature	65.3	65.5	68.0	80				
Subminiature	40.0	47.3	53.3	70				
Rack and panel	117.5	137.2	152.3	199				
Fused	14.5	15.0	16.0	18				
Printed-circuit	88.2	111.1	127.3	137				
Card-insertion	54.6	72.3	83.0	78				
Two-piece, metal-to-metal	33.6	38.8	44.3	59				
Special-purpose	66.8	75.4	79.0	97				
Device sockets and socket panels	37.6	43.3	54.0	79				
Electron tubes, total	992.4	1,045.6	1,113.4	1,093				
Receiving	155.0	135.0	125.0	70				
Power and special-purpose, total	341.4	348.6	364.4	370				
High-vacuum	63.3	61.6	60.5	56				
Gas and vapor	16.6	15.6	15.5	12				
Klystrons	38.0	39.0	37.0	33				
Magnetrons	41.0	42.5	46.0	51				
TWTs, including backward-wave	83.5	89.5	103.0	112				
Light-sensing	12.5	13.3	14.1	16				
Image-sensing, including TV camera	22.0							
and image-intensifier	33.0	34.0	34.5	36				
Storage	15.5 29.0	15.6 29.0	15.5 29.5	15				
Cathode-ray, except TV Other	29.0 9.0	29.0	29.5	32 7				
V picture, black-and-white	36.0	32.0	29.0	18				
TV picture, color	460.0	530.0	595.0	635				
Filters, networks, and crystals, total	182.3	197.5	201.0	217				
Passive electric-wave filters	38.5	39.2	39.8	42				
Crystal filters	31.6	34.6	34.3	40				
RFI and EMI filters	40.0	42.0	43.0	46				
Active filters	3.9	5.0	6.4	12				
RC networks	8.1	10.0	11.0	14				

27.0	35.0	43.0	60	
6.5	25.0	47.5	105	
31.8	33.8	51.0	68	
60.0	103.1	143.0	225	
70.9	108.2	188.2	438	
24.9	38.5	63.9	166	
23.1	35.6	58.9	150	
13.7	16.6	22.8	26	
5.8	13.0	25.0	70	
1.6	3.0	7.6	50	
2.0	3.0	3.5	4	
1.8	2.9	5.0	16	
1.8	2.5	4.0		
	0.4	1.0	8	
14.5	16.7	32.0	80	
8.0	15.0	30.5	79	
10.0	21.0	39.3	80	
13.5	17.0	22.5		
337.4	449.9	552.7	978	
201.1	283.5	351.4	653.0	
133.6	185.7	223.3	339	
49.6	32.0	16.8		
84.0				
0	0.2	4.0	11	
67.5	97.8	128.1	214.0	
38.5	42.5	50.0		
25.0	48.3	67.5		
4.0	7.0	10.6	21.0	
	6.5 31.8 60.0 70.9 24.9 23.1 13.7 5.8 1.6 2.0 1.8 1.8 1.8  14.5 8.0 10.0 13.5 337.4 201.1 133.6 49.6 84.0 0 67.5 38.5 25.0	$\begin{array}{cccccccccccccccccccccccccccccccccccc$	$\begin{array}{cccccccccccccccccccccccccccccccccccc$	$\begin{array}{cccccccccccccccccccccccccccccccccccc$

(millions of dollars)	1975	1976	1977	1980	(millions of dollars)	1975	1976	1977	1980
Delay lines	12.0	11.5	10.2	7	High-sensitivity	20.0	22.6	25.1	33
Quartz crystals, mounts, and ovens	48.2	55.2	56.3	56	Rf	70.0	75.0	83.0	85
Quarte or jotais, mounts, and overis	10.2				Reed	20.3	29.8	33.5	42
Magnetic, total	330.5	344.0	356.9	383	Stepping and impulse	6.5	5.5	5.0	3
Computer memory cores	30.0	28.0	27.5	18	Time-delay	17.8	19.0	22.9	28
Transformers, chokes, except TV	228.5	242.5	256.4	293	Solid-state	12.3	15.0	19.0	26
Laminated	147.8	156.7	165.4	187	Other	109.1	115.5	121.9	139
Toroidal	49.7	52.6	55.8	65					
Pulse transformers	31.0	33.2	35.2	41	Resistors, total	384.8	440.8	473.2	526
TV components	54.0	56.5	57.0	58	Fixed, total	163.9	189.6	197.2	198
RF coils	18.0	17.0	16.0	14	Composition	47.8	55.8	54.0	46
					Deposited carbon	15.8	23.8	25.7	30
Microwave hardware, total	76.5	81.7	83.7	105	Metal film	50.0	59.7	67.0	72
Mixers	10.1	11.0	11.0	13	Wirewound	50.3	50.3	50.5	50
Detectors	3.3	4.3 31.5	4.5	7 39	Variable, total	138.9	157.4	167.7	179
Passive components, total	30.5	31.5	32.5	39 11	Potentiometers, wirewound	24.6	26.0	25.4	26
Waveguide	8.0	23.0	24.0	28	Potentiometers, non-wirewound	58.3	68.4	75.5	84
Coaxial and stripline	22.5 8.4	9.1	24.0 9.1	12	Trimmers, wirewound	19.0 37.0	19.6	20.3 46.5	17 52
Switches, total	2.6	2.9	2.8	4	Trimmers, non-wirewound	37.0	43.4		52 26
Waveguide	5.8	6.2	6.3	8	Other	20.0	21.2 27.0	22.4 30.0	40
Coaxial and stripline Ferrite devices, total	20.5	21.6	22.1	28	Thermistors	37.0	45.6	55.9	83
Isolators	6.1	6.6	6.6	8	Resistive networks, total Thin-film	37.0	45.6	3.6	8
Circulators	10.3	10.5	11.0	14	Thick-film	30.8	3.5	48.6	70
YIG devices	4.1	4.5	4.5	6	Other	3.0	3.1	3.7	5
Power limiters	3.7	4.2	4.5	6	Other	5.0	5.1	3./	5
i oner miniters	0.7		1.0	•	Switches, total	240.5	267.7	300.0	342
Printed circuits, total	292.4	341.0	378.0	441	Small-movement snap-action	53.0	55.0	57.0	61
Single-layer	34.1	49.5	52.0	59	Lighted	47.0	48.5	60.7	78
Two-layer	168.0	178.0	190.0	205	Push-button	20.0	24.0	26.0	30
Multilayer	71.2	89.0	105.0	125	Toggle	14.0	16.0	17.0	20
Flexible	19.1	24.5	31.0	52	Side	13.0	15.0	17.5	20
		21.0	01.0	UL.	Rotary	31.0	33.2	34.8	37
Readout devices, total	107.1	135.0	162.2	198	Coaxial	10.5	10.5	10.0	8
Discrete, total	39.8	50.5	62.7	57	Thumbwheel	13.5	17.0	19.0	21
Gas-discharge	3.0	2.8	2.5	2	Keyboard, single-key	6.0	6.0	7.0	10
Incandescent	12.3	18.0	20.2	22	Keyboard, assemblies	27.5	36.0	43.0	44
Fluorescent	1.5	1.7	2.0	3	Solid-state, including Hall-effect	5.0	6.5	8.0	13
Light-emitting-diode	23.0	28.0	38.0	30					
Multidigit, total	67.3	84.5	99.5	141	Transducers, total	94.3	102.1	109.5	129
Gas-discharge	24.0	27.5	28.5	37	Pressure	32.0	38.5	42.0	50
Incandescent	2.0	2.5	3.0	4	Temperature	8.0	9.0	10.0	13
Fluorescent	2.0	2.5	3.0	5	Motion, linear	21.5	20.6	21.5	24
Electroluminescent	3.0	3.5	4.0	5	Torque	19.0	19.5	20.0	22
Light-emitting-diode	26.0	35.0	40.0	50	Other	13.8	14.5	16.0	20
Liquid-crystal	4.3	6.5	13.0	27					
Plasma panel	6.0	7.0	8.0	13	Wire & cable, total	304.0	356.0	377.0	411
					Coaxial cable	45.0	54.0	60.0	74
Relays, total	389.3	432.4	475.2	551	Flat cable	100.0	120.0	129.0	130
General-purpose	80.3	87.5	96.5	115	Hook-up wire	70.0	85.0	92.0	100
Telephone-type	21.0	24.5	26.3	34	Multiconductor, shielded	54.0	62.0	61.0	67
Crystal-can	32.0	38.0	42.0	46	Multiconductor, unshielded	35.0	35.0	35.0	40

Read-only, total	101.8	128.1	158.8	257.0	
Mask type, total	41.2	44.8	53.7	79.0	
Bipolar	9.5	10.5	12.0	16.0	
MOS	31.7	34.3	41.7	63.0	
Programable type, total	32.1	44.3	53.6	79.0	
Alterable type, total	28.5	39.0	51.5	100.0	
Ultraviolet	25.0	32.0	41.5	65.0	
Electrical (EAROM)	3.5	7.0	10.0	35.0	
CCDs	3.0	4.0	9.5	40.0	
Shift registers	31.5	34.3	33.0	28.0	
Linear ICs, total	219.3	302.3	355.5	625	
Analog switches	9.1	12.2	13.4	25	
Operational Amplifiers	49.0	67.7	77.8	100	
Comparators	7.2	9.7	11.3	25	
Voltage regulators	27.1	35.2	40.5	75	
Timers	16.6	22.1	24.8	50	
Data acquisition, total	15.9	25.6	33.5	75	
D-a converters	8.2	11.3	15.0	30	
A-d converters	4.1	7.3	9.7	25	
Multiplexers	1.8	3.5	4.4	10	
Sample-and-holds	1.8	3.5	4.4	10	
Interface, total	36.9	49.8	59.8	110	
Communications, total	18.6	25.5	30.1	45	
Entertainment, total	38.9	54.5	64.3	120	
Consumer-product ICs, total	36.5	71.3	102.7	143	
Calculator chips, total	3.7	1.5	0.7		
Watch chips	9.7	26.3	47.3	64	
Games chips	7.9	27.5	34.7	45	

Other, including cameras, toys, organs	15.2	16.0	20.0	35
Optoelectronic devices, total	76.0	87.3	103.9	149
Photovoltaic (solar) cells	6.8	8.0	8.5	10
Photoconductive cells	3.3	4.2	6.0	8
Light-emitting diodes	23.5	26.0	30.0	45
Photodiodes, including arrays	5.5	5.2	5.0	8
Phototransistors, including arrays	12.0	13.0	13.9	17
Couplers and isolators	19.5	24.5	33.5	52
Silicon targets	5.4	6.4	7.0	9
Multineman and hubrid total	199.0	238.2	281.1	403
Multicomponent and hybrid, total	15.2	18.3		
Operational amplifiers	4.2	5.0	21.0	25
Instrumentation amplifiers	4.2	2.0	2.5	8
Isolation amplifiers	41.4	50.0	60.5	85
Data acquisition devices, total D-a converters	41.4	20.8	24.5	85 30
A-d converters	17.5	19.2	24.5	35
	3.7	4.5	5.2	35 7
Multiplexers	2.9	3.5	4.0	8
Sample-and-holds Other	1.5	2.0	3.0	5
Functional circuits	8.0	10.0	11.0	13
	0.8	1.0	1.0	13
Signal sources, incl. oscillators	12.0	15.0	17.7	25
Modular voltage/current sources Miscellaneous custom functions	107.0	126.9	149.9	25
	9.0	120.9	149.9	15
Other	9.0	10.0	11.8	15

#### INDUSTRIAL AND COMMERCIAL MARKETS

(millions of dollars)	1975	1976	1977	1980	
7					
INDUSTRIAL AND COMMERCIAL, TOTAL Test, measuring, and analytical	24,045.8	27,433.3	31,166.1	42,294	
instruments, total	1,522.0	1,667.9	1,844.4 1,274.5	2,253	
Non-microwave equipment, total Spectrum analyzers	1,035.6 44.3	<b>1,143.8</b> 49.6	56.4	1,571 75	
Frequency synthesizers	27.0	30.2	34.3	42	
Function generators	13.0 32.0	17.5	19.5 35.0	24 42	
Signal generators Sweep generators	9.4	10.2	11.5	42	
Pulse generators	13.0	13.5	14.0	19	
Oscillators Waveform analyzers, distortion meters	12.5 36.5	12.6 39.5	12.5 41.3	12 48	
Counters, time and frequency	45.6	48.4	50.8	59	
Panel meters, total	87.2	94.4	104.0	135	
Analog Digital	70.0 17.2	75.0 19.4	82.0 22.0	105 30	
Noise measuring	3.5	3.9	4.3	6	
Temperature measuring	14.0	15.5	18.5	23	
Analog voltmeters, ammeters, multimeters Digital multimeters, total	16.3 63.2	16.3 66.0	15.3 72.4	15 81	
3 <sup>1</sup> / <sub>2</sub> digit and below	23.4	26.0	29.8	36	
4 <sup>1</sup> / <sub>2</sub> digit and above Power meters	39.8 9.0	40.0 9.9	42.6 10.8	45 14	
Calibrators and standards, active and passive	11.5	13.0	14.3	14	
Oscilloscopes, total	229.5	257.9	287.5	384	
Non-plug-in	132.0 62.5	150.0 68.8	170.0 74.9	235 95	
Plug-in main frame only Accessories and plug-ins	35.0	39.1	42.6	54	
Recording instruments, total	158.0	169.4	195.0	216	
Magnetic-tape Strip chart	67.5 69.0	72.5	88.0 80.0	92 90	
X-Y	21.5	24.6	27.0	34	
Automatic test, total	127.0	142.0	158.5	181	
IC testers Component testers	65.0 10.5	73.0 11.0	78.5 9.5	85 6	
Pc-board testers, total	51.5	58.0	70.5	90	
Bare board	7.5 27.0	9.0 30.0	10.5 35.0	14 43	
Digital Analog	17.0	19.0	25.0	43 33	
Manual test, total	26.8	31.9	39.9	59	
IC testers	6.0 12.5	7.2 13.0	8.6 14.0	13 17	
Component testers Logic analyzers	7.3	10.5	16.0	27	
Logic probes	1.0	1.2	1.3	2	
Amplifiers, total Lab type	50.5 9.8	62.6 11.0	71.4	95 15	
Signal conditioners	40.7	51.6	59.3	80	
Phase-measuring	5.8 120.4	6.5 131.5	7.3 147.2	10 186	
Microwave equipment, total Phase-measuring	13.0	14.0	15.3	20	
Impedance-measuring, total	11.6	13.0	16.4	20	
Slotted lines Network analyzers	0.5 8.0	0.6 9.0	0.6	1 13	
Vector voltmeters	1.5	1.6	1.8	2	
Bridges	0.4	0.5	1.0 1.5	2	
Time-domain reflectometry Power-measuring	1.2	7.4	8.1	10	
Computerized automatic measuring	8.2	9.0	10.5	15	
Spectrum analyzers	18.0 0.7	18.0 0.8	20.0	25 1	
Wavemeters Frequency counters	13.0	14.0	16.0	20	
Noise-measuring	2.5	2.8	3.0	4	
Signal generators Sweep generators	12.5 20.0	14.0 22.0	15.0 24.5	18 32	
Modulators	1.0	1.2	1.2	1	
Field-intensity meters and test receivers	4.5	5.5	5.5	7	
Antenna-pattern measuring Oscillators	4.5 4.0	4.8 5.0	4.9	5 8	
Analytical instruments, total	366.0	392.6	422.7	496	
Chromatographs, total	58.0 40.0	64.0 44.0	70.5 47.5	84 50	
Gas Liquid	18.0	20.0	23.0	34	
Spectrophotometers, total	82.6	87.0	94.0	108	
Infrared Ultraviolet-visible	19.0 37.6	21.0 39.0	23.0 43.0	26 50	
Atomic absorption	26.0	27.0	28.0	32	
Mass spectrometers	27.0	29.5	32.0	38	
Nuclear magnetic-resonance spectrometers Electron microscopes	20.0 19.0	22.0 20.5	24.0 22.5	26 25	
pH meters and ion-selective electrodes	24.7	26.7	28.0	35	
Spectrofluometers	12.0	13.0	14.0	16 2	
Spectropolarimeters Thermal analyzers, total	1.9 8.8	2.0 9.5	2.0 10.5	13	
Differential	4.1	4.5	4.9	6	
Thermogravimetric	1.5 3.2	1.5 3.5	1.7 3.9	25	
Differential-scanning calorimetric X-ray analysis	39.0	41.0	44.0	56	
Other	73.0	77.4	81.2	93	

(millions of dollars)	1975	1976	1977	1980
( in the second s				
Data processing systems, peripherals,				
and office equipment, total	<b>16,342.7</b> 5,530.0	<b>18,330.6</b> 5,950.0	<b>20,914.5</b> 6,748.0	<b>28,534</b> 9.045
System shipments, total Portable Computers	80.0	100.0	138.0	290
Small (less than \$100,000)	1,650	1,850.0	2,109.0	3,500 -
Medium (up to \$1 million)	1,500.0	1,800.0	2,191.0	2,530
Large (greater than \$1 million)	2,300.0 345.0	2,200.0 546.7	2,310.0 900.0	2,725 1,792
Micros and minis, total OEM microcomputers	345.0	112.7	336.0	900
OEM minicomputers	310.0	434.0	564.0	892
Memory systems, total	380.7	402.5	454.8	610
Add-on systems	270.0 145.0	265.0 115.0	283.0 108.0	370 95
Core Semiconductor	125.0	150.0	175.0	275
OEM systems	110.7	137.5	171.8	240
Data storage devices, total	1,805.0	2,029.0	2,050.0	2,670
Rigid disk drives	1,175.0	1,436.0	1,490.0	2,095
Flexible disk drives Magnetic drums	25.0 70.0	38.0 65.0	55.0 60.0	75 55
Reel-type magnetic tape drives	500.0	450.0	400.0	400
Cassette/cartridge magnetic tape drives	35.0	40.0	45.0	45
Input/output peripherals, total	1,663.0	1,914.4	2,185.2	2,990
Card read/punch	240.0 815.0	238.0	225.0 1,077.8	240
Line printers Serial printers	250.0	937.0 325.0	400.0	450
Non-impact printers	85.0	97.8	112.0	162
Computer output microfilm	125.0	160.0	204.8	376
Optical character readers	48.0	57.6	69.1	110
Magnetic ink character readers	38.0	35.0	30.0	20
Electromechanical plotters	35.0 27.0	36.0 28.0	37.0 29.5	40 30
Paper tape devices Key entry, total	301.0	233.0	199.0	147
Key punch/verify	110.0	90.0	70.0	25
Key-to-tape	5.0	3.0	2.0	2
Key to disk	108.0	60.0	42.0	20
Keyboard-to-cassette/cartridge	78.0 913.0	80.0 1,033.5	85.0 1,199.0	100 1.897
Data terminals, total Keyboard printers	111.0	105.0	96.0	30
CRT	162.0	190.0	224.0	348
Intelligent	290.0	377.0	490.0	931
Interactive graphic	70.0	72.0	90.0	130
Audio-response Remote-batch	10.0 270.0	9.5 280.0	9.0 290.0	8 450
Source data-collection equipment, total	834.0	1,226.5	1,572.0	2,586
Point-of-sale systems, total	429.0	512.0	643.2	1,127
Electronic cash registers/terminals	380.0	450.0	567.0	992
Credit-authorization terminals Electronic scales	32.0 17.0	42.0 20.0	51.2 25.0	85 50
Banking systems, total	70.0	85.0	104.5	210
Automated terminals, cash dispensers	35.0	45.0	60.8	115
Teller terminals	35.0	40.0	43.7	95
Industrial systems, total	75.0 200.0	79.5	84.3	99 950
Ticketing and stock quote Other specialized terminal	60.0	450.0 100.0	600.0 140.0	200
Office equipment, total	4,571	4,995	5,606.8	6,797
Desk-top calculators, total	540.0	570.0	589.2	663
Programmable	180.0	195.0	210.6	273
Non-programmable Word-processing	360.0 500.0	375.0 550.0	378.6 800.0	390 1,100
Dictation	156.0	185.0	217.0	289
Copying	1,500.0	1,600.0	1,744.0	2,000
Facsimile	90.0	98.0	105.0	120
Electronic typesetting	185.0	192.0	201.6	225 1.500
Accounting/bookkeeping Printing/duplication	1,000.0 600.0	1,100.0 700.0	750.0	900
a munge supreduction	000.0	100.0	100.0	500
Automotive electronics, total	294.0	363.5	440.3	847
Voltage regulators	40.0	30.0	25.0	10
Emission-control systems	40.0 5.0	54.4 11.0	73.9 13.0	186 15
Electronic ignition systems Fuel-injection systems	60.0	81.6	110.9	205
Safety systems, total	46.0	50.0	69.5	231
Anti-skid controls (truck and car)	33.0	40.0	58.8	142
Air-bag sensors and controls	6.0	4.0	5.0	80
Seat-belt interlocks Radar collision-avoidance systems	5.0 2.0	3.0 3.0	1.5 4.2	9
Spark advance systems	3.0	6.5	10.0	20
Automatic test systems	100.0	130.0	138.0	180

(millions of dollars)	1975	1976	1977	1980
Communications equipment, total	2,973.3	3,684.8	4,111.0	5,401
Radio, total	1,297.0	1,780.4	1,977.4	2,621
Aviation mobile, including ground support	57.0	63.0	69.3	80
Marine mobile (ship and shore stations)	40.0	44.0	48.4	63
Land mobile (mobile and base stations)	610.0	671.0	738.0	1,010
Microwave relay, including cable systems	25.0	31.0	39.0 64.9	45 100
Satellite earth stations	50.0 15.0	55.0 16.4	17.8	23
Amateur Citizens' band	500.0	900.0	1,000.0	1,300
Navigation systems	148.0	152.0	157.2	177
Station, total	172.3	176.4	180.7	185
A-m and fm	46.0	48.8	51.7	53
TV, excluding CATV	126.3	127.6	129.0	132
Telemetry (industrial only)	28.0	31.6	35.7	49
Switching systems (central office and PABX)	280.0	315.0	370.0	460
Voice terminals (autodialers, autorecorders, etc	.) 8.6	12.4	17.2	38
Paging systems	33.0	40.0	43.4	54
Intercoms	138.0	142.0	146.3	159
Laser communications systems	8.8	9.7	10.8	14
Nonbroadcast TV, total	115.6	128.3	138.5	173
CATV, total	73.8	82.7	89.5	114
Studio and head-end	6.3 24.0	8.4 27.7	8.6 29.3	10 35
Distribution	24.0	25.0	29.3	35 26
Transmission lines and fittings	16.0	25.0	26.3	43
Converters CCTV, total	41.8	45.6	49.0	59
Cameras	26.7	30.0	33.0	39
Monitors	7.2	7.3	7.5	10
Auxiliary	7.9	8.3	8.5	10
Video recording units (nonconsumer)	20.0	21.2	22.4	27
Data communications, total	724.0	875.8	1011.4	1,444
Modems	105.0	150.0	181.5	295
Remote concentrators	125.0	163.8	203.1	308
Message-switching systems	152.0	183.9	217.0	332
Front-end processors	282.0	307.3	331.9	408
Multiplexers	60.0	70.8	77.9	101
Industrial electronic equipment, total	1,291.6	1,508.4	1,714.9	2,323
Motor controls (speed, torque),	110.0	118.8	126.3	152
Numerical controls, total	57.7	65.0	76.8	90
Hard-wired	40.0	40.0	38.0	22
Direct	1.4	1.7	3.8	8
Computerized	16.3	23.3	35.0	60
Inspection systems, total	33.5	36.8	40.2	51
Ultrasonic	11.0	11.8	12.6	15
X-ray	18.0	19.8	21.8	28
Infrared	3.3	3.8	4.2	6
Ultraviolet Thickness gages and controls, total	1.2 71.3	1.4 80.0	1.6 89.7	2
Photoelectric	52.3	58.5	65.9	121 90
Radiation-based	19.0	21.5	23.8	31
Factory data-acquisition systems, total	300.0	398.0	476.1	744
Continuous process	100.0	150.0	176.0	255
Discrete process	200.0	248.0	300.1	489
Process controllers	51.3	57.1	64.3	75
Process recorders and indicators	47.7	47.2	47.4	57
Sequence controllers, total	44.7	56.5	64.8	91
Programable	29.5	38.5	46.3	69
Hard-wired	15.2	18.0	18.5	22
Ultrasonic cleaning	8.5	9.5	10.5	12
Pollution monitoring, total	166.0	178.0	190.2	227
Air	94.0	104.0	111.3	134
Water	72.0	74.0	78.9	93
Induction and dielectric heating and sealing	29.5	39.5	40.0	48
Welding controls	15.3	18.3	21.6	33
Process-control computer systems, total	181.1	202.3	239.7	286
Digital Analog	139.5 41.6	154.0 48.3	185.0 54.7	223 63
Power-demand control	41.6	48.3 201.4	227.3	336
	175.0	201.4	227.3	550
Power supplies, total	390.0	455.8	515.3	751
Encapsulated	12.0	14.3	16.3	22
Modular	180.0	220.0	255.0	390
Open-frame and card	85.0	98.0	110.0	168 45
Lab and bench	27.0	29.5 19.0	33.0 21.0	45 29
Programable and system Industrial heavy-duty	70.0	75.0	80.0	29 97
induction record outy	10.0	10.0	50.0	51

3

(millions of dollars)	1975	1976	1977	1980
Medical equipment, total	1,092.5	1,268.3	1,442.6	1,810
Diagnostic, total	609.1	741.3	871.4	1,070
Tomographic X-ray	100.0	175.0	230.0	300
Other X-ray	300.0	325.0	370.0	450
Electroencephalographs	10.3	11.7	12.8	16
Electrocardiographs	24.5	28.0	34.0	40
Ultrasonic scanners	32.0	49.0	64.0	80
Automated blood analyzers	80.3	83.5	86.8	97
Scintillation cameras and counters	48.6	54.6	58.0	67
Audiometers	13.4	14.5	15.8	20
Patient-monitoring systems	115.0	130.0	145.0	190
Prosthetic, total	264.8	280.5	296.7	383
Hearing aids	114.3	124.8	132.2	156
Pacemakers	147.5	152.0	160.0	220
Motorized limbs	3.0	3.7	4.5	7
Therapeutic, total	72.1	79.1	86.4	105
X-ray	40.0	43.5	46.5	51
Diathermy, shortwave and microwave	7.0	7.8	8.6	11
Ultrasonic generators	9.4	10.2	11.1	14
Defibrillators	15.7	17.6	20.2	29
Surgical support, total	31.5	37.4	43.1	62
Blood-flow meters	7.0	8.0	8.8	11
Blood-pressure monitors	12.0	14.0	16.1	23
Current generators	7.0	8.4	10.1	16
Biomedical lasers	5.5	7.0	8.1	12
Nuclear instruments and equipment, total	45.0	48.4	51.7	62
Spectrometers	11.5	12.5	12.0	13
Reactor controls	14.5	17.0	19.2	26
Radiation-detection and monitoring, total	19.0	18.9	20.5	23
Detectors, including ion equipment	9.0	9.0	10.0	11
Monitors, portable and fixed	5.0	5.9	7.0	9
Personal dosimeters	5.0	4.0	3.5	3
Lasers and equipment, total	48.7	55.6	61.9	82
Gas lasers	16.0	19.2	22.1	32
Semiconductor lasers	2.9	3.6	4.2	6
Other (ruby, neodymium-doped, etc.)	19.0	20.3	21.3	24
Laser power supplies	7.8	8.7	9.6	12
Modulators	3.0	3.8	4.7	8

#### CONSUMER ELECTRONICS

(millions of dollars)	1975	1976	1977	1980
CONSUMER ELECTRONICS, TOTAL*	6,573.0	7,539.3	8,614.3	11,292
Television receivers, total	2,635.8	3,002.8	3,185.0	3,636
Black-and-white	415.0	426.4	431.8	425
Color	2,220.8	2,576.4	2,753.2	3,211
Consumer audio equipment, total	2,303.0	2,446.5	2,578.0	3,089
Radios, total	755.0	808.0	859.4	1,016
Table, clock, and portable radios	455.0	483.0	511.6	596
A-m only	135.0	143.1	151.7	179
A-m/fm	320.0	339.9	359.9	417
Automobile radios	300.0	325.0	347.8	420
Phonographs and radio-phonographs	274.6	293.0	297.6	305
Portable	147.6	150.0	150.6	152
Console	127.0	143.0	147.0	153
Tape recorders and players	730.9	743.0	759.0	887
Automobile players	200.0	188.0	165.0	210
Cassette and cartridge player/recorders	164.3	180.0	198.0	238
Reel-to-reel players/recorders	49.0	50.0	45.0	32
Tape player/radio combination	317.6	325.0	351.0	407
Hi-fi audio components	542.6	602.5	662.0	881
Stereo	480.0	507.5	541.3	688
Four-channel equipment	62.5	95.0	120.7	193
Other consumer electronics products, total	1,634.2	2,090.0	2,851.3	4,567
Antennas, TV, and radio	43.6	46.2	50.0	56
Home video players/recorders	35.0	50.0	85.0	200
Video projectors	4.0	6.5	12.0	80
Electronic organs, other instruments	240.0	280.0	322.0	400
Intrusion alrams, fire monitor	150.0	154.5	160.7	186
Electronic assembly kits	63.1	70.0	75.0	98
Microwave ovens	405.5	600.0	900.0	1,835
Telephone-answering devices	9.0	11.0	13.0	16
Home video games	40.0	125.0	230.0	500
Calculators, hand-held, total	482.0	401.0	417.0	434
Four- or-five-function	292.0	284.0	293.0	290
Slide rule and financial, nonprogramable	172.0	81.0	71.0	80
Programable	18.0	36.0	53.0	64
Electronic watches	142.0	320.0	550.0	700
Digital clocks	20.0	25.8	36.6	62

 $\ensuremath{^{\bullet}}\xspace$  Includes domestic-made equipment, off-shore products sold under U.S. labels and domestic- and foreign-label imports.



## EUROPE MARKETS

□ As the chorus launches into "Oh What a Beautiful Morning," the orchestra suddenly switches to "Who Knows Where or When." For the most part, that's what businessmen in Western Europe have been hearing.

It is clear that 1977 shapes up as a pivotal year for the electronics manufacturers in Western Europe. They are going to find out if the recession that stalled business around the world in 1975 has really reached its end.

A year ago, it looked as if the worst were over. By early summer the growth rates for the economies of West Germany, France, Italy, and even Great Britain had many observers convinced that a solid upturn had set in. After the summer simmered down, economists realized that consumer spending had caused the rise, not the capital investment that is essential for a longlasting upturn in the business cycle. Down went the projections for growth during 1976 and 1977, and up went the apprehension levels of businessmen.

Nor, at the moment, are there particularly great expectations for the year ahead. To be sure, the crucial West German economy still is running strong, with growth of around 5% likely for the year ahead and with inflation under control. Chances for growth are next to nothing, though, in inflation-ridden Great Britain and Italy. France's new prime minister, Raymond Barre, seems almost sure to go way under his avowed target of 4.8% growth this year; inflation in France is already at double-digit levels so the balky economy can't be pushed too hard. The Benelux countries and Scandinavia will do better, although not as well as Germany.

Overall, then, the outlook is very patchy. If Germany continues strong, the growth for Western Europe as a whole could run a little higher than last year's 3.5%. In any case, it looks as if the region is settling into an era of slow growth—slow compared to the late 1960s and early 1970s, at any rate.

Explanations for the change of pace aren't hard to come by. The lusty growth came when Western Europeans were outfitting themselves with the trappings of highly industrialized economies—automobiles, refrigerators, entertainment electronics, and the like. What's more, the big build-up was fueled mainly by cheap oil. Not only have crude oil prices quintupled over the past four years, but the garages, kitchens, and living rooms are mostly filled. Western Europe, in short, has become a sort of vast replacement market burdened with production facilities designed to run on sorely missed low-priced energy.

Luckily, the electronics industries of Western Europe still seem set to outpace the overall growth. *Electronics* surveyed equipment markets in 11 countries during the fall and came up with a consensus forecast of \$23.86 billion for the year ahead. That works out to an 11.4% gain over the estimated \$21.41 billion for 1976. Of course, all these market figures are in current prices and look better than they would if discounted for inflation.

Although the electronics industries do not mirror the economies of Western Europe, intimations of the new growth pattern do turn up in the market charts. The consumer electronic sector, for example, does not figure to grow as much this year as it did in 1976, when it showed up well against 1975's recession. Also, saturation is slowing the color-television boom. Sectors like industrial electronics and test and measurement gear, which depend on private investment, will be laggards.

It is not hard to explain why communications turns up in the chart as the fastest-growing equipment sector. France has launched a massive program to better the phone network, for one thing. For another, there's heavy use of communications gear in the weapons that Western Europeans are exporting to the Middle East to help pay their oil bills.

This year, as always, the overall figures encompass a considerable spread of market sizes and performances. Norway, with an oil boom lifting its economy, ranks first in forecasted growth with a solid 20% spurt. At the bottom of the list comes neighboring Sweden. There, the color-TV market has peaked, and the drop for that category pulls the country's equipment totals slightly below the 1976 level.

As usual, West Germany towers over her neighbors in market size. The equipment markets there total \$8.15 billion for 1977. Then come France at \$5.22 billion and the United Kingdom at \$2.87 billion. The Benelux countries total \$1.96 billion, while Italy comes to \$1.66 billion. Spain and Sweden are close together, with \$1.11 billion and \$1.02 billion respectively, while Switzerland has \$0.71 billion and Denmark and Norway come in last with just under half a billion each.

#### CONSUMER.

Entertainment market

#### to lose bounce

For radio and television-set makers, it's hard to think of a more worrisome combination than saturation compounded with austerity. Yet splotches of saturation are starting to turn up on the market maps of Western Europe, particularly in West Germany and in Scandinavia. At the same time, austerity is the order of the day in France, the United Kingdom, and Italy.

As a result, the entertainment-electronics business doesn't figure to show as much bounce this year as it did in 1976, when consumers started coming back into dealers' showrooms after a year of recession wariness. *Electronics*' annual survey puts the market at \$7.121 billion, up from \$6.7 billion last year. The growth of slightly better than 6% will be down appreciably from the 1976 rise of just less than 9%.

Sales of the market mainstay, color-TV sets, surged some 14% last year to reach \$3.258 billion. They should show a more modest 9% rise to \$3.566 billion in 1977.

#### The picture varies

Like a spinning color wheel that's come to rest, the consumer sector's overall hue turns out to be a blend of considerably different segments. In the massive West German market, for example, color-set sales should hit 2.5 million units this year and then edge up to a peak of something like 2.75 million units by 1980. "The culmination point in terms of first-set sales has been reached," asserts Johanna von Ronai-Horvath, who heads market research activities at Schaub-Lorenz, an International Telephone and Telegraph company. She estimates that 15% of this year's German sales will be replacements.

French set makers, who saw color-set sales burgeon in West Germany and in the UK during the early 1970s, logged a 25% gain to push past the 1-million-set mark. This year, a 15% gain is in sight.

In Great Britain, the color-TV market reached a very spiky peak four years ago. It has been holding up reasonably well considering the shocking state of the country's economy. Sales last year ran a bit above 1.6 million sets, but prospects for 1977 draw divided views.

Some set makers say sales will edge up slightly, but Alan D. Hall, marketing director, ITT Semiconductors, thinks they are too bullish. John F. Cryer, manager of linear integrated circuits for RCA Corp.'s solid-state operation in Europe, expects that the UK market will be flat, but notes that business Europe-wide should be reasonably good. Conversely, Robert N. Blair, Fairchild Semiconductor's general manager for Northern Europe, reckons that consumer business looks fairly strong. So does Mike Alderson, the UK marketing manager for Motorola Semiconductor Products Inc. — "depending on the government not doing anything silly."

The outlook for color-TV is equally drab in Scandinavia, where the market will start tailing off in 1977,



**Healthy color.** A strong West German market for color-TV sets will keep workers, such as these quality control checkers at Grundig's production plant in Nürnberg, busy in 1977. For Europe as whole, color TV should account for more than \$3.5 billion in sales.

according to a respected Swedish electronics-market researcher. The Benelux countries, also, look like slow growers for the years ahead.

The growth in Italy and Spain, where color broadcasting was late in starting, was truly explosive last year. Set sales should boom again this year in both countries.

Although the Italian broadcasting organization still does not have an official government go-ahead to broadcast color, it airs a heavy program of color every night. That's enough to send Italian consumers, whose lire are worth a little less almost every day, flocking to the market. Color-TV sales practically doubled last year to reach some 420,000 units. The 1977 prospect is a near 50% gain to better than 600,000 units.

In Spain, the percentages are equally spectacular and should carry the market this year to well above 300,000 sets. "Color-TV has become even more fashionable than cars, which have maintenance costs," says Jose Maria Gorria, a marketing executive at Philips Iberia.

But these bright spots on the color-TV wheel will take on a less gaudy hue as the years spin on. Set makers in the mature markets in Western Europe will be trying to adjust to the slower cadence of replacement markets. The bellwether German producers hope that sets with built-in video games will get some buyers into the replacement market earlier.

No one is counting on much help in the next two or three years from high-priced hardware like video-tape recorders and video-disk players. "We are just at the beginnings of a consumer era," says Jo Jongeneel, a senior planning executive at Philips.

#### COMPUTERS.

## All countries continue steady growth

Computer makers in Western Europe, by and large, have set their corporate throttles to cruise at growth rates considerably below the 15% they considered their due through the early 1970's. On *Electronics*' markets chart, deliveries of computers and related hardware add up to \$7.29 billion for 1976, a handy 13% gain over the 1975 figure. For the year ahead, the forecast is for \$8.20 billion. Although that works out to a lower growth rate, it nonetheless signals a strong year for electronic dataprocessing firms.

Stronger for some, than for others, of course. The dominant West German market should move up nearly 12%, all told. The climb will be steeper for the minicomputers and the large mainframes than for the categories in between, figures Bernhard Marten, an EDP marketing man at Siemens.

For larger systems, many customers held off ordering until well into 1976, says Jochen Rössner, a marketing specialist at Sperry Univac. The market picked up during the fall, and "there are now a lot of serious sales discussion taking place," he reports.

"Doing particularly well will be terminals," says Rolf Prey, an official at Nixdorf Computer AG, a German heavyweight in terminals, office computers, and disk storage systems. The market for point-of-sale systems should start to swell, now that retailers, wholesalers, and commodity producers have agreed on a common article code—a prerequisite for widespread adoption of POS.

French data-processing markets will show growth approaching 13%, rising from \$1.67 billion to \$1.88 billion in 1977. Although Prime Minister Raymond Barre has an austerity plan going, it won't crimp the Government's plans to hype the computer business, particularly for the "French" computer outfits—CII-Honeywell-Bull and SEMS, which teams up the minicomputer efforts of Thomson-CSF and La Télémechanique.

Chairman Jean-Pierre Brule this fall announced that CII-Honeywell-Bull is working toward a unified line of computers for the mid-1980s. By the time government subsidies for the newly merged computer company end in 1980, the firm expects to be rock-solid. "We will be a formidable competitor with IBM in French computer

**Check out.** Point-of-sale systems, such as this one from Nixdorf Computer AG, are catching on fairly quickly in some European countries. In fact, sales of POS equipment will nearly double from the \$68.9 million posted in 1975 to \$137.2 million this year.

sales," Brule avers. "We expect to outdistance them in computer deliveries within the next five years." It will be a considerable achievement, indeed, if he does pull it off successfully.

Surprisingly, the Italian computer market looks as though it will bounce up 14.5% to reach \$527 million. Part of this gain has to be discounted for the price hikes that inevitably follow inflation in the cost-of-living indexes. But a good part also comes from a lowering of the "entry level" that started when IBM introduced its System/32 two years ago. Before then, first-time buyers were mostly companies with at least 100 employes. Now the figure has dropped to 40 employees.

#### COMMUNICATIONS.

## Phone prospects vary from cheerful to gloomy


Mystery-novel addicts know the postman always rings twice. That's not the case with the post-office and telecommunications administrations of Western Europe. Each is starting to ring in its own fashion, particularly when it comes to spending for improvements in telephone networks.

When that spending is totaled, it turns the communications sector into the fastest-growing major market segment in Europe. *Electronics*' consensus survey spots it at \$4.94 billion, up a very good 14% over the \$4.33 billion in 1976. But it's a mistake to think that the strong overall growth means good business for telecommunications makers from the chilly shores of the North Sea all the way down to the sunny Mediterranean.

Ringing loudest and clearest at the moment is the French post office and telecommunications ministry (PTT). It is beginning massive programs to add eight million phone lines to its network by 1980. That will be more than were put into service in the century from 1875 to 1975.



A whopping \$4.9 billion has been earmarked in the



PTT's 1977 budget for the program. The bulk of the money is destined for laying lines, but there's plenty of fallout for telecommunications-gear makers—some \$370 million for carrier equipment and nearly a quarter of a billion dollars for semielectronic switching equipment. More good news is that there are smaller but significant outlays for equipment like microwave relays and paging equipment.

Thomson-CSF, the largest electronics group in France, will score heavily in telephone markets for the first time next year. The group got itself solidly into the business this year when it convinced the government to pressure ITT into selling its controlling holding in le Matérial Téléphonique (LMT). As part of the same deal, the French subsidiary of L M Ericsson (SFE) went under the wing of Thomson-CSF.

#### **Crash effort launched**

For its crash effort, the PTT last year ordered more than one million lines of conventional switchgear and 290,000 lines of new-look hardware. Space-division systems—90,000 lines worth—will come from LMT, SFE, and Constructions Générales de Constructions Téléphoniques, an ITT outfit. Time-division switching, on which the post office is counting for the long run, chiefly means CGE's CIT-Alcatel, although Thomson-CSF will be a force later on.

In West Germany, telecommunications-gear producers don't hear much tinkling from the Bundespost. The agency, which accounts for nearly two thirds of the country's communications business, shaved its outlays for cables and equipment to something like \$1.9 billion in 1975, below the 1974 level.

Last year, the figures were down again, and it's the same sad story this year. Thus the German carrierequipment and public-switching categories look like they will be dead flat for next year at \$229 million and \$62 million, respectively.

**Viewpoint.** Microwave transmission links are sprouting up all over France, as the post and telecommunications ministry pushes telephone modernization and television programming. These portable antennas for TV program relays are sitting atop the Paris Opera.



There was a slight rise in sales of telephone equipment to private buyers and to export customers, but not enough to keep the country's 30-odd producers working at anywhere near capacity. And there's no short-term succor in sight.

The much-touted electronics switching systems won't become a factor before 1978 or so, "maybe not even until the early eighties," says one industry observer. "Neither does EDS provide much of a push," says another.

Those initials stand for stored-program-controlled data switching hardware that will eventually be installed in eighteen cities to form the hub of an integrated teletype and data network. The Bundespost has announced plans to spend more than half a billion dollars on this program by 1980.

Even harder hit have been the equipment makers in Great Britain. The British Post Office launched a major program to modernize its network by phasing out its ancient step-by-step switches and phasing in semielectronic TX-2 and TX-4 exchanges several years ago. But it has announced a massive \$370 million cutback that reduces exchange orders by one third over the next three years.

#### **Exchange makers gloomy**

Electromechanical exchanges will suffer most. But the cutback will hit newer exchange types as well—enough so that one semiconductor supplier terms the market outlook for his customers that makes exchanges as "a bit unhappy."

By and large, there's not much exuberance among telecommunications equipment producers in the smaller countries of Western Europe, either. Restraint is the byword for spending for 1977. However, the year will see a start on the Nordic data transmission network, for which the Danes, Finns, Norwegians, and Swedes plan to spend some \$215 million.

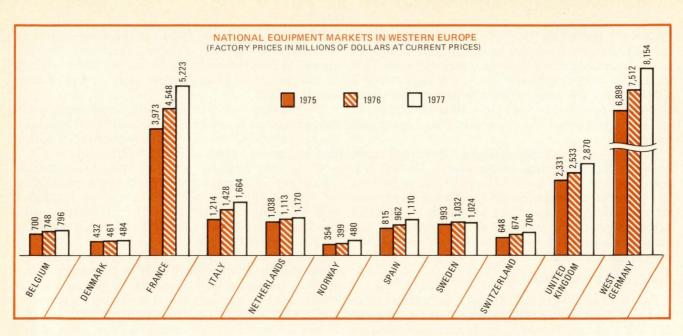
Holland is a special case because Philips' Telecommunicatie Industrie is based there. Philips has an unchanging home market, like most of its neighbors. But the company is negotiating with Saudi Arabia for a massive long-term telecommunications contract involving billions of dollars, outsiders estimate. In fact, "if we get that contract, our immediate problems will be solved," says Jan Meijers, administrative director for the company.

#### DEFENSE.

## Wary arms suppliers hope exports hold up

There's no clear line of demarcation between producers of defense electronics and of telecommunications equipment in Western Europe. Quite often, they are just different divisions of the same company or different companies in the same group. So military sales swell the telecommunications categories in *Electronics*' survey.

Defense budgets are hardly changing in real terms,



and more of the outlays are going for higher pay and better military living conditions. Nonetheless, the categories that reflect electronics procurement are showing growth.

For navigation, radar, and radio communications, the survey records markets totalling \$1.91 billion this year, which are up from an estimated \$1.68 billion for 1976. This slight growth stems mainly from hardware integrated into a plane, a ship, or a missile battery that is destined for export. France and Great Britain, and to a lesser extent Italy, Holland, and Sweden, are doing a handsome business in armaments—everything from submarines to airplanes.

The export order books are still at high levels at most military-electronics producers. But some concern is emerging about how long they will continue to flourish. "We'll be watching very closely to see if our order intake in 1977 keeps up with deliveries," says Edouard Guigonis, senior vice president at Thomson-CSF. The company does more than half its business in professional electronics such as measurement and test systems with overseas customers.

In the United Kingdom, an order-book index worked up by a tracker of professional-electronics markets shows a 15 point drop over the past year for military end markets.

#### The F-16 deal

Late this year or early next year, a favored few avionics producers in Belgium, Denmark, the Netherlands and Norway will start picking up the surprisingly thin fallout from the offset arrangements with General Dynamics in the so-called arms deal of the century. In that agreement, the four nations signed up to buy 348 F-16 fighters from the U.S. firm.

Some \$325 million of offset is for electronics and electromechanical gear, not including radar. About \$50 million of avionics business has been nailed down by Danish firms, roughly half of what they expect to eventually get. In Norway, the government-run firm Kongsberg Vapenfabric has landed a contract that includes the inertial navigation system. But Belgium and the Netherlands are still trying to sort out who will get what in the fire-control-radar orders.

#### COMPONENTS.

## Parts makers see second good year in a row

Western European components suppliers generally felt reasonably certain they would bounce back during 1976 after their disastrous 1975—and they were right. Components markets in the 11 countries covered by *Electronics'* survey rose 13.2% over 1975.

This year's forecast is a climb from \$5.66 billion to \$6.37 billion. Equipment makers built up their recession-depleted parts inventories early in 1976, putting a bulge in last year's sales curves that will not turn up in 1977.

Actually, views are divided about the rate of expansion for components markets. In West Germany, for example, Gert Lorenz, head of the Philips subsidiary Valve GmbH, figures total components output in the country will go up 5%. Much more optimistic, Alfred Prommer, vice president for components sales at Siemens, puts the expansion at 13%.

Although everyone agree that semiconductors will outgain—but not outdo—passives in sales this year, the extent is something else. "We see moderate growth, but not the light at the end of the tunnel," says Francois Dufaux, European marketing manager for Texas Instruments Inc. "Book-to-bill ratios will stay stable at about 1.2 through mid-1977," insists Piero Martinotti, the European marketing manager for Motorola Semiconductor. He pegs this year's gain at better than 20%.

The consensus forecast comes between these two views, with an 18.5% rise to \$1.67 billion. Microprocessors will go from \$19.3 million in 1976 to \$40.5 million.



□ The quakes rocking Japan's economy have subsided, and the island nation's manufacturers are generally optimistic about the future. The gradual, unspectacular recovery will continue, especially in the electronics industries. In the fiscal year ending in March, the gross national product will rise about 13% including inflation, about the same as last year.

The electronics industries generally will be good performers, with domestic sales growing faster than the GNP. Total domestic sales of electronics equipment increased 11% over calendar 1975 to almost \$11.7 billion, the *Electronics* survey discloses. They should gain 17% to over \$13.7 billion this year (see table).

The electronics growth will not equal the 25% to 45% upward thrusts common before the world recession. Companies have settled for slower growth with a few hot products or markets carrying the slow runners.

The consumer-electronics business will continue to seesaw. Domestic sales of color-television sets were flat, as household saturation reached almost 95%. Yet exports were particularly good throughout 1976. So most Japanese TV makers enter 1977 at a high rate of production. Audio producers, on the other hand, expect a good year both at home and abroad, especially for stereo components.

Components companies, led by semiconductor firms, rode the crest of the consumer-products export boom, especially in citizens' band sets. On the home front, the semiconductor houses are geared up for what promises to be solid growth in digital large-scale integration for both memory and logic devices.

This optimism of semiconductor producers is fueled by the outlook among Japanese computer manufacturers. Having survived the more open competition created by liberalization of the domestic market, the computer firms are looking forward to using their growing home base as a springboard into exports.

Meanwhile, suppliers of communications equipment to the Nippon Telegraph and Telephone Public Corp. spent anxious months waiting for a lift in spending. The rate of expansion, slowed over the last two years, probably will resume this year, because the government is helping the phone company catch up on postponed projects, such as electronic exchanges.

Industrial control has been the sick man of Japanese electronics, with the slowest recovery. Even though most electronics firms were returning to relatively good health last year, the other major industries were not as spry. As a result, process controls, the largest segment of the industrial electronics market at \$652.7 million last year, will barely regain its pre-oil-crisis peak.

IMPROVED ELECTRONICS DEMAND							
1.1 6.245 9.667		ed domestic cor (millions of dollars					
	1975	1976	1977				
Consumer	4,444.2	4,730.6	5,446.6				
Computers	3,119.4	3,673.7	4,336.6				
Communications	1,442.0	1,567.4	1,867.5				
Industrial, test, auto, medical equipment Power supplies	1,403.6 87.9	1,580.5 119.3	1,878.4 132.5				
Total	10,497.1	11,671.5	13,661.6				
Components and tubes	2,468.8	3,200.9	3,532.0				
Semiconductors	1,266.7	1,666.5	1,955.6				
Total	3,735.5	4,867.4	5,487.6				
Note: Yen value computed a							

of manufacturers supplying the Japanese domestic market and are not adjusted for inflation. Source: *Electronics* 1977 Market Report.

#### CONSUMER.

## Stereos, exports buoy

### flagging television market

The consumer electronics market picked up speed again in 1976 and promises to jump 15% to almost \$5.5 billion this year. At home, the action will center around the new market for the home video-tape recorder/player. Overseas, the focus is on the explosive growth of television-set exports to the United States and the investigations signaling an American effort to halt further Japanese expansion.

While exports were flying high last year, domestic color-TV sales rose only about half a million units to about 6 million. They probably won't go much over 6.2 million this year. Sales were split almost evenly between second sets and replacements, but replacements should be slightly ahead this year.

The domestic color-TV market is virtually saturated, so the first year of home-VTR sales has arrived none too soon. But there's a hitch. Four noncompatible systems offering different features and prices have been introduced [*Electronics*, Oct. 14, p. 68].

Sony Corp. was first with its one-hour Betamax, retailing for \$1,000. This fall, Victor Co. of Japan (JvC) brought out its two-hour VHS system at \$890. In between came Sanyo and Toshiba with a joint-effort called V-Cord II, which at \$1,150 and \$1,220 is the



**VTR competition.** Japanese video-tape-recorder companies are locked in a struggle to gain leadership in setting the standard for home units. Sony's SL-7100 Betamax (above), at a new low price, has heated up the battle, but JVC has picked up more supporters.

highest priced of the competitors. The lowest priced home VTR, with a retail tag of 730, has been the VX-2000 from Matsushita Electric Industrial Co.

Recently Hitachi Electric, Sharp Corp., and Mitsubishi Electric tipped the balance toward JVC by signing agreements to sell its version under their labels. Because Victor is part of the vast Matsushita family, it is fairly certain that Matsushita will offer the VHS as well, although the company has avoided any formal announcement of its intentions.

Thanks to its head start, Sony expects to fight it out for a share of the market. Soon after JVC's announcement, Sony came out with a slightly simpler Betamax, priced at \$800.

Meanwhile, the Ministry of International Trade and Industry has called upon the makers to develop a standard VTR, lest the competing systems confuse dealers and consumers. It would appear that Victor has the edge by mutual acceptance among the noncommitted TV manufacturers. On the other hand, Sony has thrived in the past by going its own way.

#### Three banzais for audio

Very rapidly, the stereophonic-sound market in Japan is gaining on domestic color-TV sales, which were \$1.67 billion in 1976. The high-end audio total came to \$1.12 billion—about \$248 million for tape decks, about \$100 million for high-priced phonographs, and \$772.4 million for high-fidelity components. With about 50% saturation, the audio market will grow at a higher rate than color TV in 1977. Both systems and discrete components should grow by 20% this year.

Other key products in Japan's domestic consumer sector for 1977 include:

• Microwave ovens. After one of their periodic sales pauses last year, electronic ranges should perk up again in 1977, growing by about 10%.

Radios. The old standby keeps rolling along, with most growth in the extensive lines of radio/tape recorder combinations. Total combo sales this year should be about \$359 million.

Electronic watches. Total 1976 production was well

ahead of 1975, but the average selling price dropped by about \$10. Sales of analog and digital electronic watches should exceed \$205 million this year, *Electronics* predicts.

• Calculators. Total earnings from personal calculators last year plunged almost 25% and are predicted to fall by at least 6% again. Underscoring the effects of oversupply at home and abroad was the October bankruptcy of Systek Corp., Japan's leading private-brand exporter.

#### COMPONENTS.

## ICs, discretes register smaller but healthy gains

The country's semiconductor suppliers, including American firms, have few complaints about last year and not much to gripe about for 1977. Total integrated-circuit consumption, showing gains in every category, jumped over 47% to \$816.5 million in 1976 and should spurt another 19% to \$970.9 million this year. Discrete semiconductors gained over 24% to \$698.2 million last year and should grow by 15% to \$800.7 million this year.

On the digital-IC scene, major producers Nippon Electric Corp., Fujitsu, Hitachi, Toshiba, and Mitsubishi are putting finishing touches on their 16,384-bit dynamic memories that undoubtedly will be compatible with U.S. designs. Per-bit prices comparable to 4,096-bit devices may be quoted as early as this spring, although some firms do not see this crossover until the spring of 1978.

Eight-bit designs are coming on strong in the microcomputer market. Estimates of the market share of the 8080A type range up to 90%, and Toshiba has indicated it will join local suppliers NEC, Mitsubishi, and Oki Electric. Motorola, however, says it has seen a dramatic rise in sales of its 6800 microprocessor recently. Domestic 6800 suppliers Hitachi and Fujitsu have just started deliveries as well. Toshiba has recently introduced a single-chip microcomputer that should open a market for simplified control devices ranging from computer input/output units to consumer products.

Companies are also rounding out memory lines. In 8,192-bit types, Fujitsu has programable read-only memories and masked ROMs compatible with Intel's. Nippon Electric has an avalanche electrically alterable ROM that has more pins than Intel's and is compatible with Intel's programable ROMs and its own and Intel's masked ROMs. Hitachi has recently announced development of a 32,768-bit masked ROM.

Toshiba is selling a 1,024-bit nonvolatile randomaccess memory that is finding favor as a core replacement in small systems and as an EAROM. Mitsubishi, which has a 4-kilobit metal-nitride-oxide-semiconductor EAROM, is also putting the finishing touches on a 4-k integrated-injection-logic RAM.

Booming export markets in color-TV sets, calculators, and CB radios actually created a shortage of some semiconductors, ICs and discretes alike, through the summer. In fact, American companies that usually concentrate on exporting ICs reported they were getting orders for discretes because Japanese manufacturers could not fill the demand.

But sudden slumps, first in calculators and then in CB transceivers, cooled off this demand. This year, the increased IC content in CB and TV sets will mean resumption of growth, although not at 1976 peaks. In TV sets, electronic tuning with digital controls is coming on the scene. For CBs radios, phase-locked-loop circuits will be used in new 40-channel products.

Some new technologies promise to lay the groundwork for future market surges. Vertical field-effect transistors are being developed with kilowatt outputs up to ultrasonic frequencies and tens of watts at microwave frequencies. The same technology is being extended to thyristor-like devices. Oki Electric has developed bipolar programable wired-OR, wired-AND logic arrays.

#### Passives go up and down

The passive components business in Japan has bounced like a yo-yo for the past few years and may be in for more of the same. Recovery from the early 1975 rock bottom was rapid, and, until the summer of 1976, orders exceeded sales. Some companies increased personnel and investment, while others felt that the boom was transient.

The problem is that, when other electronics sectors start sneezing, the components sector catches cold. The drop in demand for CB transceivers and calculators hurt, although it may pick up somewhat this year. Sales of TV sets are also expected to remain flat this year. So components suitable only for a single application, such as 40-position switches and quartz crystals for CB sets, have been hit hardest. With other components, manufacturers have been able to realign to some extent and more nearly balance demand and supply.

Yet the overall result has been sharp ups and downs. With business expectations up this year, components companies could again overexpand and follow a quick rise with a fast fall.

#### COMPUTERS\_

### Domestic firms slug it out with U.S. invaders

The Japanese computer industry is alive and well, which this year is news. A year ago, the six domestically owned computer mainframe companies were bracing for almost complete liberalization of the domestic market. They feared that International Business Machines Corp. and other U.S. firms would take over larger market shares.

For various reasons, the Japanese makers (guided by the Ministry of International Trade and Industry into three separate joint ventures) not only survived, but prospered [*Electronics*, Nov. 25, p. 84]. Domestic dataprocessing and office-equipment sales rose by some 18% to \$3.67 billion and should gain another 18% to \$4.34 billion this year, according to the *Electronics* survey. These are relatively modest gains, however, compared with those of four and five years ago. That fact is a partial explanation for the Japanese firms' retention of their estimated 56% share of the domestic market. Another factor was that the joint ventures of Fujitsu Ltd. and Hitachi Ltd., Nippon Electric Corp. and Toshiba Ltd., and Mitsubishi Electric and Oki Electric were ready with systems competitive with the IBM System 370. In addition, IBM did not have the production capacity and software support to take over the Japanese domestic market. At any rate, the firm has repeatedly emphasized that it has no such intentions.

Although the total data processing market is moving up slowly, there are certain hot spots such as data entry equipment, up 35% last year and expected to jump another 21% this year. After a slow start, point-of-sale equipment, which includes electronic cash registers and bank cash dispensers, has started to move and should grow by almost 39% in 1977.

According to Takachiho-Burroughs Co., there now are 7,000 cash dispensers installed or on order in Japan. Recently, the telephone company set up a new operation to handle cash dispensers from 54 participating banks to numerous terminals in stores, supermarkets, airports, and the like. It promises to be a good source of sales.

The next new market, just taking shape in Japan, will be word-processing systems. Handling correspondence in this way can be difficult in Japan because of the complexity of mechanizing the written language.

#### COMMUNICATIONS

## Phone company's troubles take their toll

The course of capital spending at the Nippon Telegraph and Telephone Public Corp. is a vivid example of the troubled times in Japan. For years a surefire source of steadily expanding business for communications-equipment makers, NTT's spending program was scuttled first by the oil crisis and in 1976 by the Lockheed payoff scandal. Its budget was cut for the first time since Japan's postwar economic explosion began.

The oil crisis raised operating costs and left less money in the budget for equipment purchase. The Lockheed scandal paralyzed the government, delaying passage of rate increases needed to pay for projects. Before the rate bill was passed in November, NTT had to cut spending plans twice during 1976. Deferred equipment purchases ranged from technically simple telephone instruments to the highly sophisticated electronic exchanges. NTT's original five-year plan for this period called for the installation of 370 electronic telephone exchanges. After the oil shock, the figure was revised downward to 300, with 80 units to be installed in fiscal 1976. But the worsening financial situation caused another revision of the year's plans to 70 at the beginning of 1976, and delay in passing the rate bill caused further downward revision to only 50 exchanges. Now that purchases are picking

up, they will include a different mix of technology than planned. For example, exchanges in which core and wire memories have been replaced by 4-k n-channel metaloxide-semiconductor ICs are scheduled for field trial this year, with the complete changeover at the beginning of 1978. The new exchanges should cut system cost 20%.

Facsimile transmission keeps gaining in Japan. Domestic sales in 1976 exceeded \$50 million, and 35% growth to almost \$92 million is expected this year.

#### INDUSTRIAL Capital lack hinders growth

Industrial controls made a 14% recovery last year to \$883.1 million but should regain more strength, growing by 24% to \$1.09 billion. Process controls, the largest segment of the industrial market, was still below the 1974 peak in real dollars, and, despite a gain this year, will not return to it.

Capital investment in many industries using these controls is at a low level, compared to the growth period before the oil crisis. In fact, capacity in many sectors is excessive. If the major industries do not return to a high growth rate, there cannot be much expansion of industrial instrument and test-equipment use. Present industrial markets are primarily for replacement, pollution abatement, safety enhancement, and small expansion.

In 1976, companies finally began to sell previously announced microprocessor-based systems. Yokogawa Electric Works Ltd. claims to have sold 29 of its 32-loopper-microprocessor Centum systems, with the average installation controlling 50 loops and selling for slightly more than \$175,000.

Yamatake-Honeywell claims only between 10 and 20 sales of its TDCS systems, jointly developed with Honeywell in the U.S. But it claims a larger dollar total for these sales than Yokogawa. The company says the eightloop-per-microprocessor systems go mostly to large capital-investment projects.

Toshiba, which also uses an eight-loop-per-microprocessor design in its Tosdic system, has developed a design suitable for systems ranging in size. Hokuskin took a different route that led to October's announcement of its 900/TX system, a year or more later than other companies. The system is designed for a variable number of loops per microprocessor, depending on the work load of each of the loops.

Sometimes new business appears unexpectedly. For example, Konishiroku, Japan's No. 2 film manufacturer, decided to offer color film with 24 frames and needed new automated processing equipment. And Fuji Film, the No. 1 maker, had to buy new equipment to compete.

### INSTRUMENTS Consumer gains help sales

The *Electronics* market survey shows that test-equipment sales rose about 9% last year to \$358.5 million and will rise another 10% to \$395.7 million this year. This does

not represent new highs for the industry, but rather the start back toward peak revenues last achieved in real dollars during 1973. The recovery was not evenly spread among products or manufacturers, though.

Leading the increase were sales of test equipment used for consumer goods exported to the U.S. and elsewhere, especially sales to CB manufacturers. Takeda Riken sold more spectrum analyzers than in 1975, and Matsushita Communication Industrial Co. says that it did well 50-channel synthesizers and other CB test equipment. But Yokogawa Electric says it sold more panel meters for bench and laboratory power supplies than its customers sold to CB manufacturers.

In the microwave field, Yokogawa-Hewlett-Packard is starting to sell \$15,000-to-\$35,000 instruments, a class it could not previously move. Yet it finds selling low-priced digital multimeters and probes to be a problem, because the prices have dropped too low to make it worthwhile for salesmen to hawk them to customers.

Matsushita, on the other hand, has high hopes for its low-priced 7-to-10-megahertz oscilloscopes designed with a short CRT having a wide deflection angle [*Electronics*, Oct. 14, p. 17E]. It plans to produce them at a rate of 1,000 units per month, several times the usual rate. In general, oscilloscope prices are down, and there is more demand for inexpensive types, with increased competition from companies that used to make hobby or service equipment.

### DEFENSE AND SPACE\_\_\_\_\_ Major buys, but not in 1977

Japan's cabinet and the National Defense Council have approved an "outline of the national defense plan" as a follow-on to the fourth five-year plan, which ends March 31. It stresses quality rather than quantity. In fact, the number of aircraft will probably be reduced with the phaseout of Korean-War-vintage F-86s. The Lockheed payoff scandal that rocked the government had less effect on defense spending, with attention focusing on civilian aircraft purchased by All Nippon Airways.

The major new weapons systems to be considered during the early years of the new plan include the FX fighter, most likely the United States F-15; an aircraft early-warning system, probably from Grumman, and an antisubmarine system, which could be the Lockheed P3C. In general, systems of this nature start with parts supplied from America and proceed to almost complete domestic production. Even if they are included in the budget for fiscal 1977, big spending will undoubtedly be deferred to subsequent years.

The Japanese Defense Agency has in its budget a request for one fixed three-dimensional radar from Mitsubishi for about \$7 million and one transportable 3-d radar from Nippon Electric for about \$6.3 million.

The National Space Development Agency has asked for an increase in funds of 15% over the \$132.9 million it received during fiscal 1976 for 1977 operations. If approved, it would make the agency's budget third behind the United States and European agencies in the non-Communist world.

## JAPAN/EUROPE MARKETS FORECAST 1977

			JAPAN		WEST EUROPE		PE	
		1975	1976	1977	1975	1976	1977	
	COMPONENTS, TOTAL (millions of dollars)	3,735.5	4,867.4	5,487.6	5,000.4	5,661.4	6,371.9	
	PASSIVE AND ELECTROMECHANICAL	1,801.9	2,415.5	2,685.9	2,685.3		3,294.2	
	Capacitors, fixed Capacitors, variable	405.6 30.0	559.8 46.6	632.8 47.4	546.6 39.7	618.1 44.2	701.2 46.4	
	Connectors, plugs, and sockets	68.8	93.0	102.6	300.7		373.8	
	Filters, networks, and delay lines Loudspeakers (OEM type)	128.3	168.3	187.7	57.8 137.3		70.9 162.7	
	Microphones (OEM type)	38.8	51.1	55.4	34.0	38.1	42.0	
	Microwave components Potentiometers, composition	117.8	174.0	202.8	21.6 120.1	22.7 136.9	24.7 144.5	
	Potentiometers, wirewound	15.6	22.4	25.5	81.8		107.0	
	Printed circuit boards	172.1	233.9	264.0	280.1 35.9		348.3 44.0	
	Quartz crystals (including mounts and ovens) Relays (for communications and electronics)	149.8	164.0	181.3	256.5		294.4	
	Resistors, fixed (including wirewound)	129.3	169.3	173.4	229.6	253.3	271.0	
	Resistors, nonlinear Servos, synchros, and resolvers	12.6	14.0	14.7	27.6 50.2		33.7 64.7	
	Switches (for communications and electronics)	122.7	176.0	193.4	156.5		192.9	
	Transducers (pressure, strain, temperature, etc.) Transformers, chokes, coils, TV yokes, and flybacks)	7.7 402.8	8.0 535.1	8.4 596.5	309.3	336.6	371.8	
	SEMICONDUCTORS, DISCRETE, TOTAL Microwave diodes, all types (above 1 GHz)	561.2 7.8	<b>698.2</b> 7.6	<b>800.7</b> 9.0	<b>644.8</b> 11.1	<b>717.8</b> 12.4	816.9 14.8	
	Rectifiers and rectifier assemblies	115.3	134.1	145.1	116.7		157.4	
	Signal diodes (rated less than 100 mA, including arrays)	53.0	83.9	115.4	62.0		74.8	
	Thyristors (SCRs, four-layer diodes, etc.) Transistors, bipolar power (more than 1-W dissipation)	28.9 117.5	35.4 146.1	34.7 162.6	64.8 119.0		84.1 153.8	
	Transistors, bipolar small signal (including duals)	206.6	251.4	276.2	210.1		249.1	
	Transistors, field-effect (power and small-signal)	6.6	8.7	11.9	7.2		12.4	
	Tuner varactor diodes Zener diodes	10.8 14.7	11.4 19.6	22.6 23.2	18.4 35.5	21.3 39.7	24.1 46.4	
	SEMICONDUCTORS, INTEGRATED CIRCUITS, TOTAL	554.7	816.5	970.9	496.9	620.2	765.3	
	Hybrid ICs all types	43.9	57.3	64.8	490.9	59.3	69.1	
	Linear ICs (except op amps)	85.8	124.0	146.2	115.9	131.7	151.4	
	Op amps (monolithic only) Logic circuits, bipolar	11.5 97.8	17.7 110.8	14.9 136.1	26.1 140.9	30.0 164.8	33.8 189.6	
	Logic circuits, MOS and C-MOS	81.0	106.6	133.1	45.2		88.6	
	Memory circuits, bipolar	10.7	13.9	17.1	18.5	24.5	32.5	
	Memory circuits, MOS and C-MOS (except microprocessors) Microprocessors (includes CPU, memory, and I/O chips)	56.5 17.1	95.5 26.9	133.3 33.6	53.9 9.9		88.3 40.5	
	Calculator chip sets	92.6	110.7	118.3	10.8		18.8	
	Watch and clock chip sets	8.3 49.5	13.8 139.3	20.2 153.3	5.6 21.0	11.0 29.8	18.1 34.6	
	Other special-purpose circuits	49.5	139.3		21.0			
	SEMICONDUCTORS, OPTOELECTRONIC, TOTAL	150.8	151.8 17.6	184.0	<b>58.3</b> 17.1		86.6	
	Circuit elements (photoconductive cells, photodiodes, etc.) Discrete light-emitting diodes	12.4 16.6	21.6	24.4 28.3	17.1	20.2 15.5	24.5 20.6	
	Readouts	119.9	109.3	127.0	27.9	32.5	38.7	
	Photovoltaic (solar) cells	1.9	3.3	4.3	1.0	1.6	2.8	
	TUBES, TOTAL Cathode-ray tubes (except for TV)	666.9	785.4	846.1	1,115.1	-1	1,408.9	
	Camera tubes and image intensifiers	3.9 20.4	3.9 21.0	4.0 22.1	25.9 45.6	29.2 52.1	33.0 59.8	
	Power tubes (below 1 GHz), vacuum, total	30.1	30.1	30.1	60.9	64.7	69.8	
	Power tubes (below 1 GHz), gas or vapor Microwave tubes, total	7.0	6.9 48.0	6.9 52.4	19.6 79.1	20.9 87.0	22.7 94.6	
	Cooker magnetrons	35.0	33.0	36.7				
	Receiving tubes	12.8	9.0	8.8	64.5	60.2	53.7	
	TV picture tubes, black and white TV picture tubes, color	39.6 504.1	43.4 623.1	44.2 677.6	106.4 713.1	97.5 872.4	89.3 986.0	
-								
	EQUIPMENT, TOTAL (millions of dollars)	10,497.1	11,671.5	13,661.6	19,394.0	21,411.5	23,682.0	
	CONSUMER, TOTAL	4,444.2	4,730.6	5,446.6	6,165.1	6,700.8	7,121.4	
	Audio tape recorders and players Citizens' band transceivers	537.6 4.7	603.8 5.8	635.6 6.8	493.8	506.2	521.0	
	Electronic ranges (microwave ovens)	284.2	285.6	312.7				
	Hi-fi equipment	584.6	772.4	900.9	710.7	769.0	851.1	
	Musical instruments (organs, electric guitars, etc.) Phonographs and phono radio combinations	160.0 285.1	178.3 200.9	189.3 166.7	333.3	354.5	366.5	
	Pocket calculators (four-function, personal)	196.0	149.5	139.3				
	Radios (including car radios) Radio/recorder combinations	170.6 363.8	182.8 347.2	185.6 359.1	714.7 322.9	760.2 351.1	777.7 369.4	
	TV sets, black and white	87.0	82.8	84.5	722.5	701.3	669.3	
	TV sets, color	1,582.5	1,671.9	1,766.0	2,867.2	3,258.5	3,566.4	
	Video games Video tape machines (consumer)	67.0	94.7	358.7 115.3				
	Watches and clocks, electronic	121.1	154.9	226.1				

		JAPAN		۷	VEST EURO	PE
	1975	1976	1977	1975	1976	1977
COMMUNICATIONS, TOTAL	1,442.0	1,567.4	1,867.5	3,940.3	4,334.7	4,944.3
Broadcast	37.4	55.3	63.0	121.8	128.5	131.8
Cable TV	11.1	11.2	12.1	30.5	39.2	32.5
Closed-circuit TV	16.6 67.8	18.8 69.2	21.6 73.8	80.7 89.1	83.2 107.8	97.7 125.2
Data communications Facsimile terminals	40.1	53.2	71.8	09.1	107.0	125.2
Intercoms and systems	23.7	26.6	36.8	109.6	118.3	128.4
Laser communications	0.0	1.0	12.3			
Microwave relay	99.9 116.2	118.4 122.0	128.9 138.5	154.6 307.3	171.2 327.4	188.2 366.6
Navigation aids, except radar Paging (public and private)	34.3	38.5	45.1	16.6	19.4	22.3
Radar (airborne, ground, and marine)	88.0	94.3	104.2	575.9	632.9	714.1
Radio communications, except broadcast	365.8	400.7	477.0	656.7	720.5	828.4
Telephone switching, PABX <sup>1</sup>	75.6	88.8	124.1	494.1	525.4	580.9
Telephone switching, public <sup>1</sup> Telephone and telegraph carrier	155.0 292.0	163.7 283.8	223.0 308.9	379.0 892.7	493.8 927.5	687.1 989.2
Video recorders and players (non-consumer)	18.5	21.9	26.4	31.7	39.6	49.9
COMPUTERS AND RELATED EQUIPMENT, TOTAL	3,119.4	3,673.7	4,336.6	6,439.2	7,285.0	8,203.9
Data processing systems, total <sup>2</sup>	1,959.4	2,271.9	2,633.4	3,379.1	3,821.9	4,286.8
Microcomputers (basic chassis value less than \$1,500)	31.8	39.5	53.5			
Mini (system value less than \$50,000)	117.3	158.0	276.6	299.8 717.4	346.7 822.4	381.4 895.9
Small (up to \$420,000) Medium (up to \$1,680,000)	350.8 501.8	406.1 534.8	481.1 578.7	1,289.3	1.430.5	1,542.1
Large (up to \$3,360,000)	625.9	732.5	746.2	669.7	755.5	872.9
Giant (more than \$3,360,000)	331.8	401.0	497.3	402.9	466.8	594.5
Add-on memories	62.2	69.9	78.1	81.3	92.7	106.4
Data acquisition	64.3 222.7	60.7 292.4	67.5 377.3	129.2 558.5	136.3 626.2	137.1 704.9
Data entry/output Data storage	390.2	474.9	503.1	1.142.1	1.260.3	1.368.0
Data terminals	228.5	271.6	384.6	293.6	372.4	465.4
Electronic office equipment	153.6	186.9	229.7	786.5	880.7	998.1
Billing and accounting machines	68.5	73.7	98.0	487.3	550.9	619.7 281.5
Calculators Office type	85.1 54.2	113.2 67.7	131.7 72.1	228.9 143.8	255.5 156.2	166.6
Scientific type	30.9	45.5	59.6	62.2	70.6	80.6
Point-of-sale	38.5	45.4	62.9	68.9	94.5	137.2
INDUSTRIAL, TOTAL	776.0	883.1	1,093.2	1,302.8	1,398.3	1,526.7
Industrial X-ray inspection and gauging				54.6	58.1	61.1
Machine tool controls	100.4	174.0	200.0	88.7	97.6	106.1
Motor controls Photoelectric controls	122.4	174.8	209.8	45.3	49.1	54.7
Pollution monitoring	66.4	108.4	157.3	24.1	26.3	29.2
Process-control systems	528.0	533.2	652.7	1,020.3	1,092.9	1,195.3
Ultrasonic cleaning and inspection Welding (with electronic controls)	59.2	66.7	73.4	19.2 50.6	20.2 54.1	21.8 58.5
MEDICAL, TOTAL	270.0	304.0	340.0	790.1	873.3	990.6
Diagnostic equipment, except X-ray Patient-monitoring	72.6	86.0 19.0	103.3 21.4	183.3 67.4	198.9 75.7	220.8 77.6
Prosthetic	14.8	16.1	17.7	53.0	58.6	61.6
Surgical support	3.9	4.5	5.1			
Therapeutic, except X-ray	6.5	7.5	8.4	38.5	44.1	50.2
X-ray equipment, diagnostic and therapeutic	155.5	170.9	184.1	447.9	496.0	580.4
POWER SUPPLIES, TOTAL	87.9	119.3	132.5	231.3	250.1	270.8
Bench and lab Industrial heavy-duty	14.0 16.2	23.5 17.7	27.2 19.6	21.0 65.2	22.9 70.9	24.6 77.1
OEM and modular	57.7	78.1	85.7	145.1	156.3	169.1
TEST AND MEASUREMENT, TOTAL	328.6	358.5	395.7	525.2	569.3	624.3
Amplifiers, lab type	6.0	6.4	7.2	9.0	9.3	9.9
Analog voltmeters, ammeters, and multimeters	14.5	15.7	17.8	27.6	27.9	28.3
Analytic instruments, research or clinical	154.8	161.8	175.8	42.5	40.0	F4.0
Automatic test equipment (IC, component, and board) Calibrators and standards, active and passive	11.3 8.7	14.4 8.9	16.1 9.9	43.5 16.1	48.9 17.2	54.9 18.2
Counters and timers	8.2	9.6	11.1	39.7	41.5	44.4
Digital multimeters	7.1	8.2	9.3	38.2	42.2	47.9
Microwave test instruments	7.7	7.9	7.9	42.0	47.3	53.4
Oscillators Oscillators and accessories	8.0 31.6	8.9 36.9	9.8 41.0	18.1 95.4	19.2 102.5	20.0 111.7
Panel meters	27.0	30.9	34.8	35.6	37.3	41.4
Phase measuring equipment	1.4	2.1	2.4			
Power meters	2.9	3.5	4.0			104.1
Recorders	19.9 10.6	21.7 11.6	23.7 12.5	89.2 33.8	96.8 36.6	104.1 40.2
Signal generators, analog Signal generators, synthesizer	4.3	4.7	5.1	33.8 12.3	14.6	40.2
Spectrum analyzers (audio to 1 GHz)	4.6	6.2	7.3	24.7	28.0	32.5
AUTOMOTIVE, TOTAL	29.0	34.9	49.5			_
NOTOMOTITE, IVIAL	23.0	54.5	43.5			

<sup>1</sup>Electronic or semielectronic, <sup>2</sup>Includes stand-alone minicomputers but not computers that are integral parts of process-control and similar systems. --- No estimate available.


Figures in this chart are based on inputs obtained from an 11-country survey made by *Electronics* in September and October 1976. They show consensus estimates for consumption of components, valued at factory prices, used to produce equipment for both domestic and export markets and for consumption of electronic equipment, with domestic hardware valued at factory sales price and imports at landed cost.

#### **Problem:**

You need more than a card frame.

#### Solution:

See Bud's new system. It not only provides card carrying capacity, but also affords modular packaging.



Our new modular packaging system is the most versatile on the market. We know you'll agree when you see it. Eight sizes take 44 different size modules. Yet, the design is simple. Components are easily assembled, easily modified. Your Bud representative will demonstrate it anytime. YOUR PROBLEM IS SOLVED!

### Call toll free:

Palatine

Peoria

(800) 321-1764 for more facts. In Ohio, (800) 362-2265.

ALABAMA Birmingham James W. Clary Co. 205-322-2486

ARKANSAS Little Rock Carlton Bates Co. 501-562-9100

CALIFORNIA Chatsworth Westates Electronics Corp 213-341-4411 Los Angeles Radio Product Sales, Inc. 213-748-1271 Mountainview Elmar Electronics, Inc. 415-961-3611 Riverside Electronic Supply 714-787-9220

COLORADO Denver Electronic Parts Co. 303-744-1992 Newark Electronics 303-757-3351

FLORIDA Orlando Hammond Electronics, Inc. 305-849-6060

GEORGIA Atlanta Lykes Electronics 404-355-2223

**ILLINOIS** Chicago Newark Electronics 312-638-4411

Electronics / January 6, 1977

#### Now in stock at your Bud distributor. **Call for a demonstration today!**

**Ohm Electronics** 312-359-5500 Klaus Radio, Inc. 309-691-4840

INDIANA Indianapolis Graham Electronics Supply, Inc. 317-634-8486 Ra-Dis-Co., Inc. 317-637-5571

**KANSAS** Wichita Radio Supply Co., Inc. 316-267-5213

LOUISIANA Lafavette Ralphs of Lafayette, Inc. 318-234-4507

MARYLAND Gaithersburg Pioneer/Washington Electronics, Inc. 301-948-0710 Rockville Capitol Radio Wholesalers, Inc. 301-881-2270

MASSACHUSETTS Dedham Gerber Electronics, Inc. 617-329-2400 West Newton A. W. Mayer Co. 617-277-3577

MICHIGAN Ann Arbor Wedemeyer **Electronic Supply** 313-665-8611 Detroit **RS** Electronics 313-491-1000 Livonia Pioneer/Michigan 313-525-1800

MINNESOTA St. Paul Gopher Electronics Co. 612-645-0241

MISSOURI Kansas City Walters Radio Supply, Inc. 816-531-7015

NEW MEXICO Albuquerque Walker Radio Co. 505-247-2288

NEW YORK Binghamton Harvey Federal Electronics 607-748-8211 E. Farmingdale Harrison Electronics 516-293-7990 Lynbrook, L.I. Peerless Radio Corp. 516-593-2121

NORTH CAROLINA Winston-Salem Kirkman Electronics, Inc. 919-722-9131

OHIO Cleveland Pioneer/Cleveland 216-587-3600 Cincinnati Hughes-Peters, Inc. 513-351-2000 Columbus Hughes-Peters, Inc. 614-294-5351 Dayton Pioneer/Dayton 513-236-9900 Solon Radio & Electronic Parts Corp. 216-248-8900

#### OKLAHOMA

Tulsa **Oil Capitol** Electronics Corp. 918-836-2541

#### PENNSYLVANIA Allentown

A. A. Peters, Inc. 215-434-5237 Montgomeryville Pyttronic Industries, Inc. 301-792-7000 Philadelphia Almo Electronics Corp. 215-698-4000 Pittsburgh Cam/RPC Electronics 412-782-3770 Pioneer/Pittsburgh 412-782-2300

BUD RADIO, INC.

Willoughby, Ohio 44094

SOUTH CAROLINA Columbia Dixie Radio Supply Co., Inc. 803-779-5332

#### TENNESSEE

Memphis **Bluff City Electronics** 901-725-9500 Nashville Electra Distributing Co. 615-329-3971

TEXAS

Dallas Wholesale **Electronic Supply** 214-824-3001 Ft. Worth Swieco, Inc. 817-335-6521 Houston Harrison Equipment Co. 713-652-4750 San Antonio Sherman Electronics Supply, Inc. 512-224-1001 UTAH Salt Lake City Standard Supply Co., Inc. 801-466-3371

VIRGINIA Charlottesville Virginia Radio Supply Co., Inc. 804-296-4184

#### WASHINGTON

Seattle Almac/Stroum Electronics, Inc. 206-763-2300

#### **Designer's casebook**

#### Gates convert J-K flip-flop to edge-triggered set/reset

by David L. DeFord Colorado Video Inc., Boulder, Colo.

Set/reset flip-flops with edge-triggered inputs are not readily available in the common logic families, but can be built with a few standard gates and a J-K flip-flop. Both positive- and negative-transition triggering are easily configured with the use of NOR and NAND gating, respectively.

In the schematic below, when the flip-flop is triggered by an active transition at the set (S or  $\overline{S}$ ) input, that input is disabled and the reset (R or  $\overline{R}$ ) input is enabled. The flip-flop can then change state only upon an active transition at the reset input, and once this occurs, the set input is again enabled, completing the cycle.

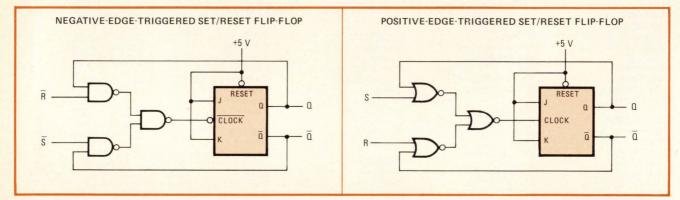
As with all logic circuits, certain minimum pulse widths and timing restrictions must be observed. The input signal must remain stable following an active transition until the new outputs of the flip-flop have settled on the gate inputs. Using standard transistortransistor-logic devices, the minimum pulse width for the negative-edge-triggered inputs is 65 nanoseconds in the worst case, but typically about 32 ns. In the positiveedge-triggered configuration the worst-case value is 77 ns, but typically 40 ns.

If low-power Schottky TTL is used, the worst-case minimum pulse width is reduced to 45 ns for both circuits and a typical value might be about 25 ns.

Since specifications vary between manufacturers, the minimum pulse widths may be calculated from the actual propagation delays to logic-1  $(t_{pd1})$  and logic-0  $(t_{pd0})$  levels of the individual gates and flip-flops. The formulas for the negative- and positive-edge flip-flop are:

- $t_{w(min)} = t_{pd1}(NAND) + t_{pd0}(NAND) + t_{pd0}(FF)$
- $t_{w(min)} = t_{pd1}(NOR) + t_{pd0}(NAND) + t_{pd1}(FF)$

Failure to observe the minimum pulse widths can result in extra pulse inputs to the J-K flip-flop, returning it prematurely to its original state. In addition, the set and reset pulses should be separated by at least a minimum pulse-width spacing, since neither of the inputs has priority, and erroneous triggering may otherwise result.



**Getting the edge.** Negative- or positive-edge-triggered R/S flip-flops can be made by adding NAND or NOR gates to a J-K flip-flop. The flip-flop at left must be negative-edge triggered, like the 7473, while the unit at right must be positive-edge triggered, like the 7470.

# Multiplexer chip forms majority-vote circuit

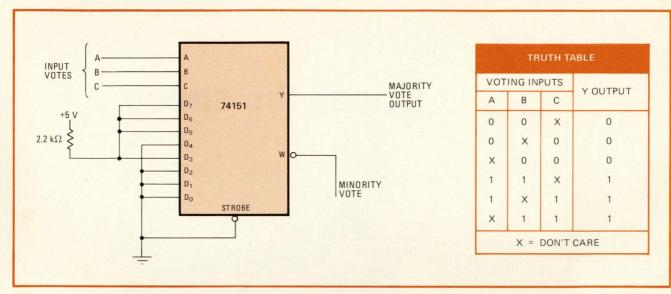
by Edwin P. Crabbe Jr. GTE Automatic Electric Laboratories, Northlake, III.

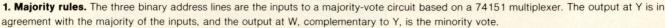
□ An eight-channel digital multiplexer chip such as the 74151 can make an efficient three-input majority-vote circuit in which the output-logic level always agrees with the majority of the input levels. The uses of such a circuit range from the innocuous—decision making for electronic games—to the critical—reliability enhancement of triply redundant fail-safe systems.

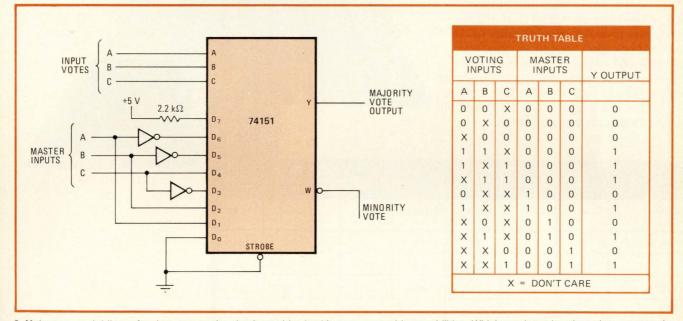
As shown in the schematic of Fig. 1, the votes are registered at data-select lines A, B, and C of the multiplexer, and the data inputs,  $D_0 - D_7$  are wired so as to produce an output at Y in accordance with the truth table.

With the addition of a few inverters, the system can be equipped with a master override, vesting any of the three voters with the power of veto. Figure 2 details the setup. A logic 1 at master-input A causes an output in agreement with the A vote, regardless of the votes of B and C. Similarly, a logic 1 at master-input B effects an output equal to B's vote, and so on. With all the master inputs low, the output is again the majority of the inputs. only memory, as majority-vote circuits cannot be cascaded.  $\Box$ 

Systems with more than three voting inputs can only be practically implemented with a programable readDesigner's casebook is a regular feature in *Electronics*. We invite readers to submit original and unpublished circuit ideas and solutions to design problems. Explain briefly but thoroughly the circuit's operating principle and purpose. We'll pay \$50 for each item published.







2. Veto power. Adding a few inverters to the circuit provides it with master-override capabilities. Whichever input is selected as master, the output always agrees with the vote of that input, regardless of the votes of the other two.

# Simple logic single-steps SC/MP microprocessor

by Richard Gersthofer Industrial Automation and Research, Vancouver, B. C. Single-cycle and single-instruction processing capability in a microprocessor system is invaluable for hardware troubleshooting as well as program debugging. An easyto-build controller provides this capability.

When the mode switch of the controller is set to single cycle, all the stages of instruction processing may be observed by monitoring the logic states of the pins on the microprocessor chip. Alternatively, in the single-instruc-

# Who's the performance winner in 16k and 32k memory systems?

### Check the specs.

Fabri-Tek has packed more speed and total performance into single-board 16K and 32K memory systems than anybody else in the business. Compare our 696 and 698 systems against the competition, and you'll see what we mean. We'll not only beat them in specificationswe're the only company that offers you total upward compatibility to 32K. At competitive prices, too. It's what you'd expect from a company with years of leadership in the memory business. Go with the winner-call us today for the best in both off-the-shelf and custom memory systems.

FAB TE			EM	IM	DAT PRODU		DATARAM		
MODEL	696	698	Micro 3000 D.D.	Micro 3000 Q.D.	Store 1680		DR-103	DR-103	
MEMORY SIZE	16K	32K	16K	32K	16K	32K	16K	32K	
CYCLE TIME	650	650	650	850	650		650	750	
ACCESS TIME	250	250	270	300	280		265	300	
PHYSICAL SIZE	11.75x15.4 x1.0	11.75x15.4 x1.0	11.75x15.4 x1.0	11.75x15.4 x1.0	11.75x15.4 x1.0		11.5x13.7 x1.0	11.5x13.7 x1.0	
COMPATIBILITY 16K TO 32K	YES		YES NO		NO		NO		



5901 South County Road 18 • Minneapolis, MN 55436 • (612) 935-8811

SALES **OFFICES:**  Boston (617) 969-5077 Pennsauken, N.J. (201) 222-6250

Chicago (312) 437-4116 Dallas (214) 234-8438 Hawthorne, Calif. (213) 973-0484

San Jose, Calif. (408) 246-8391

Minneapolis (612) 935-8811

108 Circle 108 on reader service card

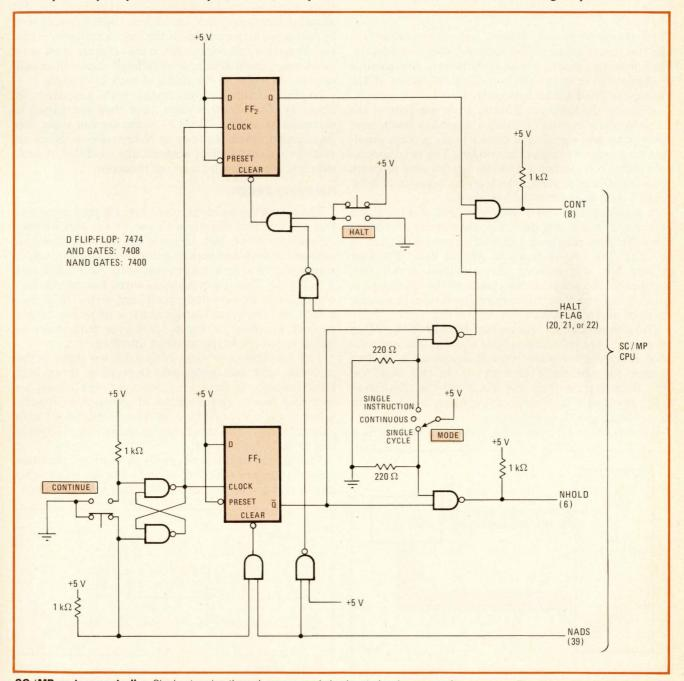
Electronics / January 6, 1977

tion mode, only the effects of each instruction may be observed.

Designed for use with the SC/MP central processing unit, the controller requires no initialization. As shown in the figure, the circuit has HALT and CONTINUE push buttons, in addition to switching between single-cycle, single-instruction, and continuous modes. Program execution may be halted with the push button or under software control by pulsing the halt flag line.

In the single-cycle mode, the continue input line, CONT, of the CPU is held at logic 1. This enables normal execution of the program stored in external memory. The input/output cycle extend input, NHOLD, is kept at logic 0. Pressing the CONTINUE button toggles the first flip-flop,  $FF_1$ , driving the NHOLD high, and permitting program execution. After executing one cycle, the CPU resets  $FF_1$  by pulsing the address strobe output line, NADS, sending the NHOLD low again. The cycle time requires only a few microseconds.

In the single-instruction mode, the NHOLD line is held at logic 1 while the CONT line is kept at logic 0. Pressing the continue button toggles the second flip-flop,  $FF_2$ , driving the CONT line high, and the CPU continues execution. After completion of one instruction, the processor resets  $FF_2$  by pulsing its NADS line. CONT goes low until the CONTINUE button is again pressed.



SC/MP system controller. Single-stepping through a program helps locate hardware or software errors. Circuit runs the microprocessor in single-cycle, single-instruction, or continuous mode, controlled by two push buttons. Halt may also be facilitated under software control, by having the SC/MP central processing unit pulse its halt flag line.

# **MICPOPPOCESSOPS** in action

# Chip scans keyboard without hardware interface

by Dan Hammond Mostek Corp., Carrollton, Texas

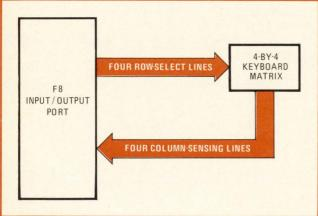
 $\Box$  Hardware to mate keyboards and microprocessors is like the grease that oils the squeaky wheel—necessary, but it would be nice to get along without it. It is possible to eliminate the hardware by taking advantage of the software of the F8 microprocessor.

Scanning the keyboard directly from one port of the microprocessor even can identify a single key touch from multiple closure signals and can correctly process simultaneous touches of more than one key. The microprocessor's secret is its software and the bidirectional property of its input/output ports, which allows transfer of 8-bit parallel data to or from the keyboard.

In scanning the 4-by-4 switch matrix of Fig. 1, the F8's central-processing-unit chip turns on one of the four row-select bits, supplying a ground return for one row of switches. The CPU then senses column data. The four column bits will indicate the condition of all four switches in the selected row. Each of the four rows is selected, one at a time, to continously provide the current status of all 16 switches.

The column data is transmitted through 4 bits of an I/O port to the CPU's accumulator register. The accumulator is an 8-bit register that functions as a holding register for arithmetic or logic or, in this case, I/O operations. Data in the accumulator may be transferred to the CFU's 64 8-bit scratchpad registers, which are the basic memory in this application.

Bounce, or multiple momentary switch closures, is a



**1. Scanning the keys.** With one F8 port, a 16-switch keyboard can be scanned with no external hardware. The bidirectional property of the F8 microprocessor's I/O ports makes this possible.

problem encountered with mechanical key switches. It produces the wave shapes of Fig. 2, rather than the step voltages desired. To prevent multiple detections of the switch closure, the bounce must be filtered out.

#### **Debouncing with software**

A conventional solution is to use a resistance-capacitance filter to try to eliminate it. However, the F8 scanning technique filters the switch bounce in software by taking multiple samples of the switch status to verify key depression and release. Since the software must scan all switches continuously, a scratchpad register (or half of one) can maintain the status of each key switch.

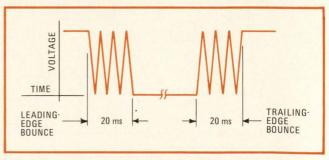
Another common requirement with keyboards is detection of all closures when more than one switch is depressed at a time. The F8's scanning can meet this requirement, which is known as N-key rollover. Since all switches are continuously scanned, the condition of each switch is always available to the processor.

#### Hardware design

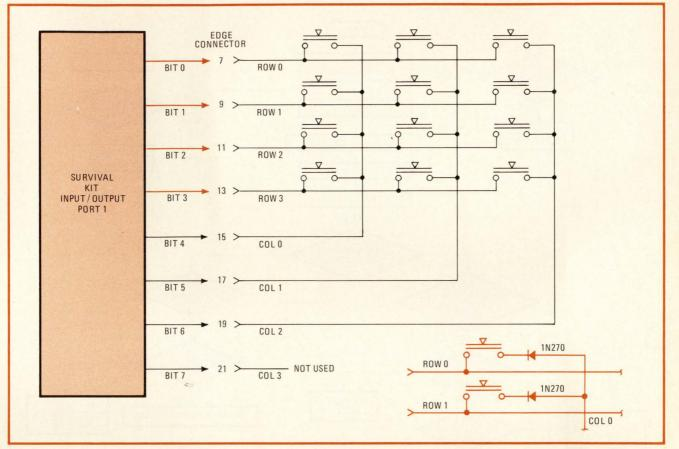
The 4-by-4 keyboard matrix of Fig. 1 is the largest one that can interface directly with one F8 1/0 port without external hardware. But, to prove out the hardware and software of keyboard scanning, the more popular 4-by-3 matrix was used in a breadboard with the F8 Survival Kit (Fig. 3). This is a completely wired microprocessor-evaluation kit on a printed-circuit card with a 3850 CPU, a 3851 PSU (program storage unit), a 3853 SMI (static memory interface), a static 1,024-byte random-access memory, and a teletype-terminal interface.

This breadboard provides N-key rollover input to the processor with one exception. Depressing three keys simultaneously to form an L configuration causes an erroneous input. The addition of germanium diodes, shown in the insert of Fig. 3 on the column pole of each switch, lets the microprocessor recognize this configuration as an N-key rollover.

To sense the condition of row 0, the software produces a hex 01 (binary 0000 0001) from storage in the CPU chip to Port 1. The state of bits 4, 5, and 6 (columns 0, 1,



2. Switch bounce. Mechanical key switches have more than one closure upon actuation or release. Ordinarily, RC filters are used to minimize bounce, but the F8's software scanning technique filters bounce by taking multiple samples of the switches' conditions.



3. N-key rollover. The F8 Survival Kit uses a scanning technique to sense key actuation, filter key switch bounce and to provide N-key rollover. To prevent an erroneous input when three keys are depressed simultaneously in an L configuration, one germanium diode should be added on the column pole of each switch, as shown in the inset. The diodes prevent a false logic condition.

and 2) will have a logic level of 1 when the respective switches in row 0 are closed and a logic level of 0 when open. The other three rows are read similarly. Since the F8's 1/0 ports contain internal pull-up resistors to account for logic 0 levels, no pull-up resistors need be wired to the key switches.

#### **Keyboard software**

Scratchpad registers of the CPU maintain the current status for each switch. When a switch is inactive, it has a status of 0 in its register. For the switch to be processed, three consecutive scans must show switch closure.

When a closed switch is first sensed, the CPU increments the register status from 0 to 1. In succeeding scans, software decisions either increment the status (if sensed to be closed) until it reaches 3 or reset it to 0 (if sensed to be open). The central processing unit then processes the switch closure, which, in this example, means the column number and row number are printed on the TTY terminal.

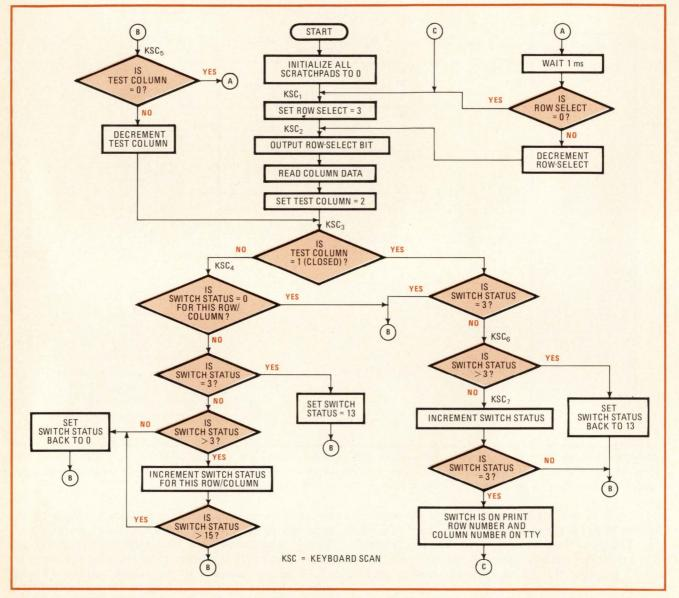
The register maintains a status of 3 until the first time the switch is sensed as being open. Then its status is set

to 13. Three consecutive scans with the switch open are necessary to get the switch back to inactive status (0). This is accomplished by incrementing the status (if sensed open) until it reaches 15 or resetting the status to 13 (if sensed closed). If the status reaches 15, the software resets it to 0. As long as bounce occurs, the status will remain at, or will be reset to, 13.

#### Software flow

The flow chart of Fig. 4 shows the software logic, and the software looping necessary to institute the full scanning program and is exactly equivalent to a 75-instruction program. At the end of each row scan, there is a 1millisecond delay that effects an interscan delay of 4 ms for each switch. To read a switch, it must be scanned at least three times. So it must be solidly on for 8 ms before being processed and solidly off 8 ms before becoming inactive. This insures that the switch status will only be processed once per depression. This debounce time sets the maximum keyboard entry rate for a given switch at one entry each 24 ms.

For some microprocessor applications, it may be



**4. Scan routine.** The F8's decisions and timing required for software sensing and debouncing of the 4-by-3 switch matrix proceed as shown. The KSC<sub>N</sub>, KSC<sub>N</sub>, KSC<sub>N</sub>, KSC<sub>2</sub> symbols are the keyboard scanning intervals used to sense the condition of a particular switch.

necessary to add more interfacing integrated circuits to expand the keyboard size. However, the basic principle of maximum use of software to avoid extra hardware still applies.

When more than 16 switches are needed in a keyboard, an additional chip must be used since the input/output ports on the F-8 are 8 bits. Adding a 4-to-16 decoder to select one of 16 rows permits scanning of as many as 64 switches.

Many off-the-shelf 4-by-3 and 4-by-4 keyboards have a common pole (the sense line). Such keyboards can be scanned with a 4-bit code selecting one of as many as 16 switches. The switch selection is decoded by a 4-to-16 decoder, which supplies a ground return to the selected switch. The CPU uses the common line to sense the condition of the switch and to transfer the data back through the 1/0 port to storage.

If more ports can be assigned to the keyboard interface, other options may become advantageous. For example, with two 8-bit ports, 16 switches can be read without scanning.

The basic requirements of sampling switch debounce and N-key rollover will remain in all three alternatives discussed. The best approach to a given design application will be determined by the system requirements and the architecture and software of the microprocessor.

### Ask CONTROL DATA for the new low cost, problem-free OEM companion to Cartridge Disk Drives.

The CDC® Model 9414 "Falcon" Fixed-Media Disk Drive offers 6000- hour MTBF. And you can pass the low-price-per-box advantage on to your customers! Available in 6 or 12 megabyte capacities

# We have it.

"Falcon" offers superior reliability (6000-hour MTBF) and maintainability. Here are just a few of the reasons why:

- No electrical adjustments anywhere in the unit! No operator intervention needed; the entire unit is software activated.
- Only four minor mechanical adjustments are possible – they may never be needed.
- No blower to make noise or use energy. Instead, the oversized air filter and dynamic air flow design provide a generous air supply – and greater reliability.
- Modular construction plus reliable "Winchester"-type spindle and carriage.

Use the "Falcon" Fixed Media Disk Drive in modules as your sole memory source with low-cost cassette or diskette input. Or, daisy chain it into your present system alongside more expensive removable-media drives.

But first, test evaluate it...compare it with competitive drives. Whether large OEM or small, you'll discover you can offer incredible reliability at lower cost—and that's a good offer any time!

Call (405) 946-5421 or return coupon to: Terry J. Hardie, Manager, Product Sales, Control Data Corporation, 4000 NW 39th Street, Oklahoma City, OK 73112. Tell me more about your OEM Falcon Fixed-Media Double-Density Disk Drive.

Ask the CDC OEM people

NAME	1990 1 1 1 1 1 1 1 1 1 1 1 1 1 1 1 1 1 1		TITLE				
COMPANY		ADDRESS					
CITY	STATE	ZIP	AREA CODE	PHONE			
I TAXABLE AND ADDRESS OF ADDRESS OF							

#### **GD** CONTROL DATA CORPORATION

#### Engineer's notebook.

#### Current indicator is overload-proof

by Henno Normet Diversified Electronics Inc., Evansville, III.

A current indicator, unlike a simple pilot light, always tells you when a device is drawing power. Just a few parts—a light-emitting diode, a low-voltage diode, and a transformer wound on a toroidal core—will build one that can indicate alternating currents of well over 100 amperes with impunity. This indicator draws negligible power itself and, not being in electrical contact with the line, is isolated from it by several thousand volts.

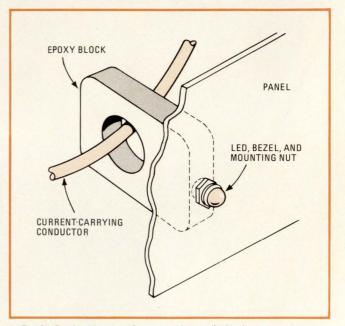
The transformer's primary winding is simply the current-carrying conductor passed through the hole in the toroid (Fig. 1). The secondary winding is approximately 200 turns of #28 AWG enameled wire, and it drives the LED directly. The low-voltage diode is inversely parallel to the LED, to protect it from the high reverse voltages that appear on alternate half cycles when the transformer is not loaded.

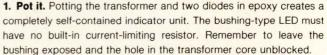
With the component values shown, the LED starts to glow with nearly 2  $\land$  flowing through the primary, and it reaches full brightness with roughly 10  $\land$ . As the current soars beyond 10  $\land$ , the transformer core saturates, and current in the secondary winding supplying the LED levels off at a safe value.

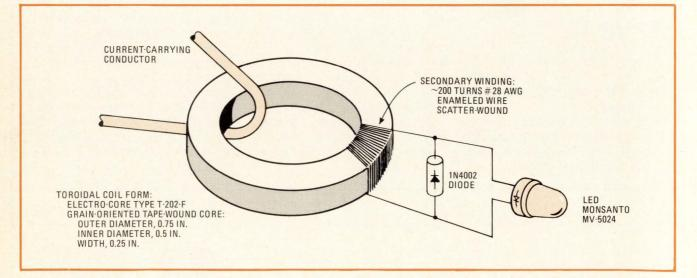
A more sensitive indicator can be obtained by increasing the number of primary turns. Five turns on the primary increases sensitivity five times.

For a practical housing, which makes the indicator easy to mount, pot the transformer and diodes in epoxy (Fig. 2). For this application, a LED with a threaded bushing such as a Dialco Diode-Lite should be used. In any event, when potting the circuit, take care to expose the threaded-bushing bezel of the LED and to leave the hole in the transformer unobstructed.

The switching threshold of the current indicator can be varied over a range of about 2 to 10 A by shunting the LED with a resistor of about 20 to 100 ohms. It should be noted that the current transformer is a far more efficient load indicator than a current shunt, which could dissipate as much as 30 watts when monitoring a 10-A current.







2. Overload-proof. Use of a simple current transformer, wound on a toroidal core, proofs this current indicator against burnout at currents as high as 100 amperes. Saturation of core limits LED current to safe value, and indicator is isolated from line by several thousand volts.

# Computer/cassette interface takes tone from clock

by Alan Sahakian Racine, Wisc.

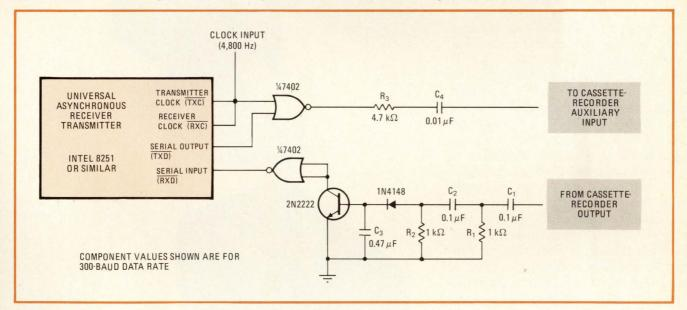
This computer/cassette-recorder interface, which simply gates a tone on and off, is far less expensive than conventional interfaces using frequency-shift keying. Although FSK systems afford the flexibility and reliability of two additional states—no carrier and both tones—this circuit's two states will suffice for many applications, such as microprocessor mass storage. And since it requires no tone generator, much less decoding circuitry, the design is cost-effective.

In the figure, a universal asynchronous receiver/transmitter (UART), which converts parallel microprocessor data to serial format and back again, is connected through a simple network to the cassette recorder. The UART used in this design must be compatible with transistor-transistor logic. A good choice is the Intel 8251, which is, in fact, a universal synchronous/asynchronous receiver transmitter. The tone recorded is actually the clock supplying the UART, an arrangement that not only reduces component count but serves to record the baud rate on the tape, and means that the circuit never requires adjustment or calibration.

In the record (or write) mode, the serial output of the UART switches the 4,800-hertz clock frequency on and off through a 7402 two-input NOR gate, and the  $R_3$ - $C_4$  combination couples and attenuates the signal.

In the playback (or read) mode, the signal from the cassette is conditioned by the high-pass network made up of  $R_1$ ,  $R_2$ ,  $C_1$ , and  $C_2$ , to improve transient response. The diode detector, together with  $C_3$ , removes the carrier from the modulated signal. The transistor amplifies and inverts the signal, driving an additional NOR gate. This extra gate, wired as an inverter, buffers the signal, as well as getting it back to its original phase.

In this use of the 8251 UART, a clock frequency 16 times the baud rate is chosen, so that a typical rate of 300 baud is produced from a clock of 4,800 Hz, well within the bandpass of most cassette recorders.  $\Box$ 



Easy interface. Far simpler than frequency-shift-keying systems, this computer/cassette-recorder interface does not even need a tone generator — the clock to the universal asynchronous receiver/transmitter provides it with a tone, which is gated on and off.

#### Calculator notes\_

# Programing the SR-52 for engineering-format display

by Daniel Ozick, New Rochelle, N.Y.

The display of numbers in engineering format-scientific notation in which the exponent is an integral multiple of three—is a convenient feature of some calculators. Electrical engineers in particular, whose proficiency in prefixes such as tera-, giga-, femto-, and atto- merits a minor in linguistics, will appreciate this quick SR-52 program that formats the display in engineering notation.

Shown in the table, the program is a 78-step software module that can be nested within other programs to provide the engineering display. Since all transfers are made to labels, the program is position-independent within the registers.

When given a number, the main routine, labeled E', stores the engineering-notation exponent in register R02 and the mantissa in register R03. When the program halts, the mantissa is displayed; pressing the E label

# Now! Fursu A completely new lineup of high-reliability dry reed relays

Fujitsu's all-new 640-series dry reed FUJITSU relay lineup offers you the wide selection and outstanding performance you've been looking for to meet those demanding on-board switching requirements. With Fujitsu 640-series devices, you get a standard contact rating of 50VA/10W, compact size (including a flat-pack type package with a mounting height of only 0.354") for increased mounting densities, epoxy-molded construction for immersion-cleaning safety, low power consumption for savings on power, the option of magnetic shielding for isolation from the effects of adjacent relays, and a choice of mounting grid patterns (the standard 1" x 0.1" or the new compact 0.8" x 0.1") for ease of pc board layouting. Of course, there's more to the 640-series than just wide selection. When you buy 640series dry reed relays, you also get the highest reliability (thanks to Fujitsu's computer/telecommunications experience and superior reed technology), with the longest service life and at a price that's unbeatable. Remember, the best products demand the best components-Fujitsu components. Availability is NOW! Write or call for more information. You'll be glad you did.

Contact Arrangement	Grid	Package*	Coil Voltage		
	Compact	Standard			
15	(FRL-644)	Shielded	E ICIADIDAN DC		
1 Form A	Standard	Standard	5/6/12/24V DC		
	(FRL-648)	Shielded			
	Compact	Standard	5/6/12/24V DC		
1 Form B	(FRL-644)	Shielded			
	Standard (FRL-648)	Standard			
		Shielded			
	Compact	Compact Standard			
	(FRL-644) Shielded Field		5/6/12/24V DC		
2 Form A	Standard	Standard	5/0/12/24V DC		
	(FRL-648)	Shielded			
2 Form B	Compact	Standard			
	(FRL-644)	FRL-644) Shielded Electrology			
	Standard	Standard	5/6/12/24V DC		
	(FRL-648)	Shielded			

\*Models with clamping diodes to be available soon.

FUJITSU LIMITED Communications and Electronics

Tokyo, Japan

For further information please contact: • Components Group (Head Office): Syuwa Onarimon Bldg., 1-1, Shinbashi 6-chome, Minato-ku, Tokyo 105, Japan Phone: (03) 437-2111 Cable: FUJITSULIMITED TOKYO Telex: 2424511 FT SIN J •New York Office: 680 Fifth Avenue, New York, N.Y. 10019, U.S. A. Phone: 212-265-5360 Telex: 23 234969 •Fujitsu America, Inc. (Components Sales Office): 1251 West Redondo Beach Blvd., Gardena, Calif. 90247, U.S. A. •London Office: Norman House, 105/109 Strand, London, W.C. 2, England Phone: 240-0461/0462 Telex: 51 22305

displays the exponent, and pressing D recalls the mantissa.

The program can be tailored to suit the user's needs. If in a capacitance calculation, for example, the less commonly used unit of nanofarads  $(10^{-9} \text{ F})$  is not

Engineer's notebook is a regular feature in *Electronics*. We invite readers to submit original design shortcuts, calculation aids, measurement and test techniques, and other ideas for saving engineering time or cost. We'll pay \$50 for each item published.

desired, the following steps could be inserted beginning at location 047:

RCL 02 + 9 =INV if zro 3' 3 SUM 02 LBL 3'

This substitutes micro- units for nano- units and advances the remainder of the program 15 locations.

000		KEY	COMMENTS	LOC	CODE	KEY	COMMENTS
1	46	LBL	)	040	95	=	
	10	E			22	INV	to be an integral
	57	fix	Adjusts display for rounding		44	SUM	multiple of 3
	00	0	> operations and stores value to		00	0	
	42	STO	be converted in R01		02	2	)
05	00	0		045	46	LBL	)
	01	1			87	1'	
	90	if zro	} Avoids "log 0"		43	RCL	
	87	1'	f Avoids log o		00	0	
	28	log			01	1	
010	24	CE		050	55	÷	
-	22	INV		-	01	1	Calculates value of mantissa
	52	EE		-	00	0	for display in engineering notation and stores it in
	75	-		1	45 43	V <sup>X</sup>	R03 for possible re-display
)15	93 05	• 5	Finds integer value of exponent	055	43	RCL 0	
115	95	5 =	> in scientific notation and	055	00	2	
-	95 52	EE	stores in R		95	=	
	22	INV			42	STO	
	52	EE			00	0	
020	42	STO		060	03	3	
	00	0		Collins of	22	INV	
	02	2			57	fix	Restores display to "initial
	55	÷	)		22	INV	> mantissa format" and halts,
	03	3		6	52	EE	displaying engnot mantissa
025	75	-		065	81	HLT	] ]
	42	STO			46	LBL	
	52	EE	Provides 3-way branching: scientific-notation exponent		15	E	
	22	INV	may equal 3n,		43	RCL	Displays exponent for
_	52	EE	3n+1, or 3n+2		00	0	engineering notation
030	95	=	where n is an integer	070	02	2	
	90	if zro			81	HLT	
87 1' 80 if pos 88 2'			46	LBL			
			14 43	D RCL	Recollo value of opgingering		
)35	01	2	2	075	43	O	Recalls value of engineering- notation mantissa
	85	+		0/5	00	3	
	46	LBL	Causes exponent		81	HLT	
	88	2'	value in R02		1		
	01	1					
				1			
			LABELS	REGISTERS		and the second second	

Value of mantissa

R03

E'

Convert

#### Engineer's newsletter.

Here's to fuss-free inversion A spare inverter gate can be a handy item to have around when you're trying to debug your logic design. But finding one on the board and then having to connect or disconnect it whenever you want to switch between the normal and invert modes can be bothersome. Instead, says Robert A. Dougherty of Dunedin, Fla., build an easy-to-use inverter from an exclusive-or gate and a subminiature single-pole double-throw slide switch.

First, break the line to be inverted, bridging the gap with one input of the gate and its output. Then tie the other gate input to the switch's center contact, ground one outer contact (the normal position), and wire the other outer contact (invert) to the power supply through a resistor.

With the switch in its normal position, the switched gate input is pulled low and the gate's output follows the circuit input. With the switch in the invert position, the switched gate input is high and the output is the complement of the input. If the exclusive-OR gate is the quad 7486 package, then use a 5.1-k $\Omega$  power-supply resistor, adds Dougherty.

Ringing 40 + changes on the decibel

Think you know what dB means? Sure, it's the log to the base 10 of a power ratio, but there are also more than 40 other specific ways it's presently being used, says Peter N. Saveskie of TAI Inc. For example, dBc stands for dB Collins, a ratio with an 0-dB reference that is 0.775 volt across any impedance, while dBe is a Siemens term based on 0.775 v across a low impedance. Volume 5, No. 12 of this company's newsletter, "Consuletter International," defines such terms. If you'd like a copy, write to TAI at 7700 Arlington Blvd., P.O. Box 24, Falls Church, Va. 22046.

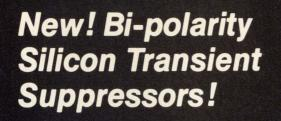
Are you getting the salary you should? How does your salary stack up against the income ranges newly recommended by the National Society of Professional Engineers? The NSPE works from a base salary of \$14,300, which it says represents the most currently available average annual starting range for new engineering graduates, and it sets up eight classes of engineers. The group then notes each class's income range expressed as a percentage of the base salary. Four ranges, with typical titles, are as follows:

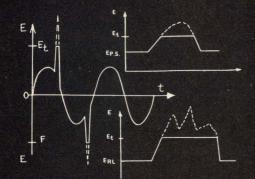
- Junior engineer: 90% to 130%
- Senior engineer: 185% to 255%
- Principal engineer: 260% to 360%
- Chief engineer: 300% to 450%

For a copy, ask for publication no. 0006 from the NSPE at 2029 K St. N.W., Washington, D.C. 20006.

Inch by inch, millimeter by millimeter Ready or not, the U.S. is on its way to metrification. Next year's American National Metric Council Conference and Exposition, set for March 21 to 23 at the McCormick Inn in Chicago, has a theme of "Transmetric," referring to the present period of transition to the metric system. The U.S. Metric Board may be operational by mid-1977, and the conference will include a session on the board's role and responsibility. For more details of the conference, write to ANMC at 1625 Massachusetts Ave., Washington, D.C. 20036. Stephen E. Scrupski

#### HIGH VOLTAGE CERAMIC CAPACITORS SERVICE CORPORATION • 652 Mitchell Road, Newbury Park, California 91320 / Phone: (805) 498-2111





LOWEST DYNAMIC IMPEDANCE!

# Can be supplied as JAN, JANTX or JANTXV to MIL-S-19500/516 (EL)

This new series of silicon bi-polarity transient suppressors is unique in that a single device will provide voltage transient protection symmetrically (i.e., provide protection for A.C. signals in addition to D.C.). This new series of devices has peak pulse power ratings of 500 to 1500 watts for 1 millisecond and its response time is effectively instantaneous (less than  $1 \times 10^{-12}$  sec.). Therefore, these versatile devices have many protection applications where large voltage transients can permanently damage voltage-sensitive components. The devices are encased in Semtech's Metoxilite, fused directly to the high temperature metallurgically bonded assembly. For use in commercial, industrial, military and space programs.

500 Watt

Peak Pulse Power

Types: IN6102 through IN6137 Break down Voltage V(BR): From 6.8 to 200Vdc±10% Peak Surge Voltage (Vsm): 11.0 to 286.0V Peak Surge Current (Ism): 45.4 to 1.7A Temperature Coefficient of (VBR): .05 to .11%/°C Case Size (Max.): .140" D x.165" L **1500 Watt** Peak Pulse Power

Types: 1N6138 through 1N6173 Breakdown Voltage V(BR): From 6.8 to 200 Vdc $\pm$ 10% Peak Surge Voltage (Vsm): 11.0 to 286.0V Peak Surge Current (Ism): 136.4 to 5.2 A Temperature Coefficient of V(BR): .05 to.11%/°C Case Size (Max.): .180 " D x.165" L

#### \*\*\*

#### 4-LAYER DIODE IN METOXILITE!

Reduce circuit costs and increase reliability! Semtech's 4 Layer Diode (PNPN) is a silicon

switch that is controlled by the amount of voltage applied. The application of this diode to a circuit often reduces the number of associated components which in turn, leads to cost reduction and increased reliability. Now available in Semtech's proven Metoxilite construction as two terminal, fast-switching devices specifically designed for low voltage applications such as logic circuits, pulse generators, memory and relay drivers, relay replacements, alarm circuits, multivibrators, ring counters, and telephone switching circuits.

Types: 1N5779 thru 93, 1N5158 thru 60 Switching Voltage: 10 to 15V Switching Speeds: t(on) = 75ns, t(off) = 250ns. Junction Capacitance: 150pF Case Size (Max.): .070" D x .165" L

1975 NATIONAL SBA SUBCONTRACTOR OF THE YEAR



652 Mitchell Road, Newbury Park, California 91320 (805) 498)2111 • (213) 628-5392 • TWX: 910 336 1264

CHICAGO: (312) 352 3227 • DALLAS: (214) 387 3551 FLORIDA: (305) 644 5404 • MARYLAND: (301) 424 6663 NEW JERSEY: (201) 654 4884 • SAN FRANCISCO: (415) 494 0113 EUROPEAN SALES: Bourns AG Zug, Switzerland (042) 232 242

# the Fastest Biggest Bipolar Multipliers you can buy

# Dual in-line packages Off-the-shelf delivery



64-Pin Ceramic DIP with Heat Sink





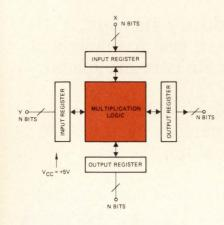


MPY-16AJ New Price 100 to 999 units S175 8 by 8 Bits – Ideal for on-line multiply in micro and mini computers – operates directly on most data bus lines – consumes only 1.8 watts (typical)

Price \$100 each in 1-9 quantities.

**12 by 12 Bits** – New size multiplier for data communications and Signal Processing – needs only 3-1/2 watts for room temperature operation – single TTL Clock – fully TTL compatible – Price \$168 each in 1-9 quantities.

**16 by 16 Bits** – Smaller chip improves performance – New 64-Pin DIP easier to use – easily dissipates 5 watts with built-in heat sink – perfect for micro/mini applications – signal processing – new price \$300 each in 1-9 quantities.



#### Operating Sequence Mini/Micro Computer Data Bus Operation

- Load Input Registers
- Wait Multiply Time
- · Load Output Registers
- · Read-Out

#### Features

- Two's Complement Multipliers
- Double Precision
   Products
- Single Chip Bipolar Design
- Asynchronous Multiply
- Single or Multi Bus
   Operation
- TTL Compatible
   Input/Output
- Single +5V Power Supplies
- Microprocessor Bus Compatible

Delivery is 30 days or less. For detailed data, applications information and prices, call (213) 535-1833 or order samples direct with coupon. **TRW Electronic Systems Division**, One Space Park, E2/9043, Redondo Beach, Calif. 90278.

#### **Order Samples or Literature Today**


Area Code Phone
Please call with price and delivery information.
StateZip
City
Street
Mailing Code
Div/Dept
Company
Title
Name
(qty)(type)
Enclosed is check or purchase order for
Send Data Sheets

More LSI Products from a Company Called





Dataproducts was first to design and manufacture 32K-word planar core memory modules in mass production.



And we have out-delivered the industry in 32K core memory systems.

One of those systems, the STORE/3220, delivers complete 32,763-word X 20-bit capacity or double the capacity of 16K systems, using the same size planar board. And the compact 5¼" chassis of the STORE/3220 accommodates up to 131,072-words X 20-bits.

Leadership in the 32K marketplace is no accident for Dataproducts.

We were first to employ 16K sensing technology in 16K word modules.

Now an industry standard. We were first to apply 3-wire/

3D technology in core stacks and systems.

Now an industry standard.

And we were first to implement the roll/cut ferrite core manufacturing process.

Now an industry standard.

Our core memory systems are neither the most nor the least expensive.

They are the *most* cost-effective.


And if we don't make the exact system you need (for commercial or military use), ask us and we will.



#### **Committed to Core Memory Systems**

N. American Sales Hq: 6219 De Soto Ave., Woodland Hills, Ca. 91365, Tel: (213) 887-8451, Telex: 69-8492. European Sales Hq: Darmstaedter Landstrasse 199, Frankfurt, W. Germany, Tel: 681-034, Telex: 841-416344.

# Those dumb calculators are OUT!



hello!

E SPEECH+

Calculator Manufactured by Telesensory Systems, Inc. of Palo Alto, Calif.

#### At last there's a talking calculator for the blind.

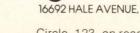
And Silicon Systems made it possible. We make the custom IC chip in this calculator that synthesizes the human voice. Our custom chips are also used in garage door openers, traffic control, automotive instrumentation, time code generators, computers, communications equipment, etc.

Silicon Systems **specializes** in custom LSI . . . it's not a sideline. We're interested when others aren't because we've lowered the volume at which custom IC's become cost effective.

Over the years we have developed the world's most advanced IC design capability. A proprietary system, created in our own computer lab, helps us solve design problems in any technology – TTL, Schottky, ECL, I<sup>2</sup>L, Linear, PMOS, NMOS, CMOS – whatever is best for you.

So for custom IC's, write Jim Meyer or call him at (714) 979-0941





## **Tiny packaged ICs replace chips**

Family of 17 analog circuits is expected to replace naked chips in hybrid assemblies: digital logic circuits will be next

#### by John Gosch, Frankfurt bureau manager


With its marketing sights set on manufacturers of hybrid circuits, Philips in the Netherlands is about to announce a family of integrated circuits that comes in a package less than 10 millimeters long and 4 mm wide. The SO series of devices is intended to replace the naked chips used in hybrid circuits.

Circuit assembly with such chips, the Dutch company says, has several disadvantages: the process is difficult to automate, and the need to bond several chips can result in low overall yield. Further, in handling unprotected chips, special precautions are called for. And after assembly, the naked chips must either be protected or the finished hybrid circuit must be encapsulated.

The miniature SO devices represent the third step in an evolutionary development process that began in 1971 when Philips came out with a miniature IC for the Swiss watch industry. This was followed in 1974 by the development of an eight-pin SO package for circuits other than for watches. Now, the SO series comprises packages with five pin configurations and for 17 standard analog circuits—from simple voltage followers and general-purpose operational amplifiers to double-balanced modulators and limiting intermediate-frequency amplifier/fm detector combinations.

While production of these 17 SO devices is now under way at the company's subsidiary, Faselec, in Zurich, Switzerland, Philips is getting ready to put logic circuits into similar packages. Of the firm's Locmos 4000 series of logic ICs, which currently encompass about 75 types, 20 will soon be available in SO packages in volume quantities.

With such a wide range of analog and logic ICs in miniaturized packages, Michael Fletcher, product manager for industrial circuits at Philips' components-producing Elco-



ma division in Eindhoven, believes his company to have a decided edge over other firms that are also offering small-packaged ICs. Of note, Fletcher points out, is the variety of pin configurations characterizing the SO series.

The dual in-line SO packages provide 6, 8, 10, 14, or 16 pins. Pitched at 1.25 millimeters (or 0.05 inch), the pins on each side of the package will fit metrically or imperially dimensioned layouts. The pins, about 1 millimeter long, are bent at right angles to facilitate mounting by reflow soldering.

All five package types are the same height -1.45 millimeters. In length, the packages range from 3.55 mm for the smallest, the SO-6 (sixpin) version, to about 9.8 mm for the largest, the SO-16 (16-pin) type.

The SO packages, Fletcher says, should be of interest to more than manufacturers of hybrid circuits. Producers of printed-circuit-board assemblies may also find them suitable for mounting on pc boards for applications in camera-shutter controls, portable communications and paging systems, and for industrialcontrol equipment.

Considering their size, the SO packages have good power-dissipation properties, Fletcher notes. When they are mounted on a ceramic substrate, the heat is rapidly conducted away from the source. The small package height and short pins make for thermal resistance between junction and solder pads that is about the same as for a normal dual in-line package mounted on a printed-circuit board. Philips, Elcoma Division, P.O. Box 532, Eindhoven, The Netherlands [338]

#### THE NEW DIT-MCO SERIES 8210 AUTOMATIC WIRE CIRCUIT ANALYSIS SYSTEMS

# Obsolete is Obsolete...

The DIT-MCO Series 8210, comprised of systems 8211, 8212, and 8213, offers the most complete package of automatic wire circuit test capabilities available to serve your present and continuing test needs. In fact. Series 8210 obsoletes the word obsolete. You can select the system to fit your current test requirements with certain knowledge that as your needs expand your DIT-MCO system can be upgraded to deliver!

#### Powerful Software / Hardware ...

Series 8210 are real-time disc operating systems with disc file maintenance in the system.

Series 8210 systems are driven by fully interactive computer systems yet require no specialized operator training. A unique and comprehensive group of programs for testing, maintenance, and diagnostics are standard. Software is the evolutionary culmination of over five years experience and proven field use.

#### Eeny, Meeny, Miney...

You get a choice...to fit your budget. To fit your test needs. You get versatility, flexibility, the ability to expand and adapt.

And remember, when you choose DIT-MCO you have chosen Number One.

#### DIT-MCO INTERNATIONAL A Division of Xebec Corporation

5612 Brighton Terrace Kansas City, Missouri 64130 Telephone (816) 444-9700 Telex Number 42-6149 A CHOICE...FLEXIBLE, EXPANDABLE, POWERFUL SOFTWARE/HARDWARE TEST SYSTEM PACKAGES

## Too New to be Copied...

So new you won't find anything like it available anywhere else.

System 8210 incorporates all the "state of the art" advancements with some new wrinkles only DIT-MCO could provide.

So if you are going to look around for a comparison you will just have to compare the systems within the 8210 Series. None of the others come close.

#### Hand in Hand...

When you select DIT-MCO equipment you have bought not only the hardware and software you also get the Company...our over 25 years leadership in the field, our just reputation for treating every customer, big or small, with the same respect and dedicated service. With DIT-MCO you get it all!

#### **Call or Write for Full Information**

A DIT-MCO representative can show you how Series 8210 or any of our complete line of interconnect test systems can accommodate your test requirements. Call or write us for full information.

DIT-MCO-The Difference in Testing...

European Technical Representative Radix House Central Trading Estate Staines, Middlesex, TW18-4-XA England Telephone (0784) 51444 Telex Number 935023

# Allen-Bradley Trimmers: We have what you need. Our distributors have them when your need is now.



DO

**Type A:** ¼" diameter, single turn, 10 ohms to 2 megs ±10%, 0.5W at 85°C, immersion sealed, 3 terminal options, Publication 5238. **1000 piece price \$1.12 to 1.68.** 

**Type S:** %'' dia., single turn, 50 ohms to 1 meg  $\pm 10\%$ , 0.5W at 85°C, immersion sealed, top or side adjust, Publication 5208. **1000 piece price \$1.15 or 1.40.** 

**Type E:** %" square, single turn, 10 ohms to 2 megs ±10%, 0.5W at 70°C, immersion sealed, 13 terminal options, Publication 5219. **1000 piece price \$0.49**.

**Type D:** %" diameter, single turn, 10 ohms to 2 megs ±20%, 0.5W at 70°C, dust cover, 6 terminal options, Publication 5240. **1000 piece price \$0.42**.

**Type 90:** Approx.  $\frac{7}{6}$  square, single turn, 100 ohms to 2 megs  $\pm 20\%$ , 0.5W at 70°C, open frame, 2 terminal options, Publication 5242. **1000 piece price \$0.55.** 

**Type MT:** %" square, 20 turn, 10 ohms to 2 megs  $\pm$ 10%, 0.5W at 70°C, immersion sealed, 3 terminal options, Publication 5241. **1000 piece price \$1.18**.

**Type RT:**  $\frac{3}{7}$  long, 20 turn, 10 ohms to 2 megs  $\pm 10\%$ . 0.75W at 70°C, immersion sealed, 3 terminal options, Publication 5237. **1000 piece price \$0.65 or 0.93**. CANDON COMPOSITION INIMINERS

**Type Y:** ½" dia., single turn, 100 ohms to 5 megs ±10% or 20%, 0.25W at 50°C, dust/splash resistant, 5 styles, nonlinear tapers, Pub. 5209. **1000 piece price \$0.90 to 1.59**.



Type F:  $\frac{1}{2}$ " dia., single turn, 100 ohms to 5 megs ±10% or 20%, 0.25W at 70°C, immersion sealed, 6 styles, non-linear tapers, Pub. 5234. 1000 piece price \$1.00 to 1.62.

**Type O:**  $\frac{1}{2}$ " dia., single turn, 100 ohms to 5 megs  $\pm$ 10% or 20%, 0.40W at 70°C, immersion sealed, 4 styles, nonlinear tapers, Pub. 5235. **1000 piece price \$1.20 to 1.58**.



**Type BT:** ½" dia., 2 section, 1 turn, for 75 ohm Bridged-T pad applications, dust/splash resistant, side and top adjust versions. Pub. 5236. **1000 piece price \$2.49**.

**Type N:** 1¼" long, 25 turn, 100 ohms to 2.5 megs ±10% or 20%, 0.33W at 50°C, immersion sealed, Publication 5206. **1000 piece price \$2.50 or 2.65.** 


Type R: 1¼" long, 25 turn, 100 ohms to 2.5 megs ±10%
 or 20%, 0.25W at 70°C, immersion sealed, bushing mount option, Pub. 5205. 1000 piece price \$2.87 to 3.73.

# Quality in the best tradition.




ALLEN-BRADLEY Milwaukee, Wisconsin 53204


EC120



### Some of these components will probably



SNAP-ACTION V3, SM AND SX SWITCHES PROVIDE HIGH RELIABILITY AND ARE CAPABLE OF HANDLING HIGH OR LOW ENERGY CIRCUITS; PROVIDE OUTSTANDING PERFORMANCE FOR SELECTION, TIMING AND DISPENSING FUNCTIONS IN VENDING MACHINES.



IDEALLY SUITED FOR DIGITAL CASSETTE RECORDERS AND CARTRIDGE DRIVES, THE 26 EM MOTOR USES A HOLLOW ROTOR TO PROVIDE THE LOWEST POSSIBLE ROTOR MASS RESULTING IN VERY LOW INERTIA. DIRECTLY INTERCHANGEABLE WITH MOTORS MADE OUTSIDE USA.

MICRO

MICRO

111


---

1

MINIATURE SERIES 8 SWITCHES PROVIDE THE ATTRACTIVE APPEARANCE, SMALL SIZE AND RELIABILITY NEEDED FOR HAND-HELD DIGITAL TIMERS. OFFER A WIDE VARIETY OF OPERA-TORS INCLUDING TOGGLES, PADDLES, PUSH BUTTONS, LIGHTED AND UN-LIGHTED ROCKERS.

0

#### never wear out. The others will just come close.



MICRO SWITCH COMPONENTS ARE IDEALLY SUITED FOR APPLICATIONS LIKE THIS PRINTER AND OTHER COMPUTER PERIPHERAL EQUIPMENT. FOR INSTANCE, THE SD KEYBOARD OFFERING HIGH RELIABILITY, LOW PROFILE AND LOW COST; THE AML LIGHTED PUSHBUTTONS, FEATURING QUALITY APPEARANCE AT A LOW COST, ELECTRICAL FLEXIBILITY, INCLUDING SOLID STATE VERSIONS; PLUS A COMPLETE LINE OF SOLID STATE POSITION SENSORS OFFERING ALMOST INFINITE LIFE AND COMPATIBILITY WITH COMPUTER LOGIC. The solid state keyboard, AML lighted pushbuttons and solid state position sensors you see here will probably never wear out. Because they're all solid state.

Each is based on a Hall effect integrated circuit. A circuit that's been tested through billions of operations without failing. Even once. And proven by performance in a variety of applications. The other components you see here come close. Simply because of the way they're designed and put together.

Like the long-life versions of our snap-action V3, SM and SX precision switches. Available in a wide variety of sizes, electrical capabilities and ratings, terminals, actuators, contact forms and operating characteristics—they've been tested to a mechanical life of over 10,000,000 operations.

Or the Series 8 miniature manual switches. Designed with epoxy-sealed terminals on most versions for extra reliability. And offered with virtually any operator you might need. Plus terminals that include solder, quick-connect, printed circuit or wire-wrap.

The same standards of quality and product flexibility go into the 26EM DC motor. It's a miniature motor designed with low inertia operational characteristics. And just one of a line that ranges up to the 500VM, a motor capable of accelerating to 4000 RPM and stopping over 1000 times per second.

If you'd like more information on any of these components, contact your nearest MICRO SWITCH Branch Office or Authorized Distributor.

And find out how you can get a component that goes on forever. Or at least comes very, very close.

#### **MICRO SWITCH**

FREEPORT, ILLINOIS 61032 A DIVISION OF HONEYWELL

MICRO SWITCH products are available worldwide through Honeywell International.

# We'll flip you over your ceramic capacitor specs... heads you win tails you win

Heads are our standard line of MONO-KAPSTM. Radial-leaded, epoxy-coated monolithic ceramic capacitors with noble-metal electrodes whose proven formulation has not been modified or compromised. They meet MIL requirements, and are available off-theshelf in a broad range of capacitances and voltage ratings to meet your specific needs.

Electronics . GLOBE-UNION INC.

Tails are our BME-Radials<sup>™</sup> They protect you from the noble metal cost spiral and save you money right up front. They are the product of our unique BME capacitor technology which eliminates noble metal entirely from electrodes and terminations. But they'll meet most of the same circuit requirements with no sacrifice.

So you see, it's up to you — MONO-KAPS or BME-Radials. Both are immediately available in quantity from the only people who give you the choice. Either will do the job without compromise. Call or write for all the details today.

CENTRALAB/USCC 4561 Colorado Blvd. • Los Angeles, CA 90039 • (213) 240-4880

"See our complete catalog in EEM pages 317 to 335, and gold book pages 103 to 121, or contact us directly."

#### **New products**

#### Components

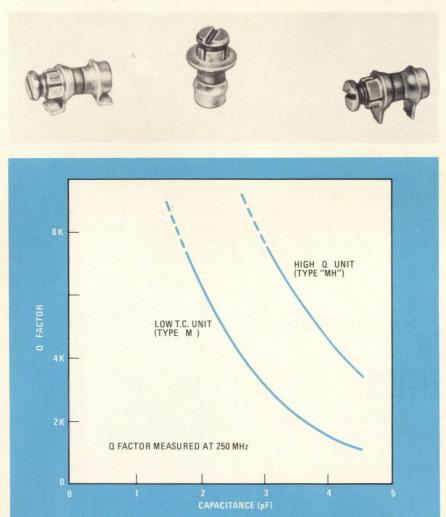
# Sapphire cuts capacitor loss


Trimmer units with sapphire dielectric offer high stability

Sapphire, long used as substrate material for high-performance integrated circuits, is now helping boost the performance of subminiature trimmer capacitors. Synthetic sapphire, which is crystal-grown in a vacuum the same way as silicon, is extremely strong, resistant to heat, and chemically inert. It has a low dielectric loss tangent of 0.0003 out to a frequency of 10 gigahertz.

Voltronics has introduced a line of trimmer capacitors, the M series, that use a sapphire dielectric to keep losses low and stability high over temperature and vibration extremes. The small tubular capacitors measure only 0.12 inch in diameter by 0.35 in. long at minimum capacitance (tuning piston fully extended) and are well suited for use in high-Q tuning circuits up to 3.5 gigahertz. The numerous mounting configurations provide the flexibility to use the capacitors in cavity and strip-line circuits, as well as on the alumina substrates of microwave integrated circuits.

The line of standard and high-Q trimmer capacitors has a capacitance range of 0.6 to 4.5 picofarads. The standard line has a minimum Q of 1,000 at maximum capacitance





Model 1520 Digital

and Model 1510-03

**Digital Real-Time** 

**Spectrum Translator** 

Spectrum Analyzer.

How do you resolve

spaced

With

**EMR's new** 

1 Hz apart at 2 MHz?

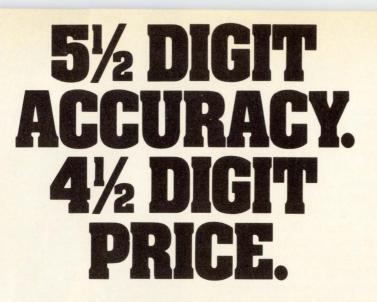
two signals

Why go partway in analyzing data? Get the resolution/performance edge of our Model 1510-03 Digital Real-Time Spectrum Analyzer, then go it one better. Enhance frequency resolution still more by adding the Model 1520 Digital Spectrum Translator to concentrate the full resolution of the Analyzer about a selectable point of interest in the spectrum. For that matter, why stop there? Step up from 25.6 kHz to a full 2 MHz upper frequency limit by adding the optional Model 1521 Range Extension Module, too!

Other features of the unequalled 1520 Translator: nine translatable frequency ranges from 25.6 Hz to 10.24 kHz; center frequency selectable in 1-Hz steps and automatic gain ranging — each with an easy-to-read LED display; plus, an automatic frequency sweep. Full-scale out-ofband signal to minimum-detectable inband signal exceeds 100 dB.



EMR Telemetry Weston Instruments, Inc. Box 3041, Sarasota, Florida 33578 (813) 371-0811



The 4600 is our brand new 4½ digit multimeter. It gives you the accuracy and resolution of typical 5½ digit multimeters. At half the cost.

And the 4600 stays accurate longer than other DVM's. DC accuracy stays within  $0.01\% \pm$  one digit for six months at a time. We guarantee it.

80dB normal mode noise rejection produces a 10,000:1 reduction of excess noise. A full decade better than the 1,000:1 reduction of comparable instruments.

Loading errors are virtually eliminated by the 4600's 10,000 M $_{\Omega}$  input impedance on the two lowest DC voltage ranges.

There's a lot more. Send for a free catalog on our new



4½ digit 4600 multimeter. And find out how to get 5½ digit accuracy without paying for it. Dana Laboratories, Inc.,
2401 Campus Drive, Irvine,
California 92715. 714/833-1234.

Others measure by us. "Now available through Electro Rents"

For Product Demonstration circle 132 For Literature Only circle 247

#### New products

(worst case) and at 250 megahertz. The high-Q version boasts a Q of 3,000 at the same frequency. At lower capacitance settings, the Q increases with both types. The temperature coefficient of the standard line is  $-50 \pm 50 \text{ ppm/}^{\circ}\text{C}$ ; the high-Q line has a TC of  $+350 \pm 50 \text{ ppm/}^{\circ}\text{C}$ .


All capacitors are rated at a working voltage of 500 volts and a dc withstanding voltage of 1,000 v. The operating temperature range is from  $-55^{\circ}$ C to  $+125^{\circ}$ C, and the units can withstand mechanical shocks of 100 g for 6 milliseconds and vibrations of 20 g at 10 to 2,000 cycles per second.

The capacitors are available from stock in small quantities, with 30day delivery quoted for larger orders. Prices are \$7.45 each in single quantities, \$3.85 each for 2,500 to 4,999. Also, designer kits are available with 12, 24, and 36 pieces. Voltronics Corp., West St., East Hanover, N.J. 07936 [341]

Compact push-button switch

#### offers spdt contacts

A line of rectangular push-button switches that can be mounted on 0.5inch centers is supplied with singlepole double-throw contacts. Intended for direct interfacing with logic circuits, the switches have ratings of 20 volts at 10 milliamperes. Because the spdt switch



#### Electronics / January 6, 1977

## CAREER OPPORTUNITIES

Usually the best opportunity to grow in your field lies within your present company. You have made an investment in them. They have an investment in you.


But occasionally the best opportunity lies somewhere else. No one can decide but you.

Companies looking for good people run their recruitment ads in our Classified Section in the back of this magazine. Perhaps you'll find an opportunity there that's worth following up.

### **BUSS**<sup>®</sup> Fuses FOR OUALITY-RELIABILITY

For anything you need in protecting electronic circuits and devices —

**FUSETRON®** dual-element - time-delay fuses



Avoid nuisance opening, yet get full short-circuit protection. Available from 1/100 amp. to 40. Size 1/4 x 11/4 in. and 9/32 x 11/4 in.

BUSS

FUSES

Signal-Indicating **Alarm-Activating** 

Available with

time-delay or quick-acting characteristics. Available from 1/10 to 30 amp.


13/32 x 11/2 in.

Size 1/4 x 11/4 in. and

**TRON®** rectifier fuses




Provide extremely fast opening and high degree of restriction of let-thru current to protect Solid State Devices. Ampere rating 1/2 to 1000 in voltages up to 1500.



**BUSS GLASS TUBE FUSES** 

Provide high speed action to protect delicate instruments and apparatus. Available from 1/500 to 30 amp. Size 1/4 x 1 in. and 1/4 x 11/4 in.



base for fuses from  $\frac{1}{4} \times \frac{5}{8}$ in. up. Also signal fuse blocks and special blocks of all types.



BUSSMANN MANUFACTURING a McGraw-Edison Company Division St. Louis, Missouri 63107



and HWA fuseholder. Full size .270 x .250 in. with window to check fuse element. Available 1/200 to 5 amp

**GMW** fuse

BUSS Sub-Miniature

#### FOR THE **PROTECTION OF ALL** ELECTRONIC **CIRCUITS**

Write for Bulletin SFB - See for yourself -

# The Noise Loading Test Set

The MEV8 consists of the Noise Receiver ML415A and the Noise Generator MG431A. It is best to measure the performance of radio relay and cable systems for frequency division multiplex telephony under conditions closely approaching those of actual operation.

1



- Meets the latest CCIR and CCITT recommendations.
- Suitable for systems of 24 to 2700 channels or more (10kHz to 18MHz).
- Easy replacement of plug-in filters and accomodation up to 7 measuring frequencies simultaneously.
- Direct reading dial of noise level(absolute or relative) and noise ratio (NPR or S/N) with or without weighting.
- TRANSMISSION LEVEL dial and DIFFERENCE FROM TL dial facilitating measurements.
- Easy operation by remote control from the Noise Receiver to Noise generator.
- Low intrinsic thermal noise minimized at -130 dBm.
- Inband and out-of-band measurements.



U.S.A. Tau-Tron Inc. Tel: (617) 667-3874 • West Germany Knott Elektronik GmbH Tel: (0.8178) 4085 • England Dymar Electronics Limited Tel: Watford 37321 • France Tekelec Airtronic Tel: (1) 946-96-48 • Italy Vianello S.p.A. Tel: 540401 • Holland Uni-Office B V. Tel: (010) 22 94 44 • Sweden Teleinstrument AB Tel: 08-38 03 70 • Singapore O'Connor's (Pte.) Ltd. Tel: 637944 • Australia NEC Australia Pty. Ltd. Tel: Melbourne 560-5233

#### **New products**

provides a normally closed contact pair, the switch is easy to debounce and in some C-MOS applications needs no debouncing at all.

For enhanced reliability each series R switch uses a U-shaped member for each pole. Thus each contact is redundant; a single spdt switch is supplied in a six-pin package. In the RE subseries the contacts are installed on a customer-designed printed-circuit board to allow the redundant leads to be brought out separately and so to make coding circuits easier to build. Subseries REK switches are self-contained with their pins located on 0.2-by-0.4in. centers. In OEM quantities, the switches sell for about 20 to 25 cents each.

IEE/Schadow Inc., a subsidiary of ITT, 8081 Wallace Rd., Eden Prairie, Minn. 55343. Phone (612) 944-1820 [343]

#### IC-based time-delay relays

are for aircraft use

Built around an integrated timing circuit, the model MIS is a rugged time-delay relay that operates from standard aircraft power—that is, 16 to 31 v dc. The unit has a solid-state output with specifications that meet MIL-R-83726/13, which means that it can sink 300 milliamperes at room temperature. A companion unit, the model MIR, is identical to the MIS except that it includes a set of double-pole double-throw relay contacts. The contacts are rated at 2 amperes.

The relays are offered with factory-set delays from 50 milliseconds





# A roomful of boards.

### How a leading manufacturer of electronic products repaired over 10,000 defective boards in 30 days using Zehntel's in-circuit tester.

What to do when you've accumulated over 10,000 defective circuit boards?

A major manufacturer of consumer products faced this problem recently.

The boards had piled up because it took technicians an average of over an hour to locate problems and repair a board.

This company got out of the dilemma with a Zehntel TROUBLESHOOTER test system.

Incredible but true, over 10,000 defective boards were diagnosed and repaired in 30 days, using Zehntel's in-circuit inspector.

The roomful of boards evaporated!



Test time per board was reduced to a few seconds with Zehntel's in-circuit measuring techniques which isolate and measure each component and node.

#### And since

TROUBLESHOOTER prints out all of the defects on a board that failed, a technician could repair a bad one in just a few minutes.

Zehntel's in-circuit test system paid for itself on this cleanup job alone — and during the 30 day period also did regular production testing.

#### This is not an isolated case ...

Zehntel in-circuit test systems are reducing test/repair time for many of the country's largest companies who build TV sets, AM-FM radios, CB's, automotive electronics, medical equipment, computer peripheral instruments literally all kinds of industrial and consumer products. In fact, our customer list reads like "Who's who in electronics".

#### Easy to use

Using our tester, non-technical operators can inspect hundreds of boards daily. The operator merely puts the board on our test fixture and pushes the start button. If the board is good, that's it. If the board fails, precise rework instructions are automatically printed. Typical test time: 5 to 30 seconds!

#### Summing up the advantages — TROUBLESHOOTER:

- Tests a wide variety of products
- Detects and pin points single or multiple defects on an entire assembly in seconds

- Eliminates need for technicallyoriented operator
- Prints specific rework instructions for defective assemblies
- Is easy to program since each step deals with a single component
- Adapts to any flat assembly regardless of its complexity
- Can generate statistical data on component failures



2440 Stanwell Drive, Concord, CA 94520 Tel: (415) 676-4200 • TWX: 910-481-9471



#### 55% efficiency in a 25 watt DC to DC Converter

Why pay for useless heat when you want power? That's the philosophy behind the new high efficiency 1200 Series 25 volt regulated converter from Tecnetics.

With efficiency as high as 55% at full load under normal conditions, an integral heat sink, improved circuitry and a black anodized aluminum case, this converter operates within a range of  $-20^{\circ}$ C ambient to  $+100^{\circ}$ C case temperature.

Available with a single output, this series features full input-output isolation to 500VDC allowing the user to change polarity and prevent ground loops. Compact size and sturdy barrier strip terminals make this the perfect converter for a wide variety of military, industrial, aerospace and telecommunication applications.

For more information on the 1200, and hundreds of other power supplies, write for our 26 page catalog.

SPECIFICATIONS: 1200 Series 25 watt DC to DC converter

Inputs: 12 ±2VDC to 48 ±6VDC Outputs: 12, 24, 28 and 48VDC Dimensions: 5" x 4.1" x 1.25" (typ) Weight: 16 oz. Price: Single Output - \$198.00

**Techetics** <sup>®</sup> The Power Conversion Specialists P.O. Box 910, 1625 Range Street, Boulder, Colorado 80302 (303) 442-3837 TWX 910-940-3246

Circle 136 on reader service card



While it is not our policy to encourage job hopping quite the opposite, in fact—the headline above must have got your attention for a reason.

Perhaps you should turn to the back of this issue to our Classified Section. One of the job descriptions might fit you.

#### **New products**

to 300 seconds. Available tolerances are 5% and 10%, and the units will operate over the range from  $-55^{\circ}$ C to 125°C. Relays with delay-on-make and delay-on-break action can be supplied.

Logitek Inc., 42 Central Ave., Farmingdale, N.Y. 11735. Phone Herb Fischer at (516) 694-3080 [344]

#### Solid-state fuses

#### rest automatically

The Iso-Switch is a solid-state fuse that operates much like a circuit breaker with automatic reset. For currents below its trip point, it acts like a resistor with a relatively low resistance. As the current tries to exceed the trip value, the device goes through a negative-resistance region and then behaves like a 500-megohm resistor. When the circuit fault is removed—that is, when the voltage across it is reduced below the trip voltage—the Iso-Switch reverts to its low-resistance state.

Available with trip currents from 10 microamperes to 10 milliamperes, the fuse's insertion resistance ranges from 40 kilohms down to about 1 kilohm. The bidirectional devices, which have an operating time well below 1 millisecond, can withstand up to  $\pm 1,000$  volts. They measure 1.125 inches long and are 0.375 inch in diameter.

Priced at about \$30 each, the Iso-Switch is currently available on a two-week free-trial basis. Delivery is from stock.

Ohmic Instruments Co., Canton at Railroad Avenue, St. Michaels, Md. 21663. Phone (301) 745-2277 [345]

#### Joystick toggle switch

occupies less than 0.7 in.3

A nine-position, momentary-contact, joystick toggle switch with four single-pole, single-throw switches measures only 0.81 by 0.82 by 1.05 inches. It operates in an XY-axis mode with one position each on the  $\pm X$  and  $\pm Y$  axes. Movement at 45°

# A sleeper.

Individual wires reterminated easily by hand.

> Full-flexing spring contacts — long life and positive mating with any connector, regardless of brand.

Can't crush spring leaf design — both leading and back ends entrapped — won't pry up or dislodge in mating.

Gold wiping surfaces.

Contact area on each wire is larger than a cross section of the wire itself (.012 sq. in. on 24 awg.). 4 contact areas on each wire (not just 2); strain relief on each wire.

The plain truth is, there just isn't another 50 contact solderless connector you can buy that's this good.

Take a look at the details of the Vitel-F. Compare it with whatever you're now using.

Costs? We'll bet it's no more than you're now paying – probably less; this is a competitive business, you know. But, frankly, the field termination tool that completes our system, The Pushover, is such a dramatic improvement over the others, that it tends to steal the show.

It shouldn't, of course. The connector is what you and your subscribers have to live with...and we'd like to show you how easy that can be. Call or write us for details.



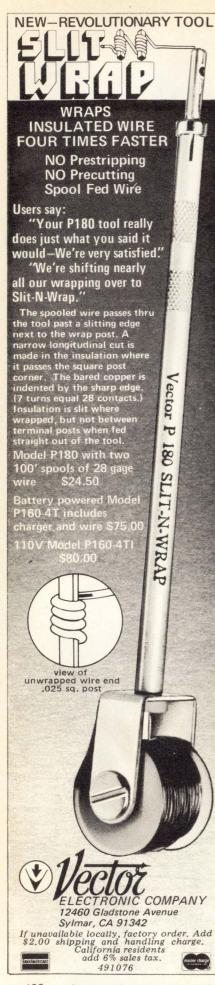
Viking Industries, Inc./21001 Nordhoff Street/Chatsworth, CA 91311 U.S.A./(213) 341-4330

Circle 137 on reader service card

Intermateable with other industry standard 50 pin ribbon contact connectors.

Looks as good as it works. Clean design. High impact plastic, in cable-matching light olive gray.

Can be terminated with one finger on our Pushover field termination tool. The Vitel-F is part of our system. Really the most important part.



#### **New products**

to those axes actuates both switches associated with the axes closest to the motion. The switch's ninth position is the center off position, to which it always returns when finger pressure is released.

Machine Components Corp., 70 Newton Rd., Plainview, N.Y. 11803. Phone D. Lester Dubov at (516) 694-7222 [346]

## Silvered-mica capacitors are rated to 2,500 WVdc

A line of dipped silvered-mica capacitors with capacitances from 5 to 13,000 picofarads is offered with working-voltage ratings from 1,000 to 2,500 v dc. The capacitors come in two case sizes – CD19 and CD30. Both operate over the temperature range from -55 to  $125^{\circ}$ C. The CD19 units are offered only in a 1,000-v version, while the CD30 is supplied in 1,000-, 1,500-, 2,000-, and 2,500-v types.

Cornell-Dubilier Electronic Corp., Avenue L, Newark, N.J. 07101. Phone William Carlson at (201) 589-7500 [347]

#### Wall-plug-in transformers

have center tap, ground

Two wall-plug-in power transformers that carry Underwriters Laboratories' Class-2 listing are provided with four output terminals—three provide a center-tapped 24-volt output, and the fourth is a power ground. One unit is rated at 7 voltamperes and the other at 10 v-A. Because they make it easy to develop positive and negative dc voltages, the transformers are well suited for use with modems, data-communications equipment, and equipment containing microprocessors.

To protect the devices they power from line noise, the transformers are designed to have a low interwinding capacitance of less than 30 picofarads. Available from stock, they sell for about \$4 each in original-equipment quantities.

Ault Inc., 1600 H Freeway Blvd., Minneapolis, Minn. 55430 [348]

	To SKYLAB srl. Via M. Gioia 66 20125 Milano Italy	
	Please forward data sheet on Solid State Pushbuttons	
	Please send documentation on micro switches and prox switches	
	Name	
	Position	
	Company	
ľ	Address	


#### SOLID STATE PUSHBUTTONS made in Compomeel Italy

The most innovative solution for keyboard and keyswitches application.

- static switching, which means: bounce free and no risk of contact pollution
- stable voltage drop at low level current
- high reliability because no moving parts eliminate contact wear
- fast switching
- high current capability
   direct compatible with TTL, MOS, CMOS... ICs
- momentary and alternate version
- with or without lamp holder
- and many others

#### sales organization

SKYLAB srl. Via M. Gioia 66 20125 Mil₋no Italy tel. (02) 688.38.06



Circle 199 on reader service card

# RA SY2114's are now available.

The guys up the block and around the corner at Intel developed a nice 1Kx4 static RAM a while back. We're pleased to tell you that we're another source for the 2114. It's now in production and we have a good supply of parts to sell.

NO PULSING CHIP ENABLE? The 2114 is a great way to go if you want an easy-to-design-with memory for microcomputer systems. And it's totally static. No Chip Enable pulsing required. No clocking needed. And, of course, the SY2114 requires no refresh circuitry. You put an address in, you get data out. It's that simple.

#### We're in a family way.

Synertek 4K static RAMs form a unique family: Besides the 2114, we've got the SY5255 (also 1Kx4, static, but with National's pinouts) for mid-range applications and next we'll have a new 4Kxl device for large-scale systems.

Samples and details are available from Bob Cushman. Call him or drop us a line at (408) 984-8900, 3050 Coronado Drive, Santa Clara, CA 95051.



CLOCKING?

OH! YOU MEAN

IT'S TOTALL

STATI

erie

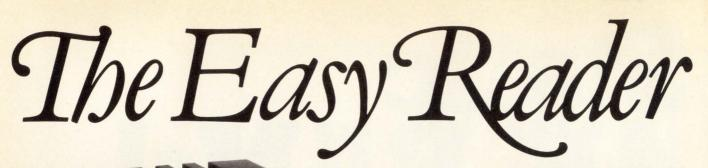
DO

-000

nike Rose

computers

To Go"



DC VOLTS

#### FOR EFFECTIVE DISPLAY AND CONTROL

model 4443

DC MILLIAMPERES

1" display

POS

NEG

model 4424 0.55" display

<u>j</u>

#### LARGE BRIGHT DISPLAY

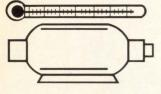
+16.L

LFE series 4400 DPM's are more readable than conventional LED displays. They provide a unique one inch display and uniform high intensity digits. Also, gaps between digit segments have been eliminated.



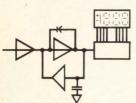
#### LOW PRICE, HIGH VALUE

Use of the latest conversion techniques allows series 4400 to have fewer components and single board construction. Technological breakthrough provides proven LFE quality and reliability at a new low cost.



#### RPM, °F, volts, AC, amps, °C, DC, -------

LFE series 4400 DPM's can accept optional second printed circuit board to provide for most signal conditioning conversions. Complete boards available for linearized thermocouple, RTD, AC motor speed, power line, and other special inputs.



#### ACCURATE DISPLAY, RELIABLE PERFORMANCE

FET high impedance input, multiplexed BCD output, high noise rejection, plug-in digits, auto polarity, flashing over-range, automatic zero, space saving design, and other features are standard. A lengthly burn-in and an exhaustive computer controlled checkout insure high reliability.

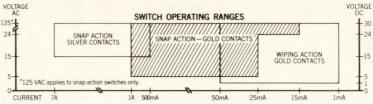
Nationwide network of modification/distribution centers provide local stocking, modification, and repair. Contact your local representative for applications assistance. For complete details on series 4400 DPM's write to LFE Corporation, Process Control Division, 1601 Trapelo Road, Waltham, MA, 02154, or telephone 617-890-2000.



CORPORATION Electronics / January 6, 1977

# Dialight Switches A switch for all reasons.

Reason 1: Dialight offers three switch configurations to meet all your needs-snapaction switches with silver contacts for moderate-level applications, snap-action switches



with gold contacts for intermediate-level applications, and wiping-action switches with gold contacts for low-level applications. Each of these ranges is served by two switching actions-momentary (life: 750,000 operations) and alternate (life: 250,000 operations).

Reason 2: Dialight's snap-action and wiping-action switches come in a new modular design concept. a common switch body for either high or low current operation. All 554 series switches and matching indicators have the same rearpanel projection dimensions.

The snap-action switching mechanism guarantees a fast closing and opening rate. This insures that contact force and contact resistance

## PRODUCT SELECTOR GUIDE

SWITCHING	Snap-Silver contacts	Snap-Gold contacts	Wiping-Gold contacts	
ACTIONS	SPDT DPDT	, SPDT DPDT	SPDT DPDT	
MOMENTARY	0 0	0 0	-0 0	
ALTERNATE	0 0	0 0	0 0	

OPTIONS

	PUSH BUTTON CAP SIZES					
	1/2" Sq.	5%" Sq.	5%" x 3/4"	3⁄4″ Sq.	3⁄4″ x 1″	
BEZEL MOUNTING TO ACCOMMODATE	0	0	0	0	0	
BEZEL MOUNTING WITH BARRIERS TO ACCOMMODATE		0	0	0	•	
PANEL MOUNTING TO ACCOMMODATE	0	0	0	0	0 0	
MATCHING INDICATORS	0	0	0	0	O (EAD)	-

are independent of the switch's actuation speed. In the wiping-action switch, the contacts are under constant pressure (A unique Dialight design). This insures long life with a minimum build-up of contact resistance.

Both switch types are tease-proof.

of panel and snap-in -24 bezel mounting switches with momentary and alternate action configurations in SPDT and DPDT

types. There are over 240 switch variations to choose from.

- 30

Reason 3: Dialight

offers a wide variety

EACH

P/N 554-1121

(1K PRICING)

See

Dialight

The 554 illuminated switch, designed for front of panel lamp replacement, gives you a choice of five different bezel sizes . . . 34" x 1", 5/8" x 3/4", 3/4" square, 5/8" square, and 1/2" square. The first four sizes are also available with barriers. You also get a choice of six cap colors . . . white, blue, amber, red, green, and light yellow . . . four different underlying filter colors . . . red, green, amber, and blue and a variety of engraved or hotstamped legends . . . over 300 cap styles . . . over 100,000 combinations.

There is also a variety of terminal connections ... solder blade, quick connect, and for PC board insertions.

Reason 4: Dialight's 554 series is designed as a low cost switch with computer-grade quality.



#### Semiconductors

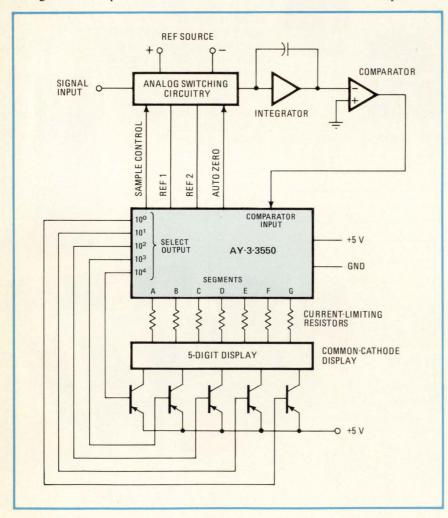
## Converter chip has dual outputs

4<sup>3</sup>/<sub>4</sub>-digit multimeter/counter provides 7-segment and multiplexed BCD outputs

In the budding market for digitalvoltmeter chips, manufacturers thus far have been concentrating on single- and two-chip analog-todigital converters for 3-digit ( $\pm 999$ ) and  $3\frac{1}{2}$ -digit ( $\pm 1,999$ ) bench, field, and panel-mounted test and measuring instruments. Now, General Instrument Corp.'s Microelectronics group in Hicksville, N.Y., is setting its sights on the process-control and medical-instrumentation markets with a new n-channel metal-oxidesemiconductor chip that has all the counting and display logic for a high-resolution  $4\frac{3}{4}$ -digit (±29,999) multimeter.

The new microcircuit, the AY-3-3550, "is unlike most available digital voltmeter chips where the outputs are multiplexed onto either a BCD bus for interface to a wide variety of displays or a 7-segment bus for interface to light-emittingdiode and similar displays," says product marketing manager John J. Wunner. The new chip, "has both direct 7-segment LED drive and multiplexed BCD outputs." It also provides six-range autoranging, autopolarity, autozeroing and three onboard oscillators that control the sample rate and reset, digit-select multiplexing, and BCD counting.

Priced at \$14.50 each in quantities



## **TI Distributors**

ALABAMA: Huntsville, Hall-Mark Electronics, (205) 837-8700. ARIZONA: Phoenix, Kierulff Electronics, (602) 273-7331, G. S. Marshall, (602) 968-6181, R. V. Weatherford Co., (602) 272-7144.

 Marshall, (602) 968-6181, R. V. Weatherford Co., (602) 272-7144.
 CALIFORNIA: Anaheim, R. V. Weatherford Co., (714) 633-9633, El Monte, G. S. Marshall, (213) 686-0141; El Segundo, TI-Supply Company, (213) 973-2571, Glendale, R. V. Weatherford Co., (213) 849-3451, Goleta, Radio Product Sales, Inc., (805) 964-6823, Inglewood, Time Electronics, (213) 649-6900, Irvine, Cramer/Los Angeles, (714) 979-3000, (213) 771-8300, G. S. Marshall, (714) 556-6400, Los Angeles, Kierulff Electronics, (213) 685-5511, Radio Product Sales, Inc., (213) 748-1271, Mountain View, Time Electronics, (408) 965-8000, Palo Alto, Kierulff Electronics, (714) 627-6292, Pomona, R. V. Weatherford Co., (714) 627-1261, San Diego, Cramer/San Diego, (714) 565-1881, Kierulff Electronics, (714) 278-2112, G. S. Marshall, (714) 278-6350, Radio Product Sales, Inc., (714) 292-5611, R. V. Weatherford Co., (714) 278-7400, Sunnyvale, Cramer/San Francisco, (408) 732-5555, Woodland Hills, Semiconductor Goncepts, (213) 884-4560.

COLORADO: Denver, Cramer/Denver, (303) 758-2100, Kierulff Electronics, (303) 371-6500, Englewood, R. V. Weatherford Co., (303) 761-5432.

CONNECTICUT: Hamden, Arrow Electronics, (203) 248-3801, North Haven, Cramer/Connecticut, (203) 239-5641, Orange, Milgray/Connecticut, (203) 795-0714.

FLORIDA: Clearwater, Diplomat/Southland, (813) 443-4514, Ft. Lauderdale, Arrow Electronics. (305) 776-7790, Hall-Mark Electronics, (305) 971-9280, Hollywood, Cramer/Hollywood, (305) 923-8181, Orlando, Cramer/Orlando, (305) 894-1511, Hall-Mark Electronics, (305) 855-4020, Winter Park, Milgray Electronics, (305) 647-5747.

GEORGIA: Atlanta, Cramer/Atlanta, (404) 448-9050

ILLINOIS: Arlington Heights, TI Supply Company. (312) 593-7660. Chicago, Newark Electronics Corp., (312) 638-4411, Semiconductor Specialists, (312) 279-1000, Mt. Prospect, Cramer/Chicago, (312) 593-8230.

INDIANA: Indianapolis, Graham Electronics, (317) 634-8202. IOWA: Cedar Rapids, Deeco Incorporated, (319) 365-7551.

MASSACHUSETTS: Billerica, Kierulff Electronics, (617) 667-8331, Newton, Cramer/Newton, (617) 969-7700, Waltham, TI Supply Company, (617) 890-0510, Woburn, Arrow Electronics, (617) 933-8130.

MARYLAND: Baltimore, Arrow Electronics, (202) 737-1700, Columbia, Technico Incorporated, (301) 461-2200, Gaithersburg, Cramer/Washington, (301) 948-0110, Kierulff Electronics, (301) 948-0250, Hyattsville, Milgray/Washington, (301) 459-2222.

MICHIGAN: Detroit, Newark Electronics Corp., (313) 967-0600, Wyoming, Newark Electronics Corp., (616) 241-6681.

MINNESOTA: Bloomington, Arrow Electronics, (612) 888-5522, Edina, Cramer/Minnesota, (612) 835-7811, Minneapolis, Semiconductor Specialists, (612) 854-8841.

MISSOURI: Kansas City, LCOMP-Kansas City, Inc., (816) 221-2400, Semiconductor Specialists, (816) 452-3900, Hazelwood, Semiconductor Specialists, (314) 731-2400, St. Louis, LCOMP-St. Louis, Inc., (314) 647-5505.

NEW JERSEY: Camden, General Radio Supply Co., (609) 964-8560, Cherry Hill, Cramer/Pennsylvania, (215) 923-5950, (609) 424-5993, Milgray/Delaware Valley, (609) 424-1300, (215) 228-2000, Clark, Ti Supply Company, (201) 382-6400, Moonachie, Cramer/ New Jersey, (201) 935-5600, Moorestown, Arrow Electronics, (609) 235-1300, Rutherlord, Kierulf Electronics, (201) 935-2120, Saddlebrook, Arrow Electronics, (201) 797-5800.

NEW MEXICO: Albuquerque, Cramer/New Mexico, (505) 265-5767

NEW YORK: East Syracuse, Cramer/Syracuse. (315) 437-6671, Farmingdale, Arrow Electronics. (516) 694-6800. Fishkill, Arrow Electronics. (914) 896-7530. Freeport, Milgray Electronics. (516) 546-6000. (201) 432-4300. Hauppauge, Cramer/Long Island. (516) 231-5600. Semiconductor Concepts. (516) 273-1234. Rochester, Cramer/Rochester. (716) 275-0300. Rochester Radio Supply Co., (716) 454-7800.

NORTH CAROLINA: Raleigh, Hall-Mark Electronics, (919) 832-4465, Winston-Salem, Cramer/Winston-Salem, (919) 725-8711.

OHID: Cleveland, Arrow Electronics, (216) 464-2000, Cramer/ Cleveland, (216) 248-8400, Dayton, ESCO Electronics, (513) 226-1133, Kettering, Arrow Electronics, (513) 253-9176. OKLAHOMA: Tulsa, TI Supply Company, (918) 437-4555.

OREGON: Portland, Almac/Stroum Electronics, (503) 292-3534

TEXAS: Dallas, TI Supply Company, (214) 238-6830, Houston, Harrison Equipment Co., (713) 652-4700, TI Supply Company, (713) 777-6011, R. V. Weatherford Co., (713) 688-7406.

UTAH: Salt Lake City, Standard Supply Company, (801) 486-3371. WASHINGTON: Seattle, Almac/Stroum Electronics. (206) 763

WASHINGTON: Seattle, Almac/Stroum Electronics, (206) 763-2300, Kierulff Electronics, (206) 763-1550. WISCONSIN: New Berlin, Arrow Electronics, (414) 782-2801.

WISCONSIN: New Berlin, Arrow Electronics, (414) 782-2801 Wauwatosa, Semiconductor Specialists, (414) 257-1330.

CANADA: Downsview, CESCO Electronics LTD, (416) 661-0220, Cramer/Canada, (416) 661-9222, Montreal, CESCO Electronics LTD, (514) 735-5511, Future Electronics, (514) 735-5775, Zentronics LTD, (514) 735-5611, Ottawa, CESCO Electronics LTD, (613) 729-5118, Future Electronics, (613) 232-7757, Zentronics LTD, (613) 238-6411, **Quebec City**, CESCO Electronics LTD, (418) 524-4641, **Rextdale**, Future Electronics, (416) 677-7820, **Toronto**, Zentronics LTD, (416) 789-5111, (416) 787-1271.

C.

TEXAS INSTRUMENTS

Electronics / January 6, 1977

	TI MOS 4K RAM Line Summary							
Device Type	No. of Pins	Maximum Access Time	Minimum Cycle Time	Clock Input	Power Supplies			
4030	22	300ns	470ns	12V	-3,+5,+12V			
4030-1	22	250ns	430ns	12V	-3,+5,+12V			
4030-2	22	200ns	400ns	12V	-3, +5, +12V			
4050	18	300ns	470ns	12V	-5,+12V			
4050-1	18	250ns	430ns	12V	-5,+12V			
4050-2	18	200ns	400ns	12V	-5,+12V			
4051	18	300ns	470ns	TTL	-5,+12V			
4051-1	18	250ns	430ns	TTL	-5,+12V			
4060	22	300ns	470ns	12V	±5,+12V			
4060-1	22	250ns	430ns	12V	±5,+12V			
4060-2	22	200ns	400ns	12V	±5,+12V			
4060-3	22	150ns	380ns	12V	±5,+12V			


## 4K RAMs. Choose from 12. From the first source. Texas Instruments.

If your system depends on memory performance, you can't afford a wrong choice.

Since memory is critical to your system cost and performance, selection of a 4K RAM supplier is crucial. You need the experience and capability that comes from the largest 4K RAM manufacturer in the world. Texas Instruments.

By combining a single transistor cell with N-channel silicon gate process to fabricate 4K RAMs three years ago, TI earned the leadership position in high volume MOS RAM production.

This manufacturing method became the industry's standard.



And it's easy to see why TI continues to be an acknowledged leader: Proven reliability. Volume availability. Plastic packaging expertise. And the broadest 4K RAM family. Twelve different device types are now in production. Availability is off-the-shelf. Maximum access time ranges from 300ns to 150ns. Choose 0°C to 70°C industrial, or -55°C to 85°C extended temperature range. Hi-Rel versions too. Processed to Class B of MIL-STD-883 per Level III of TI 38510/MACH-IV Program (prefix SMC). In fact, the industry's first JAN 4K RAM specification is written around TI's 4K MOS memories.

MOS RAMS

For 4K RAMs, make the right choice. Texas Instruments.Call your TI Distributor today. He's listed to the left.

## TEXAS INSTRUMENTS

63103-A

## from Electronic Measurements . . .

## XENON & Arc Lamp MERCURY Arc Lamp Power Supplies

There's a better way to power arc lamps.

A much better way.

We combined advanced switching regulator techniques with a single-pulse ignition design that will pave the way for new and enhanced OEM light control systems.

E/M's Xenon & Mercury series of arc lamps supplies, with separate, modular packaging of power chassis and igniter chassis, provide a revolutionary solution for powering precision, high-intensity

light control systems:



• 4:1 reduction in size and weight

- 2:1 improvement in efficiency
- 4:1 improvement in regulation and ripple

Basic Model	Voltage (V)	Current (A, DC)	Mode*	Lamp Application
		200 WATT	PACKAGE	
EMXE 75 EMXE 150 EMXE 150/VIX EMHG 200	14 20 12 65-50	to 7.0 to 8.5 12.5 3.1 to 4.0	CP CC or CP CC CP	35 & 75 watt xenon 150 watt xenon VIX 150 xenon 200 watt mercury (50 & 100 also avail.)
State States	and the	500 WATT	PACKAGE	
EMXE 500 EMHG 500	20 85-70	to 27 5.9 to 7.1	CC CP	450 & 500 watt xenon 300 to 500 watt mercury
		1000 WATT	PACKAGE	
EMXE 1000 EMHG 1000	20 80	to 55 12.5	CC CP	600 to 1000 watt xenon 600 to 1000 watt mercury
*CP=constant	power: CC=	constant curre	nt	

\*CP=constant power; CC=constant current

Individual models are available for most xenon and mercury lamp applications and wattages.

To order, or for any technical information, call **TOLL FREE (800) 631-4298** 

ELECTRONIC MEASUREMENTS INC.




405 Essex Road, Neptune, N.J. 07753 Phone (New Jersey) 201-922-9300 (Toll free) 800-631-4298 Specialists in Power Conversion Equipment of 100, the immediately available AY-3-3550 is a dual-slope device that typically draws 12 milliamperes from a single + 5-volt power supply and can handle supplies from +4.5v to +11 v. The 40-pin chip has a conversion rate of up to 100 readings per second, and, depending on the linear circuitry, is accurate within  $0.003\% \pm 1$  count over its operatingtemperature range of  $0^{\circ}$ C to  $+70^{\circ}$ C. However, to operate as a complete a-d converter, the integrated circuit requires two voltage references, a dual operational-amplifier package for integrator and comparator functions, plus a dozen external parts.

General Instrument expects the AY-3-3550 to be used in markets different from those of existing a-d converters, such as the recently introduced single-chip MC14433 from Motorola Inc. [*Electronics*, Dec. 9, p. 140] and Siliconix Inc.'s two-chip LD110/111, both of which are  $3\frac{1}{2}$ -digit products.

The GI chip "is more likely to find applications in instrumentation that is more complex than low-cost digital multimeters, although its low power requirements make it useful for portable laboratory instruments too," Wunner says. "Because of its feature orientation—display and counting capability—it's more apt to find application in recording instruments, such as those used in the process-control and medical-instrument markets."

Oddly, the AY-3-3550 to date has been used only in three portable digital multimeters, having been a proprietary development for Simpson Electric Co. in Elgin, Ill. Until now, the device has not been available to the general industry. However, it has not been utilized to its full capability, notes Simpson's director of engineering Perry Toback. Thus far, it has been used in two nonautoranging 31/2-digit multimeters with different cases and in a 31/2digit multimeter with autoranging. "Plans are to utilize the chip in new 4<sup>1</sup>/<sub>2</sub>-digit multimeters, likely due for market introduction during 1977," Toback says.

The 4<sup>3</sup>/<sub>4</sub>-digit multimeter/counter circuit represents a significant ex-



## Now Du Pont FORMON Solder Compositions put it all together for thick film hybrid circuits.

Du Pont FORMON® Solder Compositions give you the same solid cost and performance benefits you've seen in Du Pont's complete compatible systems of conductor, resistor and dielectric compositions.

Unlike wave or dip soldering, FORMON Solder Compositions are selectively screen printed and reflowed, giving you:

• Constant alloy composition and consistent performance. You avoid solder pot contamination.

• Controlled deposition. Screen printing puts solder only where you

want it—away from sensitive components and without "bridging" between adjacent conductors.

• Simple component assembly. Components are easily positioned on the wet solder paste, holding the components in place through reflow.

The complete line of FORMON Solder and Braze Compositions includes a full range of alloys and melting temperatures compatible with Du Pont conductors. All materials are backed by comprehensive quality control to assure purity and batch-to-batch consistency.

Du Pont Conductor	FORMON® Solder	
Compositions	Compositions	
Pd/Ag 9308 Pt/Ag 9770	10 Sn/88 Pb/2 Ag 8961 95 Sn/5 Ag 8518 62 Sn/36 Pb/2 Ag 8922	
Pt/Au 9596	10 Sn/90 Pb 8520	
Pt/Au 9885	60 Sn/40 Pb 8522	
Au 9791 Au 9910	88 Au/12 Ge 8513 80 Au/20 Sn 8511 50 Pb/50 In 9567	

If you manufacture or assemble thick film hybrid microcircuits or passive components, come to Du Pont Electronic Materials Division, <u>the systems people in thick films</u>. Write the Du Pont Company, Room 25451, Wilmington, DE 19898.

## **Electronic Materials Division**



## LEAD with the

Solderless press-fit backpanel connector systems from Elfab build economy and reliability into your electronic assemblies. For printed circuit assemblies, the EDGE-PAC system offers an edge card pressfit connector for all popular contact spacings. MULTI-PAC systems, designed to interface multiple circuit plane assemblies, offer substantial cost reduction over conventional wiring methods. Solderless, press-fit DIP-PAC

() ELFAB

receptacles for dual in-line IC's, provide greater reliability, low cost and easy change-out features. Another innovation at Elfab is the PWR-PAC and MAG-PAC systems for arraying metal planes and circuit boards in the backpanel where low-loss voltage supply or EMI shielding is required.

Lead with the Pac ... solderless backpanels from Elfab.

Send for our new catalog today! Call or write Elfab Corporation (214) 233-3033, P. O. Box 34555, Dallas, Texas 75234.

The Leader in Press-fit Technology

Circle 146 on reader service card


## If you want a microcomputer with all of these standard features...

• 8080 MPU (The one with growing software support) • 1024 Byte ROM (With maximum capacity of 4K Bytes) • 1024 Byte RAM (With maximum capacity of 2K Bytes) • TTY Serial I/O

• EIA Serial I/O • 3 parallel I/O's • ASCII/Baudot

terminal com

atibility with TTY machines or video units
Monitor having load, dump, display, insert and go functions



 Complete with card connectors • Comprehensive User's Manual, plus Intel 8080 User's Manual Completely factory assembled and tested-not a kit · Optional ac-

cessories: Key-board/video display, audio cassette modem interface, power supply, ROM programmer

and attractive cabinetry ... plus more options to follow. The HAL MCEM-8080. \$375

microcomputer you can buy. For

details on the MCEM-8080, write

today. We'll also include compre-

hensive information on the HAL

based terminal, the terminal that

DS-3000 KSR microprocessor-

## ... then let us send you our card.

HAL Communications Corp. has been a leader in digital communications for over half a decade. The MCEM-8080 microcomputer shows just how far this leadership has taken us...and how far it can take you in your applications. That's why we'd like to send vou our card-one PC

board that we feel is the

best-valued, most complete



gives you multi-code compatibility, flexibility for future changes, editing, and a convenient, large video display format.

**HAL Communications Corp.** Box 365, 807 E. Green Street, Urbana, Illinois 61801 Telephone (217) 367-7373

#### **New products**

pansion in GI's digital voltmeter chip family, none of which has offered autoranging or autozeroing. The initial AY-5-3500 was a singleramp, 3<sup>3</sup>/<sub>4</sub>-digit voltmeter chip without autopolarity, but it could either drive a 7-segment LED or multiplex BCD outputs. The subsequent AY-5-3507 and AY-5-3510 were 31/2-digit voltmeter chips with dual-ramp integration and autopolarity, with the former tailored for direct 7-segment LED drive and the latter for BCD outputs.

General Instrument Corp., Microelectronics Group, 600 W. John St., Hicksville, N.Y. 11802. Phone (516) 733-3000 [411]

## Erasable 8, 192-bit PROM has 450-ns access time

The TMS 2708 JL is an 8,192-bit programable read-only memory that can be erased by exposure to ultraviolet light. Pin-for-pin compatible with Intel's similarly numbered device, the n-channel silicon-gate EPROM has maximum access and minimum cycle times of 450 nanoseconds. The memory is organized as 1,024 8-bit words.

All inputs can be driven by series 74 transistor-transistor logic circuits with external pull-up resistors. Each



output can drive one series 74 TTL circuit without external resistors.

Housed in a 24-pin dual in-line package, the memory sells for \$98 in small quantities. The price drops to \$73 each for 25 to 99 units and to \$64 per unit for quantities in excess

## Magnecraft adds the Class 78... to make the most complete line of General Purpose Relays. Anywhere.

Class 78 type relays are widely used, general purpose relays. Slightly larger than one cubic inch, these relays provide the most switching capability per cubic inch that your money can buy. And they're interchangeable with all comparable types.

Designed with great flexibility, and in a wide range of AC and DC coil voltages, the Class 78 standard contact combinations are 4PDT for 1, 3 and 5 amps, and DPDT for 5 and 10 amp switching. Barriered contacts available on some versions for opposite polarity switching. All relays are available with either solder, or P.C. terminals. The 4PDT version is also available with bifurcated contacts. A full range of sockets are also available. This includes screw terminals, solder and printed circuit types.

For complete information and specifications, WRITE FOR OUR CLASS 78 BULLETIN. Magnecraft Electric Company, 5575 N. Lynch Avenue, Chicago, Illinois 60630.

DPDT 10 AMP QUICK-CONNECT TERMINALS



DPDT 10 AMP P.C. TERMINALS



CLASS 78 <u>WITH SOCK ET</u>

4PDT 3 AMP SOLDER

3 AMP SOLDER TERMINALS

4PDT 3 AMP P.C. TERMINALS





## A Breakthrough in Pressure Transducer Design

The highest performance requirements of a transducer can be met economically and efficiently with the use of the CEC<sup>®</sup> 1000 Sputtered Gage Pressure Transducer, the most consistently accurate, stable and reliable thin film transducer available. Obtainable in full scale pressure ranges from 15 to 10,000 psi, the CEC<sup>®</sup> 1000 also features an innovative double case isolation which insures against externally induced mounting stresses.

Manufactured in accordance with the program quality requirements of MIL-Q-9858A, the CEC® 1000 provides combined linearity, hysteresis and nonrepeatability of  $\pm 0.25\%$  of the full scale output. Advanced techniques in sputtered film deposition have created sensing elements which deliver performance stability of  $\pm 0.1\%$ , or better, for extended operation under the most severe environmental conditions.

The CEC<sup>®</sup> 1000 is capable of Total Error-Band Performance and long-term stability — far exceeding the performance of "average" transducers. Tell us your operational parameters of your application. You may be surprised to hear of the Total Error-Band Performance attainable with the CEC<sup>®</sup> 1000.

## 

360 SIERRA MADRE VILLA PASADENA, CA 91109

In Canada: 125 Norfinch Drive, Downsview, Ontario M3M 3B5

CEC is a registered trademark of Bell & Howell © Bell & Howell 1975 of 100. Delivery is from stock. Texas Instruments Inc., Inquiry Answering Service, P.O. Box 5012, M/S 308 (Attn: TMS 2708), Dallas, Texas 75222. Phone David Ford at (713) 494-5115 Ext. 3281 [413]

## Monolithic v-f converter operates up to 100 kHz

A monolithic voltage-to-frequency converter that sells for \$9.50 in hundreds has a typical nonlinearity of 0.05% at 10 kilohertz and 0.1% at 100 kHz. Maximum nonlinearity for the AD537J is 0.15% at 10 kHz for temperatures from 0 to 70°C. A "K" version, which has a maximum nonlinearity of 0.07% at 10 kHz, is priced at \$13.50. The "S" version, which sells for \$19, has the same specifications, except that it maintains them over a range of -55 to  $125^{\circ}$ C.

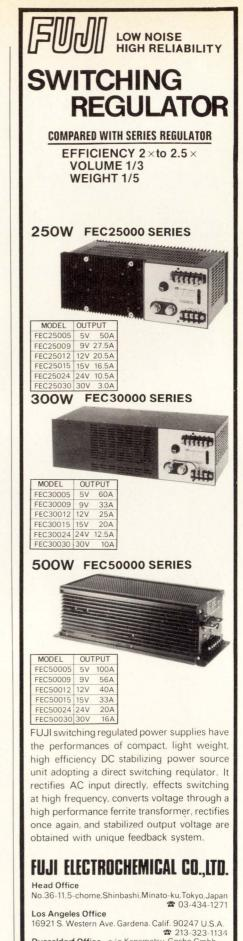
All three units operate from a power supply of as little as 5 volts and consume only 1.2 milliamperes. They maintain their linearity down to frequencies well below 1 hertz, and they are guaranteed to operate over an 80-dB dynamic range. Output is a square wave, rather than a train of pulses, allowing the converter to transmit data over relatively narrow-band transmission lines.

Sensitive enough to transmit data from such low-level sources as thermocouples, the AD537 contains



a 1.00-volt reference supply for driving resistive transducers. A second temperature-sensitive output voltage enables the converter to function as the heart of a digital thermometer.

Analog Devices Inc., P.O. Box 280, Norwood, Mass. 02062. Phone Lowell Wickersham at (617) 329-4700 [414]



Dusseldorf Office c/o Kanematsu-Gosho Gmbh 4, Dusseldorf, Karl-Rudorf Strasse 178, West Germany 211-38811

Circle 200 on reader service card

# The great two for one ROM sale!

This is our wicked scheme to get you hooked on EA ROMs. If you order 1 to 1000 ROMs with new patterns before February 28, 1977 for delivery by May 30, 1977, we'll give you an equal number free.

The charge for the mask remains the same.

You'll be getting your memories from the world's largest supplier of high-density ROMs. Electronic Arrays has made ROMs with over 1800 different mask patterns. We were first to introduce big 16K ROMs. We now deliver over a billion bits of ROM every month and are on our way to two billion per month.



For every one you buy you get another free Here's your chance to get any of these five advanced N-channel MOS ROMs at an extraordinary bargain.

All these ROMs operate on a single +5v supply. (Many otherwise competitive ROMs require two or three supplies.) All are static. All connect directly to TTL logic. All come in 24-pin DIPs. Military versions meet the criteria of MIL STD 883 class B.

Order before February 28 to get the best ROMs at the best price ever.

For more information, phone now on our toll-free WATS line listed below.

Туре	Organization	Max. access	Power
EA4700	1024 x 8	350 ns	500 mW (.06 mW/bit)
EA2308* /8308A	1024 x 8	400 ns	500 mW (.06 mW/bit)
EA4600	2048 x 8 or 4096 x 4	550 ns	575 mW (.03 mW/bit)
EA8316E* /2316E	2048 x 8	425 ns	600 mW (.04 mW/bit)
EA8316A* /2316A	2048 x 8	600 ns	550 mW (.03 mW/bit)

Electronic Arrays, Inc., 550 E. Middlefield Rd., Mountain View, Calif. 94043/tel. (415) 964-4321 TWX 910-379-6985 Outside California use toll-free WATS (800) 227-9962 EAST, Cherry Hill, NJ (609) 795-5066 WEST, Huntington Beach, CA (714) 968-3775 EUROPE, Aalsmeer, The Netherlands, 02977-23722 FAR EAST, Tokyo, Japan (03) 591-5241



\*Intel replacement

Electronics / January 6, 1977

## WE TOLD GARY PETERSON TO CUT IT OUT.

Design engineer Gary Peterson chose MACOR machinable glass-ceramic instead of alumina or beryllia for the 2½ inch diameter circuit base that is the heart of a new angle transducer manufactured by Hewlett-Packard.

In the past, such parts might have been made from alumina or berylia in a time-consuming, costly process that involves casting or pressing in a mold, then grinding and polishing to desired flatness.

Parts made from MACOR machinable glass-ceramic can be cut from bar stock with ordinary metal-working tools in one-tenth the time. Says Peterson: "MACOR enabled us to develop a product With MACOR<sup>™</sup> machinable glass-ceramic from Corning, it's easy



New HP 3810A Total Station electronic distance and angle measuring device.


with minimum tooling."

With MACOR machinable glass-ceramic, milling, threading, and boring can be performed to precision tolerances of  $\pm 0.0005$  inch, using standard metalworking tools and equipment. No firing is required after machining. Available in sheet, rod and bar stock in standard sizes.

TT I F. UN

For more information and complete specifications, phone or write: Machinable Glass-Ceramic Department, Corning Glass Works, Corning, New York 14830/(607) 974-8626

MACOR machinable glass-ceramic. A better way of doing things . . . from Corning.



### Communications


## Beeper cube is small but loud

Folded-horn device has free-field output of 105 dB at 1 inch and 2.1 kHz

In designing transducers for portable pagers, the objective is to get the most sound out of the smallest volume at the lowest price. A miniature unit from Dyna Magnetic Devices probably comes nearer the target than anything previously developed. Its free-field sound output at 1 inch is a minimum of 105 decibels for an input power of 80 milliwatts at 2.1 kilohertz. Despite this high output, the cube-shaped device measures only 0.64 in. on a side and weighs less than 6 grams. The price in OEM quantities is less than \$3.

The secret behind the transducer's performance is its folded-horn construction. In addition to a driver, the cube contains sound channels that comprise an exponential horn tuned to 2.1 kHz. Unlike a resonant cavity, the horn is a broadband device, so tuning is not critical. Its response cuts off at about 800 hertz and extends up to about 10 kHz. The performance is specified at 2.1 kHz because that frequency has become standard among manufacturers of the pocket-size paging devices commonly known as beepers.

The beeper cube is offered with impedances ranging from 2 to 2,000 ohms. It comes equipped with solder



tabs for easy mounting on printedcircuit boards. A variety of mounting arrangements can be provided.

Although designed specifically for the mushrooming beeper market, which is expected to average 250,000 units a year over the next four years, the cube also has applications in computer fault alarms and in other electronic systems. In one application, for example, a beeper cube is used in conjunction with a keyboard to provide audible verification of each keystroke. Finally, because of its relatively wide bandwidth, the cube makes an acceptable loudspeaker for voice communications when small size is more important than high fidelity.

Dyna Magnetic Devices Inc., 200 Frank Rd., Hicksville, N.Y. 11802. Phone (516) 681-5100 [401]

#### Tone-separation filter

### gives 30-dB separation

A pretuned hybrid active filter that separates composite low- (200 hertz to 940 Hz) and high- (1,209 Hz to 3,000 Hz) group frequencies into independent low- and high-tone outputs provides a minimum of 30 dB of separation between low- and highgroup tones. The filter is intended for such dual-tone detection applications as alarm-status reporting, supervisory control, data-transmission, radio paging, and, of course, Touch-Tone telephone signaling. Priced at \$76.50 each for quantities of 10 to 24, the model 6300-001 has a delivery time of three weeks.

Data Signal Corp., 40-44 Hunt St., Watertown, Mass. 02172. Phone Clarence Walker at (617) 926-5080 [404]


### 9,600-b/s modem meets

### CCITT recommendation V.29


Developed to meet international requirements for high-speed modems that are compatible with CCITT Recommendation V.29, the LSI 96/V.29 can operate at 9,600 bits per second over M58 or M102 trans-



Machinable Glass-Ceramic



#### General MACOR parts do not sacrifice strength, hardness, or porosity to achieve this machinability.




Machining

Only standard tools and equipment are required. Tolerances of  $\pm.0005''$  routinely achieved. Wafers cut as thin as .005''.



Metallization Thick film metallization by using metal inks (silver, gold and silver/ platinum). Thin film metallization by sputtering.



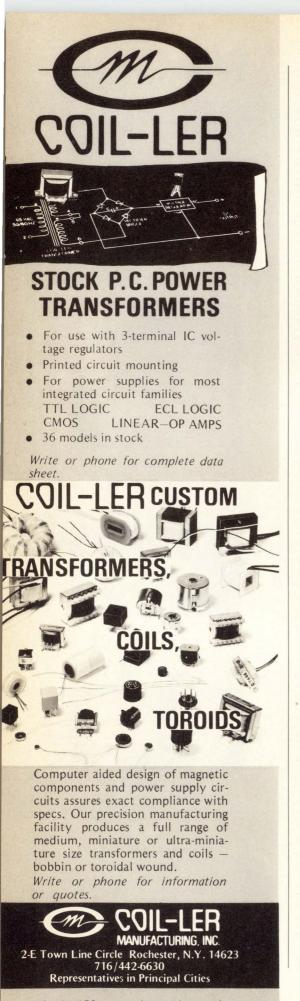
#### Sealing & Joining

Hermetic seals using glass frits good to 800°F. Strong joints using epoxy. Soldered joints on metallized parts.

#### Features at a Glance

Machinable with ordinary metalworking tools No firing needed after machining Excellent dimensional stability Good thermal shock resistance Ultra high dielectric strength Compatible thermal expansion coefficient Low thermal conductivity Low loss tangent Zero porosity and zero water absorption Non-magnetic

MACOR™ Machinable Glass-Ceramic Dept., Corning Glass Works, Corning, N.Y. 14830



mission lines. In accordance with the recommendation, the modem uses an adaptive equalizer, plus combined phase and amplitude modulation. The modem is available with such options as an eye-pattern generator, a four-channel multiplexer, a fourchannel buffered multiplexer, remote loopback, a 75-b/s secondary channel, alternate voice/data, an elastic store buffer for masterclocked systems, and a built-in modem-sharing unit. In small quantities, the basic modem sells for \$9,350. Delivery time is 30 days. Codex Corp., 15 Riverdale Ave., Newton, Mass. 02195. Phone (617) 969-0600 Codex Europe SA, Bte 7/Ave de Tervuren 412, B-1150 Brussels, Belgium. Phone 762.23.51 [403]

## Synchronous modem runs at 4,800 b/s

The Micro-Processor 48 synchronous-transmission modem operates at 4,800 bits per second. Able to work in multipoint, point-to-point, or switched environments, it uses a microprocessor to perform all arithmetic calculations involved in automatic adaptive equalization, line filtering, signal modulation and demodulation, and data randomizing. Available in both end-user and OEM packages, the modem sells for \$3,000 in single quantities and \$2,500 in lots of 30. It can also be leased for \$105 a month on a twovear contract or \$95 a month on a three-year lease.

Paradyne Corp., 8550 Ulmerton Rd., Largo, Fla. 33540. Phone Robert Budenstein at (813) 536-4771 [405]

## Slow-scan TV system

### operates over voice lines

The Phoneline Television System, which operates at a reduced bandwidth, can transmit images from one or more closed-circuit TV cameras to one or more monitors anywhere in the world via ordinary voice-grade phone lines. The heart of the system



PRICE \$299.50 F.O.B. South Laguna Models with other temperature ranges available. For details write to:

on a large 41/2-inch meter.



Developed specifically to meet the increasingly stringent safety standards and regulations for electrical and electronic products, General Electric's LEXAN 940 resin provides a new level of performance in flame-retardant materials.

Based on a technological breakthrough, LEXAN 940 resin, both opaque or transparent, offers a UL 94 V-O\* rating, an oxygen index of 35 and lower smoke emission. Yet, unlike ordinary flameretardant plastics, it doesn't sacrifice processability. Melt strength, mold shrinkage and surface appearance are excellent. Forget streaked molded part surfaces.

What's more, new LEXAN 940 resin offers all the standard LEXAN resin properties, including lower finished part cost than metal, metal-like strengths, 110°C (with impact) UL continuous-use rating, high dielectric strength, clarity or molded-in color, and excellent dimensional stability, weatherability and gloss.

stability, weatherability and gloss. Best of all, it's been proven. For case histories and complete information, write: LEXAN Products Section 286, Plastics Division, General Electric Company, One Plastics Ave., Pittsfield, MA 01201.

\* This rating is not intended to reflect hazards presented by this or any other material under actual fire conditions.

## IF YOU'RE CAUGHT BETWEEN METAL'S COSTS AND FLAME-RETARDANT PLASTIC'S PROCESSING PROBLEMS, NEW LEXAN<sup>®</sup> 940 CAN GET YOU OUT.

WHAT THE WORLD IS COMING TO: GE PLASTICS LEXAN® NORYL® VALOX® GENAL®

GENERAL 🋞 ELECTRIC



## Our new low-cost industrial converter products are standard, too.

Standards, like that plug, make life less complicated.

That's why we're leading the campaign to standardize converter products.

And the group you see here is just part of a growing family that starts as low as \$19.50 in the 100-piece quantity.

They're on-the-shelf, for quick delivery. A new line of DAC's and ADC's for designers who can use standard functions. Plus thin-film ladder networks and a precision voltage reference to give exceptional design flexibility. These competitively priced, industry-standard converter products can save you engineering, manufacturing, and inventory time and money. And you have a wide selection of package types and temperature ranges to fit your exact applications.

Learn more about Beckman-quality, Beckmanbacked hybrids. They'll make your life easier, too.

For data, write or call Helipot Division, Beckman Instruments, Inc., 2500 Harbor Blvd., Fullerton, CA 92634. Phone: (714) 871-4848, Ext. 1776.



**HELIPOT DIVISION** 

If you need hybrids, you should know about Beckman.

is the series 500 scan converter, which converts normal 525-line realtime images into 128-line-by-128line images that are produced at the rate of one every 8 seconds. Motion is simulated by a wiping effect in which a new image replaces the old one by being wiped onto the screen from top to bottom.

Although the system is not suitable for fast-action situations, it is expected to have many applications such as monitoring instrument gauges, comparing signatures on checks, identifying a person's face, and security monitoring.

Robot Research Inc., 7591 Convoy Court, San Diego, Calif. 92111. Phone Joseph Hawkins at (714) 279-9430 [407]

#### Fiber-optic LED driver

operates at 5.0 megahertz

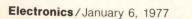
A module that converts TTL levels into currents suitable for driving light-emitting diodes in fiber-optic communications systems operates from dc up to a minimum of 5.0 megahertz. Although the LED current is limited to 100 milliamperes by an internal resistor, provision is made for an external resistor to increase the current as high as 300 mA. The model FDM-1D-D has a strobe pin that may be used to disable the device on command. This makes it easy to distribute data from a common source, via several optical links, to various designations. Housed in a 24-pin plastic dual inline package, the FDM-1D-D sells for \$35 each in lots of one to nine, dropping to \$28 in quantities of 10 to 49. Delivery is from stock to three weeks.


Radiation Devices Co., P.O. Box 8450, Baltimore, Md. 21234. Phone (301) 628-2240 [408]

### Voice recorder contains

no moving parts

A voice recorder that uses a solidstate memory instead of magnetic tape is reported to be much more





## NSL COVERS THE SPECTRUM

Whether it be PHOTOCELLS for photoelectric smoke detectors, digital watches, water purifiers, photo-copiers, streetlight and photoelectric controls, or gas and oil flame detection; PHOTO-DIODES, PHOTOVOLTAIC CELLS, PHOTO-TRANSISTORS or PHOTODARLINGTONS for computer peripherals, optical character recognition, telephone facsimile, photographic, security or communication systems;CUSTOMIZED OPTO-COUPLERS for electric heat controls, television receivers, electronic musical instruments or medical electronics; NSL has the optoelectronic component. For established or new photoelectric applications, contact NSL, the OPTOELECTRONICS specialist.




NATIONAL SEMICONDUCTORS LTD 331 Cornelia Street, Plattsburgh, N.Y. 12901 (518) 561-3160 2150 Ward Street, Montreal, P.O. H4M 1T7 (514) 744-5507 Stamford House, Altrincham WA 141DR, England


Circle 155 on reader service card



## If this is all you're seeing,



## this is what you're missing



The AO® DICV Differential Interference Contrast Microscope makes the big difference.

With a standard brightfield microscope you see only what is shown in the top sample.

Now look at the bottom sample. The AO DICV Microscope can help you see surface irregularities, inclusions and faults long before final testing. Long before you have invested more production time and money in a circuit or component that is defective.

By using incident light, after Nomarski, the AO DICV Microscope reveals significant detail in outstanding relief through vivid contrast enhancement.

So, if missing detail is costing you money, you can't afford to overlook the AO DICV Microscope. For details or a demonstration see your AO Dealer or write American Optical, Scientific Instrument Division, Buffalo, NY 14215.



Electronics / January 6, 1977

reliable than recorders with moving parts. Designated the model VSU/500, the recorder provides the same functions as conventional tape units: record, playback, and rerecord. Instead of a rewind function, the recorder has an instant-ready feature that allows a message to be reset to the beginning instantly.

Available message lengths range from 2.5 seconds to 12.5 seconds in 2.5-second increments. Typical applications are for short-duration repetitive messages such as automatic telephone intercept recordings and call-sign identification in voiceradio applications.

The VSU/500 operates from power supplies of  $\pm 12$  v dc and -5 v dc. It has an input impedance of 1 megohm, and its output can provide a peak-to-peak voltage of 8 volts across a 600-ohm load. Comex Systems, Executive Drive, Hudson,

N.H. 03051. Phone (603) 889-8564 [409]

Line drivers and receivers meet RS-422/3 standards


To meet the needs of the new RS-422 and RS-423 interface standards, which are similar to the well-known RS-232C, except that they specify longer cable lengths and higher data rates, Motorola has introduced its MC3486 quad line receiver and MC3487 quad line driver. Both devices work at Schottky-TTL levels, have three-state outputs, and operate from a single 5-volt supply.

Propagation delays are typically 25 nanoseconds through the receivers and 15 ns through the drivers. Typical rise and fall times at the driver outputs are less than 20 ns. The short-circuit output current of any driver is a minimum of 40 milliamperes.

Offered in 16-pin plastic and ceramic dual in-line packages, the devices, in quantities of 100 or more, sell for \$2.25 each in plastic and \$2.50 in ceramic.

Technical Information Center, Motorola Semiconductor Products Inc., P.O. Box 20294, Phoenix, Ariz. 85036. Or phone Linear Product Marketing at (602) 962-2294 [406]







Industrial

## Panel counter is easy to program

Thumbwheel control provides readings directly in engineering units

A problem with most factoring counter/timers-meters with time periods that can be adjusted so they read directly in engineering unitshas been that they are difficult to program. Typically, the user has to consult a thick reference manual to determine exactly how to connect the programing pins to get the time period he needs.

DigiTec's 8150 series makes things much simpler. With three of its models—the 8151 counter, the 8156 totalizer, and the 8159 timer programing is simply a matter of setting an array of seven front-panel thumbwheel switches. Its other three models—the 8150 counter, the 8155 totalizer, and the 8158 timer—are programed by an orderly interconnection of decimal jumpers on the rear connector. Once the user is familiar with the instrument, he has no need to consult the instruction manual every time he wants to make a change in the program.

All six models in the series operate from any transducer that produces pulses with amplitudes from 10 millivolts to 170 v rms. Input shaping circuits span the frequency range from dc to 1 megahertz and include provision for contact debouncing. Standard features include a crystal clock for precision time measurements, C-MOS and p-MOS large-scale-integrated circuitry for high noise immunity and low power consumption, and a six-digit lightemitting-diode display.

Among the available options are a comparator alarm, binary-codeddecimal output, and two input multipliers. The comparator alarm indicates by relay closure or TTL-level output that a predetermined limit has been exceeded. The limit is set by front-panel thumbwheel switches.

Field-installable, the buffered, parallel BCD output is TTL-compatible and offers single-line-enable operation. The single-line-enable feature permits the BCD outputs of many instruments to be connected in parallel to a common data bus and addressed individually by a single line. This eliminates the costly switching of multiple BCD lines.

The input multipliers reduce the time required to make a high-resolution measurement on a low-rate input signal. One option is a simple



## At last, a miniature Thumbwheel Switch you can turn"off" as well as "on".


Recently, we introduced an inspired new line of miniature

10 position thumbwheel switches-usually labeled "0-9". The only problem was that some instrument applications required 10 active positions! In effect, this meant the only way to shut off the switch was to pull the plug. To remedy this situation, C & K now offers an 11-position switch – 10 active positions plus "off". The new switch is uniquely adaptable. Each section is a switch by itself, or the switches may be stacked together to handle the most complex switching tasks. The 11-position thumbwheel is also available in front and rear mounting models. In either grey or black matte bodies. In a choice of 6 colored wheels. Write or call today, and we'll turn you "on" to all the details.

C&K Components, Inc., 103 Morse Street, Watertown, MA 02172. Tel: (617) 926-0800 TWX:710-327-0460 TELEX: 92-2546 Free Engineering Sample on Request.

Circle 159 on reader service card





## SHOULDN'T YOUR FREQUENCY COUNTING DOLLARS BUY TIME, TOO?

It used to be that to get time and frequency measurements you paid extra. No more.

For about what you would pay for frequency measurement only, Fluke's 1900A counter gives you multi-function capability.

And for \$375<sup>\*</sup>, some features you just wouldn't expect.

We give you a broad frequency range from 5 Hz to 80 MHz with sensitivity of 25 mV, typically 15 mV.

Four manually selected gate times give resolution down to 0.1 Hz.

Then, true to its name, the 1900A multi-counter gives you a period mode. With it you can measure the duration of a single input cycle, useful for high resolution of low frequencies.

For finer resolution, the 1900A has a period average mode for averaging cycle times over 10, 100 or 1000 cycles.

You can't do that with "frequency only" counters.

Another extra built into the 1900A is the totalize mode. With six-digit LED display, the 1900A will totalize 10<sup>6</sup> events and provide overflow indication after that. And annunciation in MHz, kHz, ms or µs is automatic.

We've also built ease of operation into the 1900A. For times when training is a bottleneck, you get autoranging.

This feature automatically selects the most suitable gate time (or period averages) for the highest signal resolution without overflowing.

Simple to use.

And the 1900A has autoranging hysteresis that makes it easy to measure signals full of a lot of frequency or phase modulation.

Redundant up- and down-ranging is eliminated.

And to ensure that initial measurements are correct, the 1900A has autoreset. With it a new measurement sequence begins every time a front panel switch is activated.

Of course, you can expect Fluke quality in the 1900A. LSI/MOS circuitry design is standard. That means



We think anything less would be a waste of money. high performance with low power consumption.

And leading zero suppression will give you an unambiguous display.

The 1900A's dependable 10 MHz timebase is extremely temperature-stable and well-specified over time, too.

And don't fear that operating a 1900A in electrically noisy environments will detract from its good specs.

We planned for that.

A selectable 1 MHz low-pass filter provides input signal conditioning for accurate low-frequency measurements in the presence of noise.

And because we know that you need to make measurements away from the bench sometimes, we've provided an option that the competition doesn't. Battery operation.

For \$50 you can get a rechargeable battery pack. It's good for up to 5 hours of operation away from line power.

The 1900A also comes with a data output option with 8-4-2-1 BCD output from each digit.

So, if you want to get a lot of function for your dollar, get a 1900A multi-counter.

You'll find that economy counts.

For data out today, dial our toll-free hotline, 800-426-0361. John Fluke Mfg. Co., Inc., P.O. Box 43210, Mountlake Terrace, WA 98043 Fluke (Nederland) B. V., P.O. Box 5053, Tilburg, The Netherlands. Phone: (013) 673-973 Telex: 52237 \*U.S. price only.



MULTIFUNCTION 1900A COUNTER.

times-two multiplier. The second provides three switch-selectable multiplication factors: 10, 100, and 1,000.

Pricing on the 8150 series panel instruments is \$450 for the thumbwheel-programable units and \$375 for the others. Delivery time is eight weeks.

United Systems Corp., 918 Woodley Rd., Dayton, Ohio 45403. Phone Mike Elovitz at (513) 254-6251 [371]

#### Digital pressure indicator

includes metric scales

Designed to read pressure in pounds per square inch, bars, kilograms per square centimeter, and kilopascals, the 93PM series of digital pressure indicators contains models that cover four ranges from 3 psi full scale to 3,000 psi full scale. Each model has a conversion switch that enables it to display results in all four units.

Although it measures only 10 by 6 by 3 inches, the 93PM units are completely self-contained pressuremeasuring instruments. They contain an LVDT pressure sensor, a power supply, signal-conditioning circuitry, and a 3,000-count display. Priced below \$600, the meters have a delivery time of six to eight weeks.

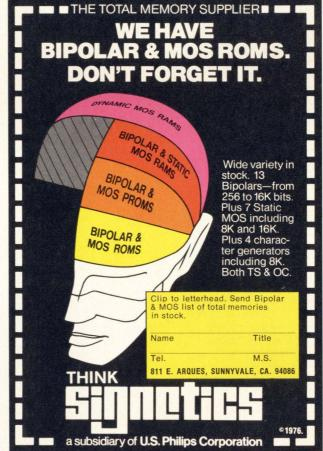
Ametek Controls Division, 860 Pennsylvania Blvd., Feasterville, Pa. 19047. Phone (215) 355-6900 [375]

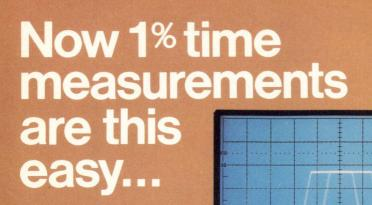
### Digital unit provides

control of stepping motors

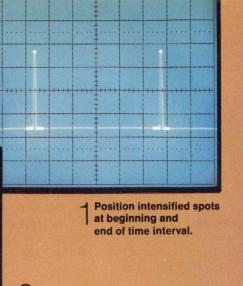
Designed for the open-loop control of stepping motors, the new model MCU-652 can operate in distance, speed, or acceleration modes. In its distance mode, the controller provides up to 1 million steps in increments of one step. Speeds up to 10,000 steps per second are provided in increments of one step per second, while speeds up to 100,000 steps per second can be controlled to a precision of 10 steps per second. The universal motor controller can cause







Bread time interval directly.



Switch to delayed sweep mode and use  $\Delta$  Time dial to superimpose beginning and end of interval.

#### **Faster Timing Measurement**

Differential time measurements are made faster when the new DM 44 with Delta Delayed Sweep\* and direct numerical readout is included on a TEKTRONIX Portable Oscilloscope. At the same time, measurement repeatability is improved, the chance for computational errors is eliminated, and 1% accuracy is consistently achieved. Frequency measurement (on periodic waveforms) with 2% accuracy is obtained by simply pushing the 1/Time button.

#### **Built-in DMM as a Bonus**

There's no need to carry a separate multimeter. DM 44-equipped TEK-TRONIX Portables also measure dc voltage with 0.1% accuracy and temperature from -55° C to +150° C simultaneously with oscilloscope display of related waveforms. And you get ohms measurement with 0.25% accuracy as well.

#### Your Choice of Oscilloscope Performance

The DM 44 is available on five highperformance portable oscilloscopes to best match your performance and price needs. Choose bandwidth of 100, 200, or 250 MHz. Or select from two fast storage models. One actually stores single-shot signals at its full 100 MHz bandwidth.

Due to highly cost-effective design, the outstanding DM 44 option adds only \$410 to the price of the basic portable oscilloscope chosen. All DM 44-equipped TEKTRONIX Portable Oscilloscopes, and seven more models as well, perform analysis on up to 16 channels in the digital domain by simply adding the

Circle 162 on reader service card

LA 501W Logic Analyzer. Capabilities of the DM 44 are also available in the TEKTRONIX 7000 Series of plug-in oscilloscopes.


#### Let Us Show You

To see how the DM 44 makes faster, more accurate measurements in your application, contact your Tektronix Field Engineer. Or write to Tektronix, Inc., P.O. Box 500, Beaverton, Oregon 97077 for complete information. In Europe, write to Tektronix, Limited, P.O. Box 36, St. Peter Port, Guernsey, Channel Islands.

\*Two independently adjustable delayed sweeps.

U.S. Sales Price FOB Beaverton, Oregon







a stepping motor to accelerate or decelerate at 100 different rates.

Compatible with 8- or 16-bit microprocessors, the MCU-652 has manual, semiautomatic, and automatic modes of operation. It can cause a stepping motor to singlestep, index, or slew at the touch of a front-panel button. It sells for \$800. Advanced Control Systems Corp., 28C Vernon St., Wakefield, Mass. 01880. Phone (617) 245-8070 [373]

## Noncontacting thermometer reads from 10°C to 1,000°C

Point the model DHS-16 Heat-Spy at a target up to 20 feet away, pull the trigger, and read the target temperature on a built-in light-emitting-diode display. The instrument has a resolution of 1°C, a range of  $10^{\circ}$ C to 1,000°C, and a response time of 1 second. Targets for the infraredsensing device can be as small as 2



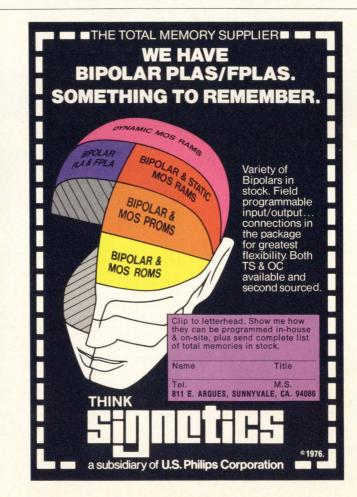
All LSI-11°And PDP-11/O3° Microcomputers Are Created Equal. So Why Pay More?

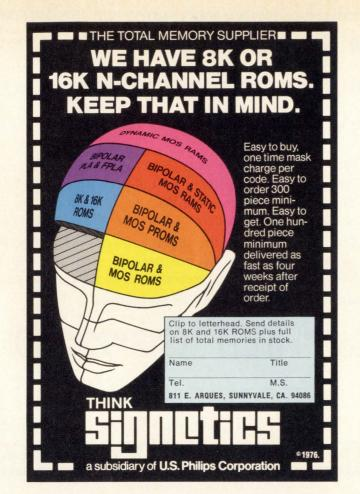
We can provide you with LSI-11 and PDP-11/03 modules or complete systems, virtually the complete Digital Equipment Corporation (DEC) vast product line, fast and at discounts to delight the toughest buyer.

Call The FIRST for the latest available versions. Personalized service and customized discount and delivery schedules are programmed to fit your needs.

Ask about our 16K and 24K Memories.

Coll "FIRST" (312)920 1050! ® Registered trade mark of Digital Equip. Corp. FIRST COMPUTER CORPORATION 764, BURR DAK DRIVE, WESTMONT, ILLINDIS 60559 no magic — just performance For salesman call circle 12 For information circle 163





Circle 213 on reader service card

## TAKE YOUR PICK!! NLS' DPMs fill every need and the prices

are pleasing.

NLS' Silver Jubilee Year

PM SERIES DC OR AC

Features Include:

Operates from a +5-volt separate power supply.
 MOS/LSI construction. Smallestpackage available anywhere - 1" H x 2.5" W x 3.25" D. Automatic zeroing. Programmable decimal. Overload indication. Protected input. Large 0.3" LED display.



## PM-4 PANEL METER

See your local distributor!

Distributor inquiries invited.

	MODEL	RANGES	ACCURACY	AUTO POLARITY	MUX BCD OUTPUT	RATIO OPERATION	DIGITS	PRICE
[	РМ-3	VDC	±0.1% F.S.	No	Optional	Optional	3	\$ 85
	PM-3/OL	1V, 10V, 100V, or 1000V	±0.1% F.S.	Standard	Optional	Optional	3	\$ 89
	PM-3.5	(PM-3.5 has 100% over-	±0.05% F.S.	Standard	Standard	Standard	3-1/2	\$ 99
[	PM-4	range - 1200V maximum)	±0.02% F.S.	Standard	Optional	Optional	4	\$170
I	PM-3.5AC	VAC - 2V, 20V, 200V or 1000V	±0.5% F.S.	N/A	Standard	Standard	3-1/2	\$136



#### Non-Linear Systems, Inc. Originator of the digital voltmeter.

Box N, Del Mar, California 92014 Telephone (714) 755-1134

### **New products**

inches. Intended for general-purpose industrial applications such as measuring the temperature of moving glass, steel, and plastic film, the DHS-16 can also detect hot spots in rotating machinery, monitor bearings, scan piping, and perform other maintenance and troubleshooting tasks.

Heat-Spy Division, William Wahl Corp., 12908 Panama St., Los Angeles, Calif. 90066. Phone (213) 822-6144 [374]

### Reference source calibrates

### infrared instruments

Designed for the calibration of noncontacting infrared thermometers, the model 11-210 radiation reference source uses the proven cylindrical/conical cavity design to achieve characteristics close to those of an ideal black body. To minimize alignment problems and assure accurate calibration of infrared instruments, the model 11-210 precisely follows a cosine-law distribution over the central 15° of its cone of radiation. The reference source's electronic controller can be set to produce any temperature between 50° C and 1,000° C. It uses zerovoltage switching to minimize radiofrequency interference due to switching transients.

Barnes Engineering Co., 30 Commerce Rd., Stamford, Conn. 06904. Phone Ms. Jayme Prins at (203) 348-5381 [377]

## Recording wattmeter shows power-usage patterns

The Powerscribe recording wattmeter combines power-measuring transducers with a chart recorder to provide a record of instantaneous power consumption as a function of time. The unit measures true-rms power consumption regardless of waveshape or power factor. Singleand three-phase models are available.

Compact and self-contained, the Powerscribe allows users to measure the cost effectiveness of a particular


machine or operation. Its permanent record makes it easy to determine on/off cycle times, maximum peak demands, and other power-flow parameters. The chart recorder uses inkless paper and can be supplied with chart speeds suitable for shortor long-term recording. The Powerscribe sells for \$625.

Zi-Tech Division, Aikenwood Corp., 2151 Park Blvd., Palo Alto, Calif. 94306. Phone Geoff Ziman at (415) 326-2151 [378]

#### Pendulum pots measure

angles from vertical

A group of pendulum potentiometers for the direct measurement of angular displacements from a vertical reference axis is offered with a choice of wire-wound or conductiveplastic elements. The pots consist of a pendulum suspended on two lowtorque bearings and connected to a wiper arm. The wiper arm contacts the resistive element, which is attached to the pot case.



The mechanisms are hermetically sealed in silicone oil, which acts as a damping medium. Various oil viscosities may be specified to provide the damping characteristics required by a particular application. Pendulum potentiometers are available with diameters of 2.5 and 3.0 inches. Pendulum Pots, Betatronix Inc., 100 Ricefield Lane, Hauppauge, N.Y. 11787. Phone Joseph J. Yanosik at (516) 543-8780 [376]

## 33% more power to the people. Power/Mate presents Econo/Mate II. The open frame power supply.

Now Power/Mate brings you 33% more power in the same package size with the second generation of our Econo/Mate series.

The size is the same, the basic components are the same for easy interchangability. But that's where the similarity ends. Econo/Mate II adds features like

econo/Mate II adds features like dual AC primary and a plug-in IC regulator for improved regulation And Econo/Mate II is tough.

And Econo/Mate II is tough. Computer design, quality control. and Power/Mate's experience helps insure 100,000 hr. MTBF even at this higher power output.

But for all its features, Econo/Mate II is still, most of all, economical. We wouldn't call it Econo/Mate

We wouldn't call it Econo/Mate if it wasn't.

Econo/Mate II is in stock, ready for delivery. Send for our free brochure.

Prices start at \$19.95.

POWER/MATE CORP.

514 South River Street/Hackensack, N.J. 07601/Phone (201) 343-6294 TWX 710-990-5023

Circle 165 on reader service card



# We're the only total memory supplier.

## **Remember it.**

## **Only Signetics has a complete line of Bipolar & MOS memories.**

There are definite advantages in doing business with a total supplier. Most obvious, you get everything you need from one source without shopping all over the country. So you save time and all the hassle.

In addition, you get increased buying power. Because when you buy in volume, you naturally get the lowest price. So you save money. It all sounds simple because it is.

Signetics has made a positive commitment to stay ahead in technological leadership in Bipolar & MOS memories. No brag, just fact. With years of experience in supplying the needs of major customers and being a subsidiary of U.S. Philips Corporation, Signetics has the resources to make it happen.

Signetics has a total product line of memories – RAMs, ROMs, PROMs, FPLAs/PLAs and a long list

of Shift Registers including 12 Static and 8 Dynamic from 100 to 1024 bits.

**Signetics Bipolar & Static MOS RAMs.** Signetics' total line of Bipolar & MOS devices includes all the hard-to-find and in-demand devices. 24 Bipolars— 8 to 1024 bits. 14 MOS Statics—256 x 4 to 1024 x 1. 1K x 4 and 4K x 1 available 1st quarter '77.

**Signetics Dynamic MOS RAMs.** The most complete line of dynamic MOS RAMs from 1024 x 1 to 4096 x 1 (16, 18 and 22 pin). 1024 x 1 to 4096 x 1 organization. 16K x 1 available 1st quarter '77.

**Signetics Bipolar & MOS ROMs.** These mask-programmable chips offer easy word expansion. 13 Bipolars in stock—256 to 16K bits. 7 MOS Statics in stock—up to 16K bits. Plus 4 character generators including 8K's. Both TS and OC available.

Signetics Bipolar & MOS PROMs.

All readily available through a vast Signetics distributor programming network. The new 18-pin devices offer small size, high PC board packing density, low complexity, very low power, and low component and system cost. 17 Bipolars in stock from 256 to 8K bits, with 16K available 1st quarter '77. 4K and 8K MOS EROMS available 1st quarter '77.

**Signetics Bipolar FPLAs/PLAs.** All devices deliver increased do-it-yourself flexibility and greatest system reliability with fewer parts and connections. It's easiest, fastest and simplest to modify and correct logic functions by limited editing of input/output connections within the package, and it's second sourced. Both TS and OC are available and in stock.

**Signetics Bipolar MIL-SPEC Memories.** Total line manufactured to 883 military standards and available in dual in-line and flat pack configurations. In addition, Signetics supplies logic and analog requirements from standard military circuits to proprietary high performance series—making Signetics the total military supplier, too.

DYNAMIC MOS RAMS

BIPOLAR & MOS PROMS

BIPOLAR &

MOS ROMS


BIPOLAR PLA & FPLA

8K & 16K

ROMS

MIL. SPEC.

BIPOLAR & STATIC



## here's what counts

Our high-density rack and panel connectors not only make it easy on you with one simple jack screw, but their precise mating assures you a positive connection.

2 Our plugs and receptacles use the best contacts available — Varicon™ hermaphroditic, interlocking contacts with gas-tight mating surfaces. In testing, 10,000 mating cycles didn't affect their mechanical or electrical performance. And in logging billions of successful, troublefree operating hours, they've effectively proven their reliability.

They come in .100", .125", .130" and .150" contact spacings with 20 to 165 contacts and a large variety of terminations including crimp, solderless wrap, solder, et cetera. And most meet military specifications and are QPL approved. We offer covers, polarizing pins, brackets, plus a lot more — like economical pricing and immediate delivery from your local distributor. And if you need something special, we'll make it for you.

Imitation is the sincerest form of flattery. But we've got the original to give you great connections . . . worldwide.

Elco Corporation 2250 Park Place, El Segundo, Ca. 90245 TWX 910-325-6602 / 213 675-3311

Elco Corporation a Gulf + Western manufacturing company Electronics / January 6, 1977

#### New products/materials

**Polyester film** that diffuses light from light-emitting diodes and maximizes transmission without creating hot spots eliminates the need to cast diffusing elements. Called 3M Light Diffusing Film, the material was designed to provide the most readable compromise between diffusion and brightness for numerical-readout instruments such as calculators



and digital watches. Standard offerings include 3-mil and 8-mil films in rolls 11 inches wide. Optical transmission is a nominal 55%, color is neutral gray, and a transmitted gain of either 3.00 or 5.00 can be supplied.

3M Co., Industrial Optics, Visual Products Division, Dept. VP6-27, St. Paul, Minn. 55133 [476]

A conductive yarn that is more flexible and lighter than metallic filaments is available in monofilament and multifilament forms and as a cut staple fiber for blending with other fibers. Made of silver-coated polyamide, the yarn is especially useful when incorporated into systems where static electricity must be controlled. It can also serve as the shielding material in coaxial cable and has been employed in the fabrication of extremely lightweight Faraday cages.

Rohm and Haas Co., X-Static Product Group, Fibers Division, Independence Mall West, Philadelphia, Pa. 19105 [477]

A piezoceramic filter material can be used to fabricate filters that drift less than 0.1% in five years and less than 0.2% over the temperature range from -40 to  $85^{\circ}$ C. Over the more limited temperature range from 0 to  $50^{\circ}$ C, the maximum drift is 0.1%. The material is especially intended for the fabrication of intermediate-frequency filters centered at 455 kilohertz.

Channel Products Inc., 16722 Park Circle Drive West, Chagrin Falls, Ohio 44022 [480]

A ceramic marking pencil available in either brown or white leaves marks that remain visible and stable even when the ceramic substrate to which they have been applied is heated to 1,200°C. Above this temperature, the markings gradually begin to lose their color; the color burns off completely at 1,550°C. Unaffected by chlorinated hydrocarbons, alcohols, or other commonly used solvents, the markings can be heated to the 1,200°C temperature in air as well as in an inert atmosphere. The pencils are packaged and sold in lots of one dozen. Available from stock, they are priced from \$15 a dozen in lots of two to \$10 a dozen for orders of 20.

Electro Materials Corp. of America, 605 Center Ave., Mamaroneck, N.Y. [479]

An aerosol refrigerant that can instantly cool small parts down to  $-50^{\circ}F$  (-45°C) can aid in the locating of faulty components and connections. Sprayway Instant



Freeze No. 103 is nonflammable and leaves no residue. The product is packaged in a 15-ounce aerosol can. Sprayway Inc., 484 Vista Ave., Addison, III. 60101 [478]



If these words are important to you then you should know more about Spectracom Corporation. We specialize in **TIME and FREQUENCY**, and produce test equipment that leads the industry.

For instance, our WWVB RECEIV-ERS are the finest available. Priced from about \$700 to \$2500, they all have features and performance found only in competitive equipment costing \$5,000 to \$10,000. And some of these features, such as positive go/no-go front panel phase lock indication, are available only from Spectracom. For the first time, you can install a receiver and immediately know beyond doubt that it is working, receiving a strong enough signal, and giving correct frequency calibration and time code information! The green "go" light will be on steadily, because our receivers work well under poor signal-tonoise conditions where other won't!

Another example is our FREQUEN-CY DISTRIBUTION SYSTEM, also the finest on the market. You don't need a separate cable for each remote station. You install our system by running one coaxial cable past each remote station in turn, similar to a cable TV system. Buffered line taps at each station give you the standard frequency you need there. If you want to add a station somewhere along the line, just cut the cable and insert another line tap for the desired frequency! Up to 25 stations can be driven from one base station that costs about \$650, and the cost is even less if you buy the system built into one of our VLF Receivers!

Our **FREQUENCY STANDARDS** can also be furnished with the Distribution Amplifier built in. We also have a Frequency Standard that is furnished as part of a WWVB Receiver, tracked continuously against the NBS standard frequency.

So you see, we have good reasons to be proud of our products. And the people who buy them and use them are proud of them too. For the highest quality and performance you can buy in Time and Frequency test equipment, or for special communications test equipment, call your Spectracom sales engineer.



SPECTRACOM CORP. 87 WEDGEWOOD DR PENFIELD, NY 14526 PHONE 716-381-4827


## **MDB SYSTEMS** presents... The LSI-11 Connection

GP Logic Modules · Peripheral Controllers · Communications · Interfaces · Special Purpose Modules · Accessory Hardware

Plus: DEC's own LSI-II Microprocessor Module. MDB Systems products always equal and usually exceed the host manufacturer's specifications and performance for a similar interface. MDB interfaces are software and diagnostic transparent to the host computer. MDB products are competitively priced; delivery is usually within 14 days ARO or sooner.

Here are some MDB Systems connections to LSI-11 microprocessors:

□ General Purpose Controllers: Serial for TTY, displays, communications Parallel for programmed I/O and DMA Do-it-yourself dual and quad wirewrap for any



DIP design Device Controllers for most major manufacturer's Printers Card equipment Paper tape equipment Plotters

- Communications/Terminal Modules Asynchronous Serial Line
  - Asynchronous Serial Lin Interface
  - Synchronous Serial Line Interface

Circle 170 on reader service card

- MDB Backplane/Card Guide Assembly MDB's is a real chassis, ac-
- cepts eight quad modules □ Special Purpose Modules and
- Accessories

System monitoring unit provides front panel Switch addressing Power on/off sequencing Bus extenders/terminators E-PROM and PROM modules Bus connectors for backplane assemblies

Check first with MDB Systems for your LSI-11 interface requirements.

MDB also supplies interface modules for DEC PCP-11, Data General NOVA, and Interdata minicomputers.



1995 N. Batavia St., Orange, California 92665 714/998-6900 TWX: 910-593-1339



"The Power That Be ... " **TRIO LABS'** MAXI-• 587 A 750 watt (5VDC at 150a) Switching Power Supply that has so many features it surpasses comparison. Input 208VAC nominal Overcurrent protection — (115VAC-Model 683). foldback (standard) or constant Low Line -30% (146VAC). current • High Line +10% (229VAC). Overvoltage protection — Ride through 35ms @ crowbar SCR. Self Cooling nominal • Efficiency up to 85%. Parallelable. Output 2-48VDC standard. • U.L. recognized (approved). Power Out up to 800w (750w • 5x8x11'

- @ 5VDC out). 5x8x11" • Up to 2 watts/in<sup>3</sup>.
- Output voltage adjust.

The Switcher Source<sup>®</sup> 80 Dupont St. Plainview,N.Y. (516) 681-0400

• As low as 63¢/watt.



Circle 216 on reader service card



### your test and experimental results.

Imagine an analog to digital signal acquisition system, with a waveform and alphameric CRT display combined with keyboard computing power, that doesn't require you to know any program language or to hire a programmer to set up your tests and experiments.

With an NI 2001 system you can quickly set up a test or experiment, monitor the waveforms and check your data. There is no waiting to have your program written — no waiting for a computer center to process your data and no costly delays if you discover an error or want to modify your test or experiment.

When your test or experiment is running the way you want, you can send your data to the computer center for number crunching and put the NI 2001 to work doing more test and experiment set-ups.

NI 2001 prices start at \$15,400. You can start using it as soon as it arrives.






.... for 15,000 hours.

The MFE 250B cassette tape transport is ideal for program loading, communications terminals and data acquisition systems. *It's 1/3 the size of a minifloppy*, has a 1/10<sup>8</sup> error rate, 366 Kilobyte storage and a 32 Kilobit transfer rate. Just 2 moving parts and no mechanical adjustments assure its constant speed, accuracy, speed range and reliability.

Computer and communications interfacing is simplified by your choice of 8 bit parallel or 8 bit serial option boards which include Bi \u00e9 level — The ANSI/ECMA Standard.

Call Jim Saret (603) 893-1921 for more data. Unit price \$525, 100's \$325 plus options.





Circle 171 on reader service card 171



## Simple, fast, accurate

This all new microprocessor-controlled bridge is ideal for your manual or automatic component testing. Functions, ranges, test voltages and frequencies are easily selected on the 24-button front panel keyboard or can be programmed via the optional IEEE 488-1975 interface bus. Measurement speed is 100-200 ms for 1 kHz and 200-300 ms for 120 Hz.

For component sorting, optional plug-in PROM's enable you to set up to 10 programmable limits.

	1	н	n/s UNITS	
RANGE	7	8	9 9 8	HI
	m		M AUTO HOI	
NOM VALUE	4	5	6 6	HI VOLTAGE
	141 P	-	alla de la de	LO
SET POINT	1	2	3	SER EQUIV CKI
		D	Q 1651-560	PAR
		0		START
			90 MA 812 /	

All for under \$5,000 U.S.A. (not including options).

- dual 41/2-digit displays.
- 1 kHz and 120 Hz freg.
- wide ranges (C to 200,000 µF).
- 0.1% basic accuracy.
- autoranging.
- selectable test voltages.
- 100-300 ms measurement speed.
- low cost options:

IEEE 488-1975 interface bus. Single or multiple limits.

	Capacitance	Inductance	Resistance
1 kHz	200 pF to 20,000 µF	20 µH to 2000 H	200 mΩ to
120 Hz	2000 pF to 200,000 µF	200 µH to 20,000 H	20 MΩ

D range is 0.0001 to 1.9999. Q range is 0.5 to 10,000. Gp 200 S to 2000 nS.




Electro Scientific Industries 13900 N.W. Science Park Dr. Portland, Oregon 97229 Telephone: (503) 641-4141 Telex: 36-0273



## **New literature**

**GaAs FETS.** A 12-page application note covers the new techniques of circuit design and device handling required when using gallium-arsenide field-effect transistors to make microwave amplifiers. The note explains the structure and operation of



microwave GaAs FETs, shows how to characterize both devices and amplifiers, and provides practical details of circuits for amplifiers up to 6 gigahertz. Copies can be obtained from Rand Burke, optoelectronics and Microwave Marketing Manager, Plessey Microsystems, 1674 McGaw Ave., Irvine, Calif. 92714. Circle reader service number 421.

Voltage regulators. A voltage-regulator handbook that places special emphasis on design techniques also includes catalog data on most of the three-terminal and dual-tracking regulators made by National Semiconductor. The handbook starts with the basics of power-supply design and covers transformer specification, rectifier circuits and how to specify them, filtering, and load effects. Heat flow, current limiting, electronic shutdown, and the design of high-voltage circuits are among the other subjects covered. To order a copy, send \$3 (California residents add 6% sales tax) to the Marketing Services Department, National Semiconductor Corp., 2900 Semiconductor Dr., Santa Clara, Calif. 95051 [428]

Microcomputer terms. More than 200 microcomputer-related terms are defined in a compact 44-page booklet. Called the LSI-11 Micro-

## Some companies can build a pretty good case for their instrumentation amplifiers.

## We've built the best case for "worst case" conditions.

It's the hermetically-sealed, electrostaticallyand electromagnetically-shielded metal dual-in-line package that protects our new AD522 precision IC Instrumentation Amplifier.

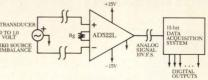
The AD522 is designed for people who need very accurate and economic amplification of low-level transducergenerated signals in environments that are characterized by noise, fluctuating temperatures, and unbalanced signal impedances. The inherent stability of its thin film substrate is also a major advantage in environments in which the location of the amplifier may be sufficiently remote so as to make recalibration difficult.

AD522

The AD522 precision IC Instrumentation Amplifier uses hybrid technology to present a bold new solution to the problems of performance, cost and measurement accuracy. It offers module performance and IC reliability at IC prices (as low as \$13 in 100's). So that it fits both your "error budget" and your "cost budget".

Its rugged, MIL-quality package allows the AD522 to maintain its high accuracy under "worst case" operating conditions: output offset voltage drift below 10  $\mu$ V/°C, input offset voltage drift of less than 0.5  $\mu$ V/°C, CMRR above 80 dB at unity gain (110 dB at G = 1000), maximum gain non-linearity of 0.001% at unity gain, and typical input impedance of 10<sup>9</sup> ohms. To make our point, in a typical application as a data acquisition amplifier, the AD522 contributes an error of less than ½ LSB of 12-bit relative accuracy.

Yes, we've got a case for you. And it encloses the best precision IC Instrumentation Amplifier available. The AD522. For complete facts, send for our data sheet and application notes on the AD522. Analog Devices, the real company in Instrumentation Amplifiers.



#### ERROR BUDGET ANALYSIS

Error Source	Specification	Relative Accuracy, % of F.S.
Gain Nonlinearity	±0.002% max.	±0.002
Voltage Drift	$\left(\frac{50}{G}+0.5\right)\mu$ V/°C max.	Negligible
CMR	86dB min.	±0.005
Noise (0.1 to 100 Hz)	15 μV p-p RTO	±0.0015
Offset Current Drift	±50 pa/°C	Negligible
Gain Drift	60 ppm/°C	Negligible
TOTALS		0.0085 (<±½ LSB of 12 bits)

## ANALOG

The real company in C instrumentation amplifiers Analog Devices, Inc., Norwood, Massachusetts 02062 East Coast: (617) 329-4700, Midwest: (312) 894-3300, West Coast: (213) 595-1783, Texas: (214) 231-5094. Belgium: 03 38 27 07, Denmark: 97 95 99, England: 01/94 10 46 6, France: 686-77 60, Germany: 089/53 03 19, Japan: 03/26 36 82 6, Netherlands: 076-122555, Switzerland: 022/319704 and representatives around the world.

## Weltek...Quality Hybrid Equipment ...and Complete Production Systems



Circle 220 on reader service card

OTA-KU TOKYO, TELEPHONE. (03)775-4811 TELEX 246-6583 JNANOX

#### **New literature**



computer Glossary, the booklet is available from Digital Equipment Corp., Components Group, 1 Iron Way, Marlborough, Mass. 01752 [422]

**Power-supply reliability.** A six-page article shows how a power supply's conversion efficiency and related surface geometries provide simple methods for estimating the heat rise and reliability of the supply and their impact on system reliability. Sample calculations, warnings, and hints are included to give the system designer guidance in his quest for effective thermal management. Copies are offered by Semiconductor Circuits Inc., 306 River St., Haverhill, Mass. 01830 [424]

**Electronic instruments.** The line of digital electronic instruments made by United Systems Corp. is described in a 20-page catalog. In addition to multimeters, thermometers, calibrators, time-and-frequency-measuring instruments, printers, and data-acquisition systems, the catalog



## Over 10 years ago Globe brought out the first maintenance-free rechargeable battery.



# Today Globe's the most proven one.

## **gel**/@@[] the rechargeable with experience!


- emergency lighting
- security systems
- memory standby
- portable instrumentation
- telecommunications
- medical electronics
- sport and recreation

Write for the complete maintenance-free story!





## If high start-up costs have delayed your expansion, contact Georgia.



We're wired into the needs of the electronics industry. And we'll come to you with profit incentives you can appreciate. Like available

buildings and lowcost construction. A skilled and stable work force that we'll train free. Fiscallyresponsible government, excellent transportation and dependable utilities. You'll also find good support from allied companies. In addition to lower operating costs, we offer important opportunities for

higher education. Including the country's The Bettmann Archive, Inc.

second largest electrical engineering school at Georgia Tech. And the cultural amenities that help provide a pleasing lifestyle.

For more information contact Milt Folds, Commissioner, Georgia Bureau of Industry & Trade, P.O. Box 1776, Atlanta, Georgia 30301, Dept. EL-754.



Electronics / January 6, 1977

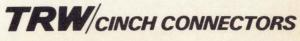
# **TRW/Cinch Ribbon Connector System**

a lot to cheer about!

- Dependable solderless termination.
- Handles stranded or solid wire.
- Single wires can be removed and replacedrepeatedly.
- Interchangeable with over 300 million ribbon connectors now in the field.
- PLUS—the most versatile and broadest range of terminating equipment of any line of solderless ribbon connectors. Automatic, semi-automatic and hand tools that will terminate competitor's connectors as well as TRW/Cinch Connectors. They are more adaptable and more convenient to use than any other equipment you can buy or lease.

Certi-Clinch, illustrated above, measures only 6" x 14" x 7" high. It is rugged enough for production use, light enough for portable applications and terminates a 50 contact connector in less than 4 minutes. (For faster assembly, the Auto-Clinch requires only 1-1/2 minutes). Interchangeable jaws adapt it to any size connector of any manufacturer.

For information on the complete line of Cinch Ribbon Connectors, including solder tab terminal types, call Al Consiglio at 312/439-8800 or write to him at TRW/Cinch Connectors, An Electronic Components Division of TRW Inc., 1501 Morse Avenue, Elk Grove Village, Illinois 60007. cc-7602



ANOTHER PRODUCT OF A COMPANY CALLED TRW

## EVER NEED STORAGE 'SCOPE RESOLUTION THAT WASN'T THERE?



In a storage 'scope you need better, not lower, resolution because what you capture will be all you'll see if the signal occurs just once.

Nicolet's EXPLORER general purpose storage oscilloscope provides 20 times better resolution than the next best storage 'scope. You can electronically zoom in on any detail of interest. Quickly and easily, whether the signal is stored or live.

To learn what hundreds of happy EXPLORER users already know about resolution, write-through storage, "hiding" a waveform, automatic persistence, simple

signal capture and storing a week-long

signal, call or write for our new fourpage ad reprint and descriptive brochure.






### **New literature**

contains details on DigiTec's two new panel meters that can become 93 different measuring instruments. For a copy of the catalog, get in touch with your local DigiTec representative or write to United Systems Corp., 918 Woodley Rd., Dayton, Ohio 45403 [423]

Microwave sources. The range of thermionic microwave sources and accessories available from the Varian Electron Devices Group is covered in a 20-page catalog. Products described include reflex klystrons, two-cavity klystrons, extended-interaction oscillators, and backwardwave oscillators. The catalog can be obtained from Varian Electron Device Group, 611 Hansen Way, Palo Alto, Calif. 94303 [425]

ICs and power devices. A 429-page Databook on high-reliability integrated circuits and discrete power devices has been published by RCA Solid State division as a supplement to the SSD-200D two-volume Solid State Databooks. Designated SSD-230 and entitled "High Reliability Devices," the new Databook contains operating and handling instructions, processing and screening requirements, and ratings and characteristics for COS/MOS digital ICs and memory circuits, bipolar linear ICs, MOSFET devices, power transistors, power hybrid circuits, and other devices. Databook SSD-230 may be ordered for \$6 from RCA Solid State distributors or from RCA Solid State Division, Box 3200, Somerville, N.J. 08876 [426]


Analog panel meters. A 44-page catalog from General Electric covers the company's line of ac and dc panel meters, frequency meters, elapsed-time meters, dc motor-load indicators, meter relays, pyrometers, shunts, and multiplier resistors. In addition, it includes an interchangeability guide, a glossary of technical terms, and a listing of the locations of distributors and modification centers. For a copy of catalog GEP-307, write to General Electric Co., 1 River Rd., Schenectady, N.Y. 12345 [427]





# Monolithic capacitors have been our business for nearly three decades.

# We build them better.



## Our ±0.25% tolerance is low for any capacitor.

In short, our cased-radial NPO Ceramic Capacitors are unique.

They feature capacitance tolerances as low as  $\pm$ 0.25% — the tightest we've seen advertised — in all values from 10 pF to .051  $\mu$ F.

Our other commercial and military ceramic capacitors are unique, too. They all bear the stamp of 'Vitramon' — a mark of high-quality capacitors and contemporary technology since we introduced the first 'VK' part (forerunner to all radial CK capacitors), at WESCON in 1959.

Looking for high-quality CK and CKR military capacitors . . . a variety of commercial cased-radial components . . . dipped-radial parts in NPO, BX, X7R and Z5U dielectrics . . . values from 1.0 pF to 4.7  $\mu$ F?

We offer them all — as well as 29 styles of 'VY' Porcelain Capacitors that put the word monolithic into capacitor technology nearly three decades ago.

As important, we deliver what we offer. Call us at (203) 268-6261.

Vitramon

Vitramon North America Division of Vitramon, Incorporated Box 544, Bridgeport, Conn. 06601

Subsidiaries: Vitramon Limited (London) • Vitramon GmbH (Stuttgart) • Vitramon France S.A.R.L. (Paris) • Vitramon Pty. Limited (Sydney) • Vitramon Japan Limited (Tokyo)

# Classified section FOR ENGINEERING/TECHNICAL EMPLOYMENT OPPORTUNITIES

CLASSIFIED SALES REPRESENTATIVES Joe Lane ... 404/892-2868 Holt Buchanan ... 617/262-1160 Atlanta. . 617/262-1160 . 312/751-3733 Boston Chicago . Bill Higgens .

Dallas Denver Detroit

216/781-7000 Paul Reiss Shirley Klotz 214/742-1747 303/837-1010 313/873-7410 Mac Huestis

Houston 713/659-8381 Paul Reiss 213/487-1160 Los Angeles . Stan Kassin New York . Dave Hawksby 215/568-6161 Philadephia, Dan Ferro

Pittsburgh Dan Ferro 412/391-1314 415/362-4600 203/359-2860 XEROX 100 TELECOPIER . 212/997-6800

GTE LENKURT, on The San Francisco Peninsula, is a leading supplier of microwave, multiplex, carrier and data transmission systems to the U.S. common carrier communications industry.

## Microwave **Development Engineer**



Immediate opportunity exists for an experienced Engineer for development work in microwave devices in the 2 to 13 GHz frequency range. Appli-cants should be familiar with design of passive networks, such as filters, couplers, attenuators, and with design of active devices using IMPATT or Gunn diodes, GaAsFETs, and bipolar transistors.

Thick film design experience desirable. BS or MS with 7-8 years experience required.

## PCM & Data **Development Engineer**

Immediate opportunity exists for an Engineer with 3-5 years experience in analog and digital circuit design for development of Voiceband Data Communications and Digital Data Systems. BSEE reauired.

Extremely attractive benefits including a new salary structure!. Send detailed resume to Dean E. Ham-mer, Professional Employment, GTE LENKURT, 1105 County Road, San Carlos, CA 94070. An equal opportunity employer.



### BIOMEDICAL PRODUCT-

SPECIALISTS Our clients have numerous openings for gualified and experienced individuals in Technical, Marketing and Managerial posi-tions nationwide. Send resume in confidence to

HEALTH INDUSTRY CONSULTANTS P.O. Box 2634, Evergreen, Colorado 80439 or call (303) 674-4696

**POSITION WANTED** 

Electronic Technical/Engineering Aide – 8 years experience radars and CPU's. 4 years weapons sys-tem design. 12-15K. Interested in relocation. PW-3760, Electronics



### MICRO PROCESSOR CONSULTANT

HARDWARE, SOFTWARE, FIRMWARE SPI is an independent consultant heavily equipped and staffed to answer all your problems in the application of micro processors for your needs. Send us your name and address for a free description of our services

SCIENTIFIC PROGRAMMING INC. 1499 Bayshore Hwy, Burlingame, CA 94010 (415) 692-1600

**Electrical** Engineers

Excellent opportunities with Corporate Research Center of International Paper Company for candidates to design, fabricate and test digital data handling equipment for pilot scale non-impact printequipment. Requires BSEE (Master's preferred) and 5 plus years experience in high frequency digital communications equipment design

We are located on a 50 acre site in a scenic wooded park at Sterling Forest in New York State ... 45 miles northwest of New York City.

Please forward resume, including salary history, to Mr. S. L. Boyd, Manager of Scientific & Technological Staffing, R&D Division, International Paper Company, P. O. Box 797, Tuxedo Park, New York 10987



### POSITION WANTED

Engineering Position Wanted-Are you designing communications net-works, distributed processor systems or microprocessor-based peripheral controllers? If so, you need system throughput analysis. I am expert in simulation modeling for both engineering and process-related prob-lems. PW-3720, Electronics.

### OVERSEAS JOBS GUIDE

Job Hunters Guide & Directory of 600 firms. \$6.00 +\$50 P&H (US \$ check or MO only). foreign—add \$2.00. Friar Books, Dept EL, 8956 E Ardendale, San Gabriel, CA 91775

### **POSITIONS VACANT**

Electronics Engineers-All Disciplines, Microwave, Analog, Digital, Circuitry, Instrumentation and Controls, openings nationwide for design, applications and sales. \$14-40K, Fee Paid. Write, in confidence, to Mr. C. Robin, P.E., Dunhill Tech Search, 182 Forbes Road, Braintree, MA 02184, 617-848-6320



### POSITION VACANT

Faculty Position in Experimental Op- Applications are solicited for a junior faculty position (Assistant Professor) in the Department of Elec-trical Engineering and Computer Science at M.I.T. Candidates should have an interest in undergraduate and graduate teaching, thesis super-vision, and research in the area of quantum electronics or modern opquantum electronics or modern op-tics. The candidate should have had experimental experience, for ex-ample, in nonlinear optics, semicon-ductor lasers, dye lasers, or optical propagation. It is expected that most applicants will have recently received the doctorate, or are cur-rectly finishing of doctoral experience. Applications from qualified women and minority professionals are en-couraged. M.I.T. is an equal opportu-nity employer. Resumes should be sent to: Professor Paul Penfield, Jr., Associate Department Head Depart Associate Department Head, Depart-ment of Electrical Engineering and Computer Science, Room 38-401, Massachusetts Institute of Tech-nology, Cambridge, MA 02139. For further information, write Prof. Penfield at the above address.

### **POSITION VACANT**

Junior-senior Engineering Technology program expects to have positions open in 1977. Seeking persons with electronics backgrounds with some work in microprocessors and possibly communications or controls. dustrial experience a necessity; teaching experience helpful; P.E. license preferred. ECPD accredited program. Contact Division of Engineering Technology, VPI&SU, Blacksburg, VA 24061. An Equal Op-portunity/Affirmative Action Employer

DON'T forget the Box Number when answering the replies.

CHECK for Accuracy.

### INCORRECT

Box Numbers may result in a delay in reforwarding your reply.


# PRODUCTION EVALUATION ENGINEER

Pitney Bowes, an international leader in advanced business equipment and systems development and manufacture, is continuing to expand in the most active segments of a large and growing market.

A BSEE is required plus 3 years' experience in the test and evaluation of electromechanical devices. You'll need thorough knowledge of instrumentation and evaluation procedures, and design experience with advanced digital and analog circuitry. Experience with minicomputers and/or microprocessors is highly desirable. You'll also need the oral and written communications skills to clearly and convincingly express your ideas.

You can expect a competitive salary, outstanding benefits, and the opportunity to extend your technical ability over a wide range of projects in a growth environment. Please forward your resume, including salary history, to:

> Frank Thompson Professional Recruitment Representative



Walnut & Pacific Streets Stamford, Connecticut 06904

An Equal Opportunity Employer M/F

### LOCAL INTERVIEWS IN 1977

MICROPROCESSOR HARDWARE & SOFTWARE ENGINEERS COMPUTER DESIGN ENGINEERS & PROGRAMMERS RADAR & COMMUNICATION ENGINEERS MECHANICAL DESIGN & PACKAGING ENGINEERS INSTRUMENT DESIGN ENGINEERS ANALOG CIRCUIT DESIGN ENGINEERS

We are planning our recruiting trip schedule for 1977 and are scheduled to be in all of the major areas of the country where there is a large concentration of technical talent. Our clients are willing to come to you. To meet with them and us, send your resume, including present salary and geographic preferences—or request a resume form:

#### Search Director

#### REGIONAL CONSULTANTS, INC. 213 W. 9th Street, Cincinnati, Ohio 45202 (513) 579-1513

AN EQUAL OPPORTUNITY EMPLOYER M/F

**RATES** \$46 per advertising inch (%"). Commissionable. **SIZES** %" to 10" deep in widths of one column (1%"), two (3%"), three (5%"), and four (7"). **CLOSING** Two weeks prior to mailing. **MAILING** One week prior to issue date. **ISSUE DATE** Every other Thursday. **AD ORDERS/BOX NUMBER ANSWERS** Send to Electronics, Post Office Box 900, New York, N.Y. 10020.

### Electro-optics, Optomechanics, Infrared, Laser, Computer Hardware Development, Radar

The professionals: EEs, physicists The tasks: advanced and conceptual design; electro-optical sensor analysis; performance analysis; advanced image and signal processing; stabilization/tracking analysis; systems design, including space-based programs; circuit design that uses MOS or bipolar; design of CCDs and microprocessor/microcomputer techniques.

### The professionals: EEs, physicists, MEs

The tasks: device development; high-energy-laser alignmentcontrol systems; servos; precision gimbals and mechanisms.

### The professionals: EEs

**The tasks:** computer-controlled test equipment and system integration and checkout, including systems design and application.

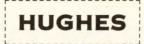
The professionals: radar circuit designers

The tasks: analog or digital circuit design and development; radar transmitters; RF subsystems—all using RF power-amplifier components/subsystems, modulators, high-voltage power processing, and control/protection circuits and techniques.

### The professionals: radar systems engineers

**The tasks:** systems design using Fourier analysis, pattern recognition, and radar signal processing using digital techniques.

Degree from an accredited institution required. Please send resume to: Professional Employment, Hughes Aircraft Company, 11940 West Jefferson Blvd., Culver City, CA 90230.



HUGHES AIRCRAFT COMPANY AEROSPACE GROUP

US citizenship required Equal opportunity M/F/HC employer



# TRW GLOBE MOTORS

We are a leading manufacturer of precision subfractional horsepower motors and have immediate openings in our Dayton, Ohio plant for a Sales Engineer, Project Engineer and Senior Project Engineer. If you are interested in challenging work, as part of a growing organization with excellent opportunities for personal growth and development, read further.

# SALES ENGINEER

Will be responsible for developing new and maintaining existing customers, "price and delivery information," visit customers and assist in developing new applications. College degree in engineering or engineering technology plus several years experience in sales of electronic components or electro-mechanical devices.

# PROJECT ENGINEER

Will be responsible for designing miniature (under 1/2 HP) AC and DC motors. BSEE or BSME with 2 to 4 years experience in designing AC or DC motors, steppers, torquers, transformers or solenoids.

# SENIOR PROJECT ENGINEER

Will be responsible for designing and developing miniature (under 1/2 HP) AC and DC motors for highly sophisticated industrial application and for handling new design through production start-up. BSEE or BSME with 7 to 10 years experience in design and development of motors or electro-mechanical devices.

We offer excellent salary, advancement opportunity and employee benefits. Send resume, outlining work and salary history, to:

EMPLOYMENT MANAGER TRUGGLOBE 2275 Stanley Avenue, Dayton, Ohio 45404

We are an equal opportunity employer and encourage applications from qualified females and minorities

# **COLOR TV**

Chief Reliability Engineer Analyse new design for safety reliability and serviceability. Supervises extensive life testing of TV and Audio products. Analyse field failure data. This is a hands-on supervisory position requiring strong engineering background. If you are interested in growing with a profitable company with excellent fringe benefits, in a small town where winters are mild, send your confidential resume and salary history to:

### **VP Director of Reliability**

Curtis Mathes Manufacturing Co. P.O. Box 151, Athens, TX 75751

An Equal Opportunity Employer

## PROGRAM MANAGER Microelectronics Commercially oriented Fortune 500

client has retained our firm to select highly successful Engineering Manager. Will plan & direct high priority State-of-the-Art product development efforts and establish dollar & manpower & performance goals. Individual selected will be highly skilled executive with experience in discrete, I/C, & hybrid technologies. Successful candidate should also possess entrepreneurial attitude, high energy level & excellent administrative capabilities. Opportunity will provide extensive visibility & interface at various corporate levels. Salary range 40-45K.

Immediate inquiries encouraged & held in strictest confidence. Reply to K.L. Armstrong, 408/255-7400.

GARY NELSON ASSOCIATES Executive Search 10050 N. Wolfe Road Cupertino, CA 95014

#### ELECTRONICS RESEARCH ENGINEER

Immediate opportunity for design engineer in the Electronics Services Group in the School of Chemical Sciences at the University of Illinois. Well-equipped facility has a staff of ten and is among the largest and most sophisticated of its type. BSEE and at least three years' experience in areas relevant to the design of instrumentation for chemical research. Special knowledge and interest in fast transient recording and high-speed digital data collection are desirable.

Academic/professional appointment with accompanying benefits. Salary from \$16,000. Contact Charles J. Hawley, School of Chemical Sciences, University of Illinois, Urbana, Illinois 61801 by Jan. 15. An equal opportunity/affirmative action employer.

VIDEO ENGINEER/DESIGNER Submit letter describing abilities and knowledge in circuit design of surveillance cameras, monitors. Growing young manufacturing company. Good benefits.

> Visualtek 1610 - 26th Street Santa Monica, Ca. 90404 Attn: Personnel

Job-Seekers: Be the first to know with McGraw-Hill's Advance Job Listings

By having our new weekly ADVANCE JOB LISTINGS sent First Class to your home every Monday, you can be the first to know about nation-wide openings you qualify for both in and out of your field.

This preprint of scheduled employment ads will enable you to contact anxious domestic and overseas recruitment managers BEFORE their advertisements appear in upcoming issues of 22 McGraw-Hill Publications.

To receive a free sample copy, plus information about our low subscription rates (from three months to 12), fill out and return the coupon below.

ADVANCE JOB LISTINGS P.O. BOX 900 NEW YORK, N.Y. 10020

Please send a sample copy of ADVANCE JOB LISTINGS to:

Name Address City State Zip

# **YOU WERE HIRED FOR YOUR BRAINS,** NOT YOUR BODY.

It's not as silly as it sounds. Because many bright engineers and technicians are still spending their time soldering, desoldering and resoldering. Instead of designing

Which is pretty silly, considering the waste of talent Especially when there's a better alternative

With CSC Proto-Board\* solderless breadboards, assembling a circuit is practically as fast as designing one. No

special jumpers or patch cords required - all types of components-from complex microprocessors to

resistors, capacitors and LED's-connect and interconnect as simply as pushing in a lead ... or short lengths of #22-30 solid hookup wire. And circuit changes are done with the same

Manufacturer's suggested list Prices and specifications subjec to change without notice

MODEL	NO. OF TIE-POINTS	14-PIN DIP CAPACITY	MFR'S SUGGEST LIST	OTHER FEATURES
PB-6	630	6	\$15.95	Kit - 10-minute assembly
PB-100	760	10	19.95	Kit - with larger capacity
PB-101	940	10	29.95	8 distribution buses. higher capacity
PB-102	1240	12	39.95	Large capacity, moderate pric
PB-103	2250	24	59.95	Even larger capacity: only 2.7¢ per tie-point
PB-104	3060	32	79.95	Largest capacity: lowest price per tie-point
PB-203	2250	24	75.00	Built-in 1%-regulated 5V. 1A low-ripple power supply
PB-203A	2250	24	120.00	As above plus separate $^{1}_{2}$ -an $+15V$ and $-15V$ internally adjustable regulated outputs


plug-out, plug-in ease. All thanks to rugged, nickel-silver contacts and CSC's superior use-tested design

Proto-Board breadboards are available in a variety of sizes. from 630 to 3060 solderless tiepoints (six to thirty-two 14-pin DIP capacity), at prices from \$15.95\* (kit) to \$79.95. And if you'd like built-in regulated supplies, they're available too, in models priced at \$75 and \$120

Before you start your next project, put down your soldering iron and call 203-

624-3103 (East Coast) or 415-421-8872 (West Coast) for full specifications and ordering

information. Once you do, you'll find yourself soldering less...and more than likely, earning more.



CONTINENTAL SPECIALTIES CORPORATION

44 Kendall Street Box 1942 New Haven, CT 06509 203-624-3103 TWX, 710-465-1227 West Coast office: Box 7809, San Francisco, CA

94119 • 415-421-8872 TWX 910-372-7992

© 1976, Continental Specialties Corporation

Circle 183 on reader service card

### **Electronics advertisers**

Co. Inc. s nc. stries Association o, Ltd. s Co. Inc.
s nc. stries Association b., Ltd.
nc. stries Association b., Ltd.
nc. stries Association b., Ltd.
nc. stries Association b., Ltd.
stries Association 5., Ltd. Ipany Ltd.
Association b., Ltd. Ipany Ltd.
o, Ltd. Ipany Ltd.
ipany Ltd.
ic.
<b>c.</b>
n
564
sion
Electronics I
ty Developme

158 \* Hamlin Inc.

141 Hewlett-Packard

### January 6, 1977


	125		Hydelco	188
Inc.	145	•	Interface Inc.	159
	168		Italtel/SIT	19E, 13E
	149		Ithaco, Inc.	8
	172		Johanson Manufacturing Corporation	20
	144		Johnson Company, E.F.	16
	3rd Cover		Kepro Circuit Systems Inc.	26E
ociation	76		Keystone Electronics Corp.	157
d.	174		Krohn Hite Corporation	5
	146		LFE Corporation Process Control Divisior	
	131	+	Licon Division of Illinois Tool Works Inc.	68
Ltd.	10E-11E		Magnecraft Electric Company	147
. Inc.	17		MDB Systems	170
	108		MFE Corporation	171
	70		Micro Switch Division of Honeywell	128, 129
	20E		Micro Technical Industries	152
	6		Mostek Corp.	78, 79
	178	•	Motorola Semiconductor Products 10, 1	1, 46, 47
	163	+	National Semiconductor Corporation	28, 29
56A	, 56B, 160		National Semiconductor, Ltd.	155
	178	\$	NEC America, Inc., Electron Devices Div.	54
	148		Neohm Spa	3E
	48, 116		Nicolet Instrument	178
	62, 63		Non-Linear Systems	164
	153		Norma Messtechnik GmbH	26E
	35, 37		Norland Instruments	171
tronics L	.td. 43		Northeast Electronics	60, 61
velopme			OK Machine & Tool Company	187
	175		Optron, Inc.	14
	40		Oscilloquartz	52
	146		Philips Elcoma	24E
	14E	+	Philips Test & Measuring Instruments Inc	
1, 2nd co	ver, 64, 65	•	Philips Test & Measuring Instruments	4E

Deltron

Dialight Corporation

-					
	Plastics Engineering Company	42		Synertek	139
	Plessey Capacitors	9E	•	TEAC Corp.	27E
	Plessey Semiconductors	75		Tecnetics	136
	Powermate	165	•	Tektronix IDD	162
	Precision Monolithic Inc.	15		Texas Instruments Incorporated Components Div.	142, 143
	Process Computer Systems, Inc.	57		Thermotron	174
	Procond S.p.A.	15E		Thomson CSF DTE	16E
	Projects Unlimited Inc.	73		Thyrotek Corporation	185
	RCA Solid State Division	7, 9	•	Trio Kenwood Corp.	76
<b>‡</b> #	Rental Electronics Inc.	52		Trio Laboratories	170
	Riken Denshi Co. Ltd.	188	•	TRW Cinch Connectors	177
	Rockwell International Electronics Group	12, 13		TRW Systems Group	120, 121
	Rohde & Schwarz	1E		United Systems Corp. a Sub of Mon	santo Co. 73
	Rotron Incorporated	30		Varian Data Machine	58, 59
	SDSA	23E		Varo Semiconductor Inc.	188
	SECI Divisione Componenti	12E		Vector Electronics Company Inc.	138
	S.E. Labs. (EMI) Ltd.	41, 28E		Viking Industries	137
	Semtech Corporation	119		Vitramon, Inc.	179
	Sensors Inc.	187		Wakefield Engineering Inc.	161
	Sepa S.p.A	2E	•=	Wavetek Indiana Inc.	80
	Sfernice	21E		Weltek Div. Wells Electronics	174
	SGS Ates	25E		Yokogawa Electric Works Ltd.	50
	Signetics Corporation         155, 157, 159, 1           Division of U.S.         164, 165,	61, 163, 166, 167		Zilog	22, 23
	Philips			Zehntel	135
	Siliconix	44, 45		Call of Reality of the	<u>1919</u>
	Silicon Systems	123	CI F.	assified and employment ac	lvertising
	Simpson Electric Company	51	- F	For more information of complete pro-	oduct line see
	Singer Products Company	18E	* ,	advertisement in the latest Electronics Bu Advertisers in Electronics International Advertisers in Electronics domestic edition	uyers Guide
	Sodeco	54	-		
	Spectracom Corporation	169			
	SPI-ITT	22E			
	Sprague Electric Company	39			
	S.R.D. Corp.	152			

# Sensitive Gate Triacs Up to 600V (VDROM) with 3mA, 5mA and 10mA (IGT) in all 4 quads



3Amp and 4Amp [It(RMS)] Designed to be driven directly with IC and MOS devices. All feature void-free-glass passivated chips. They are available in TO-5 outline cans or in electrically isolated or non-isolated tab mount packages.

- Also available from Thyrotek: High voltage devices - up to 1200V (VDROM).
- Closely controlled IGT
- □ Wide package selection
- Units for 50Hz, 60Hz and
- 400Hz operation.
- Mod-Strates, a modular concept of thyristor chips mounted on substrates.

For complete information call: E. Eugene Uecker, 817/265-7381



ARLINGTON, TEX. 76011 • 817/265-7381 TWX: 910-890-5132

## Many books tell you what microprocessors are, but



## by John Peatman goes one step farther.

It explores their many applications to instrumentation, communications, control, and related fields.

It focuses upon:

An understanding of components; not only of the microprocessor chips, memory chips, and I/O chips making up a microcomputer, but also of keyboards, transducers, actuators, displays, and the variety of other components and circuits needed in the design of a complete instrument or device. An understanding of the algorithmic processes required by each aspect of a design and the ability to translate these into the language of the microcomputer.

□ Ways to reduce complexity by breaking down the extensive requirements of an instrument or device into manageable parts.

Additional features: over 400 illustrations and photographs provide a visual perspective of microcomputer-based design; clarifying examples used throughout give depth to that perspective; commercially available components and ICs are employed to expose the reader to typical devices and their characteristics; and appendixes provide thorough design information on six microcomputers; Intel 4004, Fairchild F8, Intel 8080, Motorola 6800, RCA COSMAC, and Rockwell PPS-8. February, 1977, 608 pages, 049138-0, \$19.50

### McGRAW-HILL **BOOK COMPANY**

1221 Avenue of the Americas New York, N.Y. 10020 Att: N.M. Talbott, College/27

### -Go one step farther with Peatman. FREE TEN DAY TRIAL!

Within ten days of receipt of book I will remit full price plus local sales tax and handling. McGraw-Hill pays surface postage and handling if I remit in full with this coupon. I will return unwanted book postpaid.

Code No.	Author	Title			
049138-0	Peatman, John	Microcomputer-Based Design			
Name	and a state of the		1411		
Address					
City		State	Zip	2	
Price subject to ch	ange.			62/REVEL-1/77	
		-		_	
bject to ch					

### **Advertising Sales Staff**

Advertising sales manager: Paul W. Reiss 1221 Avenue of the Americas, New York, N.Y. 10020 [212] 997-9372 Atlanta, Ga. 30309: Glen N. Dougherty 100 Colony Square, 1175 Peachtree St., N.E. [404] 892-2868 Boston, Mass. 02116: Frank Mitchell 607 Boylston St [617] 262-1160 Chicago, III. 60611 645 North Michigan Avenue Robert W. Bartlett (312) 751-3739 Robert M. Denmead (312) 751-3738 Cleveland, Ohio 44113: William J. Boyle [716] 586-5040 Dallas, Texas 75201 2001 Bryant Tower, Suite 1070 [214 742-1747 Denver, Colo. 80203: Harry B. Doyle, Jr. 123 Speer Blvd. #400 [303] 837-1010 Detroit, Michigan 48202: Robert W. Bartlett 1400 Fisher Bldg [313] 873-7410 Houston, Texas 77002 601 Jefferson Street, Dresser Tower [713] CA 4-8381 Los Angeles, Calif. 90010: Robert J. Rielly Bradley K. Jones, 3200 Wilshire Blvd., South Tower [213] 487-1160 New York, N.Y. 10020 1221 Avenue of the Americas Michael J. Stoller [212] 997-3616 Philadelphia, Pa. 19102 Three Parkway [212] 997-3617 Pittsburgh, Pa. 15222 4 Gateway Cen [212] 997-3617 Cente Rochester, N.Y. 14534: William J. Boyle 1175 Pittsford-Victor Rd., Pittsford, N.Y [716] 586-5040 San Francisco, Calif. 94111: Don Farris Robert J. Rielly, 425 Battery Street [415] 362-4600 Paris: Alain Offere 17 Rue-Georges Bizet, 75116 Paris, France Tel: 720-73-01 Geneva: Alain Offergeld 1 rue du Temple, Geneva, Switzerland Tel: 32-35-63 United Kingdom & Scandinavia: Robert Ghey 34 Dover Street, London W1 Tel: 01-493-1451 Scandinavia: Andrew Karnig and Assoc. Kungsholmsgatan 10 112 27 Stockholm, Sweden Tel: 08 51 68 70 Telex: 179 51 Milan: Luigi Rancati 1 via Baracchini, Italy Phone 86-90-656 Brussels: Alain Offergeld 23 Chaussee de Wavre Brussels 1040, Belgium Tel: 13-73-95 Frankfurt / Main: Fritz Krusebecker Liebigstrasse 27c, Germany Phone 72 01 81 Tokyo: Tatsumi Katagiri, McGraw-Hill Publications Overseas Corporation, Kasumigaseki Building 2-5, 3-chome, Kasumigaseki, Chiyoda-Ku, Tokyo, Japan [581] 9811 Australasia: Warren E. Ball IPO Box 5106, Tokyo, Japan **Business Department** Thomas M. Egan, Production Manager [212] 997-3140 **Gavla Black** Production Manager [212] 997-2044 **Carol Gallagher** Production Manager International [212] 997-2045 **Dorothy Carter** Production Manager Domestic [212] 997-2908 **Frances Vallone** Reader Service Manager [212] 997-6057 **Electronics Buyers' Guide** H.T. Howland, General Manager [212] 997-6642 Regina Hera, Directory Manager [212] 997-2544

Gayla Black, Production Manager [212] 997-2044

**Classified and Employment Advertising** Frank Eberle, Manager [212] 997-255



Circle 187 on reader service card

### **RF & MICROWAVE** SOURCES INFRA-RED, LF, **UHF and VHF**

RADAR SYSTEMS: 150 MHZ to 35 GHZ

AUTOTRACK ANTENNA **MOUNTS:** Nike Hercules, Nike Ajax, SCR 584. Capacity 50 lbs. to 10,000 lbs. Light Airborne to Sage Systems

**RADAR INDICATORS:** PPI-RHI-A/B/C/Scopes

**PULSE MODULATORS: 25KW** to 10 Megawatts

**HIGH VOLTAGE POWER** SUPPLIES: Up to 20KV 2A

MICROWAVE TUBES: TWT. Klystron, BWO, Carcinotron, Magnetron Every Frequency

**MICROWAVE COMPONENTS** 

### SONAR SYSTEMS

SEND FOR FREE 24 PAGE CATALOG ON YOUR LETTERHEAD

**RADIO RESEARCH** INSTRUMENT CO. INC. 2 LAKE AVENUE EXTENSION, DANBURY, CT. 08610 (203) 792-6666



Its initially high cost limited the thermopile to defense and, space applications. Sensors pat-ented production process lowered the price of the thermopile, permitting its use in gas analyzers, non-contact temperature monitors and fire detection systems. Our latest price milestone places the Sensors thermopile in a new realm of applications.

The thin film thermopile detector has long been the choice infrared detector in many in-struments and systems. It is rugged, stable, and is especially suited for DC measurements. It is a low noise, low impedance device that has a flat response from the UV to 40 microns.

If your application does not re-quire 5000 detectors yearly to take advantage of our \$10 price, we offer similar price advantages in lower quantities.

Could Sensors thermopile detectors lower your component cost? Find out how. Call today for quick answers or circle our reader service number.



3908 Varsity Drive Ann Arbor, MI 48104 Telephone: 313/973-1400

# AVAILABLE FROM STOCK 40V PIV SCHOTTKY BARRIER RECTIFIERS -65 to +150°C OPERATING TEMPERATURES



Varo Schottky Barrier Rectifiers offer you many significant advantages:

### VERY LOW FORWARD VOLTAGE DROP (VF)

Because of the large metal-barrier-to-silicon junction, V<sub>F</sub> ranges are from 550 mV, i<sub>F</sub> = 1 A, to 620 mV, i<sub>F</sub> = 40 A. This results in less heat dissipation, low power loss, and greatly improved efficiency.

### EXTREMELY FAST RECOVERY TIMES (trr)

Typically  $\leq$  10 nsec. Schottkys are ideally suited for lowvoltage power supplies, free-wheeling diode and flyback diode applications, and polarity protection in high-speed switching circuits.

### **MAJORITY CARRIER CONDUCTION**

In addition to fast recovery, Schottky barrier construction results in high surge capacity and low stored charge. Schottkys are not subject to conventional P-N diode forward and reverse recovery transients caused by minority carriers.

### **OTHER VARO SCHOTTKY FEATURES ARE:**

- <u>-65 to + 150°C</u> junction operating temperatures 1 A, 3A, 5A, 15A, 30A and 40A (I<sub>O</sub>) ratings 20V, 30V, and 40V (VRRM) ratings

- Epoxy axial lead, DO-4, DO-5, and TO-3 package configurations
- Competitive pricing

Try one in your circuit; you will see for yourself these advantages and more.

For more information and data sheets on all Varo Schottky Barrier Rectifiers call Mike Hawkins, 214/272-4551



P.O. BOX 676, 1000 N SHILOH, GARLAND, TEX. 75040 (214) 272-4551 TWX 910-860-5178

EUROPEAN OFFICE: UK: VARO SEMICONDUCTOR INTERNATIONAL, INC. Deepdene House, Bellegrove Road, Welling, Kent, England DA163PY, 01-304-6519/0

188 Circle 188 on reader service card

### A new source for vour custom hybrid needs.

Hydelco is ready to turn

your designs into guick reality. We can do big orders. We can do small ones. We can do complex multilayers. We can do trimmers. We can do assemblies. And we can do them all fast, at a price you'll like. Next time you have a hybrid question, call Hydelco - we'll give you a high-quality answer!



Circle 224 on reader service card



Model SP-G11 is equipped with a built-in A/D converter in addition to common analog recorder functions. Since output terminals are also provided. It can be readily used in computation and for connection to a printer or paper tape punch.



### • FEATURES

- 1. Digital output terminal (10-bit binary or 3-digit BCD)
- 2. External clock terminal permits chart drive by external clock.
- SPECIFICATIONS Chart width ..... 250mm . 0.8 secs full scale . 0.5, 1, 5, 10, 50, 100, 500mV, 1, 5, 10, 2. Pen speed . 3. Measurement voltage ...... 50, 100V full sca . 10, 20, 50, 100, 300, 600mm/hr 20, 50, 100, 300, 600mm/min 4. Chart speed ..... A...10-bit binary full scale at 1000 digit. 5. Digital output (A or B) ..... 1 digit 0.1%
  - B...3-digits BCD 102 101 100 full

scale 999 Please write us on your letterhead for detailed

information. Riken Denshi Co., Ltd. 5-5-2, Yutenji, Meguro-ku, Tokyo, Japan.

TEL: 711-6656 TELEX: 0246-8107